

Dated: 08th Feb., 2021

Manager

Listing Department

**BSE Limited** 

Phiroze Jeejeebhoy Towers, Dalal Street,

Mumbai- 400001

Scrip Code: 533344

Manager

Listing Department

**National Stock Exchange of India Limited** 

Exchange Plaza, C-1, Block G,

Bandra-Kurla Complex, Bandra (East),

Mumbai-51

Scrip Code: PFS

Sir/ Madam,

**Sub:** Investor Presentation

Please find enclosed the Investor Presentation for PTC India Financial Services Limited.

Yours faithfully,

#### For PTC India Financial Services Limited

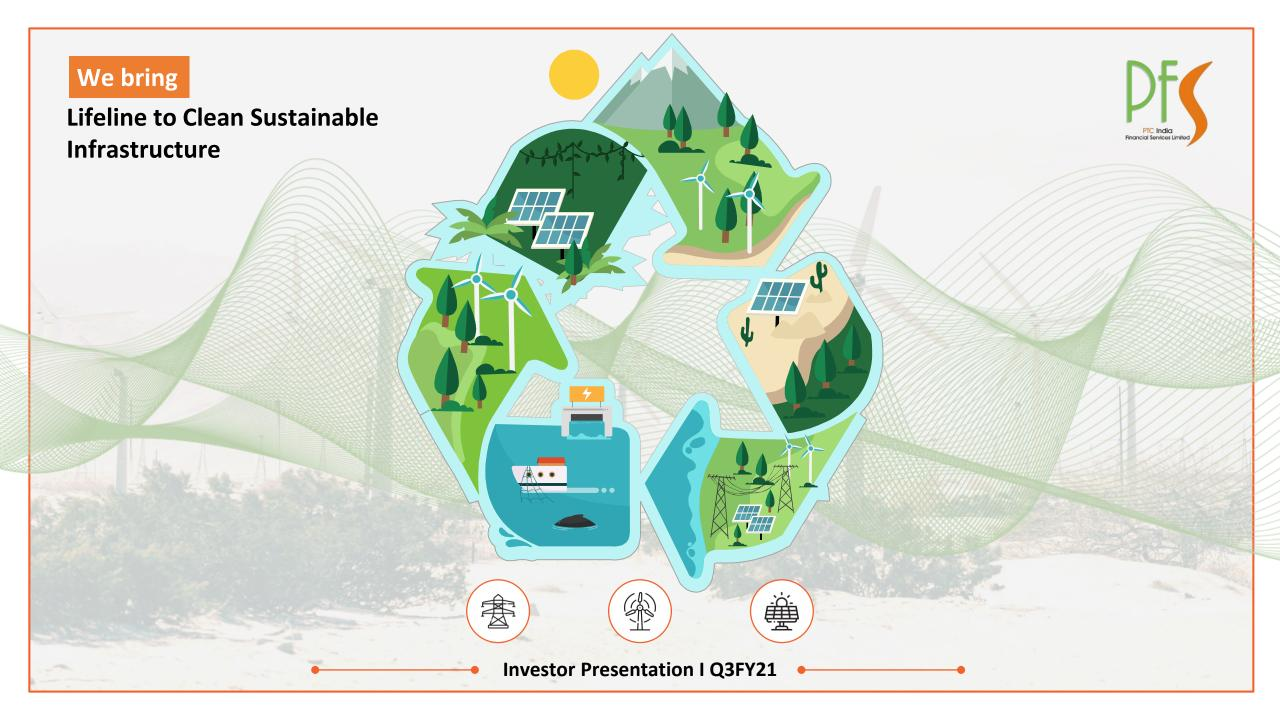
VISHAL GOYAL

Digitally signed by VISHAL GOYAL Date: 2021.02.08 12:26:20 +05'30'

Vishal Goyal

(Company Secretary)

**Enclosed:** as above



**About PFS** 14 **Navigating the Next Strategy** 23 **Financials** 

**07**Risk Management

15
Board of Directors

30
Corporate Social Responsibility

11 Our Purpose

**17** 

**Our Clientele & Lenders** 

19

**Business Model** 

**Operational Review** 

**Table Of Contents** 

**Shareholder Information** 

#### **About PFS**



PTC India Financial Services Limited (PFS) is an infrastructure finance company which provides a vast array of services to the entities in energy value chain. The Company invests in equity and/or extending debt to power projects in generation, transmission, distribution, and fuel sources, fuel related infrastructure, equipment manufacturers and engineering, procurement and construction (EPC) contractors, renewables, transmission, road HAM, annuity projects, e-mobility projects, other sustainable infrastructure projects and other economic strategy sectors. PFS also offers long-term and short-term loans, in addition to providing both fund and non-fund-based financial assistance as debt or structured debts. The Company believes in building a sustainable future and provides fund based/non-fund based financial services to green and brown field projects to help them grow and gain foothold in the industry.



Incorporated in 2006



Listed in **BSE & NSE** 



**Professionals** ~50

(Backed by team of advisors / consultants having rick industry experience)



## **Mission**

"To partner and forge strong relationships with credible stakeholders to provide complete financial solutionsequity, debt and other financial services for all links in sustainable infrastructure value chain and other related infrastructure sectors"



# **Vision**

"To be the most preferred financial partner in sustainable infrastructure value chain"



**Market Cap** Rs. 1,287 Crore



PBT (As of Q3FY21) Rs. 32 Crore

**Debt Financing** 

from the projects etc

**Investor Presentation** 

PFS provides debt finance in the form of Long Term Loan, Short

Term Loan as well as Bridge Financing to the projects in the

entire energy value chain i.e. from power generation projects to

transmission and distribution projects, fuel sources and to the

related infrastructure. In addition, it also provides Mezzanine

finance, last mile finance, equity financing, structured loans, gap

financing etc. There are various factors considered for the debt

assistance to any particular project/borrowing company viz.

market conditions, regulatory requirements, risk and reward



#### PFS offers various investment and financing products/solutions to Infrastructure and Power projects, the details are illustrated in the graphic below:

PFS provides advisory services to the various infrastructure, renewable energy, energy efficiency projects and other projects for helping in efficient installation of these projects. The Advisory services are focused in the areas of finance and in the areas which lie at the intersection of finance and the energy sector

# **Advisory Services**



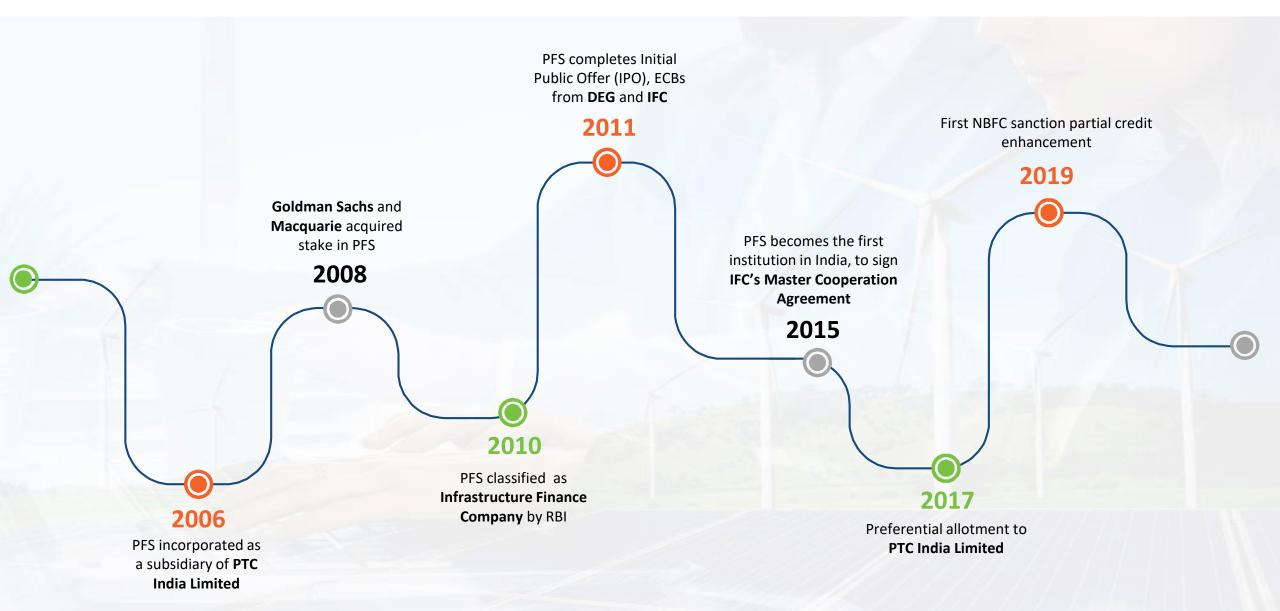
#### **Fee Based Services**

PFS team assists companies in structuring and raising debt and mezzanine capital tailored to their needs. Leveraging on its long term relationships with Banks and Financial Institutions and its experience in executing structured and vanilla debt transactions, PFS handholds companies in structuring and raising capital, which is optimal in terms of cost and structure. With an in house core team of professionals with sectoral as well cross-functional knowledge, PFS helps its clients to become competitive, effective and successful



# **Company Overview-Milestones**






# **Key Functions of the Company**



# The details of the key functions of the company are given below:







- o Treasury and Resource Mobilization
- Asset Liability Management
- o Interest Rate Mechanism

- Underwriting and Syndication
- o Business Development and Credit
- Advisory Services

- o Credit Appraisal and Monitoring
- Risk Management
- Early Warning System



# **Risk Management System**



Implementation of Internal Credit Grading mechanism which captures sector specific risk related parameters during the entire loan-life cycle

(i.e. pre-construction and post construction)

- Implementation of Early Warning System which has been integrated with internal credit grading mechanism to identify and closely monitor early warning signals to prevent slippages of performing loan accounts into NPA
- Formulation of Corrective Action Plan for Loan accounts identified under EWS framework, and subsequently reviewing/monitoring on quarterly basis
- Annual review of the entire portfolio through internal credit grading mechanism, wherein review of the security package, compliance of financial covenants is ascertained and assessed



Implemented the mechanism of Risk Based Pricing which has been integrated with internal credit grading mechanism



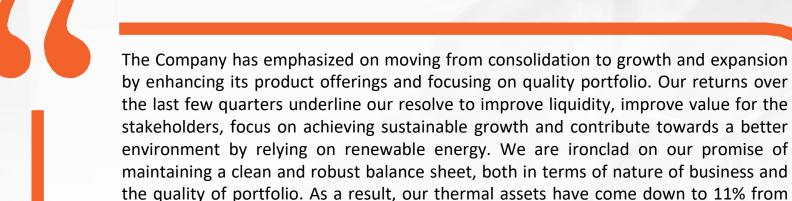
# **Promoter & Group Companies**



PTC India Ltd (formerly known as Power Trading Corporation of India Limited) is the main promoter and parent company which owns 64.99% in PTC India Financial Services Limited







Our lenders, both domestic and international, have been very supportive due to which the Company's credit standing has enhanced drastically. To ensure the financial stability of the Company, we are now lending in the more resilient sectors like transmission, road HAM and much more. This will help in highlighting our robust business model which is safeguarded from the economic headwinds.

50% in the last 4-5 years so as to decarbonize our balance sheet and to focus on sustainable green finance infrastructure projects. These measures are aligned towards

our vision of becoming a sustainable infrastructure finance organization.



# PFS Journey from FY 2018-2020





# What rating agencies say

Figures are upto 31<sup>st</sup> March, 2020

Facilities	CRISIL	ICRA	CARE
NCD / Bonds	CRISIL A+ / Stable	ICRA A+ /Stable	CARE A+ /Stable
Long Term Loan	CRISIL A+ / Stable	ICRA A+ /Stable	CARE A+ /Stable
Short Term Loan	-	ICRA A1+	CARE A1+
Commercial Paper	CRISIL A1+	ICRA A1+	-



#### WE EXTEND OUR SUPPORT TO FINANCE ENVIRONMENT-FRIENDLY PROJECTS WHICH CONTRIBUTE TOWARDS



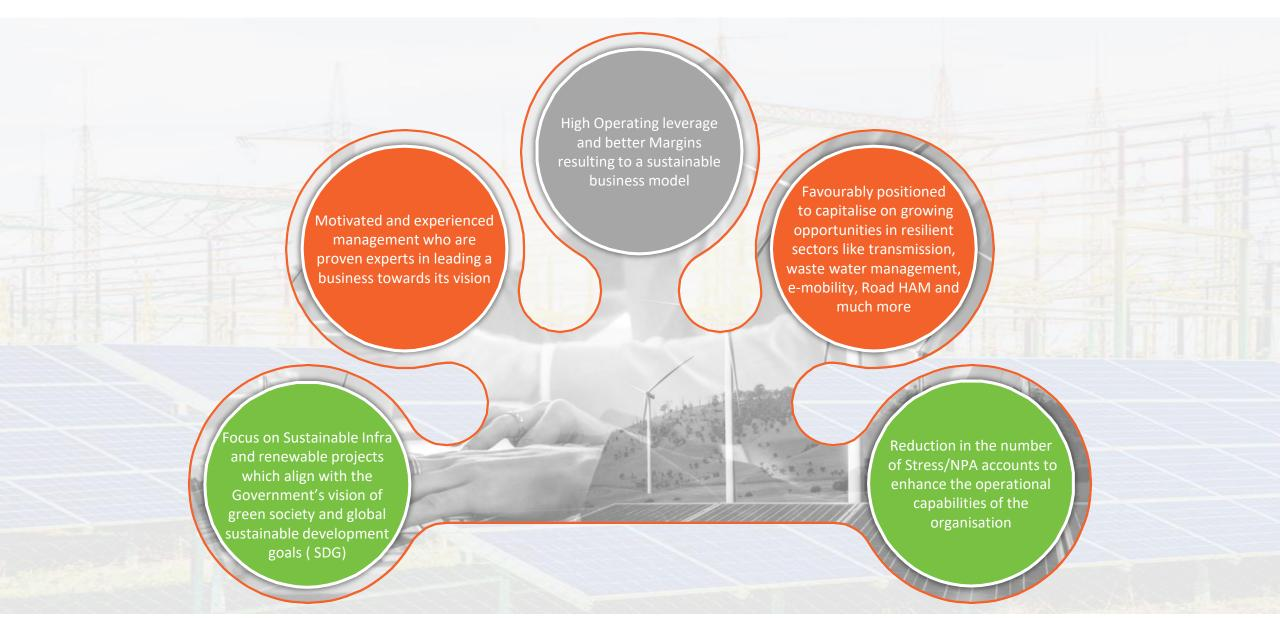
# **Business Model**





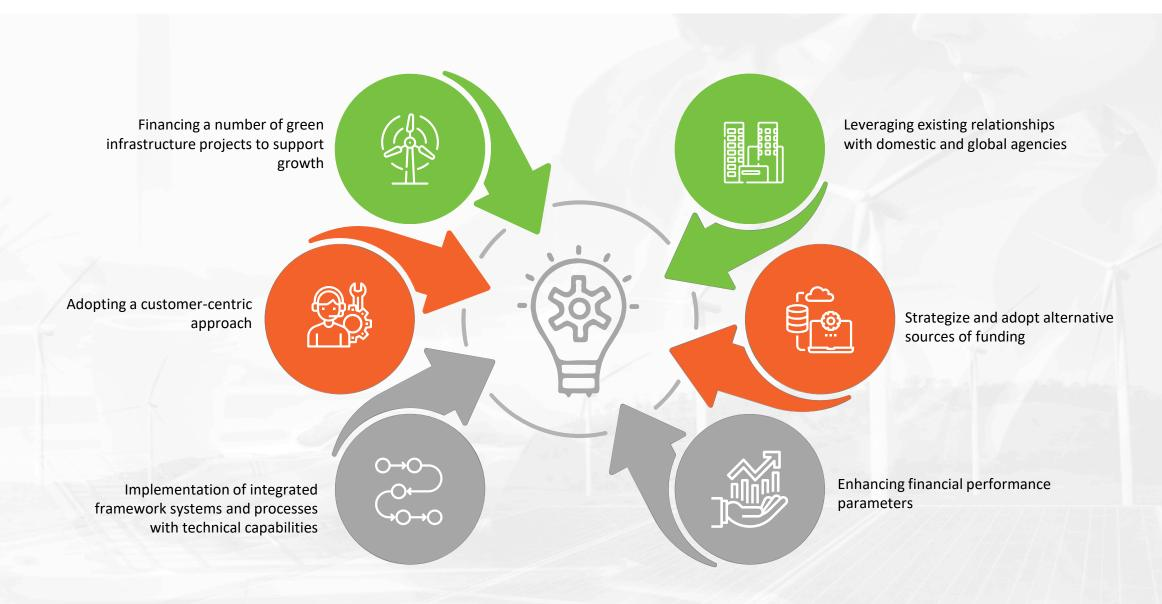
# What makes PFS a unique Investment case





# Navigating the next strategy





# **Corporate Governance - Board of Directors**





Shri Deepak Amitabh, Chairman

He is an former Indian Revenue Services (IRS) Officer. He also serves as Chairman and Managing Director of PTC India Limited. He has more than 35 years of experience in the field of auditing, financing and revenue mobilization.



Dr. Pawan Singh, MD & CEO

He is former Civil Officer and served as Director (Finance) of Delhi Power Company Ltd, Delhi Transco Ltd, Genco etc. He was involved with power reforms in Delhi and served in various infrastructure sector organizations like Power grid, Indian Railways, Tata Steel and Director Finance for more than 6.5 years at PFS. He has served on board of various companies/institution including IIFCL (AMC), presently also on Board of PTC Energy, MDI, Chairperson of Audit Committee.



Shri Naveen Kumar, Whole Time Director

He has worked in power sector majors including BHEL, NTPC and PFC and has overall experience of about 39 years covering various areas including infrastructure projects formulation, technical and financial appraisal, monitoring and financing / consortium lending of power projects. He also possesses rich experience in area of erection, commissioning, O&M of power projects and setting up of UMPPs.



Mrs. Praveen Tripathi, Independent Director

She is from IA&AS of 1973 Batch (retired) and has worked at various senior positions in Govt. of India. She has served as member - Competition Appellate Tribunal, Member - Airport Economic Regulatory Authority Appellate Tribunal and as Deputy Comptroller & Auditor General of India.



Shri Thomas Mathew T, Independent Director

He served as Managing Director and Interim Chairman of Life Insurance Corporation of India. He has also served as Managing Director and CEO of Reinsurance Group of America (RGA) for India Bangladesh and Sri Lanka. And also served on the board of leading companies like Tata Power, Voltas, Mahindra & Mahindra, Corporation Bank, IFCI Limited, MDI, Gurgaon, National Insurance Academy, Pune, Metropolitan Stock Exchange of India and L&T Capital Markets. Currently he is on board of Larsen & Turbo Limited, L&T Finance Holdings, L&T Infra Debt Fund. L&T Infrastructure Finance Limited, Canara HSBC OBC Life Insurance Company Limited, LIC (International) Bahrain, L&T Capital Markets, Dubai.

# **Corporate Governance - Board of Directors**





Shri Santosh B. Nayar, Independent Director

He has rich working experience of around 40 years in project finance and banking, including international & investment banking, and life insurance industry. He was the Chairman of India Infrastructure Finance Company Limited (IIFCL), a wholly-owned Government of India Enterprise with an asset size of USD 6.5 Bn.



Shri Kamlesh Shivji Vikamsey, Independent Director

He is chartered accountant and a Senior Partner of Khimji Kunverji & Co, Chartered Accountants since 1982. He has more than thirty five years of experience in Accounting and Finance, Taxation, Corporate and Advisory services. He is Chairperson of the External Audit Committee (EAC) of International Monetary Fund (IMF), Washington D.C., United States of America; Deputy Chairperson of the Audit Advisory Committee of United Nations Children's Fund (UNICEF), New York, United States of America; and Member of the Independent Management Advisory Committee (IMAC) of International Telecommunication Union (ITU), Geneva, Switzerland.



Shri Rakesh Kacker, Independent Director

He is an independent director of PTC India Limited on the Board of the company and has earlier worked as Secretary to the Government of India and hold various posts at senior level in the Government. He has rich experience in corporate governance in public policy and on the board of several large public companies.



**DR AJIT KUMAR, Nominee Director** 

He is Nominee Director of PTC India Ltd. on the Board of the Company. He has joined PTC India Limited as Director (Commercial & Operations) on 2nd April, 2015. Prior to joining PTC, he worked in NTPC for 35 years.



Rajiv Malhotra, Nominee Director

He is Nominee Director of PTC India Ltd. on the Board of the Company. He is Executive Director & Group CRO, PTC India Ltd. His previous assignments include COO, Athena Energy Ventures and was part of the team that successfully completed PTC's IPO in 2004.

# **Our Marquee Clients**



























# **Our Key Lenders (International and Domestic)**



Established relationship with Leading Development Financial Institutions (DFIs) and Banks in form of treasury of around Rs. 12,000 crore (around \$ 1,700 million)























# **Operational Overview**



- Long Term Liability to Short Term Lability has improved to 93:7 with adequate liquidity in the system
- Reducing trend of cost of funds with improvement in yields of earning portfolio
- In discussion with additional credit lines of Rs. 1,400 crore
- Relationship enhanced with existing bankers and establishing with new lenders, domestic as well as international
- Capital Adequacy at comfortable level with majority in form of Tier I capital
- Improvement in leverage position with simultaneously improvement in portfolio quality
- Majority of projects has been commissioned and hence nominal construction risk for projects
- Stress / NPA accounts are on declining trend and focus is on improving operational performance
- Company has shifted its pricing methodology from Reference Rate to Base Rate for higher yields in its business model

## **Stress Account Update**



<sup>\*</sup>Resolution of IL&FS of Rs.183.84 crore and Dirang of Rs.71.05 crore approved for resolution and in process of documentation, post which our stress assets would come down by Rs. 254.89 crore. Other stress assets are at advanced stage of resolution

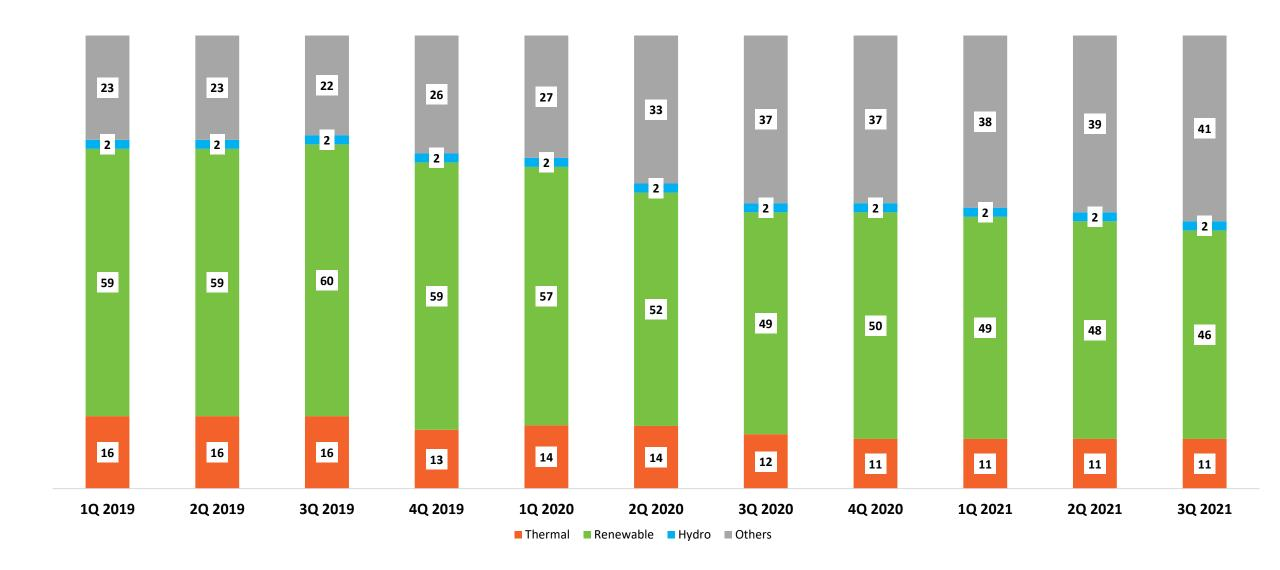
# **Operational Performance – Debt Outstanding**





## Portfolio Shift - Credit Portfolio %







#### **Comfortable Cash Flows**

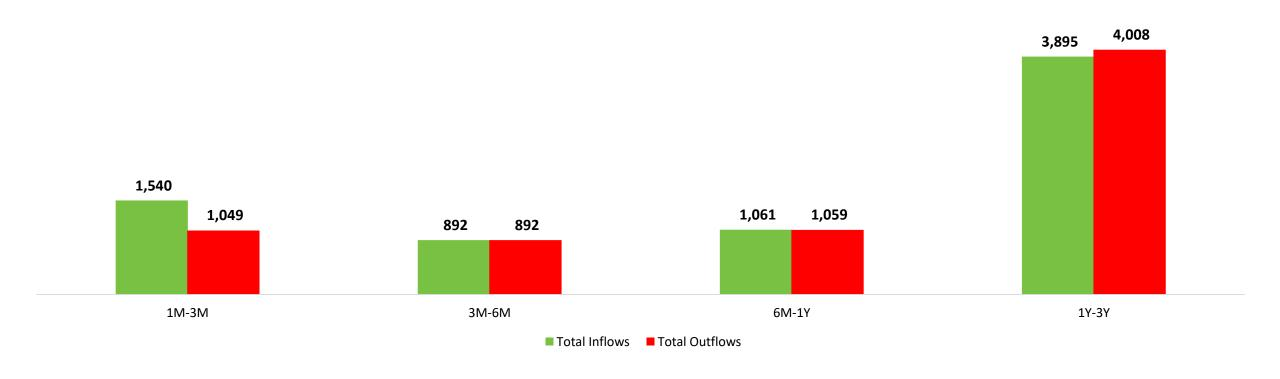


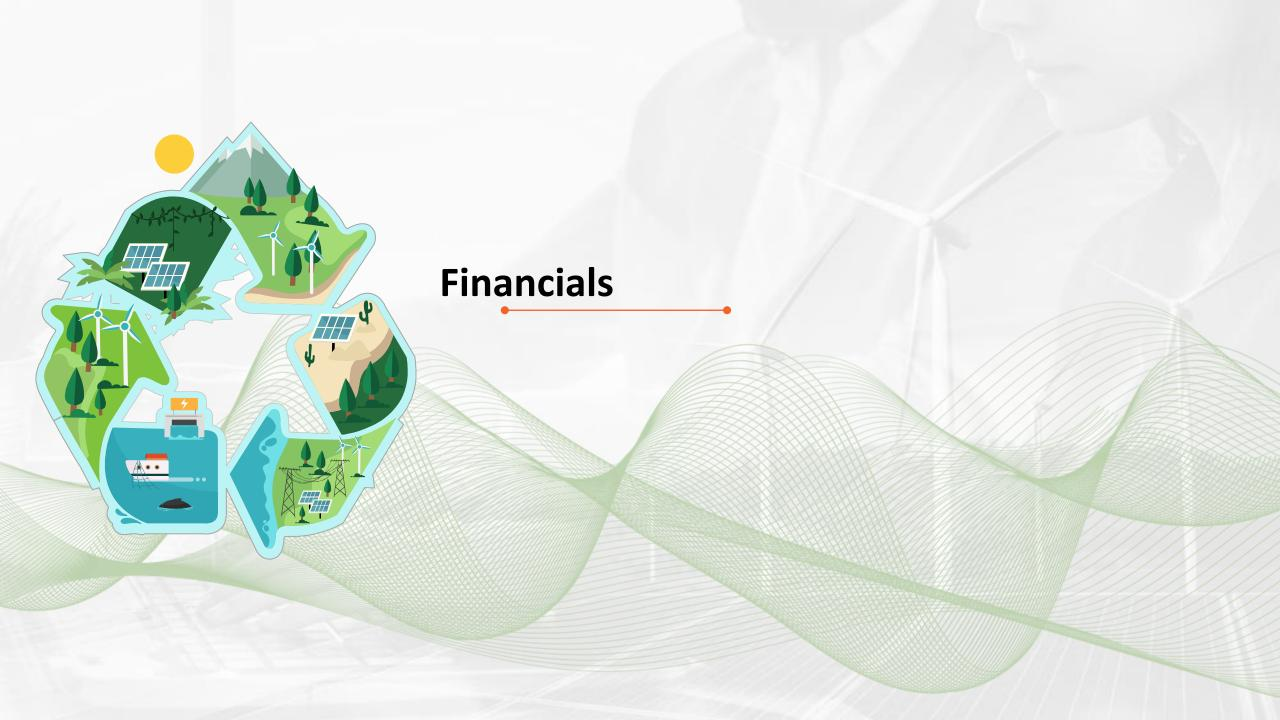
#### Additional comforts above cash flow indicated in chart below:

 Undrawn credit lines of around Rs. 1,200 crore to meet its liability and growth in the near future

- High Quality Liquid Assets (HQLA) of Rs.~ 480 crore in form of bank fixed deposits
- Fresh Credit lines of around Rs. 1,400 crore is under consideration with various lenders

Rs. in Crore





# **Key Balance Sheet Indicators**



Qtr ended 31 <sup>st</sup> December, 2020	Qtr ended 30 <sup>th</sup> September, 2020	Qtr ended 31 <sup>st</sup> December, 2019	Particulars (Rs. Crore)	9 Months ended 31 <sup>st</sup> December, 2020	9 Months ended 31 <sup>st</sup> December, 2019
1,419	350	956	Loan Sanctioned (Rs. Crs)	1,769	2,117
882	334	499	Loan Disbursed (Rs. Crs)	1,316	2,079
10,972	11,638	12,641	Outstanding Credit	10,972	12,638
10,621	11,194	12,003	Loan Assets (Rs. Crs)	10,621	12,000
351	444	638	Non fund based (Rs. Crs)	351	638
23.33	24.06	23.02	Capital Adequacy Ratio (%)	23.33	23.02

• Disbursements has picked up in Q3FY21 and now the company is on a growth path

# **Key Operational Indicators**



Qtr ended 31 <sup>st</sup> December, 2020	Qtr ended 30 <sup>th</sup> September, 2020	Qtr ended 31 <sup>st</sup> December, 2019	Particulars (Rs. Crore)	9 Months ended 31 <sup>st</sup> December, 2020	9 Months ended 31 <sup>st</sup> December, 2019
76.23	95.87	91.72	Net Interest Income (Rs. Crs)	256.44	282.04
11.25	11.36	11.86	Yield on Earning Loan (%)	11.33	11.76
8.39	8.53	9.20	Cost of borrowed funds (%)	8.56	9.14
2.86	2.83	2.66	Interest Spread (%)	2.77	2.62
3.53	3.70	3.38	Net Interest Margin (%)	3.53	3.29
0.32	0.50	0.67	Earnings Per Share (Rs.)	1.23	1.60
13.54	11.51	9.62	Cost to Income Ratio (%)	11.48	9.11
4.09	4.30	4.67	Debt Equity Ratio (%)	4.09	4.67
3.85	5.96	8.24	Return on Networth (%)	4.94	6.66
0.74	1.10	1.42	Return on Assets (%)	0.94	1.13



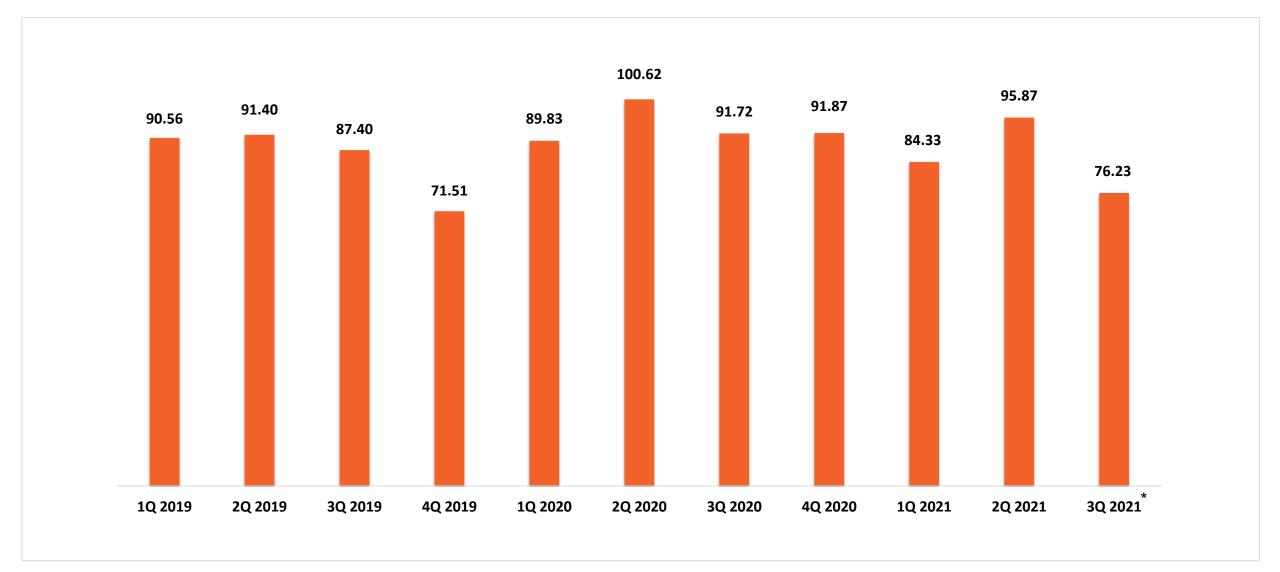
# Results Overview (Rs. In crore)



Qtr ended 31st December, 2020	Qtr ended 30 <sup>th</sup> September, 2020	Qtr ended 31 <sup>st</sup> December, 2019	Particulars (Rs. Crore)	9 Months ended 31 <sup>st</sup> December, 2020	Qtr ended 31 <sup>st</sup> December, 2019
260.30	291.89	322.11	Interest Income	842.57	1,007.65
269.39	297.98	331.70	Total Income	864.91	1,036.18
184.07	196.02	230.53	Interest and financial charges	586.13	725.61
40.91	41.07	23.17	Provision and contingencies	122.55	121.92
10.48	12.43	11.92	Other operating expenses	32.26	31.66
236.49	249.51	265.62	Total expenses	740.95	878.55
32.90	48.46	66.08	Profit before tax	123.95	157.63
12.05	16.61	23.02	Tax expense (including deferred tax)	44.69	54.68
20.85	31.85	43.06	Profit after tax	79.27	102.95

# **Net Interest Income (Rs. in crore)**

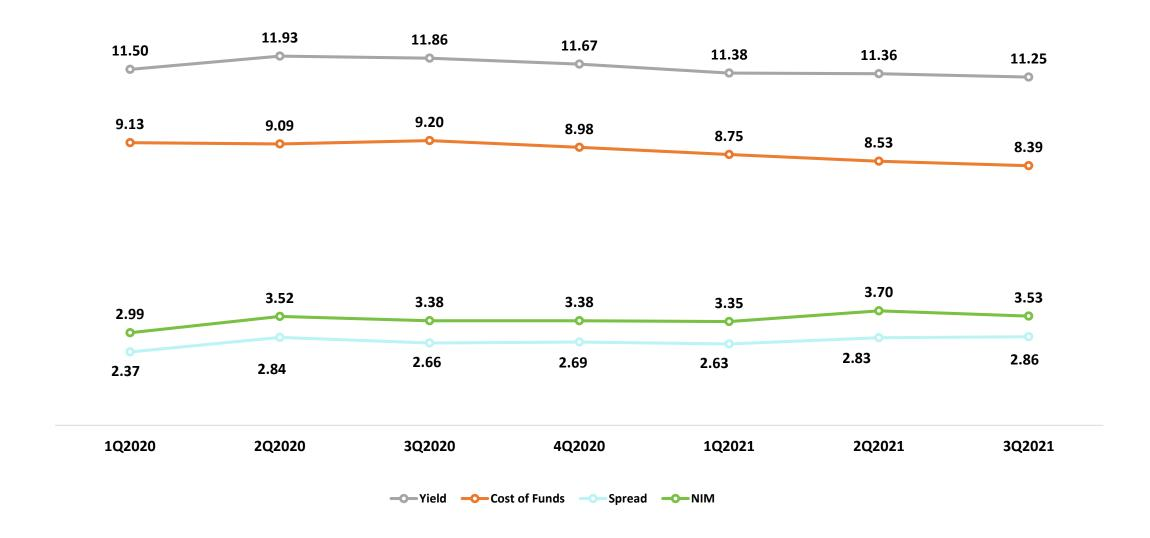




\*One time provision / reversal of interest of Rs.11.20 crore on IL&FS provided in Q3FY21

# NIMs / Spread driven by consistent improvement on operational parameters on earning book portfolio





# **Provisioning on Stage III Loan Account as on 31st December, 2020**



Loan Account (Rs. crore)	Gross Loan	Provision	Net Exposure	Impairment Reserve
ICOMM Tele Ltd.	2.65	0.77	1.87	0.93
Athena Chhattisgarh Power Limited	189.51	167.32	22.19	5.34
Dirang Energy Private Limited	71.05	33.59	37.46	10.74
Himagiri Hydro Energy Pvt Ltd	3.39	0.03	3.36	0.98
NRSS XXXVI Transmission Limited	206.92	48.14	158.78	-
Konaseema Gas Power Limited	100.00	76.73	23.27	23.27
KSK Mineral Resources Private Limited	43.10	18.40	24.70	-
Meenakshi Energy Private Limited	150.00	52.68	97.32	40.23
NSL Nagapatnam Power & Infratech Private Limited	125.00	37.50	87.50	-
Varam Bio-energy Pvt Ltd	4.29	4.29	-	-
IL&FS Tamil Nadu Power Company Limited*	183.84	42.90	159.79	12.72
Danu Wind Park Pvt. Ltd.	281.00	2.81	294.00	40.79
Total of Stage III accounts	1,360.75	485.16	910.24	134.99

<sup>\*</sup>Resolution of IL&FS of Rs.183.84 crore and Dirang of Rs.71.05 crore approved for resolution and in process of documentation, post which our stress assets would come down by Rs. 254.89 crore. Other stress assets are at advanced stage of resolution

**~** 



# **Corporate Social Responsibility**



PFS has sponsored a project called Crop Residue Management (CRM) to control stubble burning in Ludhiana and Patiala. Awareness creation is also done. Some pictures of activities in December 2020.



Distribution of "सेहत की टोकरी" - Covid protection kits in underprivileged areas of Delhi NCR





#### **Mobile Health Clinics**



**Digitisation of SOS Childrens Villages** 



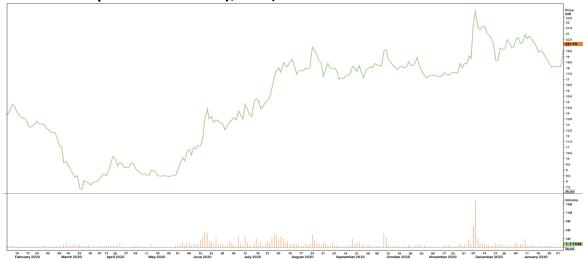
#### **Shareholder Information**



	Stock Information (As on 03 <sup>rd</sup> February, 2021)		
₹	Market Cap	1,297.41 Cr	
1	Stock Price	20.10	
†↓	52 Week (High/Low)	24.3/6.78	
Lr	NSE/BSE Symbol	PFS/533344	
	No of shares outstanding	64.22 Cr	
%	Average Daily Volume (3 months)	12,12,648	

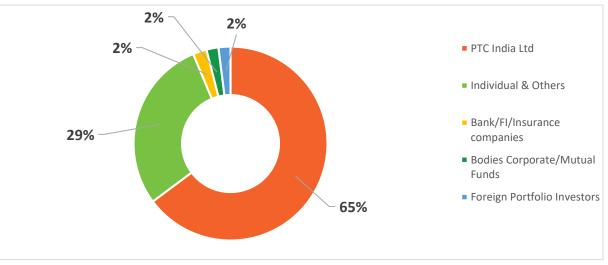


#### Stock Chart (As on 03rd February, 2021)



Source: Thomson Reuters

#### **Shareholding Pattern** as at 31st December, 2020



Rounded off to nearest multiple



#### **PTC India Financial Services Ltd**

7th Floor Telephone Exchange Building, 8 Bhikaji Cama Place, New Delhi 110066 INDIA

Abhinav Goyal (Vice President)

Email: abhinav.goyal@ptcfinancial.com

Tel: +91 11 26737300/ 26737400 Fax: +91 11 26737373/ 26737374

Email: info@ptcfinancial.com

**CIN:** L65999DL2006PLC153373

#### S-Ancial Technologies Pvt. Ltd

(Investor Relations) 215, Shivshakti Industrial Estate, J.R Boricha Marg, Lower Parel (E) – Mumbai - 400011

Nikunj Seth / Karan Thakkar <u>nikunj@s-ancial.com</u> / <u>karan@s-ancial.com</u> +91 22 3005006







# **Thank You**