

IGAL/SECT/03-23/05 March 23, 2023

BSE Limited

Dalal Street

Mumbai - 400 001

Phiroze Jeejeebhoy Towers

Tο To National Stock Exchange of India Limited Department of Corporate Services

Exchange Plaza, C - 1, Block G

Bandra Kurla Complex

Bandra - (E) Mumbai - 400 051

Symbol: INDIGO Scrip Code: 539448

Subject: Disclosure under Regulation 30 of the SEBI (Listing Obligations and Disclosure Requirements) Regulations, 2015

In continuation to our disclosure dated March 21, 2023 under Regulation 30 of the SEBI (Listing Obligations and Disclosure Requirements) Regulations, 2015, regarding Analyst Meet today, March 23, 2023, we are enclosing herewith the copy of the presentation made to the Analyst. In addition, presentation made to Analysts will also be available on www.goindigo.in

This is for your information and record.


Thanking you,

For InterGlobe Aviation Limited

Sanjay Gupta **Company Secretary and Chief Compliance Officer**

Encl.: a/a





InterGlobe Aviation Ltd

Towards new heights and across new frontiers

Company Presentation
March 2023

Safe Harbor



This presentation by InterGlobe Aviation Limited (the "Company") provides general background information about the Company and its activities as on the date of this presentation and is solely for information purposes. Neither this presentation nor any part thereof may be (i) used or relied upon by any other party or for any other purpose; (ii) copied, photocopied, duplicated or otherwise reproduced in any form or by any means; or (iii) redistributed, passed on or otherwise disseminated, to any other person without the prior written consent of the Company.

The statements contained in this document speak only as at the date as of which they are made, and the Company expressly disclaims any obligation or undertaking to supplement, amend or disseminate any updates or revisions to any statements contained herein to reflect any change in events, conditions or circumstances on which any such statements are based. By preparing this presentation, none of the Company, its management, and their respective advisers undertakes any obligation to provide the recipient with access to any additional information or to correct any inaccuracies in any such information which may become apparent.

This presentation contains statements that constitute forward-looking statements which involve risks and uncertainties. These statements include descriptions regarding the intent, belief or current expectations of the Company or its officers and information currently available with them including with respect to the consolidated results of operations and financial condition, and future events and plans of the Company. These statements can be recognised by the use of words such as "expects", "plans", "will", "estimates", "intends" or words of similar meaning. Such forward-looking statements are not guarantees of future performance and involve risks and uncertainties, and actual results may differ from those in the forward-looking statements as a result of various factors and assumptions. You are cautioned not to place undue reliance on these forward looking statements, which are based on the current view of the management of the Company on future events. No assurance can be given that future events will occur, or that assumptions are correct. Neither the Company nor its advisors or representatives assume any responsibility to amend, modify or revise any forward-looking statements, on the basis of any subsequent developments, information or events, or otherwise.

This presentation includes certain industry data and projections that have been obtained from industry publications and surveys. Industry publications and surveys and forecasts generally state that the information contained therein has been obtained from sources believed to be reliable, but there is no assurance that the information is accurate or complete. Neither the Company nor any of its advisors or representatives have independently verified any of the data from third-party sources or ascertained the underlying economic assumptions relied upon therein. All industry data and projections contained in this presentation are based on data obtained from the sources cited and involve significant elements of subjective judgment and analysis, which may or may not be correct. The financial information set out in this presentation is based on certain important assumptions and does not purport to represent what our results of operations are on an audited basis or actually will be in any future periods. For the reasons mentioned above, you should not rely in any way on any of the projections contained in this presentation for any purpose.

'Although care has been taken to ensure that the information in this presentation is accurate, and that the opinions expressed are fair and reasonable, the information is subject to change without notice, its accuracy is not guaranteed and has not been independently verified. No representation, warranty, guarantee or undertaking (express or implied) is made as to, and no reliance should be placed on, the accuracy, completeness or correctness of any information, including any projections, estimates, targets and opinions, contained herein, and accordingly, none of the Company, its advisors, representatives or any of its directors assumes any responsibility and/or liability for, the accuracy or completeness of, or any errors or omissions in, any information or opinions contained herein. None of the Company, its advisors, representatives and its directors, officers, employees or affiliates nor any other person accepts any liability (in negligence, or otherwise) whatsoever for any loss and/or damage howsoever arising from the reliance on or any use of this presentation or its contents or otherwise arising in connection therewith.

This document does not constitute or form part of and should not be construed as an offer to sell or issue or the solicitation of an offer to buy or acquire securities of the Company or its subsidiary or affiliates in any jurisdiction or as an inducement to enter into investment activity. No part of this document, nor the fact of its distribution, should form the basis of, or be relied on in connection with, any contract or commitment or investment decision whatsoever. You acknowledge that you will be solely responsible for your own assessment of the market and the market position of the Company and that you will conduct your own analysis and be solely responsible for forming your own view of the potential future performance of the business of the Company. This document does not constitute financial, legal, tax or other product advice.

The distribution of these materials in certain jurisdictions may be restricted by law and persons into whose possession these materials comes should inform themselves about and observe any such restrictions.

By accessing this presentation, you accept that this disclaimer and any claims arising out of the use of the information from this presentation shall be governed by the laws of India and only the courts in New Delhi, India, and no other courts, shall have jurisdiction over the same.

Agenda





IndiGo by the numbers





1. Data above as on 28-Feb-23

Our Journey till now



7th largest airline in the world1 in a short span of 16 years



1. Source: Eurocontrol for October 2022 5

What contributed to IndiGo's success story





Capitalized on the fastest growing and underpenetrated Aviation market



Well executed fleet strategy



Efficient operations coupled with courteous and hassle-free customer service



Structural cost advantages and cost leadership



Unparalleled network



Skilled & motivated workforce complemented with experienced Board and Management Team

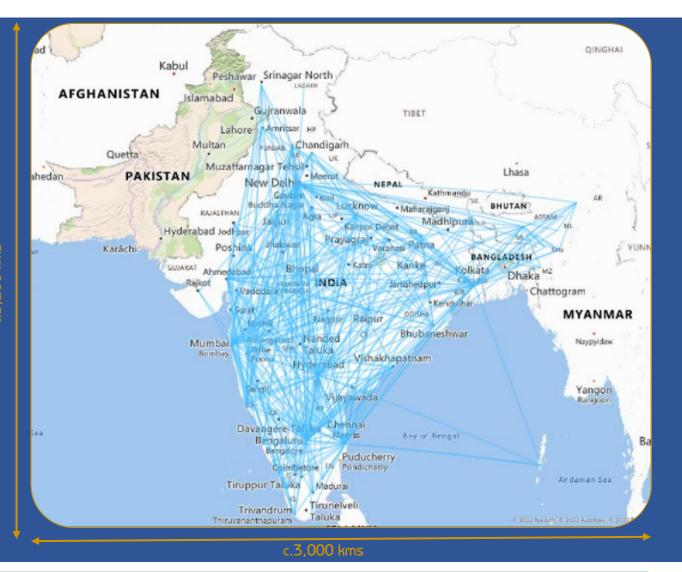
We provide an unbundled, simple and well executed product

India by IndiGo



- 78 Domestic destinations
- 410 domestic city pairs

- Doubled the destinations over last 6 years
- Depth and breadth across Tier 2 and Tier 3 cities in India
- Added Nashik (77th) and adding Dharmshala (78th)² soon....

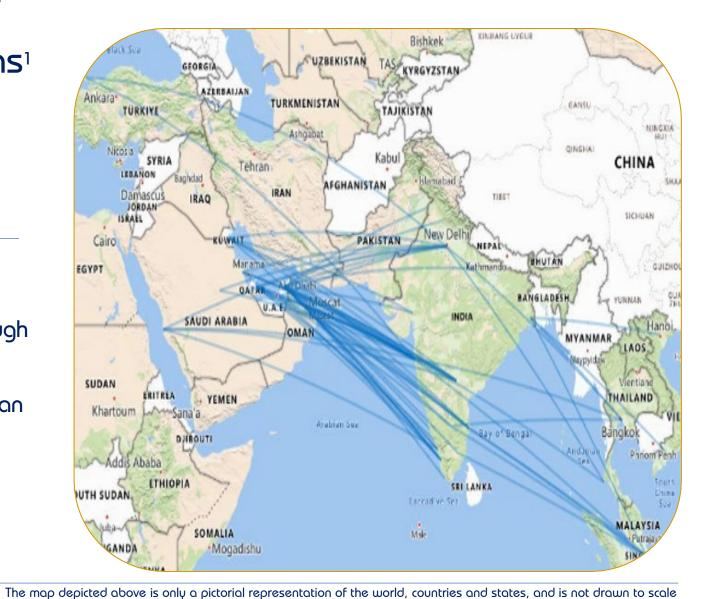


The map depicted above is only a pictorial representation of the world, countries and states, and is not drawn to scale

Internationalization, capitalize on domestic network



- 26 International destinations
- 75 international city pairs²
- 7 strategic partners
- Tripled the destinations over last six years
- Additional 30 destinations in Europe through strategic partners
- Adding Nairobi, Jakarta & some Central Asian destinations



operated Pre-Covid

^{1.} Includes 4 destinations operated Pre-Covid

^{2.} As of the first week of Mar-23, for Apr-23 selling schedule; excluding 4 destinations

Professional and experienced Board





Dr. Venkataramani Sumantran, Chairman and Independent Director

- Industry leader, technocrat, and academic with a career spanning over 37 years
- Chairman and Managing Director of Celeris Technologies since 2014



Mr. Rahul Bhatia, Managing Director

- Promoter and Managing Director of the Company
- Founder and Group Managing Director of InterGlobe Enterprises



Ms. Pallavi Shardul Shroff, Independent Director

- Managing Partner of Shardul Amarchand Mangaldas & Co.
 with over 37 years of extensive experience
- Recognised as one of the Most Powerful Women in Indian Business by Business Today, seven years in succession (2013-19)



Mr. Meleveetil Damodaran, Director

- Retired IAS officer and former Chairman of SEBI, IDBI and UTI
- Chaired high powered committees of the Government of India, Reserve Bank of India (RBI) and Chambers of Commerce



Mr. Vikram Singh Mehta, Independent Director

- Currently the Chairman and distinguished Fellow of Centre for Social and Economic Progress
- Former IAS officer and Chairman of large multinational organizations



Mr. Anil Parashar, Director

- Over 30 years of diverse experience with leadership positions in various multinational organizations
- Representative on PHD Chamber of Commerce, Assocham and FICCI Forums for Taxation and Travel & Tourism



ACM B. S. Dhanoa (Retd.), Independent Director

- Served as the 25th Chief of the Indian Air Force
- Felicitated with various National awards for his leadership and contribution to the Indian Air Force



Mr. Gregg Albert Saretsky, Director

- Aviation industry veteran with an illustrious career spanning over 36 years
- Former President and CEO of WestJet (Canada)

Complemented by a strong management team





Pieter Elbers, Chief Executive Officer



Wolfgang Prock-Schauer,
President & Chief Operating Officer



Gaurav M. Negi, Chief Financial Officer



Neetan Chopra, Chief Digital & Information Officer



Riyaz PeerMohamed, Chief Aircraft Acquisition & Financing Officer



Sukhjit S Pasricha, Group Chief Human Resources Officer



Abhijit DasGupta,

SVP Network Planning & Revenue Management



Saguna Vaid, General Counsel



Vinay Malhotra, Head of Global Sales

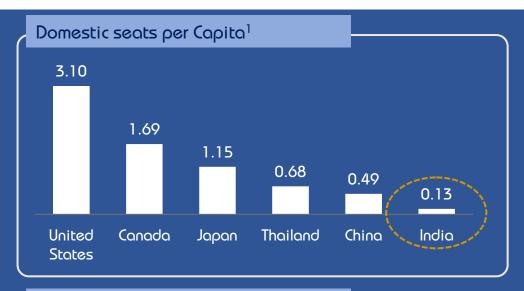
Agenda





India is underpenetrated with huge potential for growth





3rd largest

Domestic Aviation market in the world²

Passenger aircraft needed by 20272



One of the

Fastest growing aviation markets globally³

6.7%

GDP CAGR (2012 - 2019)4

Source: CAPA Research and World bank (FY 2020 / CY 2019)

Source: India Brand Equity Foundation

Source: IATA

Source: World Bank: GDP in Constant USD terms (2015)

Development of infrastructure and other initiatives





Government of India plans to grow airports from 140 to 220 by 2025



USD 11.8 bn investment to construct new greenfield airports and develop existing brownfield airports over a four-year period



RCS (regional connectivity scheme) - UDAN to connect small cities with big cities,

11.6 mn passengers² have already travelled as part of this initiative

2. Source: MoCA and till 28-Feb-23

^{1.} Source: India Brand Equity Foundation Paper: Rise of the Indian Aviation Market

Agenda





Three strategic priorities to support growth







Affordable fares
On-time performance
Courteous & hassle-free service
Unparalleled network



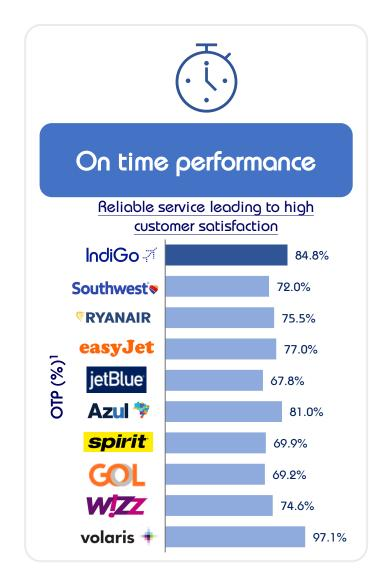


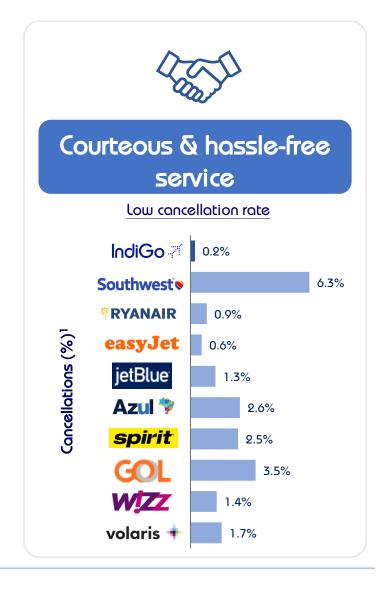
IndiGo is on a mission to boost economic growth, social cohesion and mobility in India by developing our own model with affordable air connectivity and on time & hassle-free service across our country and globe

Reassure: Pillars of IndiGo's service







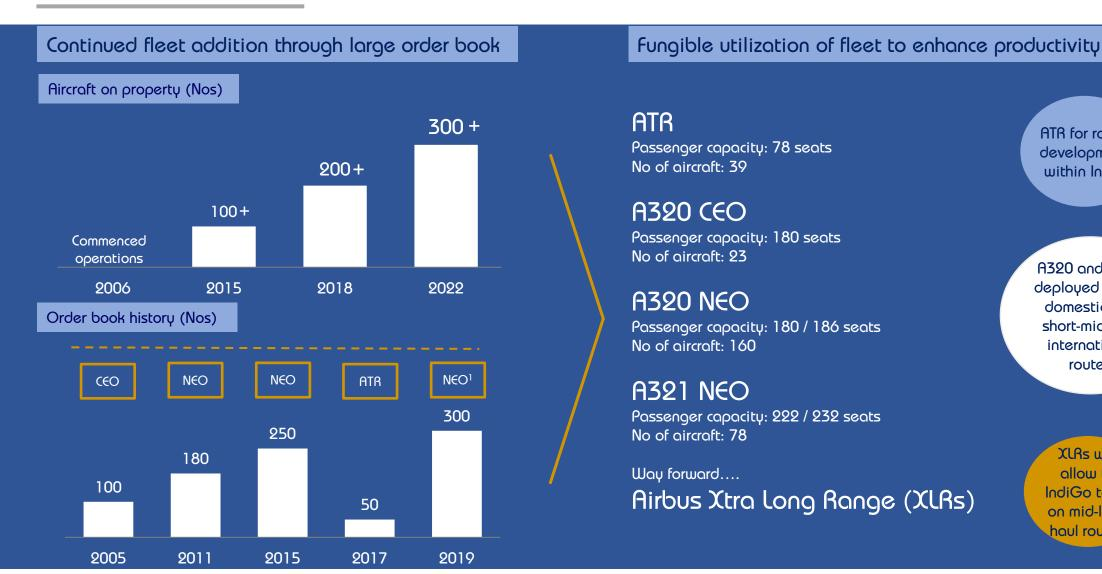


^{1.} Source: OAG; LCCs with 500+ daily departures; Average for 3 months (Dec-22, Jan-Feb 23)

^{2.} Source: CAPA Research: Data for FY 2020 / CY 2020 audited financials excl. forex

Develop: IndiGo will double in size and scale by 2030





ATR for route development within India

A320 and A321 deployed on the domestic and short-mid houl international routes

XLRs will allow to IndiGo to flu on mid-long haul routes.

2. Aircraft count as on 31-Dec-22

Including XLRs

Develop: Readiness to welcome 100+ million customers













Digitalization

Developed an in-house 'Partnership Booking Engine' that drives IndiGo's ability to collaborate seamlessly with global strategic partners



90%+ reduction in inspection time through deployment of sensor-based technology to scan life vests on aircraft

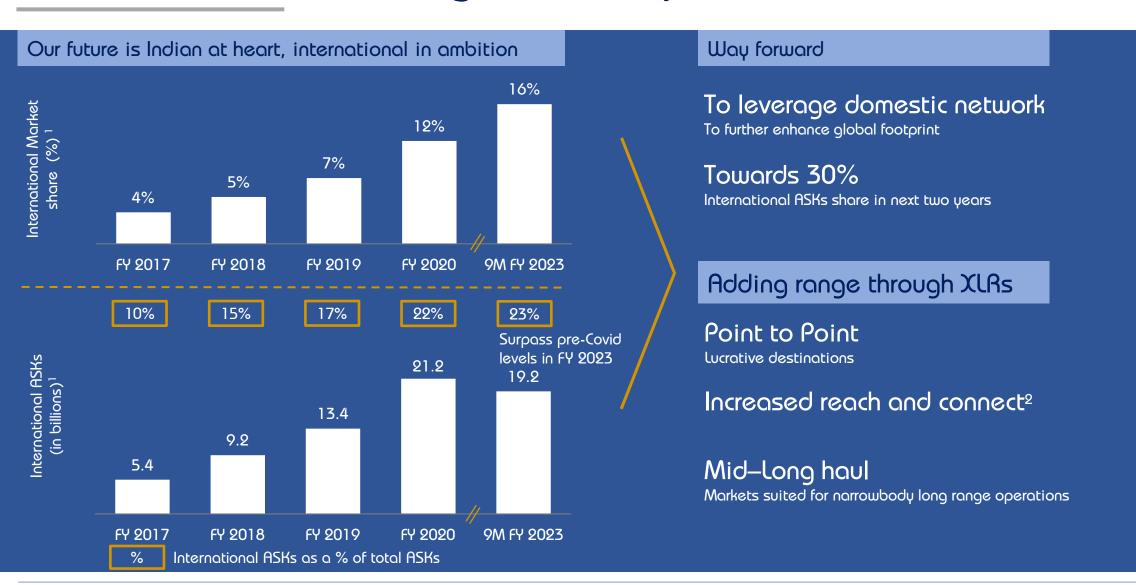
Electronic Flight Folder to digitize the experience and journey for our cockpit crew



1. Feb-23 YTD FY 2023 18

Create: International growth, capitalize on domestic





Source: DGCA
 Source: Airbus

Create: Strategic partnerships across the globe





Create: Leveraging existing platform for growth



We are supplementing the business with

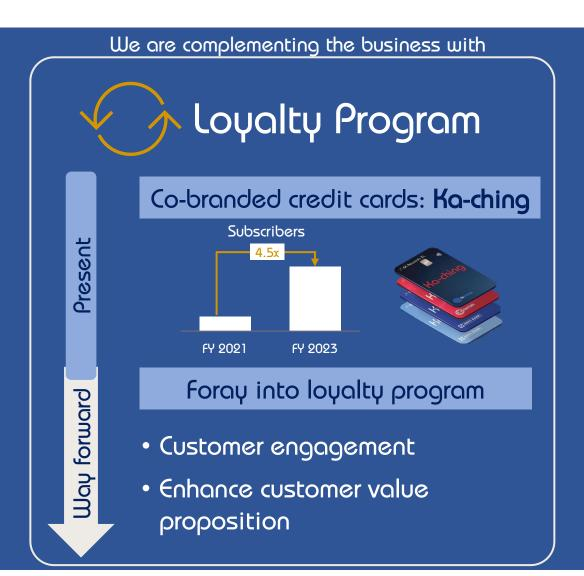


Freighters

(Payload ~27 Tonnes)

- #2 A321P2F in our fleet.
- +#1 in Q3 2023-24.
- Synergies from same pool of pilots and engineers





Agenda





Strong recovery in Q3 2023: Operational & Financial



Fleet Size¹

302



+7% vs. 3Q'22 +18% vs. 3Q'20

Capacity

28.8 bn



+25% vs. 3Q'22 +11% vs. 3Q'20

Passengers

22.3 m



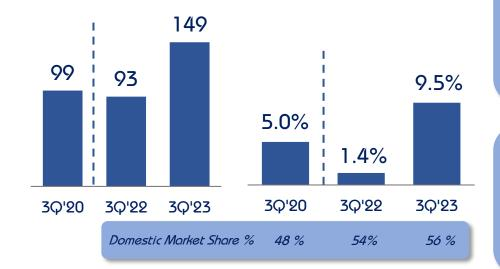
+26% vs. 3Q'22 +10% vs. 3Q'20

Leading Indian carrier known for:

Cost Leadership On-time Performance Robust Growth

Revenue from Operations (INR bn)

PAT as % of Revenue from Operations



OTP²

c.90%



+5% vs. 3Q'22 +17% vs. 3Q'20

Load Factor

.85%



+5% vs. 3Q'22 - 3% vs. 3Q'20

RASK

5.26



+1.18 vs. 3Q'22

+1.36 vs. 3Q'20

^{1.} Closing Fleet at 31-Dec-22

Path ahead | FY 2024



FY 2023 (€)



Fleet Size

306

79% NEOs



Capacity

+18%

vs. FY 2020



Passengers

+85m

+15% vs FY 2020



Network

104 destinations 78 Dom | 26 Intl



Employees²

IndiGo: 32,000

Demand continues to be strong in Q4 2023

FY 2024 (F)

Fleet Size

c.350



Capacity

+ North of mid teens vs FY 2023



Passengers

c.100 mn



Network

+10-15 destinations

end with c.115



Employees²

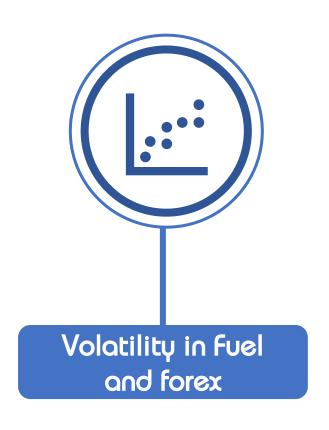
IndiGo: + 5,000

E: Estimated and F: Forecasted

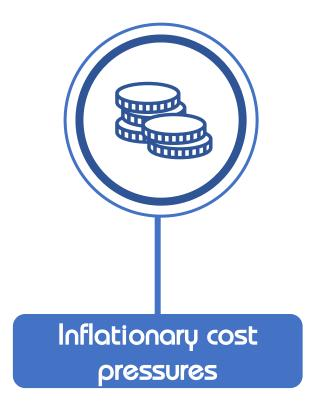
2. On a standalone basis

External variables impacting performance









Agenda





Key ESG initiatives



Environment Environment: Climate change qCO_o emissions per ASK 80.0 18% 75.0 75.1 74.7 reduction 70.0 65.0 64.2 60.0 60.9 60.6 55.0 FY 2020 2023 2018 2019 2021 2022 79% of IndiGo's fleet is New Gen fleet modernization $(CEO \rightarrow NEO)$ 79% 15% 79% Reduction in fuel usage Dec-19 Dec-21 Dec-22 IndiGo is one of the lowest CO₂ emitting airlines in the world

Social

Social I IndiGo Reach







1.21 lakh tons of carbon offset



55,000+ impacted

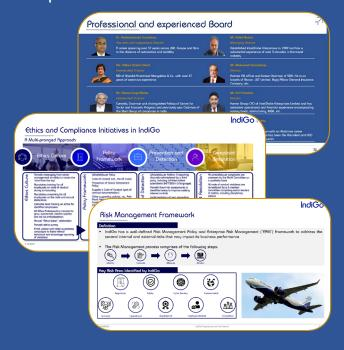


6,000+ days of employment generated

- Be PROUD of who you are!
- Diversity, Equity and Inclusion ... highest women pilots globally
- Person with Disability ~74

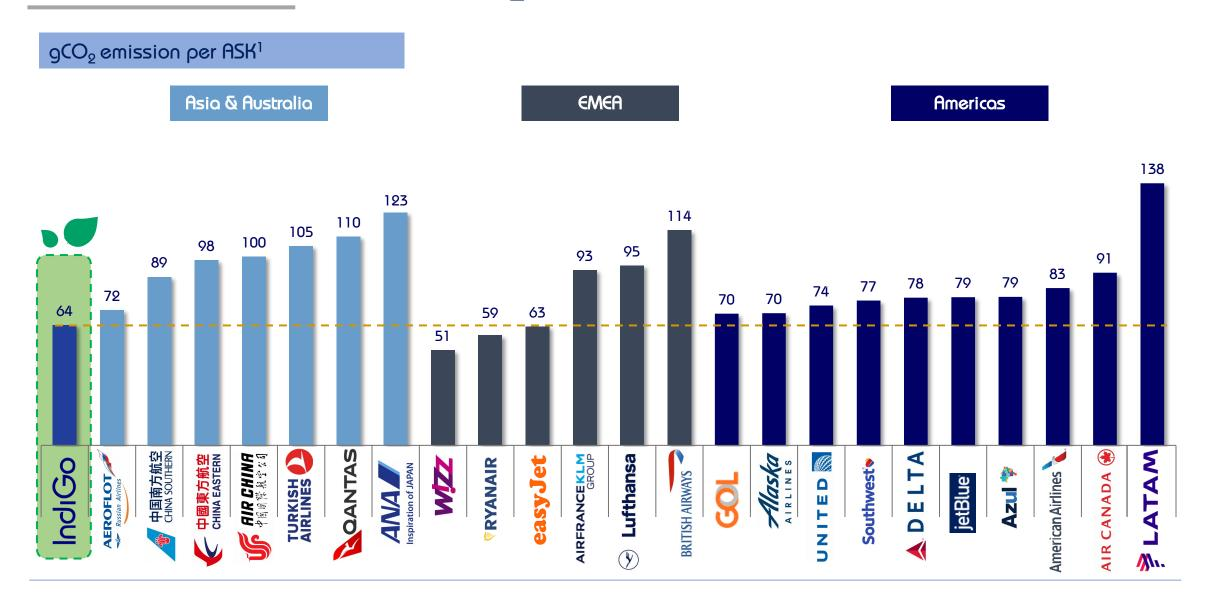
Governance

- Strong Board of Directors
- 6E code of conduct : Ethical Culture
- Risk Management and Emergency response



Amongst the lowest CO₂ emitting airlines





^{1.} Source: Annual Reports and Sustainability Reports of respective Airlines (FY2021); Based on Scope 1 emissions

Women empowerment | Tribal communities in NE India



- IndiGo Reach led "Women Empowerment"
 initiative, to augment the income of tribal women in NorthEast India through building capabilties on scientific
 agricultural practices, trainings, institutionalization of the
 produce and market linkages
- Background: c. 3,500 Bighas of lands been brought under integrated cropping practices for spices cultivation.
 Enhanced skills and capacities of the farmers resulted in increase of income level of the families targeted under this intervention
- >1,500 women across 24 villages impacted
- Average annual income of families / households

doubled through cultivation of spices



IndiGo won the Best CSR award at the 20th FICCI Corporate Social Responsibility Awards ceremony





Annexures

Awards and accolades







Best Low-Cost Airlines in India & South Asia 2022



Ranked 5th in OTP for Mega Airlines (CY 2022)



"Value Airline of the Year" ATW's Airline Industry Achievement Awards 2022



World's Youngest Aircraft fleet in 2023 in the 100+ aircraft category



Highest number of women pilots employed by an airline in the World



Great Place to Worktm Certified



IndiGoReach won best CSR award for Women Empowerment at the 20th FICCI (CSR) Awards



Won Seven Awards at the 'Chief Learning Officer (CLO) Awards 2022' India

Crafting memories







THANK HOU

Investor Relations

Contact us Investor.relations@GoindiGo.in www.GoindiGo.in