

Wall Street Finance Limited

Unit 622, The Summit Business Bay - Omkar, Opp. PVR Cinema, Chakala, M. V. Road, Andheri (East), Mumbai-400093 CIN No. L99999MH1986PLC039660

**2** +91 22 62709600

info@wsfx.in

# www.wsfx.in

Date: 10th November, 2020

**BSE Limited** 

Phiroze Jeejeebhoy Towers, Dalal Street, Mumbai – 400 001

SCRIP CODE: **511147** 

Company: Wall Street Finance Limited

Sub: Investors presentation for the second quarter and half year ended 30<sup>th</sup> September, 2020

In continuation of intimation submitted on 6<sup>th</sup> November, 2020 with regard to conference call arranged for analysts and investors. We are enclosing the presentation on the performance for the second quarter and half year ended 30<sup>th</sup> September, 2020.

You are requested to join conference call on 11<sup>th</sup> November, 2020 at 4.00 p.m. as per details given below:

Sr. No.	Particulars	·	<u> </u>
1	Conference dial-in numbers	Universal Access	+91 22 6280 1163 +91 22 7115 8252
		Local Access Available all over India	+91-7045671221

You are requested to take the same on your record.

Thanking You,
For Wall Street Finance Limited

Chaitali Desai

**Company Secretary** 



### Wall Street Finance Ltd - Brief Profile



1986

Date of Incorporation & Listing in BSE, Started primarily with transportation, bill discounting, hire purchase, merchant banking

2000

Started MTSS operations as principal agent of Western Union 2009

Change in Promoters -Acquisition by Smart Global – Spice Group from Patel's 2016 - 17

Surrender of NBFC License & Sale of MTSS Business to EBIX **July 2019** 

Launch of WSFx Smart Currency Card





















1990 - 91

First listed company in India to get FFMC License from RBI – Start of Forex Operations 2006

First FFMC to get upgraded to AD2 License 2009 - 2016

Growth in MTSS Business with a Network of 9000 Agents Pan India, Principal agent of Western Union, Ria & Instacash through wholly-owned subsidiary Goldman Securities pvt Itd. 2017 - July 2019

Focus on Forex Business, Launch of Digital Platform for Corporate & Agent Segment & Digital transformation of Forex Business June 2020 Launch of

WSFx Smart Fx (B2C) App

- ✓ **WSFX, Wall Street Finance Ltd.** is a part of Smart Global Group, a US\$ 2 Billion Conglomerate, RBI Licenced authorized dealer category II providing customized Foreign Exchange services across all customer segments with a focus on corporate & student
- ✓ Digital Solutions for Forex requirements of Corporates, Agent Partners and Retail customers.
- √ Facilitation of Travel Insurance
- ✓ Pan India presence with 18 + branches across major key cities in India
- ✓ Partnership with Yes Bank & Thomas Cook for their Prepaid travel card solutions
- ✓ Partner with IndusInd Bank, Yes Bank & Axis Bank for Outward Remittances
- ✓ Catering to leading customers like E&Y Group, Mphasis, Novartis, L&T Infotech, Siemens Group, HDFC Credila etc.

### Key Highlights: Q2 / FY 2020 - 2021



#### **Impact of COVID 19**

- Gradual recovery from the severe impact in Q1 due to total lockdown. Pickup in Wholesale activity with Export of Foreign Currency. Growth in Student remittance business over Q1. Corporate and leisure segment affected as International Flight has not resumed except for bubble flights.
- Current business is mainly from
  - Student remittances & Living expenses
  - Wholesale export of currencies
- Corporate and Leisure dependent on revival of international travel
- Cost reduction measures in place, salary cost, consultancy cost, reduction in office rentals, shifting of branches and HO

#### Q2 Financials

GTO – INR 497 Crores NR – INR 3.48 Crores

Exp - INR 3.93 Crores

PBT – INR (0.85) Crores

PAT - INR (0.50) Crores

### **Digital Transformation**

- Good response to WSFx Smart Fx App and our marketing efforts with 3000+ app downloads

# **Key Highlights: Q2 / FY 2020 – 2021**



### **Q2 & Q1 Performance & Comparison**

Particulars (INR Lakhs)	Q2/20-21	Q2/19-20	%Inc		
Revenue from Ops	647.90	988.64	-34%		
Other Income	25.90	47.31	-45%		
PBT	(84.65)	68.01	-224%		
PAT	(49.84)	33.58	-248%		

#### Q2/20-21 & Q2/19-20 Performance & Comparison

4								
Particulars (INR Lakhs)	Q2/20-21	Q2/20-21 Q1/20-21						
Revenue from Ops	647.90	312.22	108%					
Other Income	25.90	24.89	4%					
PBT	(84.65)	(188.50)	-55%					
PAT	(49.84)	(131.20)	-62%					

### H1/20-21 & H1/19-20 Performance & Comparison

Particulars (INR Lakhs)	H1/20-21	H1/19-20	%Inc	
Revenue from Ops	960.13	1,809.06	-47%	
Other Income	445.87	630.94	-29%	
PBT	(273.14)	100.35	-372%	
PAT	(181.04)	57.01	-418%	

# **Forex Standalone Result : P&L Compare**



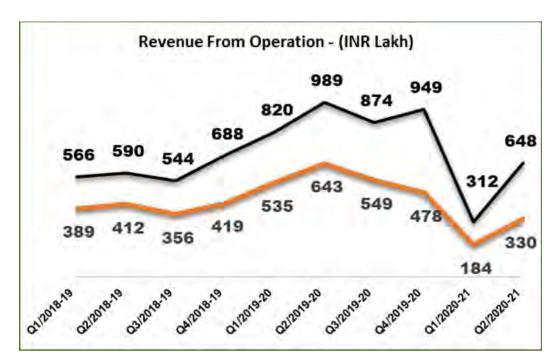
**Profit and Loss Account – Abstract (Standalone)** 

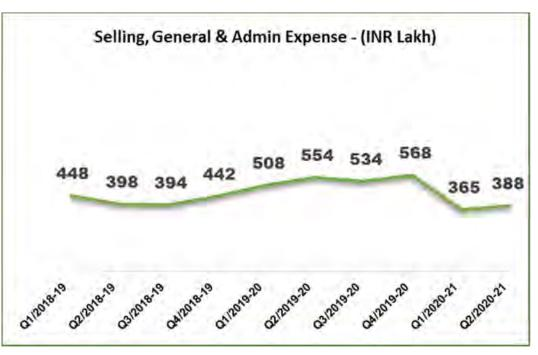
#### **INR Lakhs**

	FY 2020-21		FY 2019-20				FY 2018-19			
Particulars	Q2	Q1	Q4	Q3	Q2	Q1	Q4	Q3	Q2	Q1
	(Unaudited)	(Unaudited)	(Audited)	(Unaudited)	(Unaudited)	(Unaudited)	(Audited)	(Unaudited)	(Unaudited)	(Unaudited)
Revenue from Operations	647.90	312.22	949.50	873.67	988.64	820.42	688.08	543.83	590.04	565.84
Less: Direct Cost	318.10	127.77	471.50	324.57	345.84	285.10	268.89	187.42	178.25	176.63
Revenue from Operations (Net)	329.80	184.45	478.00	549.10	642.80	535.32	419.19	356.41	411.79	389.21
Other Income	25.90	24.89	49.25	50.77	47.31	51.80	100.39	82.18	36.81	58.36
Total Revenue	355.71	209.34	527.24	599.87	690.12	587.12	519.58	438.59	448.61	447.57
Selling, General & Admin Exp	388.21	364.64	568.18	534.00	554.10	507.52	441.86	394.06	397.51	447.77
Provisions	-	-	87.60	-	-	-	-	-	-	-
EBIDTA	(32.50)	(155.30)	(128.54)	65.87	136.02	79.60	77.72	44.53	51.09	(0.20)
Finance Cost	19.76	8.06	27.90	36.13	48.07	32.79	29.11	30.92	34.87	31.96
EBDTA	(52.26)	(163.36)	(156.44)	29.74	87.95	46.81	48.61	13.61	16.22	(32.15)
Depreciation	32.39	25.13	28.66	18.88	19.93	14.47	5.33	10.77	10.77	12.27
PBT	(84.65)	(188.50)	(185.10)	10.86	68.01	32.34	43.28	2.84	5.45	(44.43)
Tax Expense	(28.59)	(58.82)	(67.46)	9.77	26.13	10.08	2.05	(0.50)	(2.70)	(3.88)
Other comprehensive income	6.22	(1.52)	1.07	-	(8.30)	1.17	(9.75)	4.81	9.62	-
PAT	(49.84)	(131.20)	(116.56)	1.09	33.58	23.43	31.48	8.14	17.77	(40.55)

# **Comparative Quarter on Quarter – Revenue & Expenses**



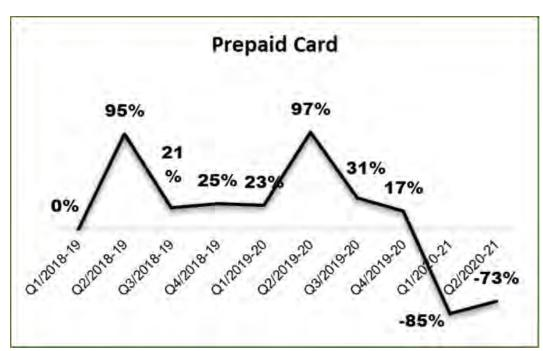


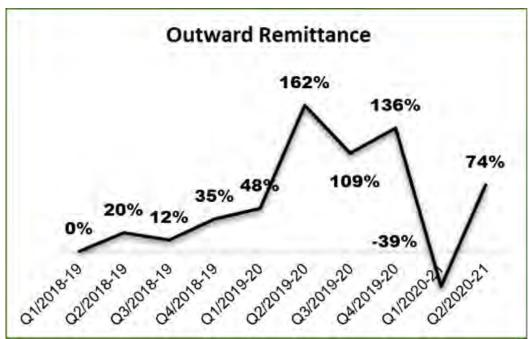


- Gross Revenue
- Net Revenue

### **Priority Segments – Forex Turnover**







#### **Notes:**

- The growth on both charts are pegged on Q3/2017-18 as the base year and growth are shown on the base year
- Prepaid cards and outward remittance segment seasonality (students) and hence the spike in Q2 of 18-19 & Q2 of 19-20 is seen from
  the above graph
- Q4/2019-2020, Q1/2020-2021 and Q2/2020-2021 has been affected due to COVID19 Business impacted from Feb 20 onwards.



### **Smart Corporate**

Automated Forex Ordering Platform customised to manage forex requirements of Large Corporate, SME & MSME both on App and Web

Digital GTO 40% of the segment



#### **Smart Agent**

Platform for Agent Partners (travel agents, educational consultants) to order Foreign Exchange for customers, Tour Remittances both in App and Web

250 + Agents On boarded



### **Digital Forex Tech Company**



### **Smart FX B2C App**

E-com Platform and app for end consumers to order forex / outward remittances. Easy, convenient and transparent

Launched – 17<sup>TH</sup> June 2020 3000+ apps download



### **WSFx Smart Currency & App**

Industry first Foreign Currency with Rupee wallet in Smart App for card management on the go.



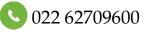


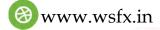
# **Thank You**

**Head Office** 

Wall Street Finance Ltd.

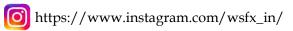
Unit 622, 6th Floor, The Summit Business Bay – Omkar, M. V. Road, Opp. PVR Cinema, Chakala – Andheri (East), Mumbai - 400093



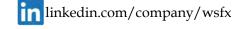




https://www.facebook.com/wsfx.in/







#### **Disclaimer**



The material in this presentation has been prepared by Wall Street Finance Limited and is general background information about Wall Street's activities current as at the date of this presentation. This information is given in summary form and does not purport to be complete.

Information in this presentation, should not be considered as advice or a recommendation to investors or potential investors in relation to holding, purchasing or selling securities and does not take into account your particular investment objectives, financial situation or needs. Before acting on any information you should consider the appropriateness of the information having regard to these matters and in particular, you should seek independent financial advice.

This presentation may contain forward looking statements including statements regarding our intent, belief or current expectations with respect to Wall Street's businesses and operations, market conditions, results of operation and financial condition and specific provisions.

Readers are cautioned not to place undue reliance on these forward looking statements. Wall Street does not undertake any obligation to publicly release the result of any revisions to these forward looking statements to reflect events or circumstances after the date hereof to reflect the occurrence of unanticipated events.

While due care has been used in the preparation of forecast information, actual results may vary in a materially positive or negative manner. Forecasts and hypothetical examples are subject to uncertainty and contingencies outside Wall Street's control. Past performance is not a reliable indication of future performance.