

July 22, 2020

1. National Stock Exchange of India Ltd.

Exchange Plaza, 5th Floor

Plot No. C/1, G Block; Bandra (East)

Mumbai 400 051

NSE Scrip Code: RADIOCITY

ISIN: INE919I01024

2. **BSE Limited**

Corporate Relationship Department

Phiroze Jeejeebhoy Towers

Dalal Street; Fort Mumbai 400 001

BSE Scrip Code: 540366

ISIN: INE919I01024

Dear Sirs,

Sub: Investor Presentation

Pursuant to Regulation 30 of SEBI (Listing Obligations and Disclosure Requirements) Regulations, 2015, we are enclosing herewith a copy of Investor Presentation on financial results of the Company for quarter ended June 30, 2020.

The aforesaid Investor Presentation will also be uploaded on the website of the Company i.e. www.radiocity.in

Kindly take the above on record and oblige.

Yours faithfully

For Music Broadcast Limited

Chirag Bagadia

Company Secretary and Compliance Officer

Encl: a/a











Safe Harbor





This presentation and the accompanying slides (the "Presentation"), which have been prepared by **Music Broadcast Limited** (the "Company"), have been prepared solely for information purposes and do not constitute any offer, recommendation or invitation to purchase or subscribe for any securities, and shall not form the basis or be relied on in connection with any contract or binding commitment what so ever. No offering of securities of the Company will be made except by means of a statutory offering document containing detailed information about the Company.

This Presentation has been prepared by the Company based on information and data which the Company considers reliable, but the Company makes no representation or warranty, express or implied, whatsoever, and no reliance shall be placed on, the truth, accuracy, completeness, fairness and reasonableness of the contents of this Presentation. This Presentation may not be all inclusive and may not contain all of the information that you may consider material. Any liability in respect of the contents of, or any omission from, this Presentation is expressly excluded.

Certain matters discussed in this Presentation may contain statements regarding the Company's market opportunity and business prospects that are individually and collectively forward-looking statements. Such forward-looking statements are not guarantees of future performance and are subject to known and unknown risks, uncertainties and assumptions that are difficult to predict. These risks and uncertainties include, but are not limited to, the performance of the Indian economy and of the economies of various international markets, the performance of the industry in India and world-wide, competition, the company's ability to successfully implement its strategy, the Company's future levels of growth and expansion, technological implementation, changes and advancements, changes in revenue, income or cash flows, the Company's market preferences and its exposure to market risks, as well as other risks. The Company's actual results, levels of activity, performance or achievements could differ materially and adversely from results expressed in or implied by this Presentation. The Company assumes no obligation to update any forward-looking information contained in this Presentation. Any forward-looking statements and projections made by third parties included in this Presentation are not adopted by the Company and the Company is not responsible for such third party statements and projections.

ll lips

COVID-19 Impact on M&E Industry















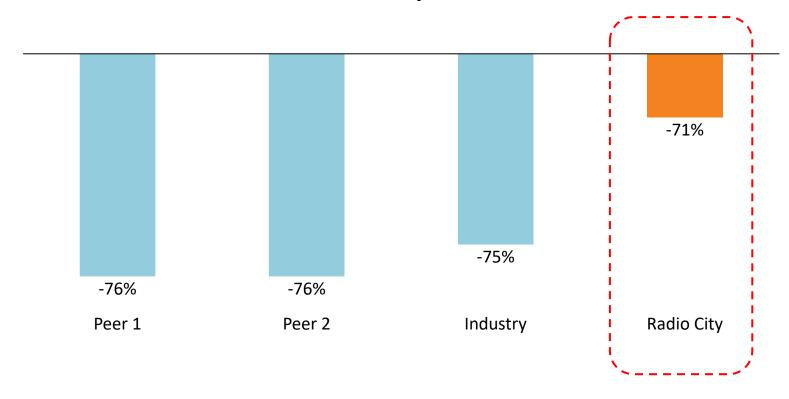
	Ad Volume in Cr	Display Volume in Cr	Video Ad Secondage in Cr	Sq Cm Volume in Cr	Ad Secondage Volume in Cr
Q1 FY21	26	2,93,600	19	8	1.9
Q1 FY20	41	4,76,100	34	32	7.8
Growth	-38%	-38%	-44%	-75%	-75%







Q1 FY21 Radio Industry Performance



Gained Volume Market Share in Q1FY21

FY 20 Exit

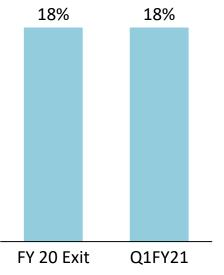
Q1FY21

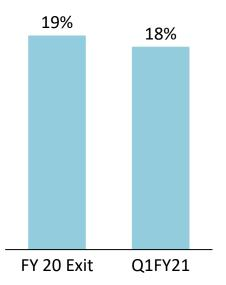












Radio City is at highest volume Market share amongst all Operator's Main Frequency



Revenue Initiatives & Success Stories







- Closed Long Term Ad-Deals totaling to ~25% of last years revenue
- Out of the 1,000+ new clients in Radio Industry, Radio City attracted the majority with **366 clients**
- Tactical Deals have contributed to more than 30% in Q1 revenues



Cost and Marketing Initiatives proving effective

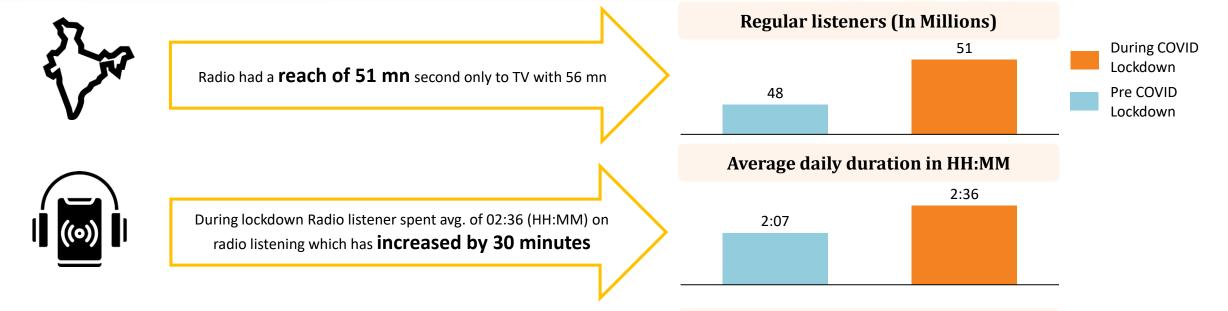


Cost Efficiency	Operating Cost saving of Rs. 17.8 Crs in Q1, which is 38% Cost Reduction compared to Q1FY20
\$ Collection Efficiency	Overall improvement in collection by 9 days
Strong Liquidity Position	Cash and Cash Equivalents of Rs 239 Crs as on June 30th 2020 compared to Rs 220 Crs on 31 st March 2020

COVID-19 Lockdown Boosts Radio Consumption..









Total daily man hours of Radio consumption increased from 102 mn to **131 mn**

Total daily duration (In Million man hours)



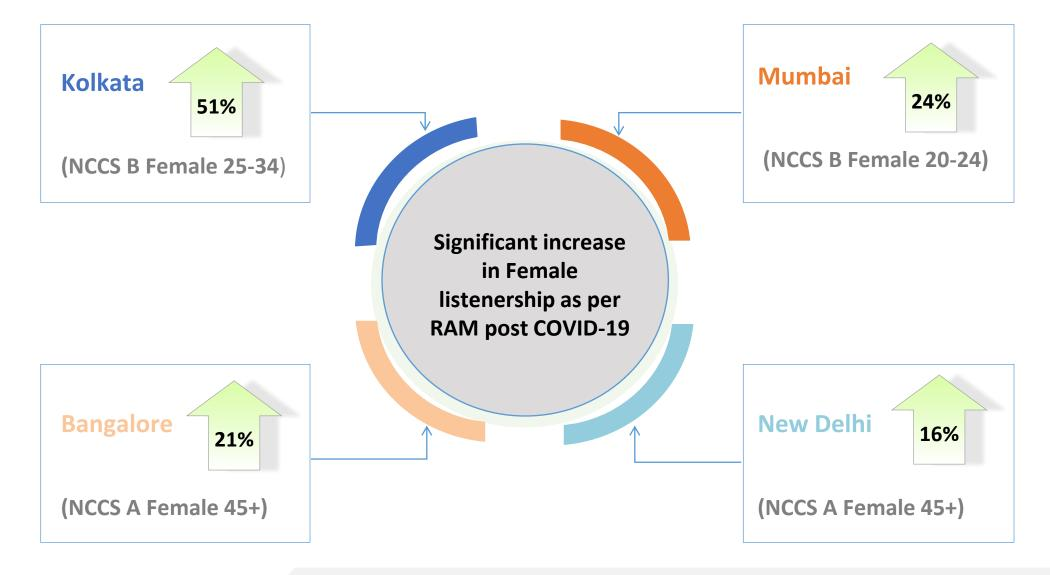
Radio listenership has grown significantly amongst SEC B, C and D/E with Time Spent on Radio has grown highest in SEC D/E at 28%

Source: AZ Research: Impact on Media consumption in Urban India (Audience Survey across 6 metros i.e. Mumbai, Delhi, Bangalore, Kolkatta, Pune & Hyderabad)

Also showed High Growth in Women Listenership (Significate TG for Advertiser)









Radio Industry - Q1FY21 Category Trend





Growth Categories



28%

Growth (YOY)

Volume Contribution

Volume Growth



De-Growth Categories







9%



7%



Education




















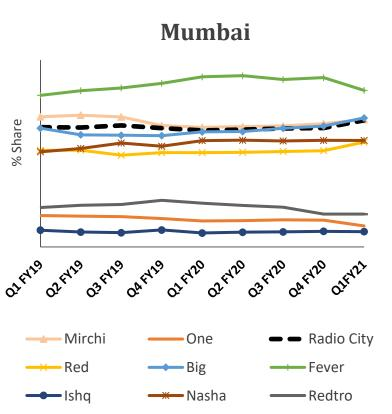


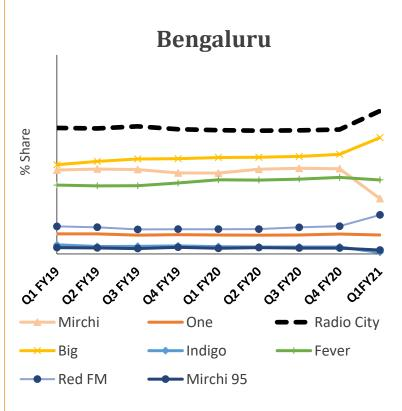
Radio City Listenership trends in Mumbai, Delhi and Bengaluru

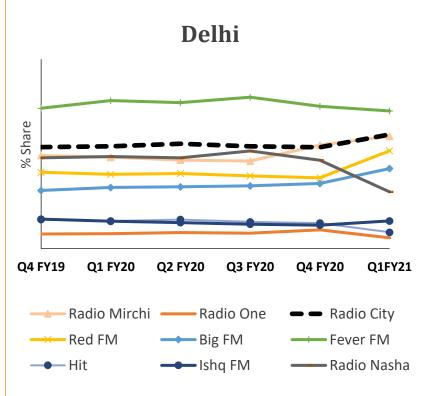




Listenership Market Share Data







Digital Performance





Social Media Reach

Digital reach of **179.6M** through social media apps like Youtube, Facebook, Twitter, Instagram and Web Radio

- Rank #1 4.2 Mn Likes
- Rank #2 3.1 Lakhs
- Rank #3 1.38 Lakhs
- Rank #3
 Views 188 Mn
 Subscribers 9.3 L

Q1FY21 Video IP's Highlights









Concert From Home in South & Rajasthan received 2.12 million views & 3.5 million reach

Concert For Nation Instagram Live with
singers was held which
fetched 36k views

Facebook
Crossed 14 Million
Views
Reach of more than 28
Million

Crossed 10 Million
Views on Youtube
In Q1 the episodes
received 2.7 Million
Views

Facebook
Episode received 5.5
Lakh views
Reach of more than 1
Million



Initiatives in the Quarter





Ghar Se Na Niklenge Anthem




Radio City has launched an anthem 'Ghar se na niklenge', urging citizens to come forward and support the nation by donating for the PM Cares Fund. The anthem has been voiced by singers Divya Kumar, Benny Dayal, Asees Kaur, Meghna Mishra, and Nakash Aziz. It is being aired across Radio City's Hindi Speaking Markets. The music video of the anthem features Radio City RJs along with artists like Sahil Khattar, Sushant Poojary, Paul Marshal, Rahul Shetty, Deepak Singh, Himanshu Parihar, Hiten Shah et

Radio City : Concert From Home



Radio City launched Radio City's 'Concert From Home' to entertain its listeners during the lockdown. The initiative witnessed more than 100 artists, including famous singers and music composers, perform from their homes to engage Radio City's audience spread across 39 stations in 12 states for 30 day.

Dabbewale Ka Dabba Bharo



Radio City, launched a fund raiser initiative, Dabbewale ka Dabba Bharo to urge Mumbaikars, to come forward and contribute towards the initiative. Various celebrities, digital influencers like Amrita Rao, Sahil Khan, Rohit Roy, Aditi Singh Sharma, Abhijeet Sawant, Madhushree, Mumbai foodie, etc have lent their support to the campaign. There has been an overwhelming response from the citizens with help pouring in and 21 lakh rupees has been collected and handed over to the Mumbai Dabbawala Association.



Initiatives in the Quarter





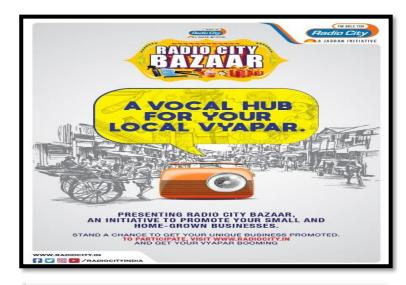
Radio City and Spotify Association





Radio City partnered with Spotify, to provide the former's content, including more than 1400 episodes of 16 audio IPs, exclusively to Spotify users. Radio City will provide content in 6 languages, including Hindi, Gujarati, Kannada, Tamil, Punjabi, and English, as well as across genres such as Romance, Comedy, Crime, Poetry, among others.

Radio City Bazaar



Radio City, launched a novel initiative of Radio City Bazaar, which aims to turn the spotlight onto industrious homegrown businesses to give them a credible platform to build awareness about their business propositions. Through this initiative, Radio City stations across the nation have been giving an opportunity for these businesses to talk about their offerings on-air and reach out to a diverse set of audience.

Rag Rag Mein Positivity



Through Rag Rag Mein Positivity campaign, Radio City proactively airs positive stories on air through their shows across the nation, giving citizens hope that this phase shall pass soon. The conversations across the channel is hopeful, with the RJs being factual and informative but not bordering on negative sensationalism. The RJ's are sharing positive stories, speaking about mental and physical well being during this tough phase

Awards in the Quarter





Great Places To Work Asia Ranking



Music Broadcast Limited ranks 4th on the 2020 Best Workplaces in Asia list, per Great Place to Work® — the global authority on workplace culture. The ranking of Asia's Best Workplaces is based on data collected prior to the novel coronavirus outbreak.

New York Festivals Radio Awards



Radio City has bagged 5 awards at New York Awards 2020 including a silver medal for Craft – Best Sound and 5 finalist certificates

Profit and Loss





Q1FY21	Q1FY20	YoY	Q4FY20	QoQ	FY20	FY19	YoY
14.4	69.8	-79%	45.9	-69%	247.8	324.7	-24%
4.5	5.0		4.8		19.7	21.4	
11.6	16.2		12.4		55.4	69.0	
13.5	26.2		24.6*		106.1*	121.2	
-15.2	22.36	NA	4.2*	NA	66.6*	113.2	-41%
-	32.0%		9.1%		26.9%	34.9%	
4.7	3.3		3.9		16.3	15.1	
8.5	8.6		8.6		34.8	27.1	
-19.0	17.1	NA	-0.6*	NA	48.1*	101.2	-52%
-	24.4%		-		19.4%	31.2%	
0.7	2.6		2.1		9.8	5.6	
-19.7	14.5		-2.7		38.4	95.5	-60%
0.0	0.0		9.5		9.5	0.0	
-19.7	14.5	NA	-12.1	NA	28.9	95.5	-70%
-5.8	6.1		-3.2		0.7	33.9	
-13.9	8.4	NA	-8.9	NA	28.2	61.6	-54%
-	12.1%		-		11.4%	19.0%	
0.4	0.0		0.3		0.3	0.0	
-13.5	8.4	NA	-8.6	NA	28.5	61.6	-54%
	14.4 4.5 11.6 13.5 -15.2 - 4.7 8.5 -19.0 - 0.7 -19.7 0.0 -19.7 -5.8 -13.9 - 0.4	14.4 69.8 4.5 5.0 11.6 16.2 13.5 26.2 -15.2 22.36 - 32.0% 4.7 3.3 8.5 8.6 -19.0 17.1 - 24.4% 0.7 2.6 -19.7 14.5 0.0 0.0 -19.7 14.5 -5.8 6.1 -13.9 8.4 - 12.1% 0.4 0.0	14.4 69.8 -79% 4.5 5.0 11.6 16.2 13.5 26.2 -15.2 22.36 NA - 32.0% 4.7 3.3 8.5 8.6 -19.0 17.1 NA - 24.4% 0.7 2.6 -19.7 14.5 NA -5.8 6.1 -13.9 8.4 NA - 12.1% 0.4 0.0	14.4 69.8 -79% 45.9 4.5 5.0 4.8 11.6 16.2 12.4 13.5 26.2 24.6* -15.2 22.36 NA 4.2* - 32.0% 9.1% 4.7 3.3 3.9 8.5 8.6 8.6 -19.0 17.1 NA -0.6* - 24.4% - - 0.7 2.6 2.1 - -19.7 14.5 NA -12.1 -5.8 6.1 -3.2 -13.9 8.4 NA -8.9 - 12.1% - - 0.4 0.0 0.3 0.3	14.4 69.8 -79% 45.9 -69% 4.5 5.0 4.8 11.6 16.2 12.4 13.5 26.2 24.6* 12.4 13.5 26.2 24.6* 12.4 13.5 12.4 14.6 12.1 12.4 14.6 12.1 14.6 12.1 14.2 12.1 <	14.4 69.8 -79% 45.9 -69% 247.8 4.5 5.0 4.8 19.7 11.6 16.2 12.4 55.4 13.5 26.2 24.6* 106.1* -15.2 22.36 NA 4.2* NA 66.6* - 32.0% 9.1% 26.9% 4.7 3.3 3.9 16.3 8.5 8.6 8.6 34.8 -19.0 17.1 NA -0.6* NA 48.1* - 24.4% - 19.4% 0.7 2.6 2.1 9.8 -19.7 14.5 -2.7 38.4 0.0 0.0 9.5 9.5 -19.7 14.5 NA -12.1 NA 28.9 -5.8 6.1 -3.2 0.7 -13.9 8.4 NA -8.9 NA 28.2 - 12.1% - 11.4% 0.4 0.0 0.3 0.3	14.4 69.8 -79% 45.9 -69% 247.8 324.7 4.5 5.0 4.8 19.7 21.4 11.6 16.2 12.4 55.4 69.0 13.5 26.2 24.6* 106.1* 121.2 -15.2 22.36 NA 4.2* NA 66.6* 113.2 - 32.0% 9.1% 26.9% 34.9% 4.7 3.3 3.9 16.3 15.1 8.5 8.6 8.6 34.8 27.1 -19.0 17.1 NA -0.6* NA 48.1* 101.2 - 24.4% - - 19.4% 31.2% 0.7 2.6 2.1 9.8 5.6 -19.7 14.5 -2.7 38.4 95.5 0.0 0.0 9.5 9.5 0.0 -19.7 14.5 NA -12.1 NA 28.9 95.5 -5.8 6.1 -3.2 0.7 33.9 -13.9 8.4 NA -8.9

Due to Covid-19, the figures do not represent normal quarter/operations and to that extent are not strictly comparable with last year or preceding quarter

^{*} Excludes One-time Expenses of Rs. 9.5 crs (Rs. 4.9 crs being additional loss allowances on doubtful debts on estimated basis considering the future recoverability due to emergence of COVID 19 impact; Rs. 2.8 crs provided towards security deposit given to lessor of property located at Mumbai; Rs. 1.8 crs provided towards Legal and professional fees for proposed investment in Reliance Broadcast Network Limited)



Contact Us



CIN: L64200MH1999PLC137729

Ms. Sangeetha Kabadi

Email: sangeethak@myradiocity.com

Mr. Jimmy Oza

Email: jimmyo@myradiocity.com

www.radiocity.in

SGA Strategic Growth Advisors

CIN: U74140MH2010PTC204285

Ms. Payal Dave

Email: payal.dave@sgapl.net

Mr. Jigar Kavaiya

Email: jigar.kavaiya@sgapl.net

www.sgapl.net