

Transpek Industry Limited Reg. Office: 4th Floor, Lilleria 1038

Gotri - Sevasi Road reative Chemistry Vadodara - 390021. Gujarat, (India)

Date: 5th June, 2023

To,
BSE Limited
P.J. Towers,
Dalal Street, Mumbai – 400 001

Ref: Scrip Code: 506687

**Subject: Investor Presentation** 

Dear Sir/Madam,

Pursuant to Regulation 30(6) of the Securities and Exchange Board of India (Listing Obligations and Disclosure Requirements), Regulations, 2015, we enclose herewith Investor presentation for June, 2023.

The aforementioned presentation will also be uploaded on the Company's website viz. www.transpek.com.

We request you to take the above on your records and acknowledge receipt.

Thanking you,

Yours faithfully,
For Transpek Industry Limited

Bimal V. Mehta Managing Director

DIN: 00081171





Company Identification No.: L23205GJ1965PLC001343







Investor Presentation
June 2023

### Safe Harbour



This presentation and the accompanying slides (the "Presentation"), which have been prepared by **Transpek Industry Limited** (the "Company"), have been prepared solely for information purposes and do not constitute any offer, recommendation or invitation to purchase or subscribe for any securities, and shall not form the basis or be relied on in connection with any contract or binding commitment what so ever. No offering of securities of the Company will be made except by means of a statutory offering document containing detailed information about the Company.

This Presentation has been prepared by the Company based on information and data which the Company considers reliable, but the Company makes no representation or warranty, express or implied, whatsoever, and no reliance shall be placed on, the truth, accuracy, completeness, fairness and reasonableness of the contents of this Presentation. This Presentation may not be all inclusive and may not contain all of the information that you may consider material. Any liability in respect of the contents of, or any omission from, this Presentation is expressly excluded.

Certain matters discussed in this Presentation may contain statements regarding the Company's market opportunity and business prospects that are individually and collectively forward-looking statements. Such forward-looking statements are not guarantees of future performance and are subject to known and unknown risks, uncertainties and assumptions that are difficult to predict. These risks and uncertainties include, but are not limited to, the performance of the Indian economy and of the economies of various international markets, the performance of the industry in India and world-wide, competition, the company's ability to successfully implement its strategy, the Company's future levels of growth and expansion, technological implementation, changes and advancements, changes in revenue, income or cash flows, the Company's market preferences and its exposure to market risks, as well as other risks. The Company's actual results, levels of activity, performance or achievements could differ materially and adversely from results expressed in or implied by this Presentation. The Company assumes no obligation to update any forward-looking information contained in this Presentation. Any forward-looking statements and projections made by third parties included in this Presentation are not adopted by the Company and the Company is not responsible for such third-party statements and projections.





Q4 & FY23 - Financial Highlights

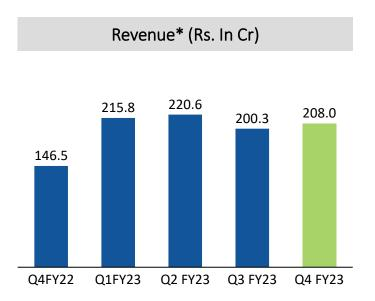
# **Business Highlights**

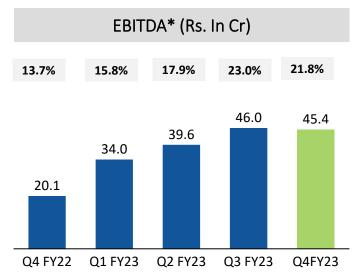


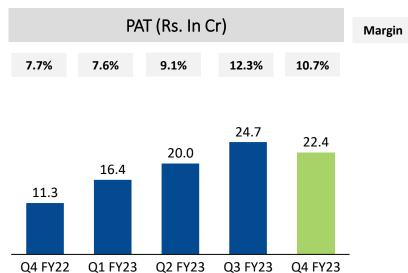
- Business performance has seen a significant improvement during the last quarter. The revenues in FY23 were better as compared to the same period last year. Overall business for FY23 grew by 35% on YoY basis primarily driven by better product mix and healthy traction in the international market as compared to the domestic business.
- In terms of product developments, company is also working on different chemistry-linked products other than alkyl & acid chlorides chemistry to broaden the clients base and end-user market. The new product that we launched last quarter has started to contribute.
- Company is expanding its global footprint and working with new customers in South America, Eurasia, & Japan. We have already received some orders from these regions and expect to do large volume business in coming years.
- Capital expenditure is expected to be near Rs. 50–55 crores to replace few equipment, Infrastructure, EHS, R&D, energy saving, and other activities.
- We are brainstorming few strategic options dependent upon the list of the products we plan to make. It will take couple of quarters to finalise the same. Meanwhile, we are also seeking permission for brownfield expansion, which takes longer time than expected and may not be granted.
- We are working to maintain our market leadership in the core business with strong emphasis on sustainability.
- Given the Company's strong performance, the Board has recommended a final dividend of Rs. 27.5 per share.

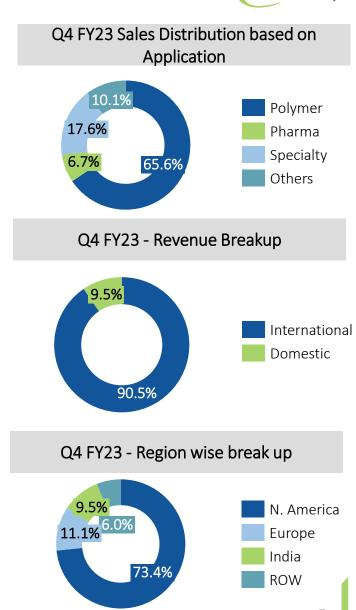
# Performance Highlights





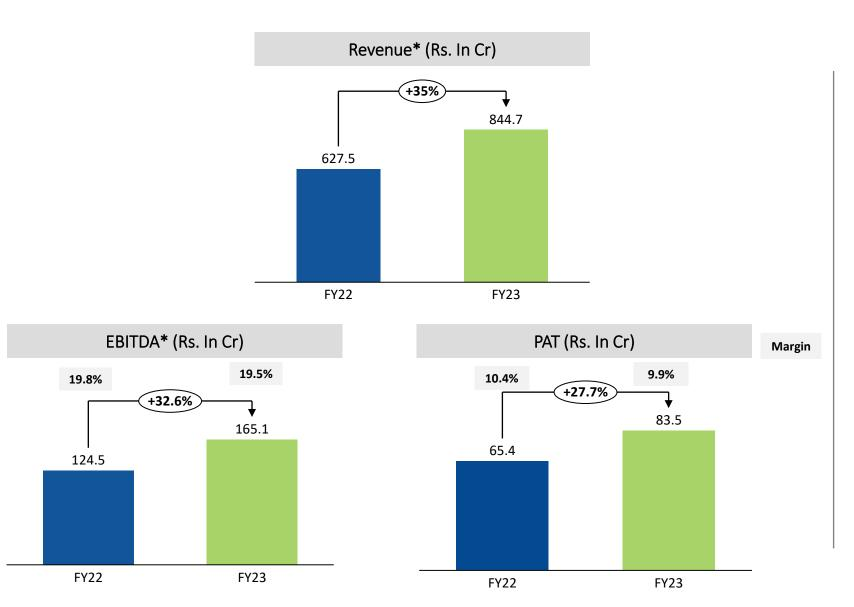


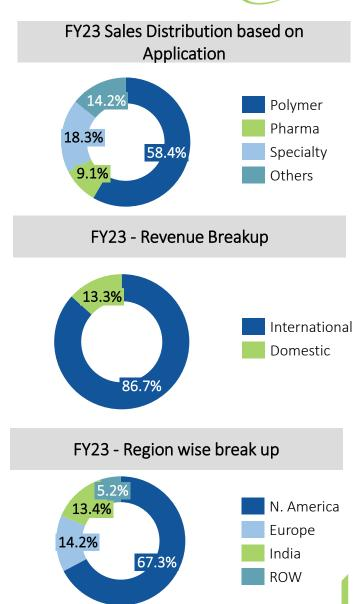




# **Performance Highlights**







# Q4 & FY23 - Consolidated Profit & Loss Account



Particulars (Rs. Crores)	Q4 FY23	Q4 FY22	Y-o-Y	FY23	FY22	Y-o-Y
Revenue from Operations	202.8	142.7		826.9	599.1	
Other Income	5.3	3.8		17.8	28.4	
Total Revenue from operations	208.0	146.5	42.0%	844.7	627.5	34.6%
Cost of materials consumed	100.8	78.8		441.5	332.9	
Purchases of stock-in-trade	0.0	0.0		0.0	0.0	
Changes in inventories	4.7	0.1		-3.5	-18.2	
Total Raw Material	105.5	78.9		438.0	314.7	
Employee Expenses	14.9	12.1		60.3	51.5	
Other Expenses	42.2	35.3		181.4	136.8	
EBITDA (Including Other Income)	45.4	20.1	125.4%	165.1	124.5	32.6%
EBITDA Margin (%)	21.8%	13.7%		19.5%	19.8%	
Depreciation	8.5	7.7		33.0	29.7	
EBIT	36.9	12.4		132.0	94.8	
EBIT Margin (%)	18.2%	8.7%		16.0%	15.8%	
Finance Cost	5.8	2.7		19.2	10.5	
Exceptional Item	0.0	0.0		0.0	0.0	
Profit before Tax	31.1	9.7		112.8	84.2	
Tax	8.8	-1.6		29.3	18.8	
Profit After Tax	22.4	11.3	97.7%	83.5	65.4	27.6%
PAT Margin (%)	10.7%	7.7%		9.9%	10.4%	
EPS (in Rs.)	40.06	20.24		149.45	117.09	

# FAQ's



#### Capex

- The Capex for next two years will be based on the timing of the introduction of new products and any significant investment will be announced appropriately.
- It is proposed to replace an existing old plant with a new plant of about 70% higher capacity. This would help capture higher demand of the product in future. This will be a multi-product plant to ensure flexibility based on market conditions.

### Logistic & Sourcing

• The company has not faced any major sourcing issues. The cost of raw material and logistics has started to ease out. However, the uncertainty and volatility in global economic conditions continue. The Company has been actively managing the issues with good outcomes.

### **Business Volumes**

- The business has recovered and has reached to good volume in FY 2023.
- While the overall business, economic & political situation continues to have significant uncertainties at present, the Company does not expect any major impact on its volumes in the coming period.

#### **EBITDA**

• Average expected EBITDA is about 16% to 20%. However, this can go beyond this range up or down as it is dependent on product mix (based on the demand), pricing and volumes. Also, it can vary from quarter to quarter due to product mix, raw material prices and numerator/denominator effect.





Transpek at Glance

# About us





Environment Protection







Over three decades of presence in the international market

Part of Excel group of companies

Over 5 decades
experience in
Sulphur and
Chlorine
Chemistry





Exploring every possible compound from Sulphur and Chlorine

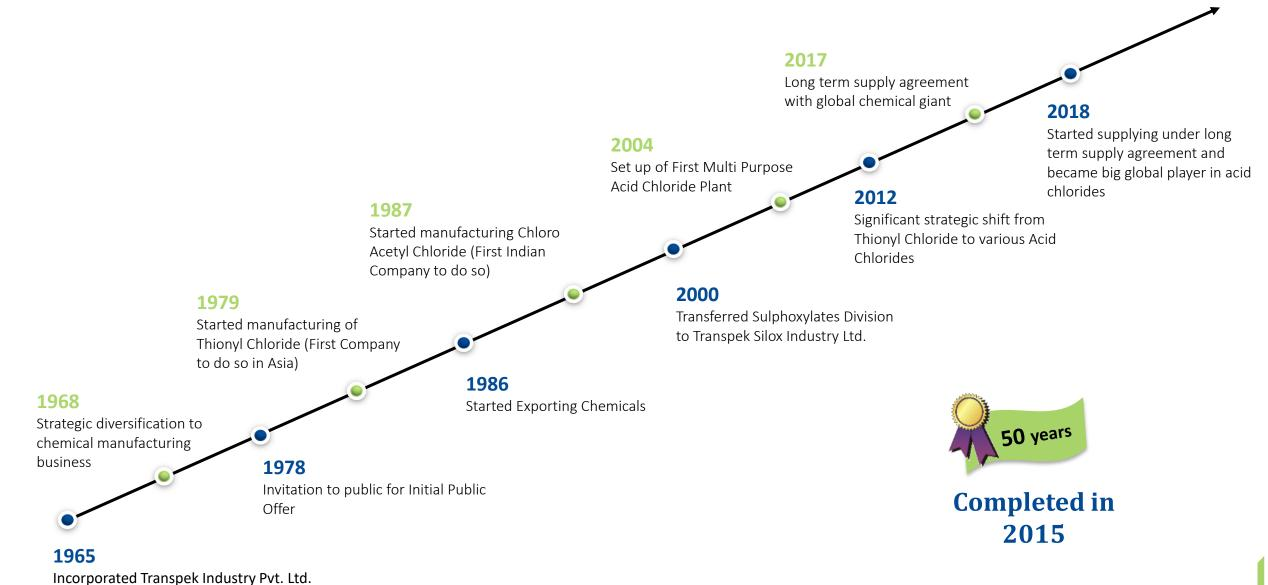
Headquartered in Vadodara, approximately 400 kms from Nhava Sheva



# Our journey over five decades

for manufacturing Acrylic Sheets



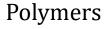


# Our products are supplied to varied industries



Leading global supplier for 'Chlorinated Products' to various industry sectors ranging from Pharmaceuticals, Agrochemicals and dyes to pigments.

FY23 Sales Distribution based on Application





Pharma



**Specialty Chemicals** 



Agro Chemicals

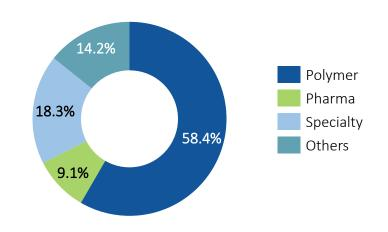


Cosmetics



Dyes





# Our products have multiple applications



### Diversified Products Across India's Fastest Growing Industries

- 2, 4, 6 Trimethyl Benzoyl Chloride
- Octanoyl chloride
- Propargyl Chloride Solution
  - Specialty Chemicals

- Cocoyl Chloride
- Diethylene Glycol
   Dichloride
- Isononanoyl Chloride
- Lauroyl chloride
  - **Surfactants**

- 2-Methoxyethyl chloride
- 2-Propoxyethyl chloride
- Methoxyacetyl chloride
- n-Butyryl chloride
- n-Valeroyl Chloride
- Octanovl chloride
- Propargyl Chloride Solution
- Sulphur Dichloride
- Thionyl Chloride

Agrochemicals

- 2-Chloroethylamine Hydrochloride Solution
- Isophthaloyl Chloride
- m-Nitrobenzoyl chloride
- p-Nitrobenzoyl Chloride
- Sulphur Dichloride
- Sulphur Monochloride
- Terephthaloyl chloride
- Thionyl Chloride

- 2-Ethylhexanoyl chloride
- Isononanoyl Chloride
- Isophthaloyl Chloride
- Neodecanoyl Chloride
- Octanoyl chloride
- Pivalovl chloride
- Terephthaloyl chloride

- 2-Chloroethylamine Hydrochloride Solution
- 4-Chlorobutyryl Chloride
- 2-Methoxyethyl chloride
- Diethylene Glycol Dichloride
- Isobutyryl chloride
- Lauroyl chloride
- Methoxyacetyl chloride
- n-Butyryl chloride
- n-Decanoyl chloride
- n-Octyl chloride
- n-Valeroyl Chloride
- o-Toluoyl chloride
- Octanoyl chloride
- Pivaloyl chloride
- p-Nitrobenzoyl Chloride
- Propargyl Chloride Solution
- Sulphur Dichloride
- Triethyleneglycol Dichloride
- Thionyl Chloride



### Polymers

### Pharma

"The company has a **strong experience** in manufacturing of products using chlorinated chemistry presenting **unending opportunities for supply of intermediates and specialty chemicals** suitable for **multiple applications**".

### Our capabilities developed over years



### Research & Development

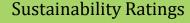
- ♦ In house development of products
- DSIR approved R&D Facility
- ♦ R&D Lab approved by MS University of Baroda for PhD research
- ♦ Kilo lab and Pilot plants for trials before commercializing plants

### Logistics

 Over 600 ISO tank management with own ISO tank repairs and cleaning stations

#### **Customer Base**

 Long lasting and strong relationship with domestic and international buyers



- ♦ ECOVADIS Sustainability platform the company is rated very high with 'Silver Badge'
- One of those few Indian companies to have a separate Process safety function which was set up many years back.

Business Sustainability Ratings

### Manufacturing Capabilities

- ♦ Over 50 years of experience
- ♦ Unique recycling system with closed loop chemistry
- Expertise in chlorination chemistry

### **Supply Chain**

♦ Stable association with vendors and service providers



# Our clients trust in our capabilities & chemistries



### Company has built an excellent reputation globally – Testament to our Reliability and Trustworthiness



10 years
Exclusive contract with a 'MNC Giant'

Products

Supply of 'Acid Chlorides'

Global Player

'Global Recognition and Visibility'

- Long-term supply agreement commenced from 1st January
   2018
- High performance product with dedicated manufacturing facility
- Positive effect on the turnover of the Company
- Augmented already solid reputation among Global Chemical Giants.
- EPS accretive

# Our plants are multipurpose and multiproduct







Located ~25 km away from the headquarter location at Vadodara, Gujarat.

- Dedicated multipurpose and multiproduct plants spread over 100 acres with total production capacity of 66,000 MTPA.
- 🛨 Having an expert team of engineers for Process Scale-up, Plant Design, Erection, and Commissioning
- Having a facility to take up contract manufacturing as well as job work facility for our customers to provide them economically viable solutions.
- Handle projects for global clients in the areas of pharmaceuticals, agrochemicals and specialty chemicals by deploying our expertise in chlorination technology along with other core technologies

- Strategically located in largest chemical manufacturing zone
- ~ 400 kms away from Nhava Sheva Seaport, Mumbai
- Mundra, Pipavav and Hazira seaports are also well in reach
- Vadodara is also having ICD (Inland Container Depot) which is well connected to rail network with different regional ports

### Our R & D facility is recognized by Government of India





### **Research & Development**

Developed a comprehensive in-house R&D facility recognized by the Department of Science & Technology, Government of India, which is equipped with latest technology and equipment

Every new and existing product undergoes a constant research at our lab

Derived competitive edge in manufacturing of Acid Chlorides and Alkyl Chlorides, which have wide applications. We have developed several products and started its commercial production and supply.

We have the facility of gram lab, kilo lab and pilot plant to scale up the process.

It also approved by Maharaja Sayajirao University of Vadodara for allowing students pursuing Doctorate of Philosophy (Ph. D) to conduct research and experiments.

### Our top management is committed to process safety



#### PHA

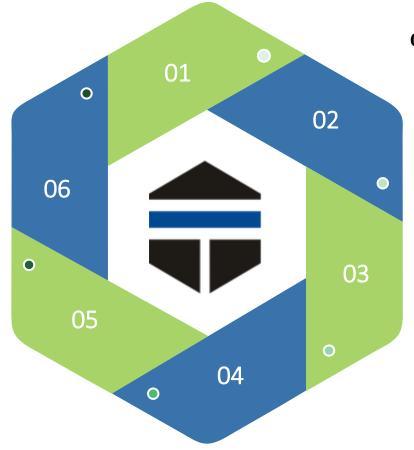
 Process Hazard Analysis conducted for all products and processes

### **Top Management**

 Total commitment and involvement of the top management in process safety

### **Compliance**

- Frequent and Regular Audits
- Time bound corrective and preventive actions



#### **Chemical Release**

- Dispersion Modeling Studies
- Storage Quantity Reduction
- Mechanical Integrity of Equipment

#### **PSSR**

Pre-Startup safety revisions for new and changed processes

### **Management of Change**

- Well defined process for change
- Comprehensive Review for changes and pre implementation studies

### **Separate Process Safety Management Team**

- Chemical Engineers
- Chemists
- Safety Professionals
- Automation Professionals

### Our transportation is safe, systematic and sustainable







- Safe, systematic and sustainable transportation is a key challenge to ever changing global chemical industry
- Pioneers in developing in-house ISO Tank station which is well equipped with state-of-the-art technology
- We manage over 600 ISO Tanks for safe and secure transportation of our products
- Each tank is closely monitored for its efficient utilization and periodically inspected by competent authority
- Our team provides end to end support to deliver the material in ISO Tanks
- Facilitated many customers in transitioning to use ISO Tanks using our technological competence



### **Packaging**

- We offer different sizes of drum packing for our products which are UN approved and certified by Indian Institute
  of Packaging
- All packing, marking and labeling are prepare & ship as per IMDG and IATA guidelines

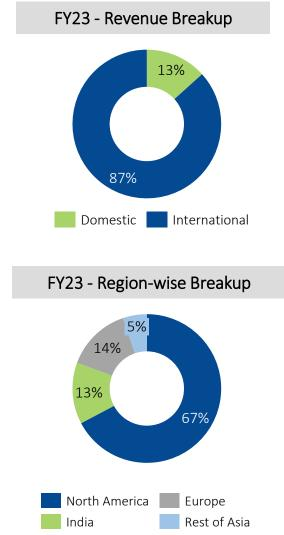
# Our products are delivered across the globe



### One of the Pioneering Global Exporters from India since 1986

Long term relations with Leading Global Chemical Giants





# Our board has vast industry experience





#### Mr. Ashwin C. Shroff | Chairman

He is a science graduate, Mr. Shroff have emerged stronger, helping the growth of Industrial chemicals, Agro chemicals and Environment related businesses. He was the President of Indian Chemical Council (1996–1998). He is member of FICCI Environment Committee and FICCI Chemicals Committee



#### Mr. Bimal Mehta | Managing Director

He is a qualified CA by profession. He has worked on Sr. level positions in Indian and multi-national companies. He has 33 years of experience in Business Strategy, Market Growth, Customer Relationships and Finance



#### Mr. Avtar Singh | Joint Managing Director

He has 41 years of rich experience and expertise in Chemicals, pharmaceuticals and Agrochemical Products. He started his career with Gharda Chemicals Private Limited. In 1981, he joined Punjab Chemicals and Crop Protection Limited (PCCPL) and started working in Operations and handled plants in various capacities.



#### Mr. Atul G. Shroff | Director

He had been the MD of the Company from 1981 to Nov 2017, has grown through the ranks of the Company since its inception. His keen sense of understanding the chemical processes has resulted in development of several innovative and appropriate improvements in our various plants



#### Mr. Dipesh K. Shroff | Director

He holds a Diploma in Civil Engineering, M.E.P. from IIM, Ahmedabad and OPM from Harvard Business School, Boston; he is presently the MD of Agrocel Industries Pvt. Ltd



#### Mr. Ravi A. Shroff | Director

He is B.E. (Chemical Engineering) and M.S. (Chemistry). He is also holding directorship in several private limited companies and one Investment Company. He is also a partner in several partnerships. Presently he is the MD in Excel Industries Ltd



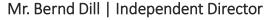
# -





#### Mr. Ninad D. Gupte | Independent Director

He is a B.Sc degree from Bombay University, PGDBM (XLRI-Jamshedpur), and Diploma in Tax Management (Bajaj Institute of Management-Bombay University). He has 39 years of experience with the industry in the field of chemicals, petrochemicals and agrochemicals



He is a German national, having emphasis on mathematics and natural sciences, Doctoral Thesis in Chemistry "Summa Cum Laude" at Frankfurt University. Recently, he has left his latest position as Executive Vice President Technology of Lurgi AG in Frankfurt and started his own company, Dr. Bernd Dill Consulting, based in Germany and Switzerland

#### Mr. Nimish U Patel | Independent Director

He has 23 years of experience with the industry in the field of Electro Plating, Textile and Pharma Industries. He is the MD of Shri Dinesh Mills Ltd. He is also holding the position of Director in Ultramarine & Pigments Ltd. He is also the Chairman and MD of Dinesh Remedies Ltd, a subsidiary of Shri Dinesh Mills Ltd

#### Ms. Geeta Goradia | Independent Director

She is MA Honors in Industrial Economics and Law from Maharaja Sayajirao University of Vadodara. She started her career as a Management Trainee in Mukund Iron & Steel Works, Mumbai and reached to a level of MD of renowned Company of Vadodara viz. Jewel Consumer Care Pvt. Ltd.

#### Mr. Hemant J. Bhatt | Independent Director

He is having 29 years of post qualification experience in the financial domain. The scope of excellence includes field of Auditing, Project consulting, Fund syndication, Merchant Banking Activities, Financial Consulting, Risk Management, Corporate Governance, Six Sigma, IFRS, XBRL, SOX. He had been designated as the head of Gujarat Operations for BDO Consulting Pvt. Ltd.

#### Mr. Anandmohan Tiwari | Independent Director

He has worked as a member of the Indian Administrative Service for 34 years, out of which for 20 years in social sector namely women's empowerment, rural development, tribal development, education and CSR. He has worked as MD in Gujarat Narmada Valley Fertilizers Company, Gujarat Alkalies and Chemicals Ltd, Vadodara and Gujarat State Fertilizers & Chemicals, Ltd, Vadodara

21

# Our company has adopted a sustainable method of doing business



#### **Community Empowerment**

Serving the society in various areas like health & hygiene, education, skill development, vocational training etc.

#### **Biodiversity**

Maintaining and enhancing green belt (flora and fauna) within the factory premises through afforestation and plantations

### Human Rights & Gender Equality

Maintaining work culture that ensures right opportunities to all on basis of their abilities and values without any bias



#### Awareness about Environmental Footprint

Minimizing impact of our operations by creating sustainable value chain and conservation / recycle/ reuse of resources

### Health and Safety

Conducting operations in manner that ensures safety, health & hygiene of the employees leading to better working environment



#### Water Conservation

Recycling and reusing water through various methods like Bio-Filter, Recharge well, etc

#### Well Established, Efficient & Effective Safety and Environmental Practices

Accredited with ISO 9001:2015, ISO 14001:2015, BS OHSAS 18001:2007 for Management System and ISO 50001:2011 for Energy Management System





ESG at the heart of all we do

# Corporate social responsibility



### Women Empowerment Workshops

Understanding the needs of communities, addressing them through need-based projects and making them work together to help create game changing development for sustainable growth



Strengthening the Foundation



### **Vocational Training**

Our vision is to actively contribute towards creating innovative and sustainable solutions in the fields of health, education, vocational training and skill building and in doing so, build a better sustainable way of life for the weaker sections of the society



### Solidifying the base

Focus on all round development of children with special teaching classes for academic purpose and workshops having various activities



#### **Health Awareness**

Several sessions arranged for creating health awareness on issues like HIV, Anemia, Women's Health and hygiene, Cancer etc. Special medical check up camps are also arranged for addressing their health issues and for providing medicines and guidance to everyone



# Energy conservation award by Government of India







Company received an award from Ministry of Power for Energy Conservation Activities undertaken from 2018-2021.

This award was given by Hon'ble Minister of Power.

# Awards and Recognitions – A glimpse



### Government of Gujarat: Excellence in CSR Award



Shri Atul Shroff, Director & Union Leader Shri Ashok Narsinh receiving the award at the hands of Hon. O. P. Kohli – Governor of Gujarat

# FGI Award for Excellence in the field of Environment Pollution Abatement & Preservation



Shri Bimal V. Mehta, MD, receiving Federation of Gujarat Industries Award at the hands of Shri Manohar Parrikar, Minister of Defence,

Government of India

### Indian Chemical Council: Best in Social Responsibility Award



Vice President (Marketing) and Dy. General Manager (HRM) receiving the Indian Chemical Council Award for Social Responsibility

# Environment, health and safety









We have Full-fledged Effluent management system with a licensed discharge facility to the central Effluent channel Our company has 100 acres of land with a green belt of more than 30,000 trees within its premises

### Socially responsible at the time of COVID – 19



### **Activities done during COVID-19:**



Arranged for immunity boosting medicines including multi vitamins, zinc and iron sucrose injections, as per the requirements of Primary Health Centre – Mujpur, along with gloves and sanitizer bottles for their health staff



During the lockdown period, packed lunches were provided from our factory's canteen to various Govt. personnel on duty



Distribution of masks, sanitizer bottles, homeopathic medicines etc in Ekalbara and Mahuvad villages



Help to Employees - Personal attention on wellbeing, Distribution of Preventive Ayurvedic and Homeopathic Medicine & Increase in Medical and Life Insurance Limits



Donation of Sanitization Tunnel at District Collector Office



Contribution to Chief Minister's Fund



Provided Infusion Pumps to Govt. Hospital. Oxygen provided to Employees, Individuals and Hospitals



Company's ambulance was given to SSG Hospital, Vadodara for 10 days to transport patients infected with COVID-19









Historical Financial Highlights

# FY23 – Consolidated Profit & Loss Account



Particulars (Rs. Crores)	FY23	FY22	Y-o-Y
Revenue from Operations	826.9	599.1	
Other Income	17.8	28.4	
Total Revenue from operations	844.7	627.5	34.6%
Cost of materials consumed	441.5	332.9	
Purchases of stock-in-trade	0.0	0.0	
Changes in inventories of finished goods, work-in-progress and stock-in-trade	-3.5	-18.2	
Total Raw Material	438.0	314.7	
Employee Expenses	60.3	51.5	
Other Expenses	181.4	136.8	
EBITDA (Including Other Income)	165.1	124.5	32.6%
EBITDA Margin (%)	19.5%	19.8%	
Depreciation	33.0	29.7	
EBIT	132.0	94.8	
EBIT Margin (%)	16.0%	15.8%	
Finance Cost	19.2	10.5	
Exceptional Item	0.0	0.0	
Profit before Tax	112.8	84.2	
Tax	29.3	18.8	
Profit After Tax	83.5	65.4	27.6%
PAT Margin (%)	9.9%	10.4%	
EPS (in Rs.)	149.45	117.09	

# Mar'23 - Consolidated Balance Sheet



Liabilities (Rs. Crores)	Mar-23	Mar-22
Equity		
Equity Share capital	5.6	5.6
Other Equity	581.1	478.7
Total Equity	586.6	484.3
Financial liabilities		
(i) Borrowings	27.6	34.8
(ii) Lease liabilities	53.8	6.2
Provisions	3.3	3.3
Deferred tax liabilities (Net)	80.0	69.8
Total Non Current Liabilities	164.6	114.0
Financial liabilities		
(i) Borrowings	50.8	94.3
(ii) Trade Payables	54.3	56.4
(iii) Other financial liabilities	15.4	10.5
(iv) Lease liabilities	12.8	1.8
Provisions	0.3	0.2
Other current liabilities	2.2	2.6
Current tax liabilities (Net)	0.0	0.0
Total Current Liabilities	135.6	165.8
Total Equity and Liabilities	886.8	764.1

Assets (Rs. Crores)	Mar-23	Mar-22
Non Current assets		
Property, Plant and Equipment	303.9	287.1
Capital work-in-progress	24.2	16.1
Right to use of lease assets	61.3	7.4
Other Intangible assets	0.0	0.0
Financial Assets		
(i) Investments	237.6	195.9
(iii) Loans	0.0	0.0
(ii) Other financial assets	13.9	1.0
Other non-current assets	11.5	12.6
Total Non Current Assets	652.5	520.0
Current Assets		
Inventories	65.2	66.1
Financial Assets		
(i) Trade receivables	118.2	99.2
(ii) Cash and cash equivalents	5.5	1.6
(iii) Bank balances other than above	20.0	49.4
(iv) Loans	0.0	0.0
(v) Other financial assets	1.5	2.5
Other current assets	24.0	25.3
Total Current Assets	234.5	244.1
Total Assets	886.8	764.1

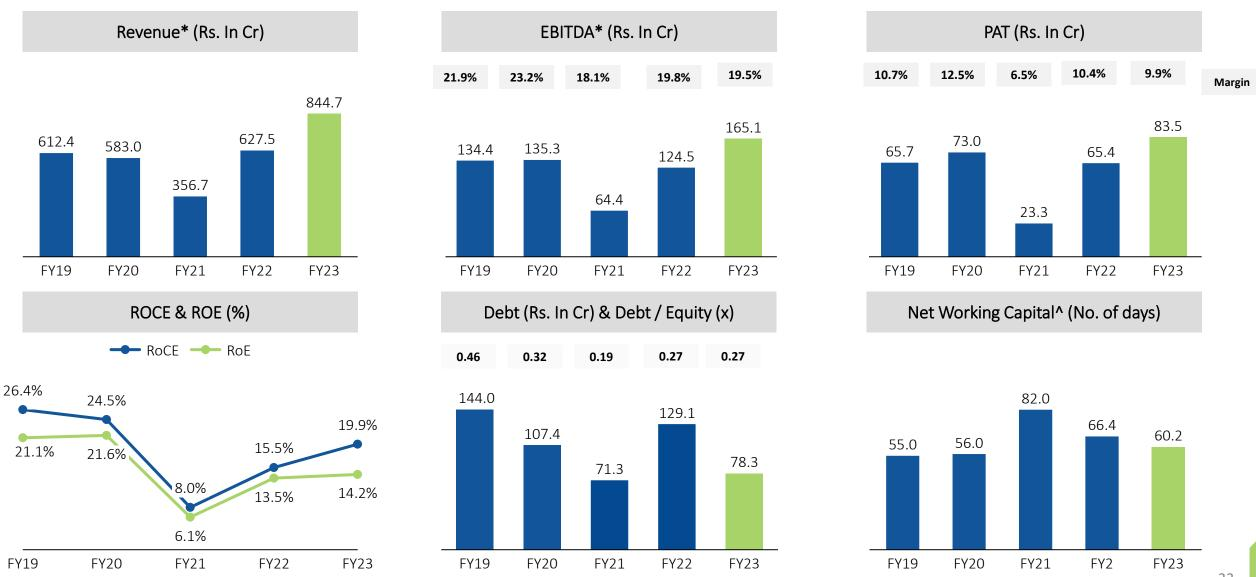
# Mar'23 - Consolidated Cash Flow Statement



Particulars (Rs. Crores)	Mar-23	Mar-22
Net Profit Before Tax	112.8	84.2
Adjustments for: Non Cash Items / Other Investment or Financial Items	55.9	35.2
Operating profit before working capital changes	168.7	119.5
Changes in working capital	-22.1	-49.7
Cash generated from Operations	146.6	69.8
Direct taxes paid (net of refund)	35.7	22.7
Net Cash from Operating Activities	110.8	47.0
Net Cash from Investing Activities	-13.0	-70.1
Net Cash from Financing Activities	-93.9	9.2
Net Decrease in Cash and Cash equivalents	3.9	-13.9
Add: Cash & Cash equivalents at the beginning of the period		15.5
Cash & Cash equivalents at the end of the period		1.6

### **Consolidated Financial Highlights**





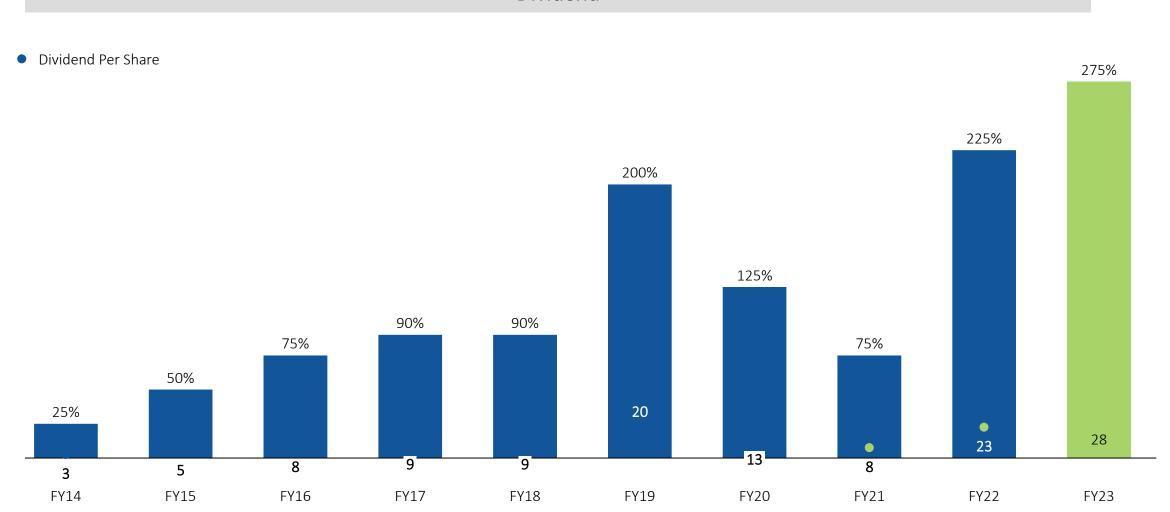
<sup>\*</sup>Includes other income as major part of TIL's other income consists of Export incentives and duty drawbacks that are directly linked to the export sales | FY18 revenue are net off excise duty.

Debt includes Long term debt, short term debt and current maturities of long term debts payable to Banks & Financial Institutions. | ^Calculated on the basis of revenue from operations

# **Consistent Dividend Performance**











Way Forward

# Strategic Growth



**Product Development** 

While adding more Acid Chlorides, we have been focusing on other products that are under development at different stages. Once commercialized, these products shall provide further growth and reduce concentration on Acid Chlorides.

Geographic Expansion

The Company has been working to expand its customer base and geographical spread which will add to the overall business volumes in the coming period. Recently, business has been started with customers in Eurasia and South America.

Sustainable Practice

The Long Term Strategic Growth shall be achieved through a combination of both the above, combined with intensive & continued focus on best sustainability practices and customer delight.



### **Contact Information**

Company:

Transpek Industry Limited CIN: L23205GJ1965PLC001343

Mr. Alak D. Vyas

E: secretarial@transpek.com

www.transpek.com

Investor Relations Advisor:

Strategic Growth Advisors Pvt. Ltd. CIN: U74140MH2010PTC204285

Mr. Shrikant Sangani / Ms. Pankti Majithia

E: shrikant.sangani@sgapl.net / pankti.majithia@sgapl.net

T: +91 9619595686 / 9619611096

www.sgapl.net

# **THANK YOU**

