

241, Okhla Industrial Estate, Phase- III New Delhi – 110 020, India Tel: +91-11-3065 9400, 4161 2456 Tele Fax +91-11-2693 5697

Tele Fax +91-11-2693 5697
E - Mail : corporateoffice@dhampur.com

Website: www.dhampur.com

26.04.2021

To,
The Manager - Listing
National Stock Exchange of India Ltd.
Exchange Plaza,Bandra Kurla Complex
Bandra (East)
Mumbai - 400 051
Tel No. 022-2659 8237 /38

Symbol: DHAMPURSUG

The General Manager – DSC BSE Limited Phiroze Jeejeebhoy Towers, Dalal Street, Fort, Mumbai: 400001 Tel No.022-22722039/37/3121

Security Code: 500119

Dear Sir,

<u>Sub: Submission under Regulation 46 (2) of SEBI (Listing Obligations and Disclosure Requirements)</u> Regulations, 2015.

Please find attached Investor Presentation for the year ended on 31.03.2021 in compliance with Regulation 46 (2) of SEBI (Listing Obligations and Disclosure Requirements) Regulations, 2015.

Kindly take the information on record.

Thanking you,

For Dhampur Sugar Mills Limited


Aparna Goel

Company Secretary

Distillery: Asmoli & Dhampur









Disclaimer

This presentation is strictly confidential and may not be copied, published, distributed or transmitted. The information in this presentation is being provided by Dhampur Sugar Mills Limited (also referred to as the 'Company'). By attending the meeting where this presentation is being made or by reading the presentation materials, you agree to be bound by following limitations:

The information in this presentation has been prepared for use in presentations by the Company for information purposes only and does not constitute, or should be regarded as, or form part of any offer, invitation, inducement or advertisement to sell or issue, or any solicitation or initiation of any offer to purchase or subscribe for, any securities of the Company in any jurisdiction, including the United States and India, nor shall it, or the fact of its distribution form the basis of, or be relied on in connection with, any investment decision or any contract or commitment to purchase or subscribe for any securities of the Company in any jurisdiction, including the United States and India. This presentation does not constitute a recommendation by the Company or any other party to sell or buy any securities of the Company.

This presentation and its contents are not and should not be construed as a prospectus or an offer document, including as defined under the Companies Act, 2013, to the extent notified and in force) or an offer document under the Securities and Exchange Board of India (Issue of Capital and Disclosure Requirements) Regulations, 2009 as amended.

This presentation and its contents are strictly confidential to the recipient and should not be further distributed, re-transmitted, published or reproduced, in whole or in part, or disclosed by recipients directly or indirectly to any other person or press, for any purposes. In particular, this presentation is not for publication or distribution or release in any country where such distribution may lead to a breach of any law or regulatory requirement. No person is authorized to give any information or to make any representation not contained in or inconsistent with this presentation or and if given or made, such information or representation must not be relied upon as having been authorized by us. Receipt of this presentation constitutes an express agreement to be bound by such confidentiality and the other terms set out herein. Any failure to comply with this restriction may constitute a violation of applicable securities laws.

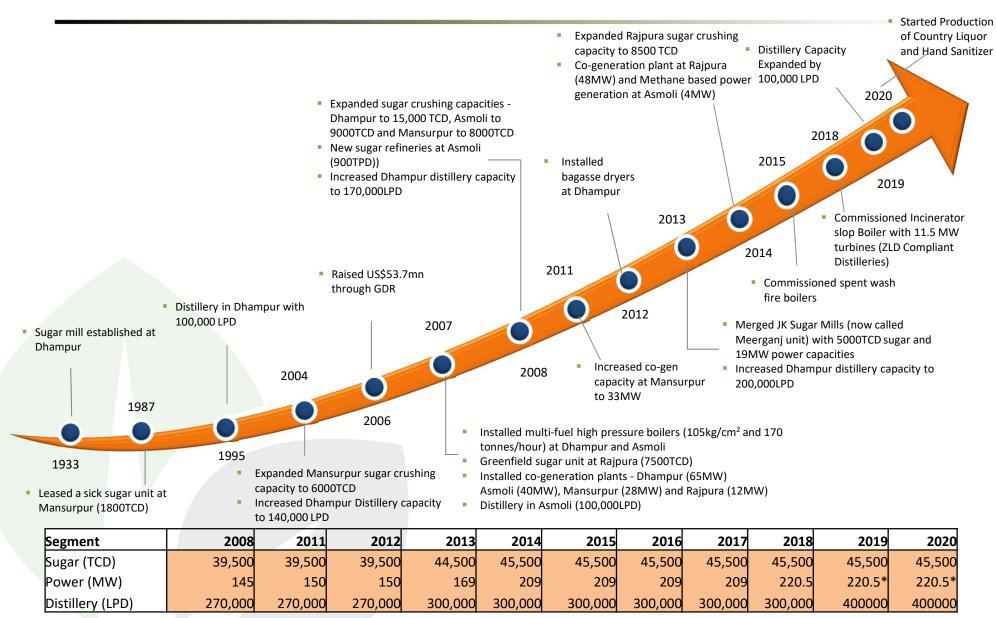
No representation or warranty, express or implied, is made as to, and no reliance should be placed on, the fairness, accuracy, completeness or correctness of the information or opinions contained in this presentation. Neither the Company nor any of its affiliates, advisors or representatives shall have any responsibility or liability whatsoever (for negligence or otherwise) for any loss howsoever arising from any use of this presentation or its contents or otherwise arising in connection with this presentation. The information set out herein may be subject to updating, completion, revision, verification and amendment and such information may change materially. This presentation is based on the economic, regulatory, market and other conditions as in effect on the date hereof. It should be understood that subsequent developments may affect the information contained in this presentation, which neither the Company nor its affiliates, advisors or representatives are under an obligation to update, revise or affirm.

This presentation contains forward-looking statements based on the currently held beliefs and assumptions of the management of the Company, which are expressed in good faith and, in their opinion, reasonable. Forward-looking statements involve known and unknown risks, uncertainties and other factors, which may cause the actual results, financial condition, performance, or achievements of the Company or industry results, to differ materially from the results, financial condition, performance or achievements expressed or implied by such forward-looking statements. Unless otherwise indicated, the information contained herein is preliminary and indicative and is based on management information, current plans and estimates. Industry and market-related information is obtained or derived from industry publications and other sources and has not been independently verified by us. Given these risks, uncertainties and other factors, recipients of this document are cautioned not to place undue reliance on these forward-looking statements. The Company disclaims any obligation to undate these forward-looking statements to reflect future events or developments.

The financials for FY 2019-20 are based on audited financials approved by the Board, subject to shareholders approval.

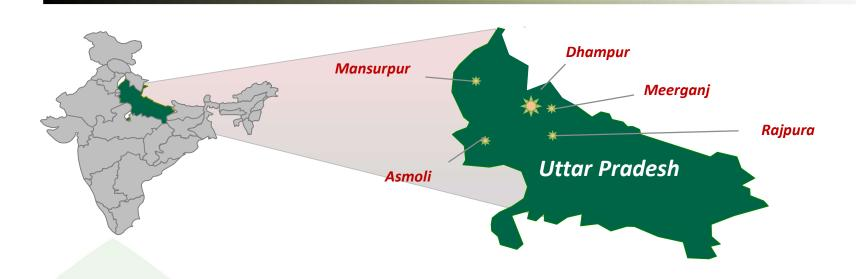
THIS PRESENTATION IS NOT AN OFFER FOR SALE OF SECURITIES IN INDIA OR ELSEWHERE

Key Milestones



^{*} includes 11.5 MW as part of ZLD with Incineration Slop Boilers

Overview – Facilities



Capacity	Consolidated	Dhampur	Asmoli	Rajpura	Mansurpur	Meerganj
Sugar Crushing (TCD)	45,500	15,000	9,000	8,500	8,000	5,000
Sugar Refinery (TPD)	1,700		900		800	
Renewal Energy (MW)	220.5 (Surplus:~125 MW)	73	43.5	48	33	19
Distillery (LPD)	400,000	250,000 Incl. Country Liquor	150,000* Incl. Hand Sanitizer	Molasses supplied Asmoli Distilleries	I to Dhampur and	

100,000 LPD capacity expansion at Asmoli unit is under progress

Overview - Sector

- India's sugar production estimated for SS 20-21 around 30.2 million tons.
- Consumption estimated around 26 million tons.
- Minimum Selling Price (MSP) Rs 31/kg
- Fair and Remunerative Price (FRP) for sugar season 2020-21 has been increased by ₹10/Qtl to ₹285 per quintal linked to a basic recovery rate of 10%; providing a premium of ₹2.85 per quintal for every 0.1% increase in recovery above that level.
- State Advised Price (SAP) for sugar cane for sugar season 2020-21 has been kept unchanged at ₹ 315/Qtl (General Variety) from last season in U.P

Overview – Sector...

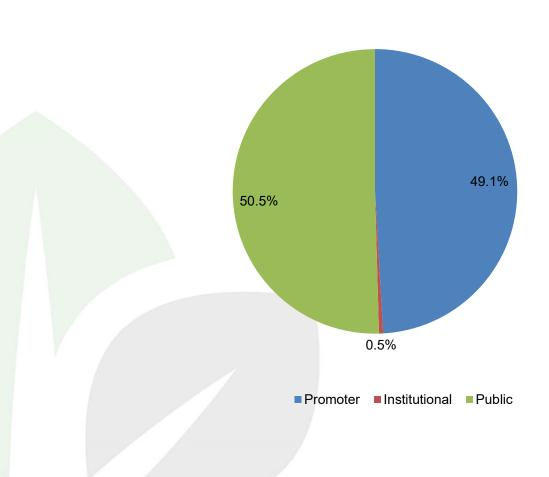
- Central government has announced maximum admissible export quantity (MAEQ) of 6 million tonnes with the assistance of ₹6000 per MT to Sugar mills on exports of sugar in order to improve the liquidity position of the Sugar mills and enable them to clear cane dues.
- Domestic Sugar Prices hovering around ₹33/Kg.
- New Bio Fuel Policy allowing manufacturing of ethanol from B-heavy molasses as well as from direct sugar cane juice.
- Basic price of ethanol, derived out of C heavy molasses, increased by ₹1.94/litre to ₹45.69/litre (ex mill) for supply period from 1st December 2020 to 30th November 2021.
- Basic price of ethanol, derived out of B heavy molasses, increased by ₹3.34/litre to ₹57.61/litre (ex mill) for supply period from 1st December 2020 to 30th November 2021.
- Basic price of ethanol, derived out of sugar cane juice, increased by ₹3.17/litre to ₹62.65/litre (ex mill) for supply period from 1st December 2020 to 30th November 2021.

Balance Sheet getting Stronger

- Long term and short term ratings of the Company stands at A+ (Outlook: Stable) and A1+ respectively as assigned by India Ratings and Research.
- Ratings of the Company stands at A with Stable outlook as assigned by CARE.
- The Company repaid long term loans of ₹38.49. crores during Q4FY20
- Long Term Loans stood at ₹384.83 crores including Soft loan of ₹168.61 crores, SDF loan of ₹49.69 crores and loan of ₹32.55 Crores at concessional rate of interest, as on March 31, 2021.
- Working Capital Loans as on March 31, 2021 stood at ₹708 crores, against ₹ 1201 crores as on 31st March 2020.
- Long Term Debt-Equity ratio at 0.28 as on March 31, 2021.
- Current Ratio stood at 1.19 as on March 31, 2021

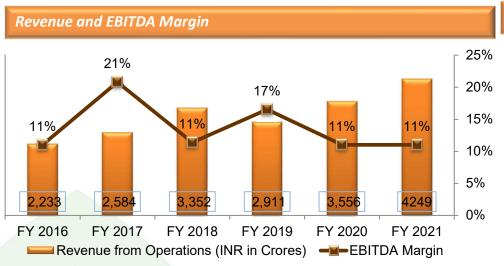
Shareholding Pattern

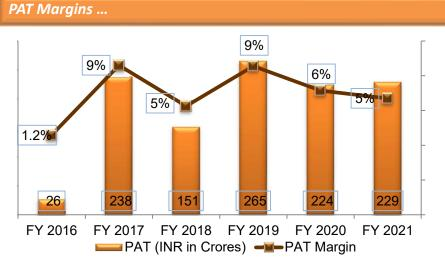
Shareholding Pattern As on March 31, 2021

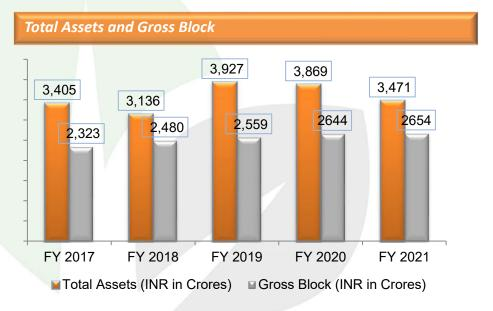


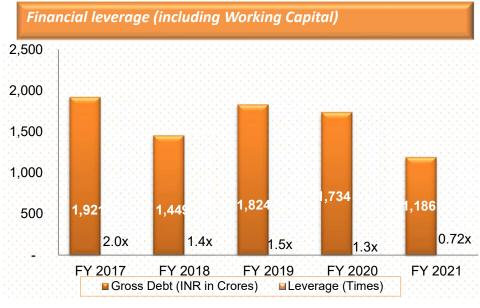
Annual Financial Performance

Financial Performance









Financial Performance FY 20-21

Q4FY 21 v/s Q4FY20 and FY21 v/s FY20

₹ in Crores

Particulars (₹ crore)	Q4 FY21	Q4 FY20	12M FY21	12M FY20
Revenues	1,078.29	1,092.75	4,248.98	3,556.21
EBIDTA	168.52	123.37	472.84	392.30
EBIDTA Margin	15.6%	11%	11%	11%
Depreciation	20.03	21.26	77.71	76.04
EBIT	148.49	102.11	395.13	316.26
EBIT Margin	13.8%	9%	9.3%	9%
Interest	19.91	25.44	79.88	100.59
PBT	128.59	76.67	315.26	215.67
PAT Continuing Operations	91.50	107.15	229.09	224.03
PAT after Discontinued Operations	91.44	104.08	228.97	215.63
EPS (₹/Share)	13.77	15.68	34.52	32.61

Segmental Overview

₹ in Crores

Revenues (₹ crore)	Q4 FY21	Q4 FY20	Growth (Q-O-Q)	12M FY21	12M FY20	Growth (Y-O-Y)
Sugar	976.29	942.12	4%	3,723.49	2,989.72	25%
Power	154.06	69.77	121%	371.51	363.71	2%
Distillery/Chemicals	224.11	181.35	24%	844.54	632.08	34%

PBIT (₹ crore)	Q4 FY21	Q4 FY20	Growth (Q-O-Q)	12M FY21	12M FY20	Growth (Y-O-Y)
Sugar	37.65	50.34	-25%	120.62	126.68	-5%
Power	62.17	21.95	183%	122.21	115.76	6%
Distillery/Chemicals	60.17	46.28	29%	199.82	130.16	53%

Segmental Overview

₹ in Crores

Assets (₹ crore)	12M FY21 12M FY20		Growth (Y-O-Y)
Sugar	2,352.02	2,718.80	-13.50%
Power	626.92	671.71	-6.67%
Distillery/Chemicals	429.37	369.03	16.35%

Liabilities (₹ crore)	12M FY21	12M FY20	Growth (Y-O-Y)	
Sugar	633.77	635.10	-0.2%	
Power	9.43	10.26	-8%	
Distillery/Chemicals	38.47	26.22	47%	

Sugar Segment

Operational

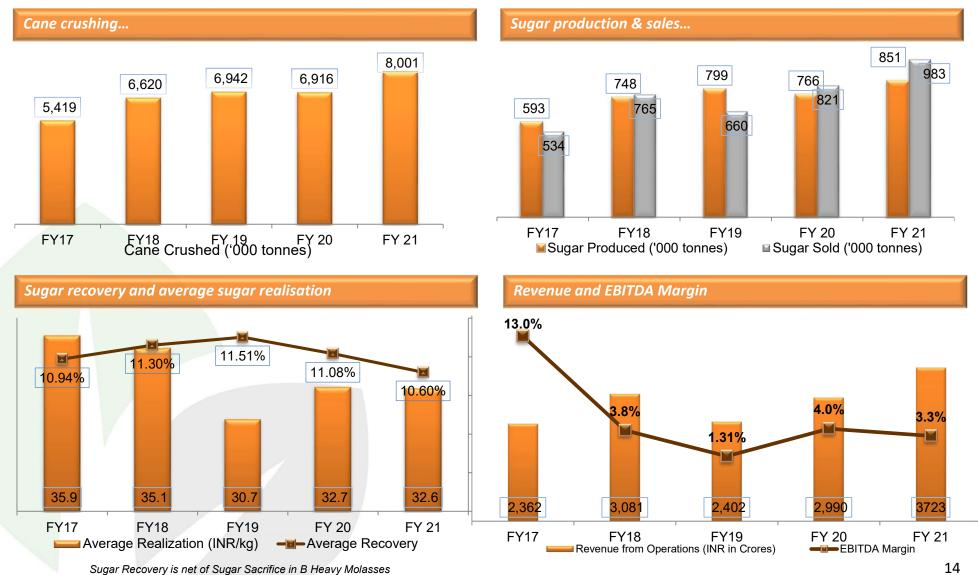
Particulars	Cane Crushed#	Sugar Production#	Recovery (%)	Sugar Sales#	White Sugar Realizations (₹/kg)
Q4 FY21	35.92	3.94	10.96	2.48	32.12
Q4 FY20	33.93	3.83	11.29	2.59	32.38
12M FY21	80.01	8.51	10.64	9.83	32.61
12M FY20	69.16	7.66	11.08	8.21	32.66

#Lac Tonnes

- Sugar Sale in FY21 includes exports of raw Sugar of 1.97 lac tons against export of 1.69 lac tons last year.
- Sugar Production in FY21 includes raw sugar production of 1.56 lacs tons as against raw sugar production of 2.02 lac tons in FY 20
- Achieved recovery of 11.71% (incl. sacrifice of sugar in B Heavy molasses) in FY 21 as compared to 11.94% in FY 20.
- Closing Stock of Sugar Stood at 3.33 Lac Tons valued at ₹ 30.20/kg.

Sugar Segment

Sugar prices and recovery rates



Power Segment

Operational #cr units

Particulars	Power Generation#	Power Export to UPPCL#	Realizations (₹/unit)
Q4 FY21	32.20	16.40	3.22
Q4 FY20	31.49	16.33	3.16
12M FY21	74.16	35.43	3.20
12M FY20	69.28	35.24	3.12

Distillery/Chemical Segment

Operational

Particulars	Chemical	s (Lac KG)	RS/ Ethanol (lac BL)	
	Production	Sales	Production	Sales
Q4 FY21	64.13	66.26	328.51	269.21
Q4 FY20	50.02	39.66	280.08	238.14
12M FY21	246.04	252.72	1,124.27	1,104.05
12M FY20	176.39	166.17	1,050.77	977.34

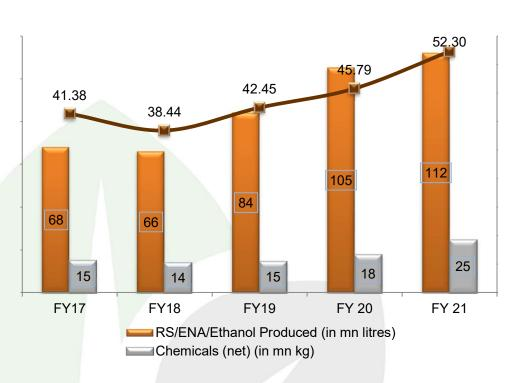
- The Company manufactured 907.2 lac BL of Ethanol derived out of B Heavy Molasses against 408.28 Lac BL Ethanol derived out of B Heavy Molasses last year.
- Average Realisation of Ethanol for FY 21 stood at Rs 52.29/ltr against Rs 45.79/ltr last year

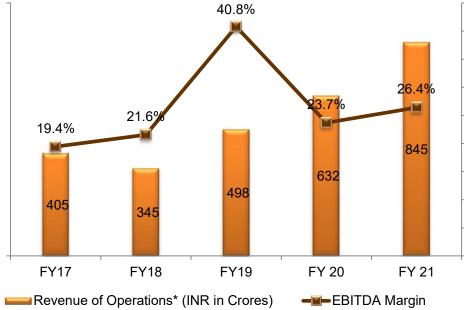
Distillery/Chemical Segment...

Among India's largest manufacturers of Ethanol

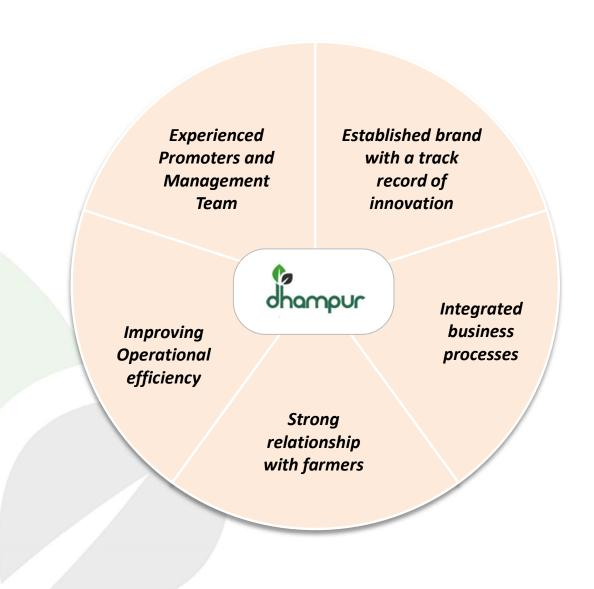
Average realizations...

EBITDA margins





Key Highlights



Future Business Strategy

We are currently one of the leading integrated sugar companies in India. We plan to increase our asset utilization while we keep improving on our best practices

 Be agile in our response to changing industry trends of demands/prices of our various products on the back of our flexible manufacturing processes

Agility with Product Mix

- Continue educating farmers on best farming practices, high-yield seeds, pesticides etc.
- Making timely payment to farmers to incentivize increase in area under sugarcane

 Reduce leverage through a combination of prudent financial management and prepayment/repayment of debt Prudent Financial Management dhampur

Innovation

Cane

Development

 With focus on zero waste, continue product and process innovation

Sweating Assets

- Mid-term focus not on adding new capacities but on increasing existing capacity's utilization
- Capitalize on any future demand pickup by increasing production







241 Okhla Industrial Estate Phase III, New Delhi – 110020. Tel: 91 - 11 – 30659400 Fax: 91 - 11 – 41612466 Email: corporateoffice@dhampur.com Website: www.dhampur.com