

KL/SEC/2024-25/18 Date: 6th May, 2024

To, The Manager- Listing National Stock Exchange of India Limited, Exchange Plaza, Bandra Kurla Complex,

Bandra (E), Mumbai-400 051 NSE Symbol: KAMDHENU

To,
The Manager- Listing
BSE Limited,
Phiroze Jeejeebhoy Towers,
Dalal Street, Mumbai- 400 001
BSE Scrip Code: 532741

Sub: Investor Presentation - May, 2024.

Dear Sir/ Madam,

Pursuant to Regulation 30 of SEBI (Listing Obligations and Disclosure Requirements) Regulations, 2015, please find attached herewith Investor Presentation - May, 2024, of the Company.

We request you to kindly take the same on records.

Thanking you,

Yours faithfully,

For Kamdhenu Limited

Khem Chand, Company Secretary & Compliance Officer

Encl:. as above.



KAMDHENU LIMITED

INVESTOR PRESENTATION
May 2024

INTO ORBIT.
GAINING MOMENTUM.



Certified
OCT 2023 - OCT 2024



SAFE HARBOR



This presentation and the accompanying slides (the "Presentation"), which have been prepared by **Kamdhenu Limited** (the "Company"), have been prepared solely for information purposes and do not constitute any offer, recommendation or invitation to purchase or subscribe for any securities, and shall not form the basis or be relied on in connection with any contract or binding commitment what so ever. No offering of securities of the Company will be made except by means of a statutory offering document containing detailed information about the Company.

This Presentation has been prepared by the Company based on information and data which the Company considers reliable, but the Company makes no representation or warranty, express or implied, whatsoever, and no reliance shall be placed on, the truth, accuracy, completeness, fairness and reasonableness of the contents of this Presentation. This Presentation may not be all inclusive and may not contain all of the information that you may consider material. Any liability in respect of the contents of, or any omission from, this Presentation is expressly excluded

Certain matters discussed in this Presentation may contain statements regarding the Company's market opportunity and business prospects that are individually and collectively forward-looking statements. Such forward-looking statements are not guarantees of future performance and are subject to known and unknown risks, uncertainties and assumptions that are difficult to predict. These risks and uncertainties include, but are not limited to, the performance of the Indian economy and of the economies of various international markets, the performance of the industry in India and world-wide, competition, the company's ability to successfully implement its strategy, the Company's future levels of growth and expansion, technological implementation, changes and advancements, changes in revenue, income or cash flows, the Company's market preferences and its exposure to market risks, as well as other risks. The Company's actual results, levels of activity, performance or achievements could differ materially and adversely from results expressed in or implied by this Presentation. The Company assumes no obligation to update any forward-looking information contained in this Presentation. Any forward-looking statements and projections made by third parties included in this Presentation are not adopted by the Company and the Company is not responsible for such third party statements and projections.

WE ARE INDIA'S LARGEST BRANDED TMT BAR PLAYER



Brand Turnover of Rs. 21,201 crores +; CAGR Growth of 14% over the last decade

80+ Franchise Units to manufacture Steel Rebars, Structural Steel Products & Colour Coated Profile Sheets

KAMDHENU is Largest TMT selling brand in India, in the Retail Segment

Converted steel commodity into branded product becoming India's Largest TMT

Steel Bars brand with in-house capacity of 120,000 MT p.a.

State-of-the-art **TMT Technology**

8,500+ Dealers across India

4% less weight per meter than normal and 20% more strength

Key BRANDS over the years



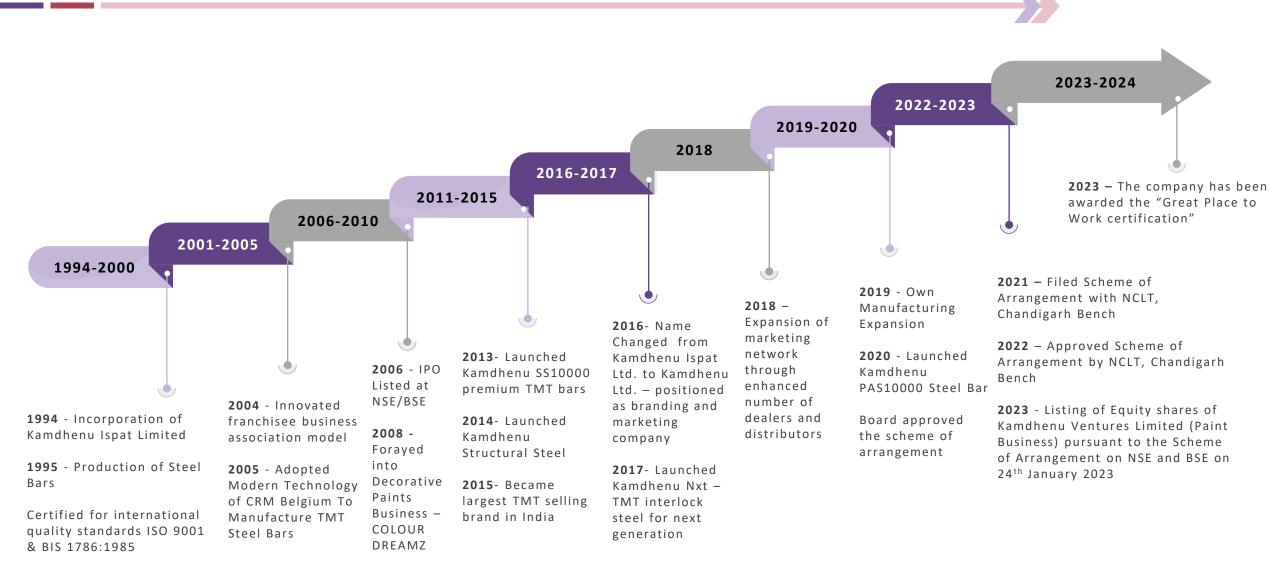






OUR JOURNEY





STRONG PRODUCT PORTFOLIO FOR ALL USER SEGMENTS









Kamdhenu - Nxt TMT

Next Generation Interlock Steel and has got the angular double rib design having obtained all the rights to manufacture, market and sell double rib TMT bar



Kamdhenu - PAS 10000

Unique Rib design which gives locking of 360 degree. Its alloy gives it better rust-proof qualities and gives capability to bear more weight. Along with that it also gives double earth-quake prevention to the building

Kamdhenu Structural Steel

Produced under franchisee agreement multitude of special contours such as angles, channels, beams, flats, round, square & entire range of MS Pipes

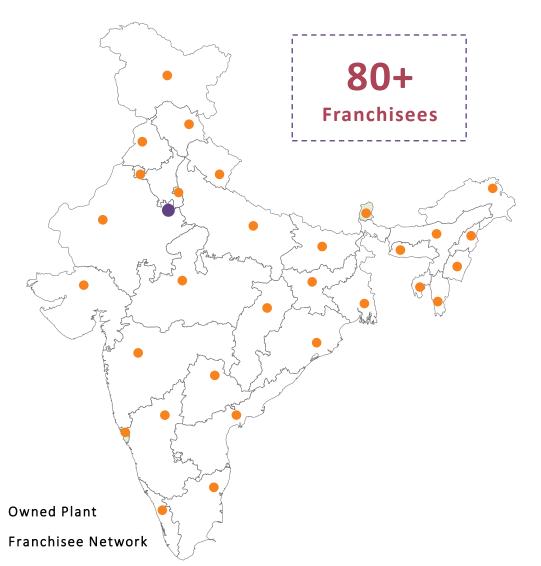


Kamdhenu Colour Max

Colour Coated profile sheets — versatile color metal products make dream building look stylish and elegant for industrial warehouse & housing

PAN-INDIA DECENTRALIZED MANUFACTURING & MARKETING NETWORK





8,500+ **Dealers**

250+ **Distributors**

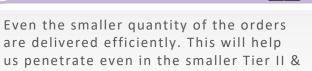
Decentralized Outsourced Manufacturing Model

Communication



Working with a local manufacturer makes the communication process easy. Real time conversations result in a better understanding of the specifics and preferences of the products by the

2 **Low Minimums**



III cities of the Country, efficient inventory control at retailers and

construction sites

Quick Turn-Around Times (4)



Turnover time for manufacturing is faster with diversified manufacturers. The demand forecast is accurately known, and the deliveries are planned accordingly

Transportation Costs



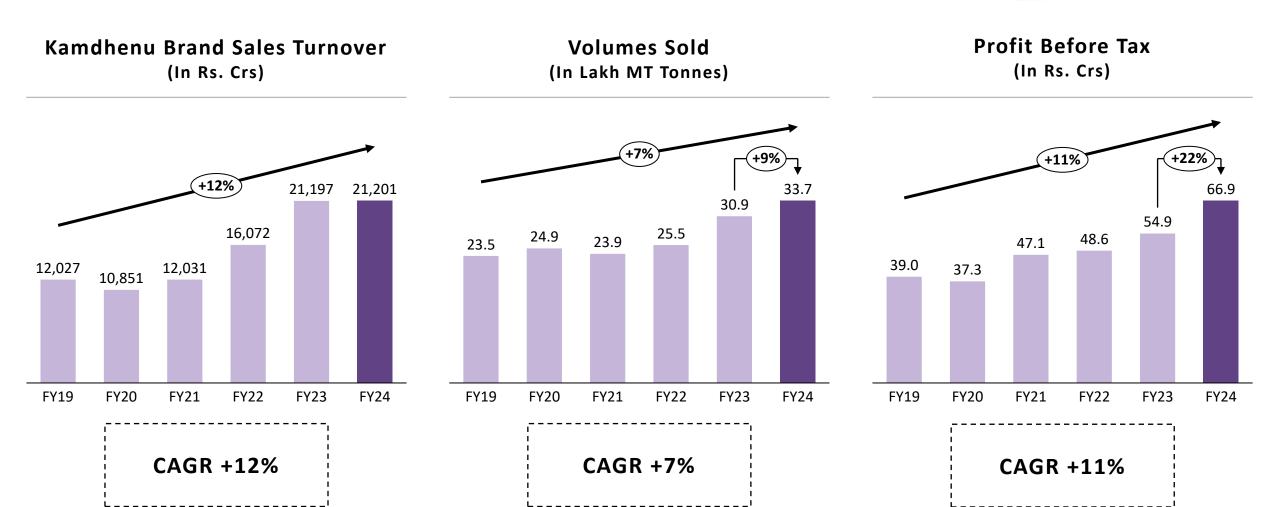
Saving in Freight & Transportation Cost is reduced to a large extent with manufacturing near to the End Customer

Map not to scale. All data, information and maps are provided "as is" without warranty or any representation of accuracy, timeliness or completeness.

Customer

SUSTAINABLE GROWTH THROUGH BRAND CREATION





Brand Sales Turnover for FY23 & FY24 are same. However, the volumes for FY24 have been increased by 12% YoY

ASSET LIGHT BUSINESS MODEL...



Kamdhenu Limited

Innovator – We do Research and introduce new products based on Customer Requirement in the Market



Franchise

Manufactures products based on technology, design and quality specifications provided by Kamdhenu

Dealers / Distributors

Committed chain of Dealers and Distributors connected with Franchisee / Sales Depot created by Kamdhenu

Hierarchy of Marketing Network

Franchisee

Every franchisee is allowed to sell its product in a particular region which is its designated geographical area. Franchisee has to sell through particular distributors.

Distributor

Every distributor is also assigned a particular region which is its designated geographical area

Dealer

Every distributor shall facilitate the supply to a set of dealers in the said designated geographical area on exclusive basis

... CREATING LONG TERM SUSTAINABILITY



Benefits to Kamdhenu



Easy availability of product in all parts of the country



Enhanced revenue and increase in Profitability due to Royalty earned



Saving Transport cost



Increase in Market share



Expertise & Experience

Provide franchise units with expertise and experience for an efficient business



Win-Win for Franchises

Quality Assurance

Assurance of quality from Kamdhenu gives comfort to end customers



Ready Marketplace

Ready Platform in niche market giving facelift to unorganized sector / new enterprise



Centralized Publicity

Assistance to Centralized Publicity support of Kamdhenu



Improvement in Brand Equity



Ensure quick delivery of Products to consumers



Efficient handling large volumes



Bargaining Power



Brand "KAMDHENU"

Franchisee can leverage brand "KAMDHENU"



Bank Funding

Presence and brand grants them easy & zero hassle availability of bank funding



Marketing Network

Access to Marketing Network across India



Capacity

Utilization
Provides
exceptional
distinctiveness and
enables them to
earn premium on
their products
thereby leading to
higher capacity

utilization

STRUCTURAL STEEL - FASTEST GROWING SEGMENT



Kamdhenu Limited manufactures Structural Steel under franchisee arrangement

Description



- One such product which continues to pioneer new innovations
- It is counted as one of the most recycled material on Earth, made of 88% cast-off product, fully recyclable in the future

Special Contours



- Production of a multitude of special contours such as:
 - Angles
 - Channels
 - Beams
 - Flats
 - Round & Square Pipes

End-user Industries



 Industrial structures, flyovers, bridges, dams, transmission line towers, underground platforms in metro railways and other reinforcement structures across the country

Advantages



- High Strength and High Ductility
- Superior Bend ability, Weld ability and Straightness
- Available in every state of India
- Economic in Application
- Lower sectional weight and higher strength technique
- Highly cost-effective and save steel

STEEL BUSINESS - RESULT HIGHLIGHTS - Q4 & FY24




Q4 FY24



Revenues from Operations




Profit Before Tax (PBT)



Profit After Tax (PAT)



Revenues from Operations



Profit Before Tax (PBT)



Profit After Tax (PAT)



CORE STEEL TMT BUSINESS



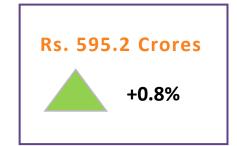
Revenue Break Up

Q4 FY24

FY24


Revenue from Own Facility





Royalty Income through Franchisee Sales





Return On Equity (FY24)

RoCE (FY24) Debt (FY24)

21.1%

28.5%

NIL

Increased Focus on Own Manufacturing & Franchisee Business



Recouped Business Strategy of Reducing B2B Trading Sales

Lower Working Capital Leading to Better Capital Efficiencies

Improved Return Ratios

Ability to Innovate Newer Products and Gain Market Share

HUGE CAPACITIES AT ZERO CAPEX



Production Capacity of Franchisees

Regional Split



Steel Rebars

40 Lacs

MT per annum

Structural Steel

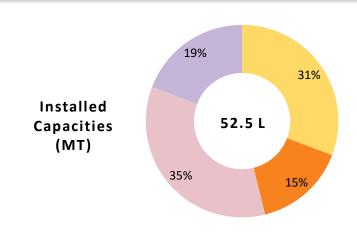
10 Lacs

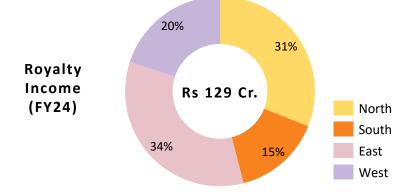
MT per annum

Colour Coated Profile Sheets

2.5 Lacs

MT per annum





Steel Division at Bhiwadi, Rajasthan

Production Capacity 1,20,000 MT per annum (Realigned to support the future innovation, product development and training to franchise staff)

Innovation Centre – Research & Development and new products / designs based on customer requirement are introduced

Plant used as training centre for all technical staff deputed at the franchisee's unit - trained on various technical, qualitative and commercial aspects

Revenue from Own Facility for FY24 stood at Rs. 595 crores

SUCCESFUL FUND RAISE OF ~ RS. 100 CRS.



- The Board of Directors in its meeting held on 13th January 2024, had approved the issue of convertible warrants and accordingly proposes to issue and allot in aggregate up-to maximum of 27,50,000 (Twenty Seven Lakhs Fifty Thousand Only) convertible warrants at an issue price of Rs. 353/- (Rupees Three Hundred and Fifty Three Only) (including premium of Rs. 343/- each) which has received exchange and shareholder approval on 8th February 2024
- The Company has already received Rs. 24.27 crores i.e.25% of the total amount towards subscription of the warrants from the allotees. The received monies has been kept in a Fixed Deposit as on 31st March 2024
- The conversion of warrants into equivalent number of equity shares of the Company can be exercised by the warrant holder(s) at any time during the period of eighteen months from the date of allotment of Warrants i.e. 22nd February 2024, in one or more tranches, upon payment of the remaining 75% of the amount payable against each such warrant before the last date of conversion of warrants

Objectives

Acquiring stake strategically in some of the franchisee units so as to re-modeling of franchisee business of the company

Capital expenditure in existing manufacturing unit and/or acquiring & setting up of new office premises

Investments in existing and/or new business ventures in India and/or overseas for diversification

Enhancing and strengthening the brand position and corporate image to leverage the overall brand premium

Other general corporate purposes

AWARDS & ACKNOWLEDGEMENTS



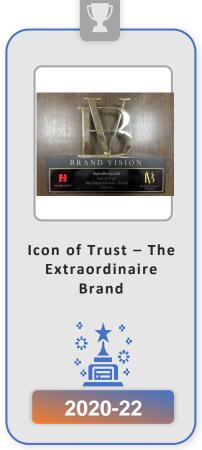
We truly believe that Customer delight and satisfaction are the true award we vouch for and our efforts to meet the customers' expectation have brought many accolades to us













BRAND PROMOTIONS





Print Media

National Newspaper



THE FINANCIAL EXPRESS

THE ECONOMIC TIMES

Regional Newspaper









Promotional Materials

- Distribution of catalogues
- Brochures
- Visiting cards
- Shop branding
- Sample board, pen, pad, mason kit having branding of Kamdhenu products.



Digital Campaign



Kamdhenu NXT TMT Bars

40K views • 3 weeks ago

- Social media campaigns to educate consumers about benefit of its products
- Enable people to make the right choice

BRAND PROMOTIONS





Outdoor Campaigns









Brand Educational Activities

- Dealers & Distributor Meets
- Customer Meets
- Seminars, conferences
- Workshops
- International Trips
- Motivational Sessions

Television Campaign



Strong presence on various
national and regional TV Channels
such as Aajtak, Zee News, Zee
Business, ABP and CNBC Network
through various sponsorships and
advertisement campaigns of
Kamdhenu products

PARTICIPATION OF NOTED CELEBRITIES





Brand Promotions, Event Participation Have Helped Strengthen Dealer Connect & Expand Visibility



Preity G Zinta



Emraan Hashmi



Madhuri Dixit



Kanika Kapoor



Tapsee Pannu



Jacqueline Fernandez



Kangana Ranaut



Malaika Arora



Sonam Kapoor



Dia Mirza



Sonu Nigam



Rakul Preet



Karishma Tanna



Govinda



Kareena Kapoor



Karisma Kapoor



Anil Kapoor



Manushi Chhillar

EXPERIENCED BOARD OF DIRECTORS





Mr. Satish Kumar Agarwal

Chairman & Managing Director



Mr. Sunil Kumar Agarwal

Whole Time Director



Mr. Sachin Agarwal

Whole Time Director



Mr. Saurabh Agarwal

Non-Executive Director



Mr. Baldev Raj Sachdeva

Independent Director



Mr. Madhusudan Agrawal

Independent Director



Mrs. Pravin Tripathi

Independent Director



Mr. Vivek Jindal

Independent Director



Mr. Harish Kumar Agarwal

Chief Financial Officer

PROFIT AND LOSS STATEMENT



Particulars (Rs. In Crs.)	Q4 FY24	Q4 FY23	Y-o-Y	FY24	FY23	Y-o-Y
Revenue from Operations	176.0	166.9	5%	724.7	732.1	-1%
Cost of Materials Consumed	122.5	121.4		522.6	521.3	
Purchases of stock-in-trade	0.2	1.4		0.8	27.3	
Changes in Inventories	1.3	-0.7		3.1	1.5	
Total Raw Material	123.9	122.1		526.4	550.1	
Gross Profit	52.1	44.8	16%	198.3	182.0	9%
GP Margin (%)	29.6%	26.8%		27.4%	24.9%	
Employee Expenses	11.6	10.5		46.8	42.0	
Other Expenses	24.7	19.1		92.5	80.1	
EBITDA	15.8	15.2	4%	59.0	60.0	-2%
EBITDA Margin (%)	9.0%	9.1%		8.1%	8.2%	
Other Income	7.8	0.7		13.6	1.6	
Depreciation	1.3	1.3		5.0	4.8	
EBIT	22.3	14.6	52%	67.5	56.8	19%
EBIT Margin (%)	12.7%	8.8%		9.3%	7.8%	
Finance Cost	0.1	0.2		0.6	1.9	
Profit before Tax	22.2	14.4	54%	66.9	54.9	22%
PBT Margin (%)	12.6%	8.6%		9.2%	7.5%	
Tax	5.5	3.7		16.8	13.9	
Profit After Tax	16.8	10.8	56%	50.1	41.0	22%
PAT Margin (%)	9.5%	6.4%		6.9%	5.6%	

BALANCE SHEET



Particulars (Rs. In Crs)	Mar-24	Mar-23	
Equity			
Equity Share Capital	26.9	26.9	
Other Equity	186.2	139.7	
Money received against share warrants	24.3	0.0	
Total Equity	237.4	166.7	
Non Current Liabilities			
Financial Liabilities			
Lease Liabilities	1.2	2.6	
Other Liabilities	6.2	5.4	
Provisions	1.0	3.3	
Deferred Tax Liabilities (Net)	3.6	1.0	
Total Non Current Liabilities	11.9	12.3	
Current Liabilities			
Financial Liabilities			
Lease Liabilities	1.5	1.1	
Trade Payables	24.0	19.2	
Other Financial Liabilities	4.8	3.6	
Other Current Liabilities	4.0	4.7	
Provisions	0.1	0.5	
Current Tax Liabilities (Net)	0.3	0.4	
Total Current Liabilities	34.8	29.5	
Total Equity and Liabilities	284.1	208.5	

Particulars (Rs. In Crs)	Mar-24	Mar-23	
Non Current assets			
Property, Plant and Equipments	43.8	44.8	
Right of Use Assets	1.7	2.4	
Investment in Subsidiary	0.0	0.0	
Financial Assets			
Other Investments	4.9	4.7	
Loans	10.0	0.1	
Other Financial Assets	11.1	2.7	
Other Non-Current Assets	0.7	10.4	
Total Non Current Assets	72.2	65.1	
Current Assets			
Inventories	12.0	14.6	
Financial Assets			
Investment	78.8	9.5	
Trade Receivables	54.5	82.1	
Cash and Cash Equivalents	40.1	11.9	
Bank Balances	13.8	0.2	
Loans	0.1	2.9	
Other Financial Assets	0.7	0.2	
Other Current Assets	11.7	22.0	
Total Current Assets	211.8	143.4	
Total Assets	284.1	208.5	

CASHFLOW STATEMENT



Cash Flow Statement (Rs. In Crs.)	Mar-24	Mar-23	
Net Profit Before Tax	66.9	54.9	
Adjustments for: Non - Cash Items / Other Investment or Financial Items	-2.9	7.6	
Operating profit before working capital changes	64.0	62.5	
Changes in working capital	52.9	18.9	
Cash generated from Operations	116.9	81.4	
Direct taxes paid (net)	-14.7	-14.6	
Net Cash from Operating Activities	102.1	66.8	
Net Cash from Investing Activities	-92.4	-4.0	
Net Cash from Financing Activities	18.5	-54.5	
Net Decrease in Cash and Cash equivalents	28.2	8.2	
Add: Cash & Cash equivalents at the beginning of the period	11.9	13.7	
Transferred under scheme of demerger	0.0	-10.0	
Cash & Cash equivalents at the end of the period	40.1	11.9	



THANK YOU

For further Information, please contact:



CIN: L27101HR1994PLC092205

Mr. Harish Kumar Agarwal
Group CFO, CRO & Head-Legal

hkagarwal@kamdhenulimited.com

www.kamdhenulimited.com

SGA Strategic Growth Advisors

CIN: U74140MH2010PTC204285

Mr. Deven Dhruva / Mr. Varun Shivram +91 98333 73300 / +91 91378 91895

deven.dhruva@sgapl.net / varun.shivram@sgapl.net

www.sgapl.net