

Ref No.: ZLL/CS/BSE/NSE

Date: 13.02.2023

BSE Limited,	National Stock Exchange of India Limited
Market Operations Dept.	Listing Compliance Department
P. J. Towers, Dalal Street,	Exchange Plaza, Bandra-Kurla Complex,
Mumbai- 400 001	Bandra (E), Mumbai – 400 051
Company Code- 541400	(Symbol - ZIMLAB)

Dear Sir,

Sub : Disclosure under Regulation 30 of SEBI (LODR) Regulations, 2015 -Business Presentation.

Pursuant to Regulation 30 of the Securities and Exchange Board of India (Listing Obligations and Disclosure Requirements) Regulations, 2015, kindly find enclosed Business Presentation.

Kindly take the intimation on record.

Thanking you, Yours faithfully, For ZIM LABORATORIES LIMTED PIYUSH

SIDDHESHWAR NIKHADE Loning participations - BODD, a durant and the second and a second and the second

(Piyush Nikhade) Company Secretary and Compliance Officer Membership No. A38972

Encl : As above.

ZIM LABORATORIES LIMITED

Regd. Office : Sadoday Gyan (Ground Floor), Opp. NADT, Nelson Square, Nagpur – 440013. Maharashtra, India. Ph. +091.712.2981960



ZIM LABORATORIES LIMITED

BUSINESS PRESENTATION

FEBRUARY 2023

SAFE HARBOUR



The presentation has been prepared by ZIM Laboratories Limited ("ZIM" or the "Company") solely for information purposes and does not constitute an offer to sell or purchase or recommendation or solicitation of an offer to subscribe for or purchase any securities and nothing contained herein shall form the basis of any contract or commitment whatsoever. By accessing this presentation, you are agreeing to be bound by the trading restrictions and applicable laws

The information contained in this presentation should be considered in the context of the circumstances prevailing at the time and has not been, and will not be, updated to reflect material developments which may occur after the date of the presentation. The information set out herein may be subject to updating, completion, revision, verification and amendment and such information may change materially. This presentation is based on the economic, regulatory, market and other conditions as in effect on the date hereof. It should be understood that subsequent developments may affect the information contained in this presentation, which neither the Company nor its affiliates, advisors or representatives are under an obligation to update, revise or affirm.

Certain statements contained in this presentation may be statements of the Company's beliefs, plans and expectations about the future and other forward-looking statements. The forward-looking statements are based on management's current expectations or beliefs as well as a number of assumptions about the Company's operations and factors beyond the Company's control or third-party sources and involve known and unknown risks and uncertainties that could cause actual results to differ materially from those contemplated by the relevant forward-looking statements. Forward looking statements contained in this presentation regarding past trends or activities should not be taken as a representation that such trends or activities will continue in the future. There is no obligation to update or revise any forward-looking statements, whether as a result of new information, future events or otherwise. You should not place undue reliance on forward looking statements, which speak only as of the date of this presentation.

This presentation is not a prospectus, a statement in lieu of a prospectus, an offering circular, an advertisement or an offer document under the Companies Act, 2013, and the rules made thereunder, as amended, the Securities and Exchange Board of India (Issue of Capital and Disclosure Requirements) Regulations, 2018, as amended, or any other applicable law in India.

The Company, as such, makes no representation or warranty, express or implied, as to, and does not accept any responsibility or liability with respect to, the fairness, accuracy, completeness or correctness of any information or opinions contained herein or any statement made in this presentation. The presentation has not been independently verified. You acknowledge and agree that the Company and/or its affiliated companies and/or their respective employees, directors, advisers, representatives and/or agents have no responsibility or liability (express or implied) whatsoever and howsoever arising (including, without limitation for any claim, proceedings, action, suits, losses, expenses, damages or costs) which may be brought against or suffered by any person as a result of acting in reliance upon the whole or any part of the contents of this presentation and neither the Company, its affiliated companies or agents accepts any liability for any error, omission or misstatement, negligent or otherwise, in this presentation and any liability in respect of the presentation or any inaccuracy therein or omission therefrom which might otherwise arise is hereby expressly disclaimed.

SAFE HARBOUR



To the maximum extent permitted by law, the Company, and their respective affiliates, directors, employees, advisers and representatives disclaim all liability and responsibility (including without limitation any liability arising from negligence or otherwise) for any direct or indirect loss or damage, howsoever arising, which may be suffered by any recipient through use of or reliance on anything contained in or omitted from or otherwise arising in connection with this presentation.

This presentation contains selected information about the activities of the Company as at the date of this presentation, unless otherwise specifically mentioned. The information in this document has been collected with the purpose to provide interested parties with information about the Company including but not limited to its business and operations. This presentation does not purport to present a comprehensive overview of the Company or contain all the information necessary to evaluate an investment in the Company.

This presentation should be read in conjunction with the Company's other periodic and continuous disclosure announcements, which are available at https://www.zimlab.in/investors. This presentation is for information purposes only and is not a prospectus, disclosure document, placement document or other offering document under any law, nor does it form part of, and should not be construed as, any present or future invitation, recommendation or offer to purchase or sell securities of the Company or an inducement to enter into investment activity in any jurisdiction. No part of this presentation nor the fact of its distribution should form the basis of, or be relied on in connection with, any contract or commitment to purchase or subscribe for any securities or make any investment decisions whatsoever. This presentation is being communicated to selected persons who have professional experience in matters relating to investments for information purposes only and does not constitute a recommendation regarding any securities of the Company. Other person should not rely or act upon this presentation or any of its contents.

The contents of this presentation are strictly confidential. This presentation is being provided solely for the information of the recipients and may not be copied, reproduced or redistributed, in whole or in part, to any other person in any manner without the Company's written consent. The distribution of this presentation in certain jurisdictions may be restricted by law and recipients should inform themselves about it and observe any such restrictions.

OUR BUSINESS



PHARMACEUTICAL AND NUTRACEUTICAL PRODUCTS

DIFFERENTIATED GENERICS

R&D AS CORE

- ZIM develops and supplies differentiated generic Pharmaceutical and Nutraceutical products; 73% of our business is in Pharmaceutical products and 27% in Nutraceutical products (9MFY23)
- Our differentiation and value proposition is in our ability to develop and supply combination / differentiated generic products in the oral solid dosage form, using drug delivery techniques and various non infringing proprietary manufacturing processes
- Our core capability is built on the foundation of a strong, experienced in-house R&D set up which provides various delivery solutions that are comprehensive and cover product conceptualisation, product development, clinical studies, dossiers, manufacturing & supplies

OUR BUSINESS



EXPORT FOCUS

PRE FORMULATION AND FINISHED FORMULATION

VARIED MARKETING STRATEGY

- 85% of our business is through exports
 - Pharmaceutical : 81% of our products are exported across markets with focus on some key therapeutic categories
 - Nutraceutical : 99 % of our products are exported across markets
- We are flexible in supplies of Pharmaceutical and Nutraceutical products in intermediates or finished formulation and follow a varied marketing strategy
 - For Pre Formulation Intermediates (PFI) Exports we partner with pharmaceutical manufacturers who seek solutions for development, sourcing and marketing of differentiated generic products
 - For Finished Formulation Exports we register our products in select markets with plans to enter into marketing tie up with local distributors and marketing companies for launch of our FF products as branded generics

OUR BUSINESS

NOW TARGETING KEY DEVELOPED AND PHARMERGING MARKETS

EXPERIENCED R&D TEAM

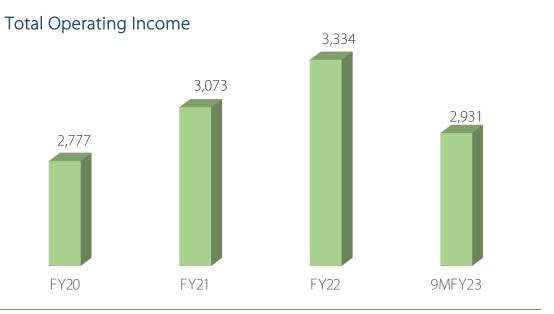
ONGOING INVESTMENTS IN R&D AND UPGRADATION

- Our focus is to enter into the Key Developed and Pharmerging markets with our Pharmaceutical and Nutraceutical products
 - We have enhanced our R&D capabilities by onboarding a very experienced team in ZIM Health Technologies Ltd (ZHTL -100% subsidiary); this team is responsible for guidance and execution of our strategy to enter the Key Developed and Pharmerging Markets
 - 900Mn INR (6-7% of Income) has been invested in the last 4.5 years for (i) operating costs on R&D (ii) upgrading R&D facility and (iii) various BE studies with an aim to have CTD dossiers for target markets
 - 560Mn INR invested over last 4.5 years in our gross block to upgrade our factory infrastructure and plant and equipment to meet required standards
- Our key manufacturing facility and our Oral Thin Film facility is EU GMP certified; in addition our OTF facility is NSF/ANSI 455-2 certified



FINANCIAL PERFORMANCE

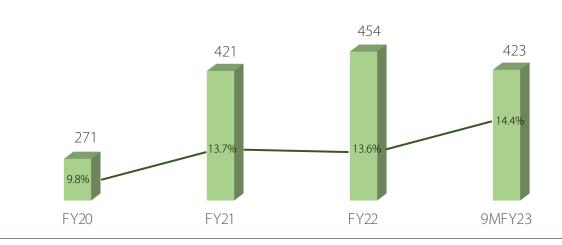




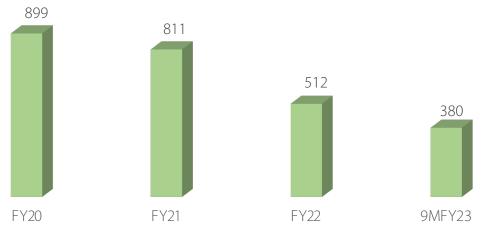
Profit After Tax : In Rs. Mn and as % of Total Operating Income



EBITDA : In Rs. Mn and as % of Total Operating Income





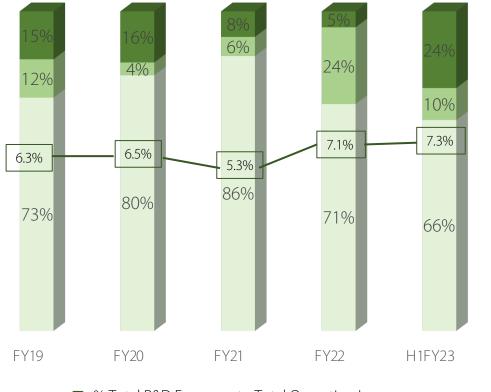


All numbers are in Rs. Mn unless otherwise stated

INVESTMENTS IN R&D AND GROSS BLOCK

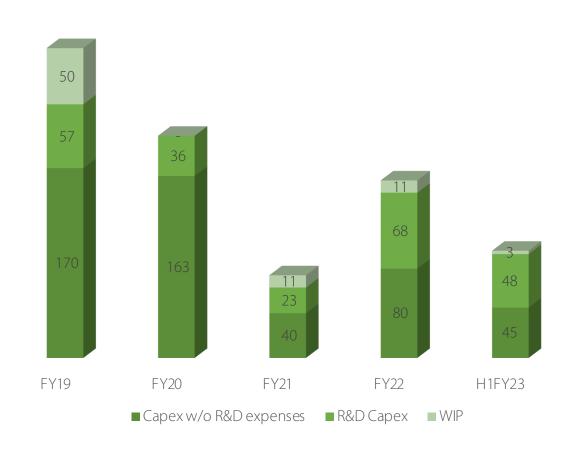


Total R&D Spend as of % Total Operating Income



- Stotal R&D Expenses to Total Operating Income
- Capital Expenses on BE Study
- Capital Expenses on Infrastructure and Equipment
- R&D Expenses in P&L(Employee; Material etc)

Gross Block Addition (In Rs Mn)



*Total Gross Block Expenses for 4.5 years = Rs806Mn *R&D Expenses Capitalized shown in the left graph



PHARMACEUTICAL BUSINESS GROWTH PLANS



DIFFERENTIATED PRODUCTS IN RoW MARKETS

NIP PRODUCTS IN TARGET MARKETS AND ROW MARKETS

CO-DEVELOPMENT AND LICENSING FEES Our R&D focus and investments, emphasise our aim of creating robust versatile technology platforms and a differentiated product pipeline ("New Innovative Products – NIP") and other differentiated generic products to drive growth, particularly in the "Key Developed and Pharmerging markets"* ("Target Markets").

- Growth from our existing differentiated generic pharmaceutical products in the RoW markets; 224 Finished Formulation(FF) products registered, several in pipeline to be added
- Registration and commercialisation of our NIP products in Target Markets; # 2 products targeted for registration by FY23 and #4 NIP registrations for FY24; commercial launch of these products expected thereafter, subject to regulatory approvals
- Co- development and licensing fees for NIP and OTF products



2 NIP FILINGS IN FY23 AND 4 EXPECTED IN FY24 FOR EU

MULTIPLE NIP FILINGS ACROSS TARGET MARKETS PLANNED IN FY24

VERY LARGE MARKET POTENTIAL FOR NIP

- 2 NIP filings in FY23 for Market Authorisation under ZIM
 - Product 1 Urology (market potential ex USA USD405Mn) (Source: IQVIA)
 - Product 2 Gastro-intestinal (market potential ex USA USD601Mn) (Source: IQVIA)
 - We are also entering into Co-Development, Licensing and Business Agreement with Pharmaceutical Companies in the EU and Target Markets
 - 4 NIP filings planned for FY24 (Product 3 to 6) are undergoing BE studies and Dossiers for these products are expected to be ready for filing in the EU and other Target Markets in FY24
 - Global market size of these 4 products is estimated at USD 3.722 BN (ex- USA) (Source: IQVIA)



Products	Therapeutic Segment	Global Market Size (USD MN)	Ex USA Market Size (USD MN)	Remarks
Product 1	Urology	417	405	Filings for Registration
Product 2	Gastrointestinal	3,281	601	planned in FY23 for EU; for other Target Markets
Total		3,698	1,006	thereafter

Products	Therapeutic Segment	Global Market Size (USD MN)	Ex USA Market Size (USD MN)	Remarks
Product 3	Anti-Coagulant	1,631	1,176	
Product 4	CNS	2,944	1,445	Filings for Registration in
Product 5	Urology	2,710	448	EU and Other Target
Product 6	Rheumatoid Arthritis	3,651	653	Markets planned in FY24
Total		10,936	3,722	

ORAL THIN FILMS (OTF)



THINORAL® IS OUR PATENTED TECHNOLOGY

REGISTRATION ACROSS TARGET MARKETS

ASPIRATION TO ENTER THE USA – LARGEST MARKET FOR FILMS

- Our Oral Thin Film Technology (Thinoral® patented) provides an alternate dosage form for high potent, low dosage pharmaceutical products and for various Nutraceutical and Over the Counter (OTC) products
- The Global OTF market is estimated at USD \$2.55 BN and expected to grow at CAGR 9% globally (Source: Fact.MR 2021). The largest share of the OTF products market is in the USA; our aspiration will be to enter into USA over time
 - In Phase 1, the focus is to register the OTF products in our Target markets with potential to sell in Rx and OTC basis through marketing partners
 - Simultaneously we will also attempt to launch the OTF Nutraceutical (non Rx) products in the USA alongside partners through marketing tie ups
 - In Phase 2 we have plans to endeavour and register our OTF products in the USA, likely in partnership with USA centric marketing Companies

ORAL THIN FILMS (OTF)



MARKETING AUTHORISATION FOR 2 OTF PRODUCTS RECEIVED FOR EU

SEVERAL OTF PRODUCTS COMMERCIALISED IN RoW MARKETS

GROWING BUSINESS

- 8 patents granted ; additional 14 under examination
- 2 MA (Marketing Authorisations) received for EU; Rizatriptan and Sildenafil; In addition Tadalafil OTF has also been filed for Registration in EU; ZIM has received its first commercial order for OTF in Rx from EU in the current quarter
- 12 Pharmaceutical products have been developed using the OTF dosage form; they have been registered and commercialised in the RoW markets
- The OTF also provides a technology platform for developing Nutraceutical products, which may be marketed through retail distribution, online / e-commerce aggregator and own digital platform; Melatonin in OTF strips already developed and commercialised
- The OTF business has grown at a CAGR of 33% from INR58Mn to INR 103Mn over the last 2 years (FY20 to FY22)



NUTRACEUTICAL BUSINESS GROWTH PLANS

NUTRACEUTICAL



CLIENT CENTRIC PRODUCT DEVELOPMENT

DIFFERENTIATED PRODUCTS

HOLISTIC TREATMENT APPROACH

- Our Nutraceutical business stems from our supply of certain unique PFIs developed specifically for our PFI clients to meet needs of their local markets; this business has been growing steadily and our supply of PFI for nutraceutical products will continue
- In addition to the PFI products, we have also developed Finished Nutraceutical Formulations – that are being targeted for exports and well as for sale in the domestic retail market
- We plan to develop Nutraceutical products that leverage on our various platform technologies to provide combination products that are unique and differentiated with healthy margins
- Position our Nutraceutical products as supplement to some of the pharmaceutical products that we supply in key therapeutic areas. This will be a "total cure" approach for patients who may use these for products as after recovery support

NUTRACEUTICAL



25 NUTRACEUTICAL PRODUCTS

ONLINE + OFFLINE DISTRIBUTION

FOR USA - OVER THE COUNTER PRODUCTS

- Presently we have 25 products in Health Supplements/Nutraceuticals
- Revenues for 9MFY23 at Rs781Mn; includes exceptional surge during FY23
- Our marketing initiatives for our Nutraceutical products are :
 - Exports as PFI and FF products. The FF products will be marketed by our marketing team to distribution and marketing partners across markets
 - India marketing will be through the on-line / e-commerce mode; a specific web
 portal is being developed under ZIM for integrating this business with aggregators
 and the online ecosystem; support of distributors may be taken as required
 - USA through the Over The Counter (OTC) route (like Melatonin OTF) and also through channel partners



INITIATIVES TO SUPPORT OUR PLANS

RESEARCH & DEVELOPMENT



ZIM HEALTH TECHNOLOGIES LTD. 100% SUBSIDIARY

LEADERSHIP TEAM WITH EXTENSIVE EXPERIENCE

LICENSE FEE AND CO-DEVELOPMENT EARNINGS

- A 100% subsidiary ZIM Health Technologies Ltd. (ZHTL) has been incorporated to accelerate our R&D efforts in product development, manufacturing and marketing complex generic and high-end Pharmaceutical and Nutraceutical products
- Under the overall guidance of Dr. Anwar Daud, ZIM's R&D team is led by Dr. Chandrashekar Mainde, a veteran R&D professional with expertise in development and dossier submission for many pharmaceutical products in the USA and EU. He joined ZIM, along with few of his colleagues, from a leading Turkish Company where he had overall R&D responsibility for product development and submissions for USA / EU / Developed Markets
- The team has overall responsibility in ensuring transfer of technology for commercial production and business of all products and oversight key functions of QA, QC and Operations ; they also drive our co-development and license fee earnings initiative

RESEARCH & DEVELOPMENT



INVESTMENT IN TEAM AND PATENTS

FOCUS ON BUILDING NEW INNOVATIVE PRODUCT PIPELINE

SUPPORT BUSINESS GROWTH

- 91 R&D Team ; 5 PhDs ; 71 post graduate professionals (as on 31st Dec '22)
- 10 patents granted (for specific periods); 65 patent applications have been submitted in Key Developed and Pharmerging markets (including USA and Mexico) and are under examination; of these, some patents have been applied in multiple countries
- = 10 New Innovative Products have been developed for EU / Regulated Markets
 - 2 NIP Dossier are ready for filing in FY23; discussions ongoing for obtaining Marketing Authorisation of these products within ZIM and also on non-exclusive basis with partners
 - 4 NIP are under process of various clinical / BE studies and Dossier readiness and expected to be ready for filing in FY24
- Several NIP with upcoming patent expiry also under development
- In addition, Dossiers of our top selling products in RoW markets are also in process of upgradation and several other products have also been identified for development, registration and launch in the RoW markets

TECHNOLOGY PLATFORMS



MICRO EMULSION COATING

PELLET COLD FORMING

RAPID GELATION DRUG RELEASE

MATRIX PORE FORMING

- Our New Innovative Products have been developed using our proprietary, non infringing development and manufacturing processes using the following technology platforms
 - Micro- Emulsion Coating Technology (MECT) Used for solubilisation of oil soluble drug, liquids in oil phase and subsequently micro emulsifying with aqueous phase containing polymer to coat over the substrate
 - Pellet Cold Forming Technology (PCFT): Used for heat sensitive material which either loses its potency or transform into another form for processing at normal temperatures
 - Rapid Gelation Drug Release Technology (RGDRT): Used for release of drug in pseudo zero kinetics and is also an alternative to OROS[®] technology
 - Matrix Pore Forming Tablet Technology (MAPOTAB): Used for release of drug through pores into an aqueous media

MARKETING



MARKETING TEAM FOR SPECIFIC REGIONS

INTERNATIONAL OFFICES TO SUPPORT

ON GROUND MARKETING BY LOCAL PARTNERS

- Marketing Office in Mumbai and Nagpur; dedicated marketing teams for specific markets Developed Markets, LATAM, CIS, Asia, Africa and Middle East
 - Pre Formulation products are registered by our clients for marketing in their respective markets with MA and Brands in their names
 - Finished Formulations products are registered in ZIM's name and we enter into marketing tie-ups with local distributors and marketing companies for launch of these products in local markets; brands may be registered by us or our partners on case by case basis
- International marketing offices in Latvia and Vietnam for registration, marketing, regulatory and administrative support for our marketing initiatives in EU and Vietnam respectively. We have plans to add more local marketing support for EU and some other key markets
- = "Feet on street" marketing by local partners, marketing companies, distributors

PRODUCT REGISTRTATIONS : ROW



- 224 Pharmaceutical Finished Formulation products are registered across RoW markets; these are in various strengths(excluding registration in multiple markets)
- In addition, 184 Pharmaceutical Finished Formulation products have been filed and are awaiting registration from various countries in RoW markets; these are in various strengths(excluding registration in multiple markets)

Particulars	Registrations	Filed Awaiting Registration	Total
Capsules / Tablets /Suspensions	182	141	323
Oral Thin Film (OTF)	42	43	85
Total	224	184	408

CAPACITY EXPANSION



EXISTING FACILITY UPGRADED

NEW UNITS FOR NIP

NEW FACILITY FOR NUTRACEUTICAL

ADEQUATE CAPACITY FOR GROWTH PLANS

- Over Rs560Mn has been invested in our Gross Block over the last 4.5 years to expand and upgrade manufacturing, utility and other support facilities to be capable of manufacturing leading pharmaceutical products. Plant and equipment of global quality have been adequately added to meet our plans
- A new warehouse and new NIP product manufacturing units are under construction; these are within our existing facility and will support our growing Finished Formulation business and be used to manufacture our planned NIP products
- A separate Nutraceutical facility in a separate location is also being added to meet growth in business; land has been acquired and specific permissions are being sought to start construction
- Our existing facility has been expanded and upgraded; it has spare capacity to cater to our requirements for growth in the ROW business; combined capacity from the above will be adequate for growth planned over the next few years

FUNDING PLANS



FUNDING THROUGH DEBT AND INTERNAL GENERATION

- We expect to meet the funding needed for the warehouse and the NIP manufacturing facility through internal generations
- Funding for the Nutraceutical facility will be met through a combination of debt and internal generation
- We do not estimate to have any equity dilution to meet the funding for the above planned projects





KEY RISKS



REGISTRATION DELAYS

PLANT APPROVAL DELAYS

WEAK MARKETING PARTNERSHIPS

COMPETITION AND MARGIN PRESSURES

- Delay in registration of our various NIP in the Key Developed and Pharmerging Markets
- Delays in accreditations and manufacturing approvals for Target Markets
- Delay in entering into Licensing Agreement for marketing of our products in the Target Markets; thereby delay in commercialisation of products
- Adverse geopolitical issues may delay our plans and disrupt supply chain management
- Competition from other pharmaceutical companies may make our products less attractive for commercialisation leading to margin pressures
- Demand slowdown in the Developed Markets





FINANCIALS



Particulars	FY20	FY21	FY22	9MFY23
Total Operating Income	2,777	3,073	3,334	2,931
EBITDA	271	421	454	423
EBITDA %	9.8%	13.7%	13.6%	14.4%
Profit After Tax (PAT)	33	73	146	172
PAT %	1.2%	2.4%	4.4%	5.9%
Net Worth	1,538	1,608	1,757	1,937
Borrowings	899	811	512	380
Net Fixed Assets	1,256	1,172	1,174	1,250
Net Current Assets	1,010	1,091	985	1,000
ROCE %	5.4%	10.8%	12.5%	17.3%
ROE%	2.2%	4.7%	8.6%	12.4%
Gearing %	58%	50%	29%	20%

All numbers are in Rs. Mn unless otherwise stated Financial figures are as per Consolidated Financials unless otherwise stated in the Presentation

QUARTERLY FINANCIALS



Particulars	Q1FY22	Q2FY22	Q3FY22	Q4FY22	Q1FY23	Q2FY23	Q3FY23
Total Operating Income	642	775	867	1,050	927	994	1,010
Other Income	12	9	7	17	19	14	24
Total Income	654	784	874	1,067	946	1,008	1,034
Net Contribution	261	341	359	452	397	410	431
Employee Costs	138	132	136	157	167	164	161
Operating Costs	70	107	116	148	118	123	139
EBITDA	65	111	114	164	131	137	155
EBITDA %	10.1%	14.4%	13.1%	15.6%	14.1%	13.8%	15.3%
Finance Costs	25	26	18	14	13	14	16
Depreciation	37	44	38	42	43	44	39
Profit Before Tax	3	42	57	108	75	79	100
PBT %	0.4%	5.4%	6.6%	10.3%	8.1%	7.9%	9.9%
Profit After Tax	2	33	41	70	51	55	66
PAT%	0.3%	4.3%	4.7%	6.7%	5.5%	5.5%	6.5%

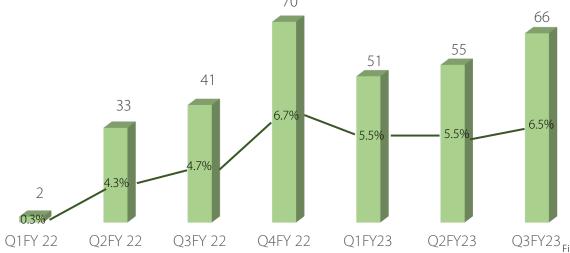
All numbers are in Rs. Mn unless otherwise stated

Financial figures are as per Consolidated Financials unless otherwise stated in the Presentation

HISTORIC PERFORMANCE



Profit After Tax: In Rs. Mn and as % of Total Operating Income $\frac{70}{70}$



EBITDA : In Rs. Mn and as % of Total Operating Income



%ROCE and %ROE



Q3FY23 Financial figures are as per Consolidated Financials unless otherwise stated in the Presentation **All numbers are in Rs. Mn unless otherwise stated**

CORPORATE INFORMATION



HISTORY



1984-93

- 1984: Company incorporated as Private Ltd Co
- 1993: Converted to Public Ltd Co

1994 - 2012

- 1994: IPO and Listing of the shares on Over The Counter Exchange of India (OTCEI)
- Funding of growth through preferential allotment of shares to promoters

2012- Till Date

- 2012: Equity Shares allotted to Private Equity Fund AA Indian Development Capital Fund (launched by Ashmore group and Alchemy Partners, UK)
- 2014 : OTCEI Closed ; ZIM shares shifted to Dissemination Board.
- 2018 : ZIM Listed on BSE ; Bonus Issue 1 share for 1 share held
- 2021 : PE Fund Exits; HNI Investor acquires PE position
- 2022 : ZIM Listed on NSE ; Bonus Issue 2 shares for 1 held
- Total Share Capital of the Company 4,87,25,814 Shares of Rs. 10/- each

STRUCTURE

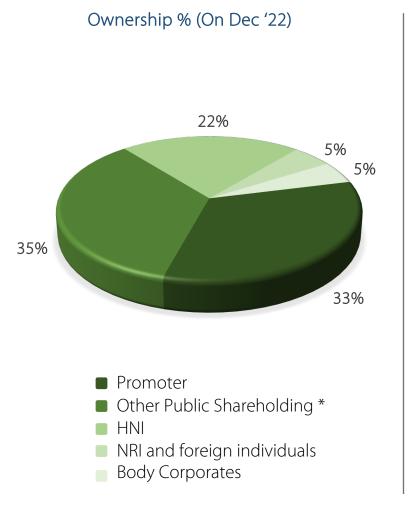




• We may enter into joint venture arrangements with local partners in target markets, as appropriate

SHARES





Traded Volume (In K) BSE+NSE 609 307 204 169 84 86 78 69 Apr May June July Aug Sept Oct Nov Dec Jan '22 '23 ■ Volume(Shares)

- During Q3, ZIM Laboratories Limited was listed on the National Stock Exchange of India (NSE)
- The company in Q3 issued Bonus Shares in the ratio of 2 (two) shares for 1 (one) existing share
- Promoter Group shareholding is free of any encumbrance





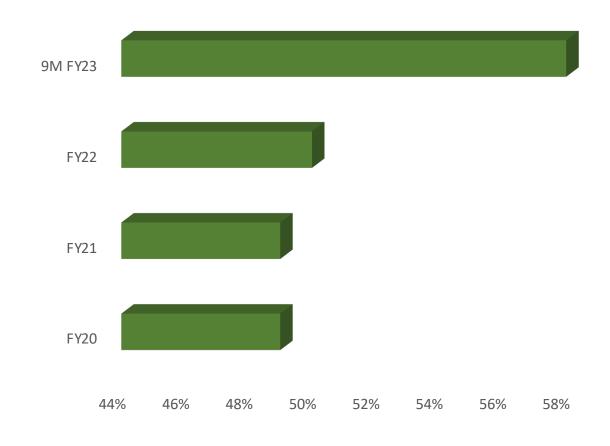
HISTORIC PERFORMANCE



7% 19% 7% 21% 12% 13% FY21 FY22 FY20 ■ India ■ Middle East ■ Asia(Ex India) ■ Africa ■ Others

Revenue Mix : % Region wise

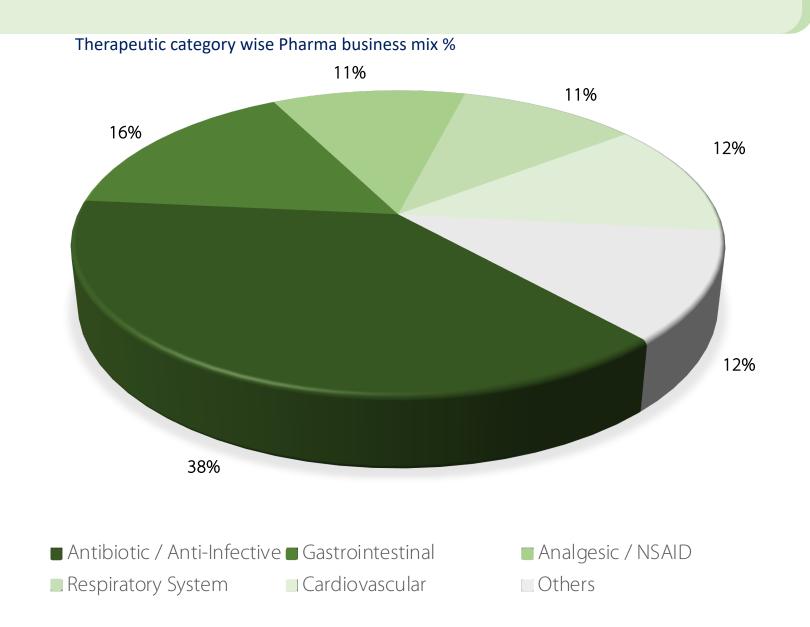




All numbers are in Rs. Mn unless otherwise stated

HISTORIC PERFORMANCE





NUTRACEUTICALS



- ZIM Labs' OTF plant is now NSF-ANSI 455-2 accredited for Dietary Supplements
- ZIM has developed a product basket of Nutraceuticals which leverage on our technology platforms or complement pharmaceutical products in our focus therapeutic segment
- Our focus is to work with differentiated generic active ingredients which are sourced naturally and chemically to create higher efficacy products and product differentiation



Some Nutraceutical Products Developed / Under Development

- Nootropic XR Pellets in Capsules
- Blood Sugar ControlPellets in Capsules
- Hangover Support

Pellets in Capsules

Pellets in Capsules

- Liver Protectant Pellets in Capsules
- Anti Aging

- PMS support OTF Thinoral® Tech
- Nausea and Motion Sickness Support OTF Thinoral[®] Tech
 - Eye Health SupportOTF Thinoral® Tech
 - Melatonin OTF Thinoral® Tech
 - Vitamin B12 OTF Thinoral® Tech
- Avocado Soy Unsaponifiable Pellets in Capsules



Zeal & Innovation in Medicine

THANK YOU

