

May 29, 2024

**BSE Limited** 

Phiroze Jeejeebhoy Towers,

Dalal Street.

Mumbai - 400 001

Scrip Code: 543910

National Stock Exchange of India Limited

Exchange Plaza, C-1, G Block,

Bandra-Kurla Complex,

Bandra (East), Mumbai - 400 051

Symbol: AVG

Sub: Outcome of Board Meeting held on May 29, 2024 under Regulation 30 and 33 of the Securities and Exchange Board of India (Listing Obligations and Disclosure Requirements) Regulations, 2015 ("SEBI Listing Regulations")

Dear Sir/Madam.

With reference to above, we hereby inform you that the Board of Directors of AVG Logistics Limited (the "Company") at their meeting held today i.e. May 29, 2024 has approved the following:

- Audited Financial Results, both Standalone and Consolidated, for the Quarter and Financial Year ended the March 31, 2024 ("Financial Results"); Auditors' Report issued on the Financial Results; and Declaration pursuant to Regulation 33(3) (d) of the Listing Regulations, regarding unmodified opinion of the Statutory Auditors on the Financial Results.
- Recommendation of Final Dividend @ Re 1.2/- per equity share for financial year ended the March 31, 2024. The payment is subject to the approval of the Shareholders at the ensuing Annual General Meeting of the Company. Any further information in this regard including Book closure/record date will be intimated in due course.

We are enclosing herewith as follows:

- a) Consolidated and standalone Financial Statements for Financial Year ended March 2024 including Auditors report thereon
- b) Declaration of unmodified opinion under Regulation 33(3) (d)
- c) Certification by CEO and CFO under Regulation 33(2) (a)
- d) Certification by CEO and CFO under Regulation 17(8)

Delhi

The meeting commenced at 12:30 P.M. and concluded at 63 w P.M.

This is for your information and records.

Thanking you.

For AVG Logistics Limited LC

Sanjay Gupta Managing Director

DIN: 00527801

Encl: as above

Regd. Office: 25, DDA Market, Savita Vihar, Delhi-110092 Ph.: 8527494071

AVG LOGISTICS LIMITED

1

CIN No.: L60200DL2010PLC198327 E-mail: info@avglogistics.com Website: avglogistics.com

Corporate Office: 102, 1st Floor, Jhilmil Metro Station Complex, Delhi-110095 Ph.: 8527291062

+91-11-22124356

Independent Auditor's Report on Consolidated Audited Annual Financial Results of the AVG Logistics Limited pursuant to the Regulation 33 of the SEBI (Listing Obligations and Disclosure Requirements) Regulations 2015, as amended.

To the Board of Directors of AVG Logistics Limited Report on the Audit of Consolidated Financial Results

#### Opinion

We have audited the accompanying Statement of Consolidated annual financial results of AVG Logistics Limited (hereinafter referred to as the "Holding Company") and its subsidiaries (Holding Company and its subsidiaries together referred to as the "Group"), and its associate for the year ended March 31, 2024 (the "Statement") attached herewith, being submitted by the Holding Company pursuant to the requirement of Regulation 33 of the SEBI (Listing Obligations and Disclosure Requirements) Regulations, 2015, as amended ("Listing Regulations").

In our opinion and to the best of our information and according to the explanations given to us, and based on the consideration of reports of other auditors on separate audited financial statements of the subsidiaries and associates, the aforesaid Statement:

(i) includes the annual financial results of Holding Company and the following entities:

Sr. No	Name of the Entity	Relationship with the Holding Company
1	NDR AVG Logistics LLP	Associate
2	NDR AVG Business Park Private Limited (till January 30, 2024)	Associate
2	Galaxy Packers and Movers Private Limited (w.e.f. August 31, 2023)	Subsidiary
3	AVG Sunil Liquid Logistics Private Limited (w.e.f. October 13, 2023)	Subsidiary

- (ii) is presented in accordance with the requirements of the Listing Regulations in this regard; and
- (iii) gives a true and fair view in conformity with the recognition and measurement principles laid down in the applicable accounting standards prescribed under Section 133 of the Companies Act, 2013 (the "Act"), read with Companies (Indian Accounting Standards) Rules, 2015, as amended, and other accounting principles generally accepted in India, of the net profit including other comprehensive income and other financial information of the Group and its associates for the year ended March 31, 2024.

#### **Basis for Opinion**

We conducted our audit in accordance with the Standards on Auditing ('SAs') specified under section 143(10) of the Act. Our responsibilities under those SAs are further described in the Auditor's Responsibilities for the Audit of the Consolidated Financial Results section of our report. We are independent of the Group and of its associates in accordance with the Code of Ethics issued by the Institute of Chartered Accountants of India together with the ethical requirements that are relevant to our audit of the consolidated financial statements under the provisions of the Act and the Rules thereunder, and we have fulfilled our other ethical responsibilities in accordance with these requirements and the Code of Ethics.

We believe that the audit evidence obtained by us and other auditors in terms of their reports referred to in "Other Matters" paragraph below, is sufficient and appropriate to provide a basis for our opinion.

### Management and Board of Directors' Responsibilities for the Consolidated Financial Results

This Statement, which is the responsibility of the Holding Company's Management and approved by the Holding Company's Board of Directors, has been prepared on the basis of the consolidated annual financial statements. The Holding Company's Board of Directors are responsible for the preparation and presentation

of this Statement that gives a true and fair view of the net profit, other comprehensive income and other financial information of the Group including its associate in accordance with the recognition and measurement principles laid down in accordance with the applicable Accounting Standards prescribed under Section 133 of the Act read with Companies (Indian Accounting Standards) Rules, 2015, as amended and other accounting principles generally accepted in India and is in compliance with the Listing Regulations. The respective Board of Directors of the companies included in the Group and the management of its associates are responsible for maintenance of adequate accounting records in accordance with the provisions of the Act for safeguarding of the assets of the Group and of its associate and for preventing and detecting frauds and other irregularities; selection and application of appropriate accounting policies; making judgments and estimates that are reasonable and prudent; and the design, implementation and maintenance of adequate internal financial controls, that were operating effectively for ensuring accuracy and completeness of the accounting records, relevant to the preparation and presentation of the Statement that give a true and fair view and are free from material misstatement, whether due to fraud or error, which have been used for the purpose of preparation of the Statement by the Directors of the Holding Company, as aforesaid.

In preparing the Statement, the respective Board of Directors of the companies included in the Group and the management of its associates are responsible for assessing the ability of the Group and of its associates to continue as a going concern, disclosing, as applicable, matters related to going concern and using the going concern basis of accounting unless the respective Board of Directors either intends to liquidate the Group and management either intends to liquidate the associates or to cease operations, or has no realistic alternative but to do so.

The respective Board of Directors of the companies included in the Group and the management of its associates are responsible for overseeing the financial reporting process of the Group and of its associate.

#### Auditor's Responsibilities for the Audit of the Consolidated Financial Results

Our objectives are to obtain reasonable assurance about whether the Statement as a whole is free from material misstatement, whether due to fraud or error, and to issue an auditor's report that includes our opinion. Reasonable assurance is a high level of assurance, but is not a guarantee that an audit conducted in accordance with SAs will always detect a material misstatement when it exists. Misstatements can arise from fraud or error and are considered material if, individually or in the aggregate, they could reasonably be expected to influence the economic decisions of users taken on the basis of this Statement.

As part of an audit in accordance with SAs, we exercise professional judgment and maintain professional skepticism throughout the audit. We also:

- Identify and assess the risks of material misstatement of the Statement, whether due to fraud or error, design and perform audit procedures responsive to those risks, and obtain audit evidence that is sufficient and appropriate to provide a basis for our opinion. The risk of not detecting a material misstatement resulting from fraud is higher than for one resulting from error, as fraud may involve collusion, forgery, intentional omissions, misrepresentations, or the override of internal control.
- Obtain an understanding of internal control relevant to the audit in order to design audit procedures that
  are appropriate in the circumstances. Under Section 143(3) (i) of the Act, we are also responsible for
  expressing our opinion on whether the Holding Company has adequate internal financial controls with
  reference to consolidated financial statements in place and the operating effectiveness of such controls.
- Evaluate the appropriateness of accounting policies used and the reasonableness of accounting estimates and related disclosures made by the Board of Directors.
- Conclude on the appropriateness of the Board of Directors use of the going concern basis of accounting
  and, based on the audit evidence obtained, whether a material uncertainty exists related to events or
  conditions that may cast significant doubt on the ability of the Group and of its associate to continue as
  a going concern. If we conclude that a material uncertainty exists, we are required to draw attention in
  our auditor's report to the related disclosures in the Statement or, if such disclosures are inadequate, to
  modify our opinion. Our conclusions are based on the audit evidence obtained up to the date of our

auditor's report. However, future events or conditions may cause the Group and of its associate to cease to continue as a going concern.

- Evaluate the overall presentation, structure and content of the Statement, including the disclosures, and
  whether the Statement represent the underlying transactions and events in a manner that achieves fair
  presentation.
- Obtain sufficient appropriate audit evidence regarding the financial results of the entities within the
  Group and of its associate to express an opinion on the Statement. We are responsible for the direction
  and supervision and performance of the audit of financial information of such entities included in the
  Statement of which are the independent auditors. For the other entities included in the Statement,
  which have been audited by other auditors, such other auditors remain responsible for the direction,
  supervision and performance of the audits carried out by them. We remain solely responsible for our
  audit opinion.

We communicate with those charged with governance of the Holding Company regarding, among other matters, the planned scope and timing of the audit and significant audit findings, including any significant deficiencies in internal control that we identify during our audit.

We also provide those charged with governance with a statement that we have complied with relevant ethical requirements regarding independence, and to communicate with them all relationships and other matters that may reasonably be thought to bear on our independence, and where applicable, related safeguards.

We also performed procedures in accordance with the circular issued by SEBI under Regulation 33(8) of the Listing Regulations, to the extent applicable.

#### Other Matters

1. The Statement includes the audited financial statements of two subsidiaries, whose Financial Statements reflect total assets of Rs. 103.78 lakhs as at March 31, 2024, total revenue of Rs. 23.70 lakhs, total net loss after tax of Rs. 17.39 lakhs, and total comprehensive income of Rs. 17.39 lakhs for the period from April 1, 2023 to March 31, 2024 and net cash inflow of Rs. 2.10 lakh for the year ended as on date respectively, and also include the Group's share of net loss (including total other comprehensive income) of Rs. 34.03 lakhs for the year ended March 31, 2024 in respect of the associates, as considered in the Statement, which have been audited by the other auditors whose reports on financial statements of these entities have been furnished to us by the management and our opinion on the Statement, in so far as it relates to the amounts and disclosures included in respect of these subsidiaries and associates, is based solely on the reports of such other auditors and the procedures performed by us are as stated in paragraph above.

Our opinion is not modified in respect of the above matter with respect to our reliance on the work done and the reports of the other auditors.

2. Associate's financial statements, being an LLP, have been prepared in accordance with the accounting standards issued by the Institute of Chartered Accountants of India and which have been audited by the Other Auditor. The Holding Company's Management has converted the financial statements of the aforementioned Associate from Accounting Standards issued by the Institute of Chartered Accountants of India to Accounting Standards notified under the Companies (Indian Accounting Standards) Rules, 2015, as amended, for consolidation.

We have audited these conversion adjustments made by the Holding Company's Management. Our opinion on the Statement, in so far as it relates to the financial statements of such Associate is based on the audit report of Other Auditor and the conversion adjustments prepared by the management of the Holding Company and audited by us.

Our opinion is not modified in respect of the above matter.

3. The Statement includes results for the quarter ended March 31, 2023, being the balancing figures between the audited figures for the financial year ended March 31, 2023 and the unaudited year to date figures up to the third quarter ended December 31, 2022, were not subjected to review or audit by us. However,

the Management has exercised necessary care and due diligence to ensure that the financial result for that period is fairly stated.

Our opinion is not modified in respect of the above matter.

4. The Statement includes the results for the quarter ended March 31, 2024 being the balancing figure between the audited figures in respect of the full financial year and the published unaudited year to date figures up to the third quarter of the current financial year prepared in accordance with the recognition and measurement principles laid down in Indian Accounting Standard 34 "Interim Financial Reporting" which were subject to limited review by us.

Our opinion is not modified in respect of the above matter.

For MSKA & Associates

Chartered Accountants

ICAI Firm Registration No. 105047W

Naresh Anand Partner

Membership No.: 503662 UDIN: 24503662BKEJEY5878

Place: Chandigarh Date: May 29, 2024

Notes:  1. Audited Consolidated Statement of Assets and Liabilities (All amount in INR lakhs, unless otherwise stated)			AV
Particulars		As at March 31, 2024	As at March 31, 202
		(Audited)	(Audited)
Assets			
Property, plant and equipment		9,494.34	8,47
Right-of-use-assets		10,108.60	12,87
Capital work in progress	1	48.83	209
Investment property		3,184.62	
Other Intangible assets		190.95	267
Financial assets			
Investments (refer note 9)		1,009.36	1,048
Other financial assets		1,068.37	1,097
Deferred tax assets (net)		94.59	441
Other non current assests		32.80	95
	Total non-current assets	25,232.46	24,510
Current assets			
Inventories	1	43.39	49
Financial assets	1		
Trade receivables		16,164.32	12,313
Cash and cash equivalents		126,54	89
Other bank balances		751.07	149
Loans			157
Other financial assets		551.49	510
Current tax assets (net)		15.32	264
Other current assets		1,972.82	2,705
	Total current assets	19,624.95	16,240.
	TOTAL ASSETS	44,857.41	40,750.
quity and liabilities			
Equity			
quity share capital		1,370.67	1,177.
Other equity		18,626.15	7,799.
	Total equity	19,996.82	8,976.
iabilities			
on-current liabilities			
nancial Liabilities			
Borrowings		2,670.34	4,450,
Lease liabilities		10,614.17	13,158.
Other financial liabilities		55.28	43.
ovisions		128.85	90.
Tota	l non-current liabilitles	13,468.64	17,743.
rrent liabilities			
nancial Liabilities			
Borrowings		6,218.64	6,824.
Trade payables		/	-,
- dues of micro enterprises and small enterprises		26.84	29,
- dues of creditors other than micro and small enterprises		1,293.67	2,238.
ease liabilities		2,544.37	2,163.5
Other financial liabilities		818.78	1,162.
ner current liabilities		452.73	1,563.7
ovisions		36.92	48.2
	Total current liabilities	11,391.95	14,030.7
TATULE	QUITY AND LIABILITIES	44,857.41	40,750.7







AVG Logistics Limited
Registered office:- Office No. 28, DDA Market, Savita Yihar, Delhi-110092
Corporate of lice:- 102, First Floor, Above State Bank of India, Jhlkmil Metro Station Complex, Delhi-110095
Email: praveenpavglogistics.com, Wetaite: www.avglogistics.com, CIN No.: LS0200DL2010PLC198327



Audited Consolidated Statement of financial results for the quarter and year ended March 31, 2024

5, Na.	Particulars		Quarter ended		Year e	nded
		March 31, 2024	December 31, 2023	March 31, 2023	March 31, 2024	March 31, 2023
		(Audited) (Refer note 5)	(Unaudited)	(Unaudited) (Refer note 6)	(Audited)	(Audited)
	Income					
	Revenue from operations	13,694.65	12,477.27	11,287.07	47,988.86	42,710.87
B	Other income (refer note 9)	1,015.77	50.30	167.44	1,118.37	278.6
ı	Total Income (I+II)	14,710.42	12,527.57	11,454.51	49,107,23	42,989.51
f	Expenses					
	Operating expenses	10,042.95	8,919.37	7,368.93	34,013.30	29,406.4
	Employee benefits expense	457.60	423.61	386.84	1,706.90	1,658.2
	Finance costs	680.26	705.86	748.11	2,810.31	3,075.91
	Depreciation and amortisation expense	1,001.03	957.31	867.26	3,638.69	3,580.00
	Other expenses	1,069.06	870.19	886.34	3,894.98	4,150.86
	Total expenses (IV)	13,250.92	11,876.34	10,257.48	46,264.18	41,871.52
	Profit before exceptional items and fax (RHIV)	1,459,50	651.23	1,197.03	2,843.05	1,117.99
	Exceptional items (refer note 9)	1,394.28	-		1,394.28	
	Profit before tax (V-VI)	2,853.78	651.23	1,197.03	4,217.33	1,117.99
l)	Tax expense:				1	
	(1) Current tax	228.09	328.44	371.41	664.89	441.80
	(2) Deferred tax charge/(credit)	335.34	(113.54)	(91.37)	346.33	(110.48
	Total tax expense	563.43	214,90	280.05	1,011.22	331.32
	Profit for the period/year (VH-VIII)	2,290.35	436.33	916,98	3,226.11	786.67
	Share of (loss)/profit from associate (refer note 9)	(3.40)	44.07	190.33	(34.00)	47.86
	Share of (loss)/profit from enterprise	(0.03)	0.05	(0.17)	(0.03)	(0.17)
	Profit for the period/year	2,286.92	480.45	1,107.14	3,192,08	834.36
	Other comprehensive income	1			1	
	A. (i) Items that will not be reclassified to profit or loss		1	- I		
- 1	-Re-measurement gains/(loss) on defined benefit liability	1.31	(0,34)	1,44	0.30	(1.35)
	(ii) Income tax relating to items that will not be reclassified to profit	(0.33)	0.08	(0.36)	1	
- 1	or loss .			(0.30)	(80.08)	0.34
	Total comprehensive income for the period/year, net of tax	2,287.90	480.19	1,108.21	3,192.30	833.35
- 6	Paid up equity share capital (face value BNR 10 per share)	1,365.77	1,177.53	1,177.53	1,365.77	1,177.53
	Other equity				18,626.30	7,737.00
	Earnings per equity share [nominal value per share RR 10 (previous year (NR 10))*			-		
	Basic and diluted	19.10	4.08	9.40	26.66	7.07

Basic and diluted "not annualised except for year ended March 31, 2024 and March 31, 2023





2. Audited Consolidated Cash Flow Statement for the year ended March 31, 2024 (All amount in INR lakhs, unless otherwise stated)		AVG
Particulars	For the year ended March 31, 2024	For the year ended March 31, 2023
	(Audited)	(Audited)
A. Cash flow from operating activities		
Profit before tax	4,237.33	1,117.9
Adjustments for:		
Depreciation and amortisation expense	1,069.59	818.4
Interest income	(50.65)	(40.3
Profit on sale of property, plant and equipment	(51.23)	(9.7
Profit on sale of investment in associate	(1,394.28)	•
Profit due to fair valaution through profit and loss on investments	(702.65)	
Finance cost	1,314.91	1,462.8
Interest cost on lease liabilities	1,404.88	1,609.20
Interest cost on security deposit received	2.96	3.9
Rental income on unwinding of deferred income of security deposit received income on sub-lease	(4.08)	(4.70
Provision for employee advances	129.54	90.22 54.35
Unearned finance income on sublease of right of use asset	(86,30)	34.11
Provision for expected credit loss	76.88	279.66
Advances written-off	70.00	202.0
Liability written back	(169,60)	
Operating cash flows before working capital changes	5,777.38	5,583,82
Movements in working capital:	0,777,00	3,203,03
Changes in other non-current financial assets	51.46	43.52
Changes in other non-current assets	0.36	0.30
Changes in inventories	6.57	(36.51
Changes in trade receivables	(3,927.97)	(1,842.59
Changes in current financial assets (loans)	187.73	224.55
changes in other current financial assets	(41,40)	123.81
hanges in other current assets	773.03	(96.35
hanges in other financial liability (non-current)	11.41	(3.87)
hanges in provisions	27,22	17.56
hanges in current financial liability	(305.88)	202.03
hanges in other current liability	(1,111.06)	(45.53)
hanges in trade payables	(952.00)	(691.36)
ash generated from operations	496.85	3,479.38
ess: Income tax paid/(refund)	(399.94)	450.49
et cash flow from operating activities	96.91	3,929.87
. Cash flows from investing activities:		
dditions to property, plant & equipment, intangible assets, movement in capital work-in progress	-	
nd capital advances	(5,138.23)	(1,814.07)
oceeds from sale of property, plant and equipment	122.17	85.00
roceeds from sale of non-current investments	2,102.57	
terest income	35.24	40.38
ovestment)/proceeds from redemption of bank deposits > 3 months (net)	(623.22)	118.14
et cash used in investing activities	(3,496.37)	(1,570.55)
Cash flows from financing activities:		
mey received against share warrants and issue of equity shares (including securities premium)	7,872.69	*
vidend paid	(45.62)	
payment of borrowings	(2,081.48)	(6,639.85)
oceeds from barrowings	326.36	4,276.88
wement in short-term borrowings (net)	(605.40)	2,055.96
yment of lease liabilities	(713.12)	(706.43)
erest paid	(1,316.73)	(1,474.96)
t cash flow from/(used in) financing activities	3,436,70	(2,488.40)
t increase/(decrease) in cash and cash equivalents	37.24	(129.08)
sh and cash equivalents at beginning of period	89.30	218.38
osing cash and cash equivalents	126,54	89.30







Notes to the Consolidated Financial Results for the year ended March 31, 2024:

- 3 The above consolidated financial results of AVG Logistics Limited ('the Holding Company') and its subsidiaries (together referred to as 'the Group') along with its associate have been prepared in accordance with the recognition and measurement principles of the Indian Accounting Standards ('Ind AS') as notified under the Companies (Indian Accounting Standards) Rules, 2015 as amended by Companies (Indian Accounting Standard) Rules, 2016 prescribed under Section 133 of the Companies Act, 2013 ('the Act'), and other accounting principles generally accepted in India and is in compliance with the presentation and disclosure requirements of Regulation 33 of the SEBI (Listing Obligations and Disclosure Requirements) Regulations, 2015 (as amended) including relevant circulars issued by the SEBI from time to time.
- 4 The above consolidated results were reviewed by the Audit Committee and approved by the Board of Directors of the Holding Company in their meeting held on May 29, 2024. The above consolidated results for the year ended March 31, 2024 have been audited by the Statutory Auditors of the Holding Company. The unmodified report of the Statutory Auditors is being filed with the BSE Limited and National Stock Exchange of India Limited.
- 5 The Audited Consolidated Financial Results for the quarter ended March 31, 2024 are the balancing figures between audited figures in respect of the full financial year and the reviewed published year to date figures of the third quarter of the current financial year.
- Attention is drawn to the fact that the Statement includes results for the quarter ended March 31, 2023, being the balancing figures between the audited figures for the financial year ended March 31, 2023 and the unaudited year to date figures up to the third quarter ended December 31, 2022, which were not subject to review or audit. Attention is further drawn to the fact that March 2023 Quarter financials were first time adoption of INDAS with migration to main board and therefore quarterly results were also reported first time (erstwhile half yearly reporting under SME Platform). Revenue from operations for the nine months ended December 31, 2022 was erroneously understated by Rs. 1,915.91 lakhs and other revenue overstated by Rs. 150.65 lakhs leading to overstatement of revenue from operations in quarter ended March 31, 2023 by Rs. 1,915.91 lakhs, understatement of other revenue by Rs 150.65 lakhs and corresponding overstatement of profit before tax by Rs. 1,765.26 lakhs and profit after tax by Rs. 1,689.22 lakhs. Accordingly, the corresponding previous quarter ended March 31, 2023 has been rectified in these consolidated financial results. There has been no impact on the overall financial results for the year ended March 31, 2023.
- 7 The Group and its associate is primarily engaged in the business of logistics which constitutes a single business segment and accordingly disclosure requirements of Ind AS 108 'Operating Segments' are not required to be given. As defined in Ind AS 108, the Chief Operating Decision Maker (CODM), i.e. the Board of Directors of the Holding Company, evaluates the performance of the Group and allocates resources based on the analysis of the various performance indicators of the Group as a single unit.
- 8 During the current quarter, the Holding Company has invested into two new subsidiaries, namely, Galaxy Packers and Movers Private Limited (100% subsidiary) engaged in Movers and Packers Business and AVG Sunit Liquid Logistics Private Limited (51% subsidiary) operating in liquid transportation more of chemicals and oil.
- 9 During the current year, the Holding Company has sold its investment in one of its associate namely NDR AVG Business Park Private Limited on January 30, 2024 partially for cash consideration and partially against the allotment of units in NDR InvIT Trust.

The Holding Company received cash consideration of Rs. 2,102.57 lakhs against the sale of 69% of the total investment in NDR AVG Business Part Private Limited leading to profit of Rs. 1,394.28 lakhs during the Quarter-4 for the current financial year, which being exceptional in nature has been disclosed as a separate line item. Also, loss from associate upto the date of sale has been considered as a separate line item. Further, against the sale of 31% of the balance investment in the aforesaid associate, the Holding Company has been allotted with 994,928 units of NDR InviT Trust costing Rs. 305.22 lakhs which has been fair valued through statement of profit and loss as at March 31, 2024 and resulted in fair value gain of Rs. 702.65 lakhs.

10 Consolidated financials results include the following subsidiaries and associate entity:

Name of the entity	Relationship
Galaxy Packers and Movers Private Limited (w.e.f. August 31, 2023)	Subsidiary (100%)
AVG Sunil Liquid Logistics Private Limited (w.e.f. October 13, 2023)	Subsidiary (51%)
NDR AVG Business Park Private Limited (till January 30, 2024)	Associate (35%)
NDR AVG Logistics LLP	Associate (30%)

11 The Board of Directors and the Shareholders of the Holding Company, in their meetings held on July 15, 2023 and June 30, 2023 respectively, approved inter-alia issuance of 850,000 Share Warrants on preferential basis to Mr. Sanjay Gupta, Promoter and 625,000 Share Warrants on preferential basis to Non-promoters in accordance with Section 23, 42 and 62 of the Companies Act, 2013 read with Chapter V of SEBI (Issue of Capital and Disclosure Requirement) Regulations, 2018. Consequently, the Holding Company allotted 1,475,000 Warrants during the financial year 2023-24 to the aforesaid Investors against receipt of 25% of issued price of Rs. 222.60 per Warrant i.e. Rs. 55,65 per Warrant aggregating Rs. 820.84 lakhs. During the year, certain Non-promoter Warrant holder have exercised their options of converting 335,000 Warrants by submitting the necessary Warrant Exercise Application Form along with paying the balance consideration amount of Rs. 166.95 per Warrant (i.e. 75% of the issue price) aggregating Rs. 559,28 lakhs. Accordingly, the Holding Company has allotted 325,000 equity shares in the ratio of one Equity Share for each Warrant exercised, on February 27, 2024.

istics

Delhi

O

The total amount aggregating Rs. 1,380.12 lakhs has been utilised as follows:-Purchase of property, plant and equipment Rs. 70.46 lakhs Working capital utilisation to Rs. 1,300.65 lakhs; and

Sum

Other corporate purposes to Rs. 9.01 lakhs.





Notes to the Consolidated Financial Results for the year ended March 31, 2024:

stics

12 A) The Board of Directors and the Shareholders of the Holding Company, in their meetings held on February 14, 2024 and February 7, 2024 respectively, approved inter-alia issuance of 300,000 Share Warrants on preferential basis to Mrs. Asha Gupta, Promoter and 505,000 Share Warrants on preferential basis to Mrs. Asha Gupta, Promoter and 505,000 Share Warrants on preferential basis to Mrs. Asha Gupta, Promoter and 505,000 Share Warrants on preferential basis to Mrs. Asha Gupta, Promoter and 505,000 Share Warrants on preferential basis to Mrs. Asha Gupta, Promoter and 505,000 Share Warrants on preferential basis to Mrs. Asha Gupta, Promoter and 505,000 Share Warrants on preferential basis to Mrs. Asha Gupta, Promoter and 505,000 Share Warrants on preferential basis to Mrs. Asha Gupta, Promoter and 505,000 Share Warrants on preferential basis to Mrs. Asha Gupta, Promoter and 505,000 Share Warrants on preferential basis to Mrs. Asha Gupta, Promoter and 505,000 Share Warrants on preferential basis to Mrs. Asha Gupta, Promoter and 505,000 Share Warrants on preferential basis to Mrs. Asha Gupta, Promoter and 505,000 Share Warrants on preferential basis to Mrs. Asha Gupta, Promoter and 505,000 Share Warrants on preferential basis to Mrs. Asha Gupta, Promoter and 505,000 Share Warrants on preferential basis to Mrs. Asha Gupta, Promoter and 505,000 Share Warrants on preferential basis to Mrs. Asha Gupta, Promoter and 505,000 Share Warrants on preferential basis to Mrs. Asha Gupta, Promoter and 505,000 Share Warrants on preferential basis to Mrs. Asha Gupta, Promoter and 505,000 Share Warrants on preferential basis to Mrs. Asha Gupta, Promoter and 505,000 Share Warrants on preferential basis to Mrs. Asha Gupta, Promoter and 505,000 Share Warrants on preferential basis to Mrs. Asha Gupta, Promoter and 505,000 Share Warrants on preferential basis to Mrs. Asha Gupta, Promoter and 505,000 Share Warrants on preferential basis to Mrs. Asha Gupta, Promoter and 505,000 Share Warrants on preferential basis to Mrs. Asha Gupta, Pr

B) During the year ended March 31, 2024, the Holding Company received an amount of Rs. 5,741.04 lakhs on account of preferential issue of 1,547,449 equity shares of Rs. 10 each issued at Rs. 371 each (including security premium of Rs. 361).

The combined proceeds has been utilised as follows:-

Purchase of property, plant and equipment and investment property amounting to Rs. 3496.34 lakhs;

Working capital Utilisation to Rs. 2897.78 Lakhs; and

Other Corporate Purposes to Rs.93.56 laids

For and on behalf of the Board of Directors of

AVG Logistics Limited

Sanjay Gupta Managing Director DIN: 00527801

Date: May 29, 2024 Place: New Delhi ASSOC AS

#### Floor 5, Plot 55 Industrial & Business Park, Phase 1 Chandigarh 160002, INDIA

# MSKA & Associates Chartered Accountants

Independent Auditor's Report on Standalone Audited Annual Financial Results of the AVG Logistics Limited pursuant to the Regulation 33 of the SEBI (Listing Obligations and Disclosure Requirements) Regulations 2015, as amended.

To the Board of Directors of AVG Logistics Limited Report on the Audit of Standalone Financial Results

#### Opinion

We have audited the accompanying statement of standalone annual financial results of AVG Logistics Limited (hereinafter referred to as the "Company") for the year ended March 31, 2024 (the "Statement"), attached herewith, being submitted by the Company pursuant to the requirement of Regulation 33 of the SEBI (Listing Obligations and Disclosure Requirements) Regulations, 2015, as amended ("Listing Regulations").

In our opinion and to the best of our information and according to the explanations given to us, the aforesaid Statement:

- (i) is presented in accordance with the requirements of the Listing Regulations in this regard; and
- (ii) gives a true and fair view, in conformity with the recognition and measurement principles laid down in the applicable accounting standards prescribed under Section 133 of the Companies Act, 2013 (the "Act"), read with Companies (Indian Accounting Standards) Rules, 2015, as amended, and other accounting principles generally accepted in India, of the net profit including comprehensive income and other financial information of the Company for the year ended March 31, 2024.

#### **Basis for Opinion**

We conducted our audit in accordance with the Standards on Auditing ('SAs') specified under section 143(10) of the Act. Our responsibilities under those SAs are further described in the Auditor's Responsibilities for the Audit of the Standalone financial results section of our report. We are independent of the Company in accordance with the Code of Ethics issued by the Institute of Chartered Accountants of India together with the ethical requirements that are relevant to our audit of the standalone financial statements under the provisions of the Act and the Rules thereunder, and we have fulfilled our other ethical responsibilities in accordance with these requirements and the Code of Ethics.

We believe that the audit evidence obtained by us is sufficient and appropriate to provide a basis for our opinion.

#### Management and Board of Directors' Responsibilities for the Standalone Financial Results

This Statement, which is the responsibility of the Company's Management and approved by the Board of Directors, has been prepared on the basis of the standalone annual financial statements. The Company's Board of Directors are responsible for the preparation and presentation of this Statement that gives a true and fair view of the net profit, other comprehensive income and other financial information in accordance with the recognition and measurement principles laid down in accordance with the Indian Accounting Standards prescribed under Section 133 of the Act read with Companies (Indian Accounting Standards) Rules, 2015, as amended, issued thereunder and other accounting principles generally accepted in India and is in compliance with the Listing Regulations. This responsibility also includes maintenance of adequate accounting records in accordance with the provisions of the Act for safeguarding of the assets of the Company and for preventing and detecting frauds and other irregularities; selection and application of appropriate accounting policies; making judgments and estimates that are reasonable and prudent; and the design, implementation and maintenance of adequate internal financial controls, that were operating effectively for ensuring accuracy and completeness of the accounting records, relevant to the preparation and presentation of the Statement that give a true and fair view and are free from material misstatement, whether due to fraud or error.



In preparing the Statement, the Board of Directors of the Company are responsible for assessing the ability of the Company to continue as a going concern, disclosing, as applicable, matters related to going concern and using the going concern basis of accounting unless the Board of Directors either intends to liquidate the Company or to cease operations, or has no realistic alternative but to do so.

The Board of Directors are responsible for overseeing the financial reporting process of the Company.

#### Auditor's Responsibilities for the Audit of the Standalone Financial Results

Our objectives are to obtain reasonable assurance about whether the Statement as a whole is free from material misstatement, whether due to fraud or error, and to issue an auditor's report that includes our opinion. Reasonable assurance is a high level of assurance, but is not a guarantee that an audit conducted in accordance with SAs will always detect a material misstatement when it exists. Misstatements can arise from fraud or error and are considered material if, individually or in the aggregate, they could reasonably be expected to influence the economic decisions of users taken on the basis of these Statement.

As part of an audit in accordance with SAs, we exercise professional judgment and maintain professional skepticism throughout the audit. We also:

- Identify and assess the risks of material misstatement of the Statement, whether due to fraud or error, design and perform audit procedures responsive to those risks, and obtain audit evidence that is sufficient and appropriate to provide a basis for our opinion. The risk of not detecting a material misstatement resulting from fraud is higher than for one resulting from error, as fraud may involve collusion, forgery, intentional omissions, misrepresentations, or the override of internal control.
- Obtain an understanding of internal control relevant to the audit in order to design audit procedures that are appropriate in the circumstances. Under Section 143(3) (i) of the Act, we are also responsible for expressing our opinion on whether the Company has adequate internal financial controls with reference to standalone financial statements in place and the operating effectiveness of such controls.
- Evaluate the appropriateness of accounting policies used and the reasonableness of accounting estimates and related disclosures made by the Board of Directors.
- Conclude on the appropriateness of the Board of Directors use of the going concern basis of accounting
  and, based on the audit evidence obtained, whether a material uncertainty exists related to events or
  conditions that may cast significant doubt on the ability of the Company to continue as a going concern.
  If we conclude that a material uncertainty exists, we are required to draw attention in our auditor's
  report to the related disclosures in the Statement or, if such disclosures are inadequate, to modify our
  opinion. Our conclusions are based on the audit evidence obtained up to the date of our auditor's report.
  However, future events or conditions may cause the Company to cease to continue as a going concern.
- Evaluate the overall presentation, structure and content of the Statement, including the disclosures, and whether the Statement represent the underlying transactions and events in a manner that achieves fair presentation.

We communicate with those charged with governance of the Company of which we are the independent auditors regarding, among other matters, the planned scope and timing of the audit and significant audit findings, including any significant deficiencies in internal control that we identify during our audit.

We also provide those charged with governance with a statement that we have complied with relevant ethical requirements regarding independence, and to communicate with them all relationships and other matters that may reasonably be thought to bear on our independence, and where applicable, related safeguards.



### Other Matters

- 1) The Statement includes results for the quarter ended March 31, 2023, being the balancing figures between the audited figures for the financial year ended March 31, 2023 and the unaudited year to date figures up to the third quarter ended December 31, 2022, were not subjected to review or audit by us. However, the Management has exercised necessary care and due diligence to ensure that the financial results for that period is fairly stated.
- 2) The Statement includes the results for the quarter ended March 31, 2024 being the balancing figure between the audited figures in respect of the full financial year and the published unaudited year to date figures up to the third quarter of the current financial year prepared in accordance with the recognition and measurement principles laid down in Indian Accounting Standard 34 "Interim Financial Reporting" which were subject to limited review by us.

Our opinion is not modified in respect of the above matters.

For MSKA & Associates

**Chartered Accountants** 

ICAI Firm Registration No. 105047W

Naresh Anand Partner

Membership No. 503662 UDIN: 24503662BKEJEZ9890

Place: Chandigarh Date: May 29, 2024



Audited Standalone Statement of Assets and Liabilities (All amount in INR lakhs, unless otherwise stated)			1061571
Particulars	1	As at	As at
		March 31, 2024	March 31, 2023
Assets		(Audited)	(Audited)
Property, plant and equipment		9,420.26	6,471
Right-of-use-assets		10,108.60	12,877
Capital work in progress		48.83	2.09
Investment property		3,184.62	20,
Other Intangible assets		190.95	267
Financial assets			
Investments (refer note 9)	1	1,019.46	986
Other financial assets		1,068.20	1,097
Deferred tax assets (net)		96.78	441
Other non current assests	L	32.80	95
	Total non-current assets	25,170.50	24,448.
Current assets			
Inventories		42.40	49.
Financial assets			
Trade receivables		16,159.52	12,313
Cash and cash equivalents		124.44	89
Other bank balances		751.07	149
Loans	1	99.14	157.
Other financial assets	1	551.49	510.
Current tax assets (net)	1	15.03	264.
Other current assets	Total current assets	1,956.58 19,699.67	2,705.
	Total Current assets	13,037.81	16,240.
	TOTAL ASSETS	44,870.17	40,688.
quity and liabilities			
quity			
quity share capital		1,365.77	1,177.
ther equity		18,643.49	7,737.
	Total equity	20,009.26	8,914.
iabilities			
on-current liabilities	1		
inancial Liabilities	1		
Barrowings	1	2,670.34	4,450.
Lease liabilities		10,614.17	13,158.
Other financial liabilities		55.28	43.4
rovisions		128.85	90.2
	Total non-current liabilities	13,468.64	17,743.2
urrent liabilities			
nancial Liabilities			
Borrowings		6,218.64	6,824.0
Trade payables			
- dues of micro enterprises and small enterprises		26.84	29.7
- dues of creditors other than micro and small enterprises		1,292.57	2,238.8
Lease liabilities		2,544.37	2,163.5
Other financial liabilities		820.92	1,162.5
her current liabilities		452.01	1,563.7
pylsions	T-4-1	36.92	48.2
	Total current liabilities	11,392.27	14,030.7
	TOTAL EQUITY AND LIABILITIES	44,870.17	40,688.5

Notes:





AVG Logistics Limited

Registered office:- Office no. 25, DDA market, Savita Vihar, Delhi-110092
Corporate office:- 102, First Floor, Above State Bank of India, Jhilmil Metro Station Complex, Delhi-110095
Email: praveen@nvglogistics.com, Website: www.avglogistics.com, ClN No.: L60200DL2010PLC198327

Audited Standalone Statement of financial results for the quarter and year ended March 31, 2024

(All amount in INR lakhs, unless otherwise stated)

S.No. Particulars

			-	Derui		
6.68	27.34	7.79	3.80	3/2	"not annualised except for year ended March 31, 2024 and March 31, 2013.	
			12		Basic and diluted (refer note 7)	
7,737.00	18,643.49		~	(allo	Earnings per equity share [nominal value of INR 10 each (previous	XII
1,177,53	1,365.77	1,177.53	1,177.53	1,365.77	Paid up equity share capital (face value INR 10 per share)  Other equity	¥×
0.34 785.66	(0.08) 3,272.61	(0.36) 918,06	147.68	Z,325.99	Total Comprehensive Income for the period/year, net of tax	
(1.35)	0.30	14.	(0.34)	) _1 	(I) Items that will not be reclassified to profit or loss -Re-measurement gains/(loss) on defined benefit (lability (ii) Income tax relating to items that will not be reclassified to profit or loss	
786.67	3,272,39	916.98	447.94	2,325.01	Other Comprehensive income	
441.80 (110.48) 331.32	664.89 344.14 1,009.03	371.41 (91.37) 280.05	328.44 (113.92) 214.52	228.09 333.54 561.63	(2) Deferred tax charge/(credit) Total tax expense	₹
1,117.99	4,281,42	1,177,03		,	Tax expense:	¥
	i ji Talaba a i		557 25	2.886.64	Profit before tax (V-VI)	IIV
2 0 2 0 2	1 423 24		1	1,423.21	Exceptional items (refer note 9)	<u> </u>
1 447 00	2,858.21	1,197.03	662.46	1,463.43	Profit before exceptional items and tax (III-IV)	<
41,871.52	46,236.36	10,257.48	94.089.11			:
4,150,86	3,885.23	886.34	863.49	SE PEE EF	Total expenses (IV)	
3,580,00	3,833.97	867.26	955.74	1 066 03	Other expenses	
3 075 98	2,810,31	748,11	705.86	680.26	Depreciation and amortisation expense	
74 627 L	1,697.06	386.84	417.42	448.95	Finance costs	
50 AR2 JA	34.514.80	7,368.93	8,918.45	10,041.21	Operating expense Employee benefits expense	
42,989.51	/c*b&n*&	10,14,160			Expenses	₹
49.877	40.004 52	44 454 64	12,523,42	14,697.76	The state of the s	
42,710.82	47,976.20	11,287.07	12,473.12 50,30	13,681.99	Revenue from operations Other facome (refer note 9) Total income (1+1)	E
(Audited)	(Audited)	(Refer note 6)	(Unaudited)	(Refer note 5)	Income	
March 31, 2023	March 31, 2024	March 31, 2023	CTAT (1 C Lacking	(Audited)		
nded	Year ended	PA 11111	Dacaminar 24 7072	March 31, 2024		
			Dunrier ended			



2. Audited Standalone Cash Flow Statement for the year ended March 31, 2024 (All amount in INR lakhs, unless otherwise stated)		AVG.
Particulars	For the year ended March 31, 2024	For the year ended March 31, 2023 (Audited)
A. Cash flow from operating activities	(Audited)	(Audited)
Profit before tax	4,281.41	1,117.99
Adjustments for:		
Depreciation and amortisation expense	1,064.87	818.45
Interest income	(50.65)	(40.38
Profit on sale of property, plant and equipment	(51.23)	(9.74
Profit on sale of investment in associate	(1,423.21)	360
Profit due to fair valaution through profit and loss on investments	(702.65)	4 440 00
Finance cost	1,314.91	1,462.82 1,609.26
Interest cost on lease liabilities	1,404.88	3,90
Interest cost on security deposit received  Rental income on unwinding of deferred income of security deposit received	(4.08)	(4.76
Income on sub-lease	129.54	90.22
Provision for employee advances	0.08	54,39
Unearned finance income on sublease of right of use asset	(86.30)	
Provision for expected credit loss	76,88	279,66
Advances written-off		202.01
Liability written back	(169.60)	
Operating profit before working capital changes	5,787.81	5,583.82
Movements in working capital:		
Changes in other non-current financial assets	51.63	43.52
Changes in other non-current assets	0.36	0.30
Changes in Inventories	7.57	(36.51)
Changes in trade receivables	(3,923.18)	(1,842.59)
Changes In current financial assets (loans)	187.73	224.55
Changes in other current financial assets	(41.40)	123.81
Changes in other current assets	789.28 11.41	(96.35) (3.87)
Changes in other financial liability (non-current)	27.22	17.56
Changes in provisions Changes in current financial liability	(303.74)	202.03
Changes in other current liability	(1,111.78)	(45.53)
Changes in trade payables	(953.10)	(691.36)
Cash generated from operations	529.81	3,479.38
.ess: Income tax paid/(refund)	(399.65)	450.49
let cash flow from operating activities	130.16	3,929.87
3. Cash flow from investing activities		
dditions to property, plant & equipment, intangible assets, movement in capital work-in progress and apital advances	(5,059.43)	(1,814.07)
roceeds from sale of property, plant and equipment	122.17	85.00
roceeds from sale of non-current investments	2,102.57	-
westment in subsidiary	(5.00)	•
oan given to subsidiary	(99.14)	
sterest income	35.24	40.38
nvestment)/proceeds from redemption of bank deposits > 3 months (net)	(623.22)	118.14
let cash used in investing activities	(3,526.81)	(1,570.55)
. Cash flow from financing activities		
oney received against share warrants and issue of equity shares (including securities premium)	7,867.79	.
lvidend paid	(45.62)	
epayment of borrowings	(2,081.50)	(6,639.85)
roceeds from borrowings	326.36	4,276.88
overnent in short-term borrowings (net)	(605.40)	2,055.96
ayment of lease liabilities	(713.12)	(706, 43)
terest paid	(1,316.73)	(1,474.96)
et cash flow from/(used in) financing activities	3,431.78	(2,488.39)
et increase/(decrease) in cash and cash equivalents	35.13	(129.07)
ish and cash equivalents at the beginning of the period	89.31	218.38
osing cash and cash equivalents	124.44	89.31







Notes to the Standalone Financial Results for the year ended March 31, 2024:

- 3 The above standalone financial results of AVG Logistics Limited ('the Company') have been prepared in accordance with the recognition and measurement principles of the Indian Accounting Standards ('Ind AS') as notified under the Companies (Indian Accounting Standards) Rules, 2015 as amended by Companies (Indian Accounting Standard) Rules, 2016 prescribed under Section 133 of the Companies Act, 2013 (the Act'), and other accounting principles generally accepted in India and is in compliance with the presentation and disclosure requirements of Regulation 33 of the SEBI (Listing Obligations and Disclosure Requirements) Regulations, 2015 (as amended) including relevant circulars issued by the SEBI from time to time.
- 4 The above standalone results were reviewed by the Audit Committee and approved by the Board of Directors in their meeting held on May 29, 2024. The above standalone results for the year ended March 31, 2024 have been audited by the Statutory Auditors of the Company. The unmodified report of the Statutory Auditors is being filed with the BSE Limited and National Stock Exchange of India Limited.
- 5 The Audited Standalone Financial Results for the quarter ended March 31, 2024 are the balancing figures between audited figures in respect of the full financial year and the reviewed published year to date figures of the third quarter of the current financial year.
- Attention is drawn to the fact that the Statement includes results for the quarter ended March 31, 2023, being the balancing figures between the audited figures for the financial year ended March 31, 2023 and the unaudited year to date figures up to the third quarter ended December 31, 2022, which were not subject to review or audit. Attention is further drawn to the fact that March 2023 Quarter financials were first time adoption of IndAS with migration to main board and therefore quarterly results were also reported first time (erstwhile half yearly reporting under SME Platform). Revenue from operations for the nine months ended December 31, 2022 was erroneously understated by Rs. 1,915.91 lakhs and other revenue overstated by Rs. 150.65 lakhs leading to overstatement of revenue from operations in quarter ended March 31, 2023 by Rs. 1,915.91 lakhs understatement of other revenue by Rs 150.65 lakhs and corresponding overstatement of profit before tax by Rs. 1,765.26 lakhs and profit after tax by Rs. 1,689.22 lakhs. Accordingly, the corresponding previous quarter ended March 31, 2023 has been rectified in these standalone financial results. There has been no impact on the overall financial results for the year ended March 31, 2023.
- The Company is primarily engaged in the business of logistics which constitutes a single business segment and accordingly disclosure requirements of Ind AS 108 'Operating Segments' are not required to be given. As defined in Ind AS 108, the Chief Operating Decision Maker (CODM), i.e. the Board of Directors, evaluates the performance of the Company and allocates resources based on the analysis of the various performance indicators of the Company as a single unit.
- 8 During the current quarter, the Company has invested into two new subsidiaries, namely, Galaxy Packers and Movers Private Limited (100%) subsidiary) engaged in Movers and Packers Business and AVG Sunil Liquid Logistics Private Limited (51% subsidiary) operating in liquid transportation more of chemicals and oil.
- 9 During the current year, the Company has sold its investment in one of its associate namely NDR AVG Business Park Private Limited on January 21, 2024 partially for cash consideration and partially against the allotment of units in NDR InvIT Trust,

The Company received cash consideration of Rs. 2,102.57 lakhs against the sale of 69% of the total investment in NDR AVG Business Part Private Limited leading to profit of Rs. 1,423.21 lakhs during the Quarter-4 for the current financial year, which being exceptional in nature has been disclosed as a separate line item. Also, against the sale of 31% of the balance investment in the aforesaid associate, the Company has been allotted with 994,928 units of NDR InvIT Trust costing Rs. 305.22 lakhs which has been fair valued through statement of profit and loss as at March 31, 2024 and resulted in fair value gain of Rs. 702.65 lakhs.

10 The Board of Directors and the Shareholders, in their meetings held on July 15, 2023 and June 30, 2023 respectively, approved inter-alia issuance of 850,000 Share Warrants on preferential basis to Mr. Sanjay Gupta, Promoter and 625,000 Share Warrants on preferential basis to Non-promoters in accordance with Section 23, 42 and 62 of the Companies Act, 2013 read with Chapter V of SEBI (Issue of Capital and Disclosure Requirement) Regulations, 2018. Consequently, the Company allotted 1,475,000 Warrants during the financial year 2023-24 to the aforesaid Investors against receipt of 25% of issued price of Rs. 222.60 per Warrant i.e. Rs. 55.65 per Warrant aggregating Rs. 820.84 lakhs. During the year, certain Non-promoter Warrant holder have exercised their options of converting 335,000 Warrants by submitting the necessary Warrant Exercise Application Form along with paying the balance consideration amount of Rs. 166.95 per Warrant (i.e. 75% of the issue price) aggregating Rs. 559.28 lakhs. Accordingly, the Company has allotted 325,000 equity shares in the ratio of one Equity Share for each Warrant exercised, on February 27, 2024.

The total amount aggregating Rs. 1,380.12 lakhs has been utilised as follows:-Purchase of property, plant and equipment Rs. 70.46 lakhs Working capital utilisation to Rs. 1,300.65 lakhs; and stice

& Sum

Other corporate purposes to Rs. 9.01 lakhs.





Notes to the Standalone Financial Results for the year ended March 31, 2024:

11 A) The Board of Directors and the Shareholders, in their meetings held on February 14, 2024 and February 7, 2024 respectively, approved inter-alia issuance of 300,000 Share Warrants on preferential basis to Mrs. Asha Gupta, Promoter and 505,000 Share Warrants on preferential basis to Non-promoters in accordance with Section 23, 42 and 62 of the Companies Act, 2013 read with Chapter V of SEBI (Issue of Capital and Disclosure Requirement) Regulations, 2018. Consequently, the Company allotted 805,000 Warrants during the financial year 2023-24 to the aforesaid Investors against receipt of 25% of issued price of Rs. 371 per Warrant i.e. Rs. 92.75 per Warrant aggregating Rs. 746.64 lakhs. None of the Warrant holder have exercised their options of converting the Warrants.

B) During the year ended March 31, 2024, the Company received an amount of Rs. 5,741.04 lakhs on account of preferential issue of 1,547,449 equity shares of Rs. 10 each issued at Rs. 371 each (including security premium of Rs. 361).

The combined proceeds from A) and B) above has been utilised as follows:-Purchase of property, plant and equipment and investment property amounting to Rs. 3,496.34 lakhs; Working capital utilisation to Rs. 2,897.78 Lakhs; and Other corporate purposes to Rs. 93.56 lakhs

For and on behalf of the Board of Directors of

**AVG Logistics Limited** 

Sanjay Gupta Managing Director

DIN: 00527801

Date: May 29, 2024 Place: New Delhi Chandy



Dated: 29.05.2024

To. Department of Corporate Services, **BSE** Limited Phiroze Jeejeebhoy Towers, Dalal Street, Mumbai - 400 001

To, Listing Department, National Stock Exchange of India Limited C-1, G-Block, Bandra-Kurla Complex Bandra, (E), Mumbai – 400 051

BSE Scrip Code: 543910; NSE: AVG

Subject: Regulation 33 (3) (d) of the SEBI (Listing Obligations & Disclosure Requirements) Regulations, 2015 read with Para 4.1 of the Circular No. CIR/ CFD/CMD/56/2016 dated 27th May. 2016

Reference: Declaration with respect to unmodified opinion in the Auditors Report on the Annual Financial Statements/ Results for the Financial Year ended 31st March, 2024

Dear Sir/Madam,

In terms of Regulation 33 (3) (d) of the SEBI (Listing Obligations & Disclosure Requirements) Regulations, 2015, we hereby declare that the Statutory Auditors of the Company M/s M S K A & Associates, Chartered Accountants has issued the Auditor's Report with unmodified opinion on the Audited Standalone and Consolidated Financial Results of the Company for the Financial Year ended on 31<sup>st</sup> March, 2024.

The aforesaid information will also be hosted on the website of the Company at www.avglogistics.com.

This is for your information and further dissemination.

Delli

Thanking you,

Yours faithfully,

For AVG Logistics Limited

Sanjay Gupta **Managing Director** 

DIN: 00527801

AVG LOGISTICS LIMITED

CIN No.: L60200DL2010PLC198327 E-mail: info@avglogistics.com Website: avglogistics.com

Delhi-110095 Ph.: 8527291062

+91-11-22124356

Corporate Office: 102, 1st Floor,

Jhilmil Metro Station Complex,



### Certification by Chief Executive Officer and Chief Financial Officer pursuant to Regulation 33(2)(a) of SEBI (Listing Obligations and Disclosure Requirements) Regulations, 2015

To,

Listing Department,

NSE Symbol: AVG

National Stock Exchange of India Limited

C-1, G-Block, Bandra-Kurla Complex

Bandra, (E), Mumbai - 400 051

To,
Department of Corporate Services,
BSE Limited
Phiroze Jeejeebhoy Towers, Dalal Street,
Mumbai – 400 001
BSE Scrip Code: 543910

To, The Board Members, AVG Logistics Limited 25 DDA Market Savita Vihar Delhi-110092

Dear Sir/Madam,

We hereby certify that the financial results do not contain any false or misleading statement or figures and do not omit any material fact which may make the statements or figures contained therein misleading.

FOR AVG Logistics Limited

Sanjay Gupta

Managing Director & CEO

DIN: 00527801

Dated: 29.05.2024 Place: Delhi Himanshu Sharma Chief Financial Officer

+91-11-22124356



### Certification by Chief Executive Officer and Chief Financial Officer pursuant to Regulation 17(8) of SEBI (Listing Obligations and Disclosure Requirements) Regulations, 2015

To,
Department of Corporate Services,
BSE Limited
Phiroze Jeejeebhoy Towers, Dalal Street,
Mumbai – 400 001
BSE Scrip Code: 543910

To,
The Members
AVG Logistics Limited
25 DDA Market Savita Vihar
Delhi-110092

To,
Listing Department,
National Stock Exchange of India Limited
C-1, G-Block, Bandra-Kurla Complex
Bandra, (E), Mumbai – 400 051
NSE Symbol: AVG

- (a) We have reviewed the Financial Statements and the Cash Flow Statement for the financial year ended on March 31, 2024 and that to the best of our knowledge and belief:
- i. these statements do not contain any materially untrue statement or omit any material fact or contain statements that might be misleading;
- ii. these statements together present a true and fair view of the Company's affairs and are in compliance with existing Accounting Standards, applicable laws and regulations.
- (b) There are, to the best of our knowledge and belief, no transactions entered into by the Company during the year which are fraudulent, illegal or violative of the Company's code of conduct.
- (c) We accept responsibility for establishing and maintaining internal controls for financial reporting and that we have evaluated the effectiveness of internal control systems of the Company pertaining to financial reporting and we have disclosed to the Auditors and the Audit Committee, deficiencies in the design or operation of such internal controls, if any, of which we are aware and the steps we have taken or propose to take to rectify these deficiencies.
- (d) We have indicated to the Auditors and the Audit Committee that there are no:
- i. Significant changes in internal control over financial reporting during the year;

ii. Significant changes in accounting policies during the year and the same have been disclosed in the notes to the financial statements; and

( D) Sunn

AVG LOGISTICS LIMITED

CIN No.: L60200DL2010PLC198327 E-mail: info@avglogistics.com Website: avglogistics.com Corporate Office: 102, 1st Floor, Jhilmil Metro Station Complex, Delhi-110095 Ph.: 8527291062

+91-11-22124356

Regd. Office: 25, DDA Market, Savita Vihar, Delhi-110092 Ph.: 8527494071 iii. Instances of significant fraud of which we have become aware and the involvement therein of the management or an employee having a significant role in the Company's internal control system over financial reporting.

Delhi

### FOR AVG Logistics Limited

Sanjay Gupta

**Managing Director & CEO** 

DIN: 00527801

Dated: 29.05.2024

Place: Delhi

Himanshu Sharma Chief Financial Officer



### AVG LOGISTICS LIMITED ——»

Sustainable, Reliable, Integrated logistics for India's top businesses











### **Our Vision**

We aim to be part of India's success story by being the most reliable and sustainable logistics partners to India's top businesses

### AVG Logistics is a leading multi-modal transport company with strong growth across profitable segments



### **Company Overview**

Established in 2010, AVG logistics has evolved into a dynamic force, becoming a trusted and leading multi-modal logistics solutions provider in India. The journey of AVG logistics is marked by rapid growth, fueled by a dedicated team of logistics experts and a technologically advanced fleet to deliver customized full-stack solutions across transportation, warehousing, distribution, supply chain management, and 3PL services. AVG Logistics aims to deliver excellence with every mile through a relentless focus on customer centricity, and a dedication to staying at the forefront of industry technology.

### **Key Facts**







**19,000+** pin codes covered



1,000+Customers



3000+ partner vehicles





**700+** Owned Vehicles



60+ Branch Network



8+ Rail Routes



Carrying Capacity: 1 to 40 Tons

### **Financials**



Revenue ₹ 480 Cr





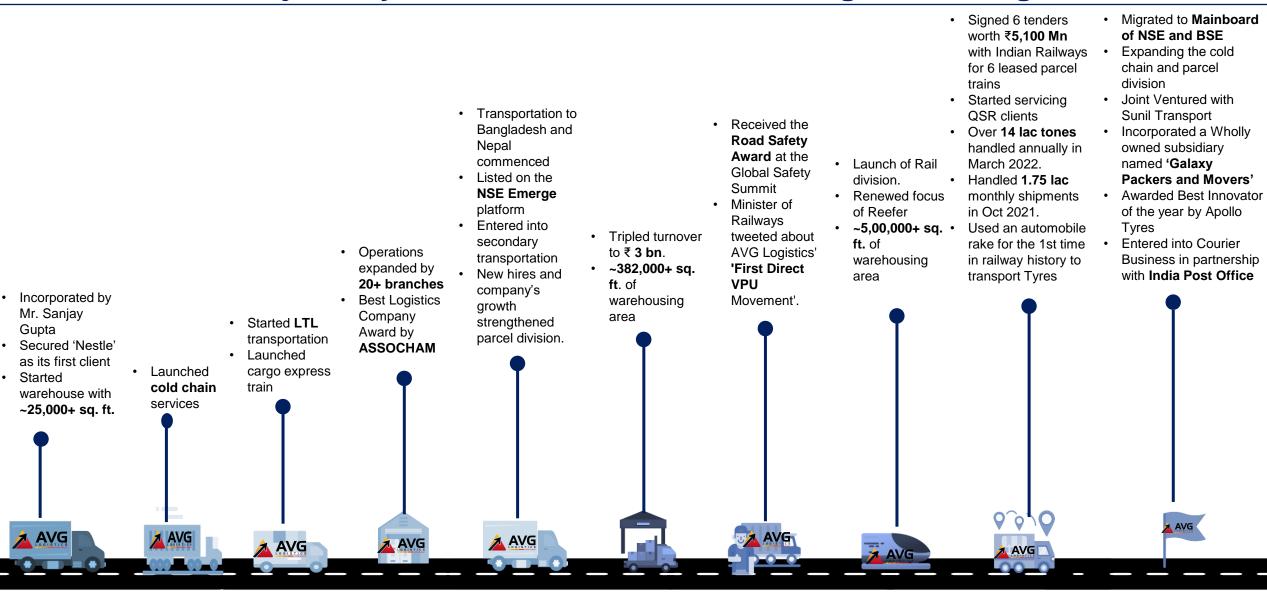


### **Mission**

- To Build strategic partnerships with customers to enable them to achieve their supply chain goals.
- To Offer an integrated Multimodal network of Logistics solutions across varied industries.

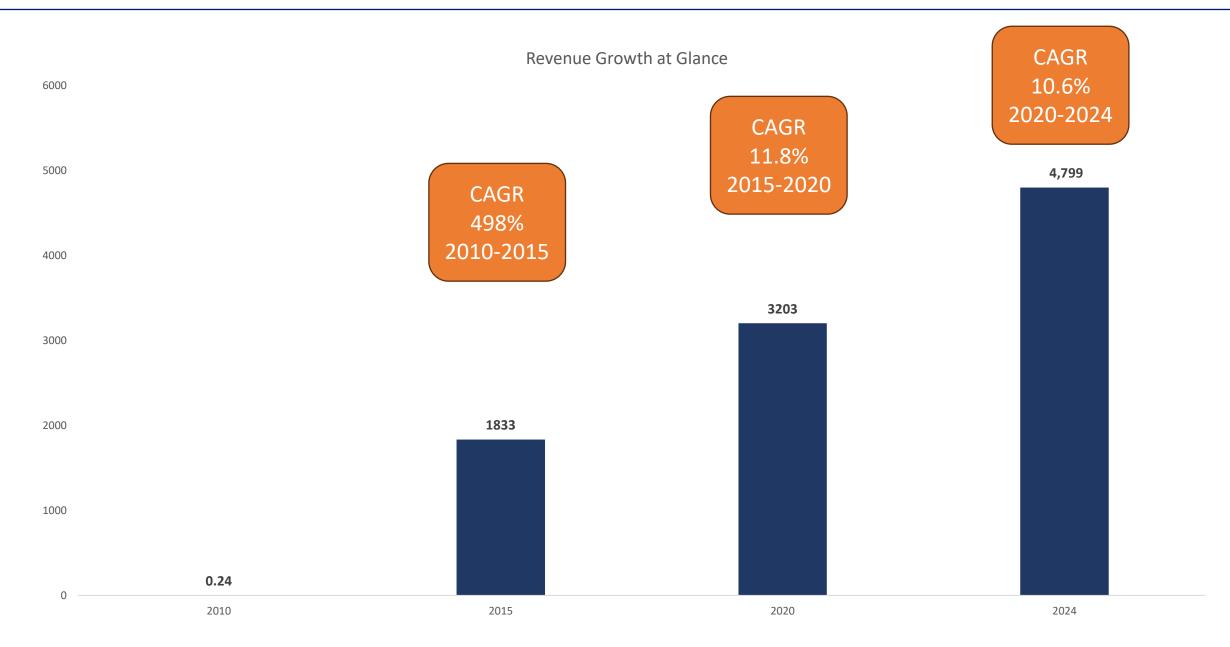
### Our evolution is a journey of transformation from strength to strength





### **Revenue Growth at Glance**





# AVG logistics is led by a strong and capable management, with acclaimed directors from marquee firms



### **Board of Directors**



Asha Gupta,
Whole time Director



Ankit Jain, Non- Executive Director

>VERUS DSK Legal > HBS



Apoorva Chamaria, Non- Executive Director



Sanjay Gupta, MD & CEO



Susheel Kumar Tyagi, Independent Director



Shyam Sunder Soni, Independent Director



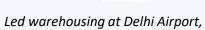
Pawan Kant, Independent Director





Led litigation for CCI, TRAI, RERA

Top 100 digital marketers in India



and Navi Mumbai in CWC

30+ years in logistics

Ex-MD, CRWC; GM, CWC

### Management Team



Sanjay Gupta, MD & CEO

Veteran logistics leader with 35+ years of extensive experience in logistics industry with rich experience in multi modal logistics management. His strong strategic thinking, customer servicing approach & interpersonal skills has helped AVG to achieve significant growth & various milestone in short span of 13 Years.



Vinayak Gupta, VP Strategy

Mr. Vinayak joined AVG Business in September 2016 and has played a pivotal role in enhancing fleet operations, implementing new technology, driving cost reduction initiatives, and diligently monitoring progress. Mr. Vinayak holds a BSc in Mathematics from Delhi University and MSc in Management from the City University London.



Himanshu Sharma, CFO

Mr. Sharma is a seasoned Finance & Business professional with 17 Years of Experience in Finance/ Treasury/ Audits/ FP&A / Business Analysis/ Commercials. Mr. Sharma spent 11+ Years time with Samvardhana Motherson Group and holds a Chartered Accountant certification with a B.Com degree.



Rajiv Agarwal, Director Sales

30+ Years of extensive experience in Road Transport and Logistics industry. Mr. Agarwal founded Trimurti Cargo Movers Pvt. Limited (2007~2021) & brings entrepreneurship experience to the Management team of AVG Logistics. With decades of logistics experience



A S Manojkumar Business Head

26+ Years of extensive experience focused on achieving exceptional results in highly competitive environment. An expert in multi tasking with strong team building skills. Very flexible and adaptive to the change management. Previously worked with Sodexo, JLL PAM, Writer Business Services, Adroit FMS, Voltas, Maclellan



### Government Recognized Awards



Assocham Excellence Award



Environment Health Safety Awards



Environment Health Safety Awards



DELHI GOODS TRAISPORT ASSOCIATION (Regid.

Organ Joseph The Sourcey and CO and 1980)

Praint Leaf or The Sourcey and CO and 1980

Praint Leaf or The Source About The America Chair-Index

This is to certify that Mr. A VC Longities Lab

One Source America Mark The America Control (Source America

**DGTA** 



NSE Emerge



Assocham Excellence Award 2016



CII Scale Award 2023



NSE Limited & BSE Limited



BSE Limited



NSE Emerge



NSE Limited



**NSE Limited** 



### **External Agencies Awards**



The Economic Times
Global Logistics Show



India's Greatest Leaders 2017-18



Cold Chain Industry Awards by FSC



Cold Chain Industry Awards by FSC



Inflection Awards



India's Greatest Brand 2017-18



Durables Connect 2023



Concor EXIM Star Award - 2016



Cold Chain Industry Award by FSC



Cold Chain Industry Award by FSC



Global Logistics Excellence Awards



Memento of Appreciation



### **Customer Recognition Awards**



JK Tyres



Apollo Tyres Limited



Indian Oil



Mahindra Transport Excellence Awards 2018



IndiaMart



GSK



Apollo Tyres Ltd



Nestle Limited



Business Excellence Award



Nestle
Commitment to Safety &
Resilience Award



### **ISO Certification**



### Certificate of Registration

(Quality Management System)

#### **QFS MANAGEMENT SYSTEMS LLP**

This is to Certify that the Quality Management System of

#### AVG LOGISTICS LIMITED

25, DDA MARKET, SAVITA VIHAR, DELHI-110092 (INDIA)

Has been found to be of the Quality Management System Standard

#### ISO 9001:2015

This certificate is valid for the following product or service range

PROVIDING TRANSPORTATION, WAREHOUSE & LOGISTIC SERVICES.

Certificate Number: SCC/2309AO/1408

1st Surv. Due on: 07.08.2024 Initial Date of Certification: 08.09.2023 2nd Surv. Due on: 07.08.2025

Date of Certificate: 08.09.2023

Date of Expiry: 07.09.2026





The validity of certificate is subject to regular surveillance audit on or before above mentioned dates and its only valid after successful surveillance with continuation letter issued by QFS. It is issued subject to the continued availability of access at any time and without notice to the above named organization's premises for the purpose of assessment and surveillance regarding the standard named above and QFS terms and conditions.

Accredited by Standards Council of Canada

### **SEDEX Certification**



		Audit	Details			
Sedex Company Reference: (only available on Sedex System)	ZC: 1057011		Sedex Site R (only availabl System)		ZS: 10	78857
Business name (Company name):	AVG Logistics Limit	ed				
Site name:	AVG Logistics Limi	ted				
Site address: (Please include full address)	102, FF, Metro Stati Complex, Jhilmil, D - 110095		Country:		India	
Site contact and job title:	Mr. Shree Gopal Mathur		- Controller			
Site phone:	8800797804		Site e-mail:		s.pau	l@avglogistics.com
SMETA Audit Pillars:	☐ Labour Standards	Safe	Health & ety (plus ironment 2- ar)	Environ 4-pillar	ment	Business Ethics
Date of Audit:	30.09.2022/ 07.02.2	2023		•		

Audi	SGS India Pvt. Ltd.	Logo:	(If paid foi please r	port Owner (payer): r by the customer of t emove for Sedex upla VG Logistics Limited	the site oad)
		Audit Con	ducted By		
Affiliate Audit Company		Purchaser		Retailer	
Prop d auros		LNCO	П	Trada Union	

Combined Audit (select all that apply)

If you have any concerns or queries about this SMETA report or the associated SMETA audit, please contact grievance@sedex.com.

To confirm the validity of this report, please visit https://www.sedex.com/audit-verifier/

Multi-

stakeholder

### **URSA Certification**

URS	A MASTER COVER SHEET
AUDIT DETAILS	
udit Company	Enter Details SGS India Pvt. Ltd.
uditor(s) Name and Job Title	Sundeep Tomar- Lead Auditor ,Bhupendra Kumar- Team Auditor
uditor(s) Email Address	sundeeptomariso@gmail.com, bheemtomar0093@gmail.com
uditor Reference Number	RA 21704223, RA 21705095
eport Reviewer Name	Shiji A M
nilever Procurement Contact Details (email on @unilever.com)	Mr. Shree Gopal Mathur - Controller
ate(s) of Audit	30.09.2022
udit Reference Number	IN/KOL/963403
ate of report submitted to Unilever	10.10.2022 / 07.02.2023
AUDIT DECLARATION	Auditor Acknowledgement (checkbox)
This Tunderstunding Responsible Source plant? (URSS) includes assessment certainly startice in Local Standards, Helm Si Risk, Human Rights, Subricomental Management, and Land Terrur Rights, Lifetionential Management, and Land Terrur Rights, Lifetionential Management, and Land Terrur Rights, Lifetionential Risk Lifetion Standards (Lifetion Standards) and Landards (Lifetion Standards) and Lifetion Standards (Life	s exadit st st state of the sta
FACILITY OVERVIEW	Enter Details
cility Name	AVG Logistics Limited
cility Address	102, FF, Metro Station Complex, Jhilmil, Delhi - 110095
у	Delhi
ate	Delhi
st Code	110092
untry	India
ame of Main Contact Person at Facility	Mr. Shree Gopal Mathur
intact Person's Job Role	Controller
nail of Contact Person	
aall of Contact Person	s.paul@avglogistics.com
one Number of Contact Person	8800797804
ease list applicable business or other legally required licence numbers and are ite, signed / approved as required?	Business Registration / Certificate No.: 2019122633 Dated: 04/12/2019 Name of Business: Tran
the facility located in a special economic zone or other type of commercial zo empts it from compliance with any local/national/federal laws?	ne that No
	12 years and 600 sq/m
proximate size of site and age of buildings	

### **Our Marque clients**



### **FMCG Sector**











































### **Automotive Industry**







### **Chemicals & Pharma Sector**

















### Power, Electricals, Telecom, E-Comm & Others



















### **Appreciations Social Media**



### Minister of Railways Tweet on Train Launch



Increasing its contribution to exports, Railways loaded food products from Delhi for transportation to Benapole in Bangladesh.

Railways si is at the forefront in helping Indian products reach new markets across the border!

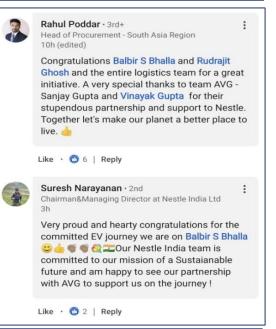
#MoveltLikeRailways



### Media Coverage on Train Launch between India and Bangladesh



### Nestle Chairman & MD LinkedIn Post on EV Launch



### **DRM Tweet on Indian Railway** Supply chain improvement



### Bangalore - Delhi Train Launch

### HANS INDIA SWR Bengaluru division flags off first PCET

HANS NEWS SERVICE BENGALURU

THE first Parcel Cargo Express Train (PCET) of the Bengaluru division was flagged off from Yesvantpur Railway Station. The inaugural special train will run between Yesvantpur (Bengaluru) to Okhla (New Delhi).

The South Western Railway, Bengaluru Division has leased out PCET to M/s AVG Logistics Ltd with a frequency of 2 round trips per week (Okhla) and back. The total value of the contract for 6 years is Rs. 241 crore. The PCET is a novel initiative by the Indian Railways to lease out an entire train on a roundtrip basis for loading parcels for a period of 6 years, An average PCET consists of 15 parcel vans and 1 break van. They can transport 353 tonnes of materials in a single trip. After a span of 6

The South Western Railway, Bengaluru Division has leased out PCET to M/s AVG Logistics Ltd with a frequency of 2 round trips per week from Bangalore (Yesvantpur) to Delhi (Okhla) and back. The total value of the contract for 6 years is Rs. 241 crore.

to hold 20 parcel vans and 1 break van with a total extended capacity of 491 tonnes. In a month, at least two trips must be operated

Being time-tabled trains with lesser transit time, customers will be able to transport parcels in bulk quantity. In the first 3 years, no esca lation in freight will be allowed but 10 per cent of escalation will be permit ted from the 4th year. The service is expected to attract transport from



### **DRM Tweet on Train Launch**



Shri Anil Pavithran, Principal Chief Commercial Manager/SWR, Shri Hari Shankar Verma, Principal Chief Operations Manager/SWR, Shri Shyam Singh, Divisional Railway Manager, Bengaluru Division and Shri Sanjay Gupta, Managing Director, AVG Logistics were present on the occasion 2/4



### Nestle South Asia Head LinkedIn post on EV Launch



of 35 tonnes, has been deployed at one of our state-of-the-art factories in Sanand. This electric vehicle will operate between Sanand and Bhiwandi, representing another stride toward environmentally friendly transportation. Our roadmap aims to fully green this route, with plans to integrate it with existing LNG vehicles. We prioritize genuine partnerships, exemplified by our service provider aligning with Nestle's vision of accelerating greener transportation.

Varun Gupta, Rudrajit Ghosh, Luca Fichera, Will

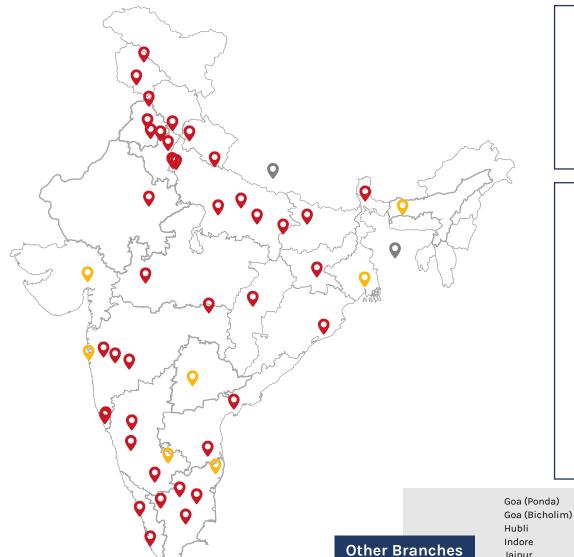


### **BSE Listing Ceremony**



# Geographical Presence: Extensive Reach for Seamless Nationwide Operations







**Zonal Offices** 



60+ Other Branches



International **Networks-**

**2** Countries

- An extensive network of 60+ branches and 7 zonal offices ensuring AVG has a Pan-India presence
- 9 transhipment hubs for LTL services
- International routes catered to Nepal and Bangladesh
- 1 owned fleet maintenance hub
- ~7,05,000 sq. ft. of warehousing footprint pan India,
- Strong rail logistics network of 6 railway lines
- 3,000+ associated vehicles

Indore Jaipur

Kollam Ludhiana Lucknow Madurai Jammu Moga Kala Amb Mumbai (Bhiwandi) Nanjangud Kanpur

Kundli

Nagpur Noida (U.P.) Okhla Patna Pune Roorkee Raipur Ranchi

Renigunta Rudrapur Salem

Alipur Ambala Baramati/Mumbai Bhiwandi

Bicholim Cochin Coimbatore

Cuttack Farrukhnagar Samalkha Shimoga Siliguri

Tahliwal Trichy **UP Border** Vijayawada

### **Diverse Business Portfolio: Excelling In Multimodal Logistics**





## 1. Multimodal



#### 1.1 Road Transportation

- Market leader in integrated solutions for road cargo for Pan-India network for multi-modal transport services...
- Fleet of 3,000+ vehicles, including owned and hired dry/reefer vehicles.
- > Tech-enabled fleet with GPRS systems to ensure the safety of goods as well as the drivers
- > 10-year experience in providing Full Truck Load (FTL) and Less than Truck Load (LTL) solutions.
- > Dry delivery trucks with load capacities of 24 tons.
- > Temperature-controlled refrigerated vehicles ranging from 1 ton to 18 tons.
- Last mile delivery services using vehicles with less than 12-ton load capacity.
- Dedicated routes for efficient pan-India distribution.

### **Key Facts**

Operating **1,200+**Vehicles Daily

**24\*7** Monitoring Through A Central Command Centre

700+ Own Fleet of Trucks & Reefers

100% Cashless Operations

#### **Services**



FTL and LTL (Primary)



Dedicated/ Secondary Solutions



**Express Delivery** 



Last Mile Logistics / Door To Door Services



Multimodal Transportation



**Reverse Logistics** 



Freight Forwarding



Export to Nepal and Bangladesh



Packers & Movers

## **Multimodal**

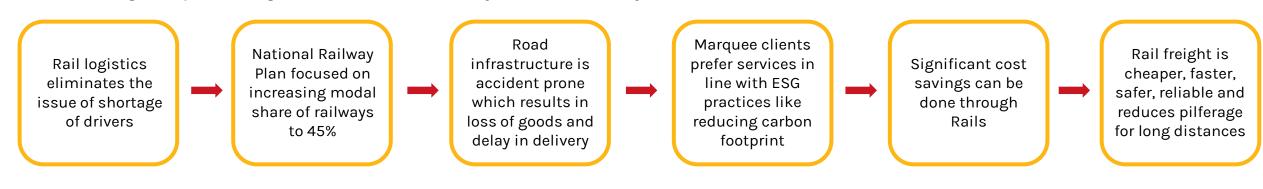


#### 1.2 Rail Logistics: Advantages & Capacity for Efficient Cargo Transport

#### 

- o AVG Logistics offers a range of rail logistics services to its customers, including Full rack and piece meal transportation, container movement, and terminal management across all CONCOR ICDs.
- o Rail logistics provides a multitude of advantages, including Flexibility, Sustainability, Reliability, Efficiency, and Cost-Effectiveness.
- o Notably, a single cargo train has the remarkable capacity to transport an equivalent of 480 truck loads.

#### Rail logistics provides significant Scale and Efficiency with Sustainability



## 2. Cold Chain



#### 2.1 Cold Chain Logistics Redefined

#### Offering End to End Cold chain services from primary to secondary distribution



#### **Case Study**

- Temperature-controlled vehicle with a payload of 22 tonnes
- Equipped with state-of-the-art insulation, safety parameters and predictive alerts
- Benefit customers by optimizing cost and moving towards sustainable transportation

335+ Reefer Vehicle

Goods temperature range -25 Degree to +25 Degree Multi door & customized vehicles

IOT & Tech enabled with Realtime visibility

#### **Secondary Distribution**



#### **Segment Catered**

Fruits & Vegetables

Food Processing

Dairy

QSR

Chocolates

**Ice Creams** 

Retail

#### **Primary Distribution**



# 3. Warehousing



#### 3.1 Warehousing Services: Enhancing Supply Chain Efficiency With Advanced Solutions

- o AVG Logistics offers professional warehousing services, leveraging advanced technology and skilled experts to optimize supply chain management.
- We provide flexible options for short, medium, and long-term storage, ensuring improved productivity and efficiency.
- With a systematic approach and metrics tracking, we continuously enhance our processes for maximum effectiveness.
- o Our focus is on delivering exceptional customer satisfaction and supporting clients' supply chain objectives.

#### **Key Facts**



**7** warehouses



**~8,35,000** sq. ft. Total Warehousing Space



211,000+ sq. ft.
Owned
Warehousing
Space In Mysore
& Goa



**5,74,000+** sq. ft. Leased Warehousing Space



Upcoming
50,000 sq. ft.
Owned
Warehousing
Space In Agartala

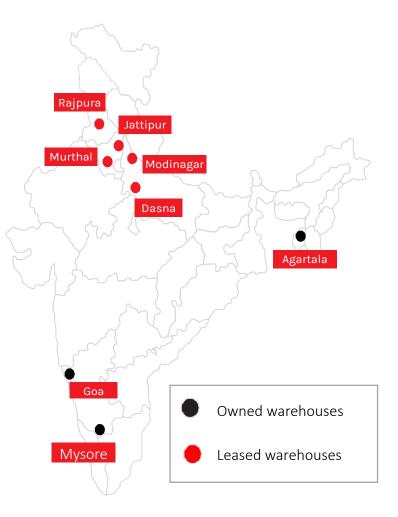
## **Dedicated Warehouses For Key Clients**











## 4. Value Added Services





Warehouse Management Services



**Rental Services** 



Road Transportation



Rail Transportation





# End-to-end Services To Compliment All Service Verticals

- Co Packing Service
- E2E Solutions
- Reverse Logistics
- Consolidation center
- Mid-last Mile Delivery
- Custom Clearance
- ODC
- Port Logistics
- E-commerce

# **Disruptive & Innovative Customised Solutions**



AVG Logistics Limited has always stayed at the forefront of providing customised logistics solutions aimed at:

Cost optimization
Reducing human intervention
Optimum utilization of resources and capacity
Environmentally friendly operations



#### 45-ft Reefer

- Temperature-controlled vehicle with a payload of 22 tonnes
- Equipped with state-of-the-art insulation, safety parameters and predictive alerts
- Benefit customers by optimizing cost and moving towards sustainable transportation



#### Zero Residual Food Grade Tanker

- State-of-the-art customized Tankers for FMCG clients
- Help in optimum utilization of resources, owing to zero residues
- Payload of 22 Tonnage with a volume of 32m3



#### **Curtain Multi-door Truck**

- Customized Multi-door truck with 2 levels
- Palletized movement of goods completely eradicating human intervention
- O Helps in delivering the good in an as-is where-is state
- Reduces loading time by almost 80%
- Enhances the safety of operation and preserves the quality of goods handled

# **Green & Sustainable initiatives**

#### AVG LOGISTICS

### Rhino 5536E EV – Fleet 55 Tonnage Launch Nestle Sanand



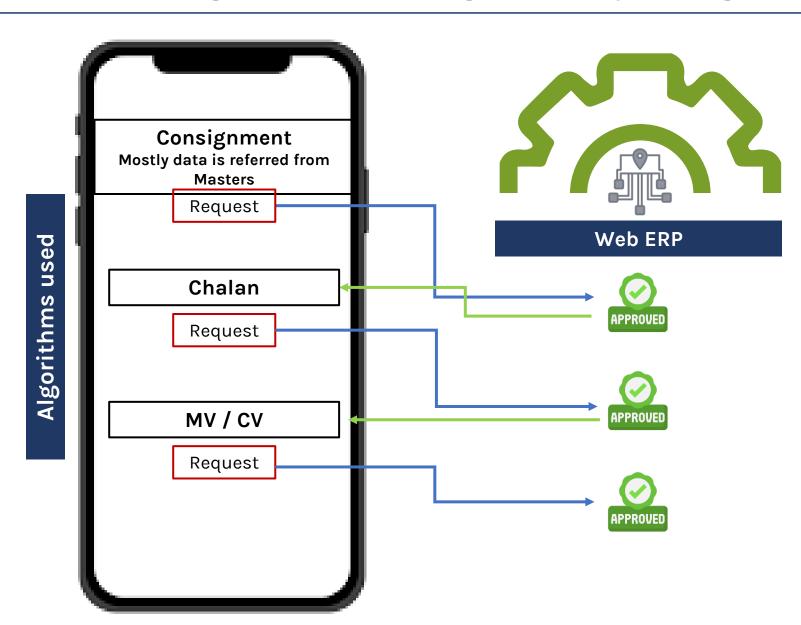


# BE 5528+ 4x2 (BS-VI) - 1st LNG Fleet Launch ITC Pune









#### Partners API's



#### **NEFT**

Cash Advance

Generate Voucher and call API

**Success Transaction** Message

MV

NEFT view screen (Status)

**Voucher Auto Generation** screen

Matured

Reconciliations

# **Real-Time Tracking Redefined with Automation**



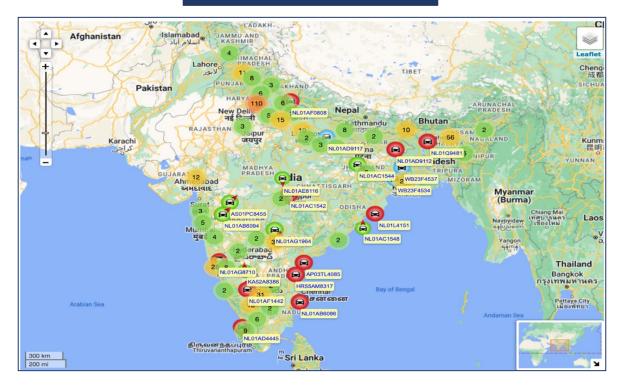
- ADAS Systems in or trucks to enhance safety, optimize fuel consumption and reduce maintenance costs of our vehicles.
- o Installed cameras in all our trucks to aid real-time monitoring of driver behaviour and provide
- o We run 100% cashless operations, with all payments via Prepaid Cards
- Systems for real-time settlement of expenses booked
- Deployed an industry leading HRMS platform for the company ZingHR

## **ADAS Systems**

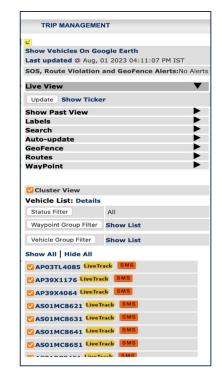




### **GPS Tracking System**



## Features & Functionality



# **Future Growth Drivers: Unlocking Potential for Success**





# AVG Logistics aims to capitalize on strong macro tailwinds to define a multi-tiered strategy based on pillars of competence



#### **Key Logistics Mega Trends**



Increasing shift to multi-modal logistics on the back of strong investments into railways, shipping, and air freight



Changing customer preferences and rapid growth of ecommerce driving need for 3PL and cold chain services



Increasing focus on sustainability as an avenue for greater safety as well as reduced costs



Emerging technology such as ADAS, and GPS tracking to improve reliability and safety of logistics operations



Regulatory focus and government policies such as NLP, ULIP (Unified Logistics Interface Platform) and ONDC (Open Network for Digital Commerce) to promote efficiencies and drive investments at scale

## **Strategic Platforms**

### To grow in profitable markets



Focus on improving multi-modal capabilities



Drive profitability by serving fast growing segments



Improve focus on sustainability



Employ cutting edge solutions to drive reliability

- Operating 8+ rail routes with plans for expansion
- Enhancing 3PL capabilities through multi-modal utilisations
- 7 lakh + sq ft of dedicated warehouse capacity
- Strategic launch of Galaxy Packers & Movers, and JV with Sunil Transport to foray into liquid transportation
- 55+ % of planned capex in cold chain
- Partnership with Blue Energy motors for low emission LNG fleet
- Plan to invest in EV fleet for mid mile and last mile delivery
- Cutting edge driver safety systems like ADAS, in-cabin cameras, tyre monitoring
- End-to-end tracking through GPS systems and ERP

# **Empowering Supply Chain with Strategic Tech Initiatives**



#### **Operations and Warehousing**

- Tyre Management system : Michelin complete tyre solutions
- Workman Management system
- o Record management system
- o Geo-fencing, e-invoicing

#### **Digital Transformation**

- Business process automation
- o Business Intelligence tools
- Data Analytics
- o Green driving indicator
- o Online market vehicle data

#### **IOT Devices**

- GPS and GIS
- Temperature Sensors for reefer trucks
- o RFID's
- Barcode scanners
- o CCTV enabled warehouses

#### **Central Monitoring System**

- Vehicle tracking system
- Logistics control tower
- o Fleet management system
- Security operations centre

#### Strong Tech team

- o Project management system
- o Tech enabled infrastructure
- o Repository system

#### **Customer and Suppliers**

- Customer relationship management
- Customer portal and app
- Supplier relationship management
- Driver app
- AVG Logistics revolutionizes the supply chain industry by empowering it with strategic tech initiatives. With a strong focus on operations and warehousing, digital transformation, IoT devices, and central monitoring systems.
- Our dedicated tech team ensures seamless implementation of innovative solutions, enabling a streamlined and sustainable supply chain. Experience the power of strategic tech initiatives and unlock the true potential of your supply chain with AVG Logistics.



# AVG Logistics aims to elevate performance while making logistics sustainable and safe for all its stakeholders



# Delivering customer centric operations by adding value at every step

- Our aim is to truly be a moving force in Indian logistics: We have entered segments that move the economy across cold chain, FTL, LTL, packers and movers, LNG, and forayed into exports to Nepal and Bangladesh.
- We cater to our customers through several innovations such as curtain multi-door trucks that are fully automated loading, with enhanced safety and reliability, zero residual food grade tankers for FMCG clients, and 45 ft reefer trucks
- We cater to all of our customers' needs by now delivering to 19000+ pincodes in India through a partnership with Indian Postal Service.

#### Reducing emissions with every shipment

- We aim to lead the sustainability revolution with multiple modes of sustainable transport such as 7+ rail routes and potential EV investments
- Reduced emissions per km via partnership with Blue Energy Motors (Essar) to procure LNG powered trucks
- Young fleets with latest BS VI technology for reduced emissions



#### Revolutionizing logistics through technology

- We are at the cutting edge of innovation with tech initiatives across payment such as completely cashless collections, ERP systems for logistics management, and white-labelled tracking dashboards
- Reliability at every step driven by a central monitoring system with a vehicle tracking system, logistics control tower, fleet management system, and security operations centre, Tyre Management Systems, etc.
- Automating internal processes with intelligent business processes, data analytics, green driving indicator, and online market vehicle data
- Reduced pilferage through GPS and GIS, RFID locks, barcode scanners, and CCTV enabled warehouses
- State of the art CRM enabled by customer portal, app, supplier relationship management and driver app

#### **Growth centred around driver safety**

- Enhanced driver safety through in-cabin cameras,
   ADAS systems to enhance safety, optimize fuel consumption and reduce maintenance costs
- Industry leading driver safety with sedex certification, and regular training and health check up camps with authorized partners
- Caring at every step for drivers with free eye tests, medical checkups, tie-up wih IOCL for Swagat facilities, along with regular training camps.



# **Industry Overview**

# India's Logistics Vision for a Sustainable Future



#### India's Transportation & Logistics Landscape

As of FY22, India's exports grew by 44.6% to US\$422b and imports grew by 55.4% to US\$613b. This growth has propelled the Indian transportation and logistics sector, which has grown between ~US\$160 and US\$200b (INR13-16 Lakh cr.) in 2022.

This uneven distribution of modes of transportation has led to low operational efficiency; prompting the GOI to undertake multiple logistics specific initiatives, such as GatiShakti, National Logistics Policy and others. These programs aim to streamline India's logistics sector by making it more green, agile, transparent and integrated.

India aims to reduce logistics cost from 13% to 14% of GDP, to 8% to 10% of GDP, by 2030. It is estimated that a 10% reduction in indirect logistics cost will result in 5% to 8% rise in exports.

Modal Split-Freight Movement in India in 2022



Road 3.05 Trillion Ton-Km 66%



Rail
0.82
Trillion Ton-Km
31%



Shipping
1.108 million Metric Ton
3%



Air 2,068 million Ton-Km 1% Infrastructure Present



**Road 63.73** Lac km



Rail 1.08 Lac Km



Water
12 major, 200+ nonmajor ports



Airport
131 airports

Support Infrastructure Present





Container Freight Station 168



Multi Modal Logistics
PARK
1\*



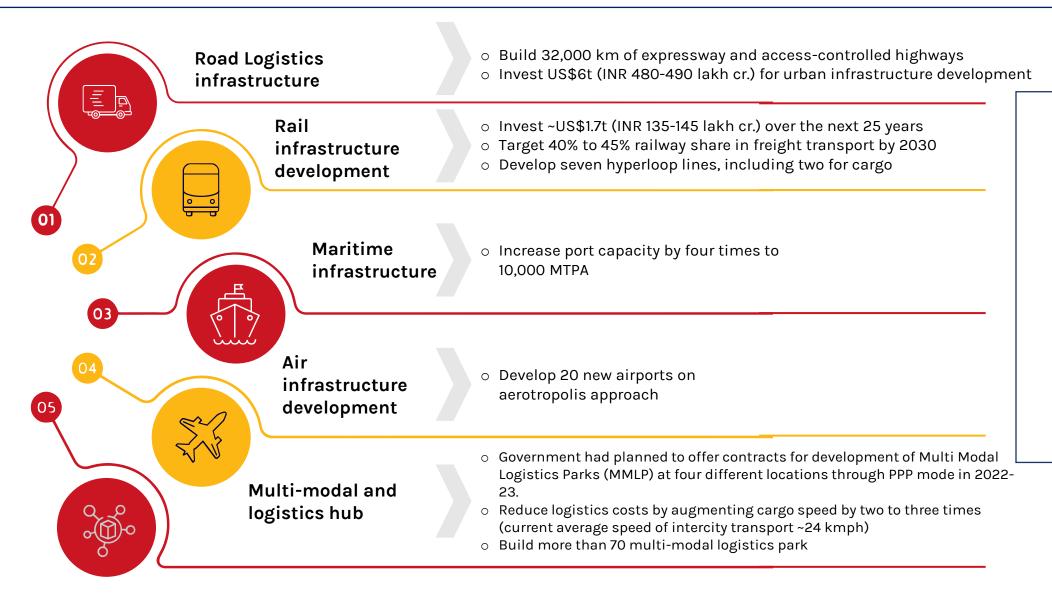
300 SQ. FT Warehouse Space

\*Under Construction

(Source: EY Report on Future of Indian Logistics)

# **Government Initiatives To Improve Infrastructure Aid Logistic Growth**







Vision@2047
aims to set
specific targets
for 10 sectors to
transition India
into a developed
nation by 2047.

# **Government Initiatives To Improve Infrastructure Aid Logistic Growth**







#### Multi-Modal

GatiShakti Multi- Modal Cargo Terminal Policy Multi-modal Logistics Park Bharatmala Scheme



#### **Freight Corridor**

Private Freight Terminal Policy - Dedicated Freight Corridor Corporation of India Limited



#### Railways

National Rail Plan 100% Railway Electrification

#### Digitalisation of logistics

- o Integrated digital systems
- Unified Logistics Interface Regulatory framework
- o Ease of logistics portal







VISION @ 2047



#### Road

Bharatmala Scheme



#### **Airways**

National Civil Aviation Policy Aviation Policy



#### Shipping

Sagarmala Scheme, Inland Vessels Bill, Major Port Authorities Act

#### Regulatory framework

- Transform logistics ecosystem to meet global regulatory standards
- Improve logistics services and ease of doing business

# Rails of Progress: Navigating Challenges and Accelerating India's Cargo Growth



In 2022, cargo moved by Indian railways increased by ~7.5% YoY to 1,497 million tons.

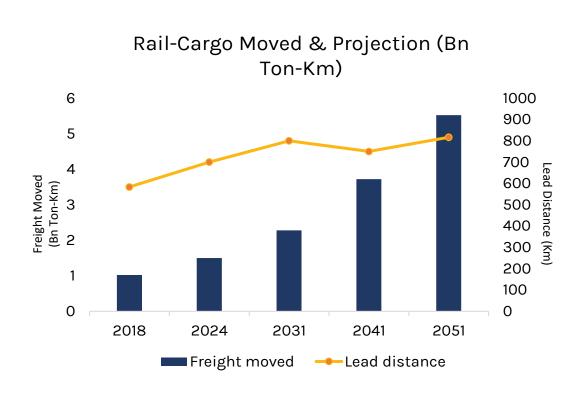
Currently, the share of Indian railways in total cargo moved is ~31% and GOI aims to increase this to 44% by 2051. To achieve this growth, challenges such as low level of containerization, higher cost for movement of lighter cargo and insufficient first and last mile connectivity need to be addressed.

Average goods train speed in India increased by 83.5% to 43.2 kmph from FY20 to FY21. However, this pales in comparison to the high-speed freight train (350kmph) running in China.

Rail share in traffic having lead distance of 300 km reduced from 51.5% in FY2008 to 32.4% in FY2019.

Development of new infrastructure and launch of super freight trains like 3.5 km long Super Vasuki is a welcome step for improving rail freight efficiency.





# **Exploring India's Potential in Cold Chain Logistics**



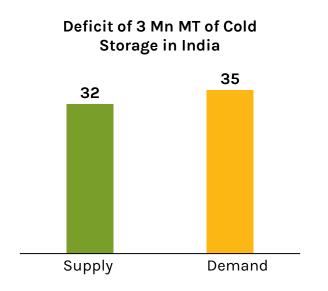
- Cold Chain Logistics Market in India has a large potential in India on account of high volume of demand, rapid growth and a low penetration.
- Currently, India produces 400 Mn MT of perishables, with a wastage level of 0.9% to 15.9% and the annual value of losses in agricultural produce stands at over Rs. 92,500 crores.

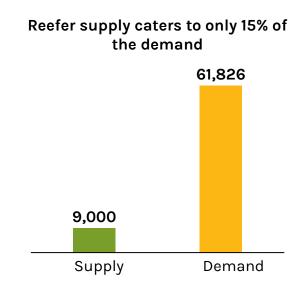
#### India is at an advantage owing to multiple factors, which could provide a large headroom for growth. These include:

- Fastest growing economy and 2<sup>nd</sup> largest consumer market globally
- Proactive Government Policies & significant investment in world-class ports, logistics & supply chain infrastructure
- Largest producer of several Agri commodities
- Highly skilled manpower pool

#### **End-user Industries and their Cold Chain Requirements**

Segment	Cold Chain Requirement	
Fruits & Vegetables	Chilled	
Food Processing	Chilled / Ambient	
Dairy	Chilled	
QSR	Frozen / Chilled / Ambient	
Chocolates	Ambient	
Ice Creams	Frozen	
Retail	Frozen / Chilled	

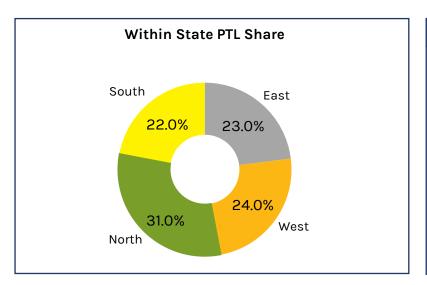


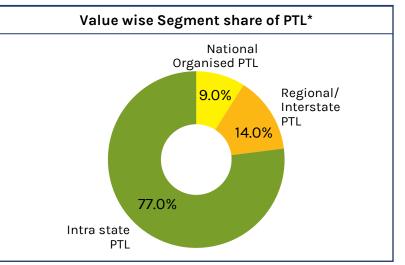



# Part Truck Load: A Flexible Solution in Modern Logistics



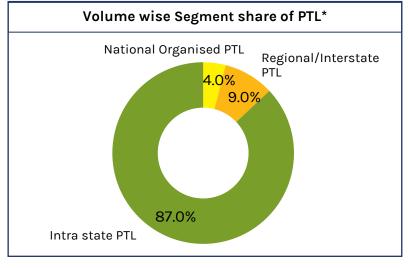
- o Estimated domestic market size: Approximately \$11 billion, surpassing B2B express logistics.
- o PTL has a wider reach and is more cost-effective than express logistics.
- o Post-GST, PTL's share increased due to fewer state-specific constraints.
- o Industry is evolving due to changing consumer behavior, modern trade, and digitization.
- o PTL serves various sectors like Textile, Automobiles, Electronics, e-commerce, FMCG, and more.
- o Growth in Multi Modal Logistics Parks (MMLP) offers opportunities for PTL.
- Expect consolidation of small, unorganized players in the PTL industry through collaboration or mergers and acquisitions.







The PTL segment has grown at a CAGR of 8-10% in the last 5 years. Historical data indicate that the PTL industry grows at one and half times of the nominal GDP growth rate. As per our estimate, the PTL segment may grow at a CAGR of 5.5%-6.6% in the short term and this growth may increase to 8%-9% in the longer term

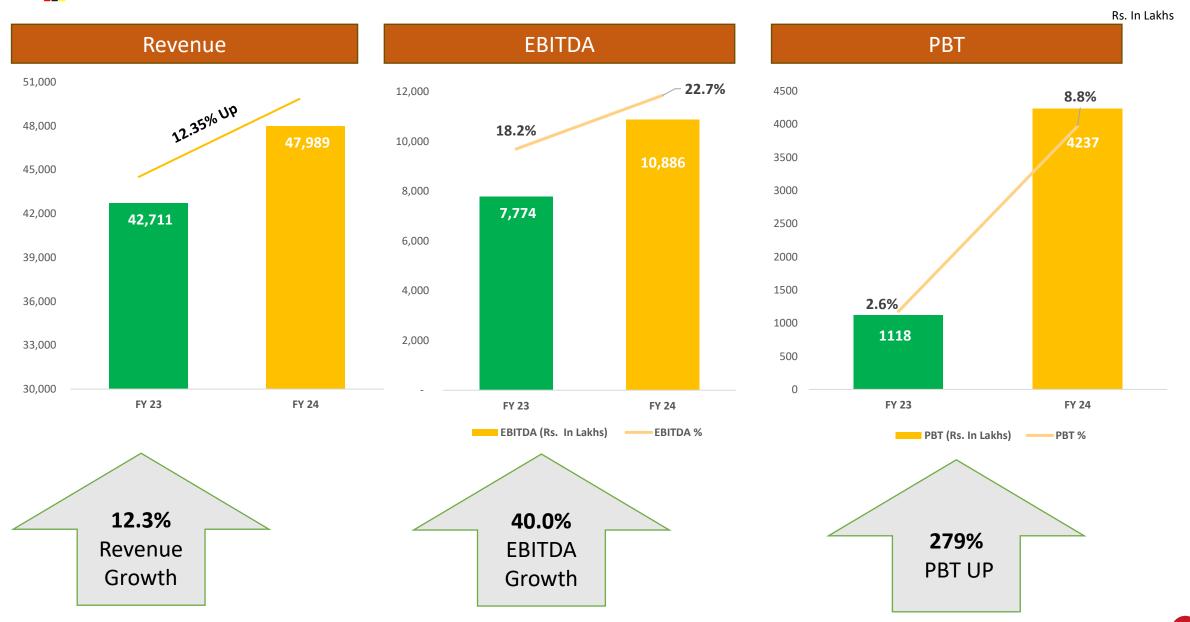




# **Financial Overview**

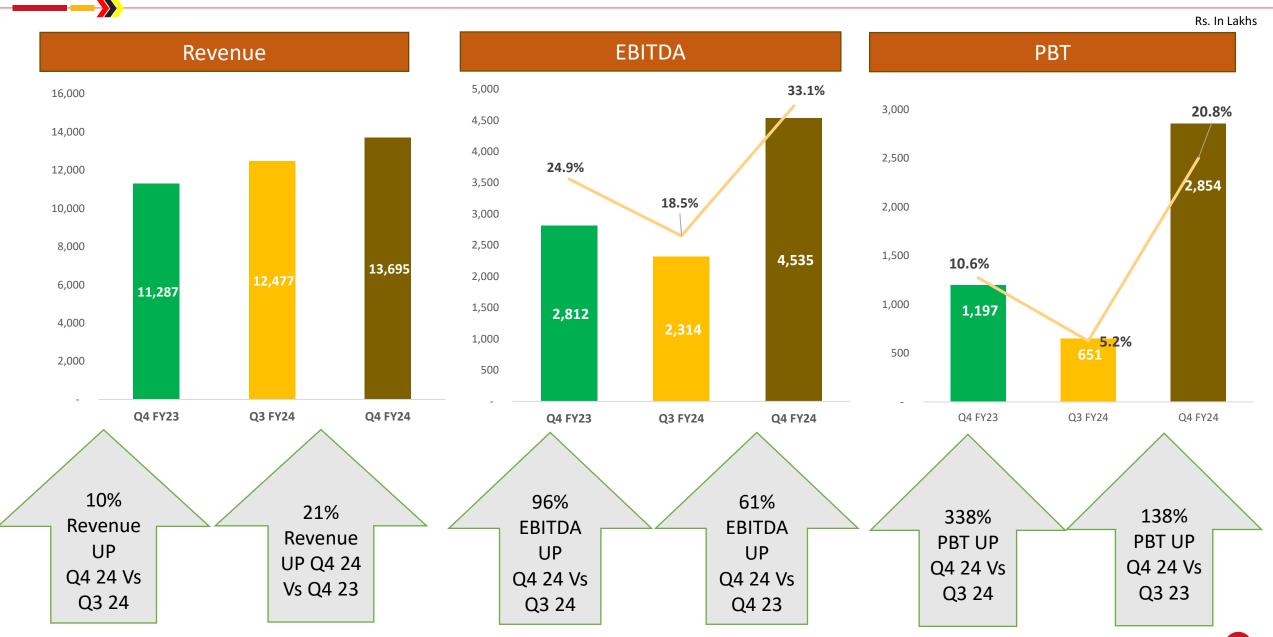
## 12 Months Ended Financial Performance





## **Quarter on Quarter Financial Performance**

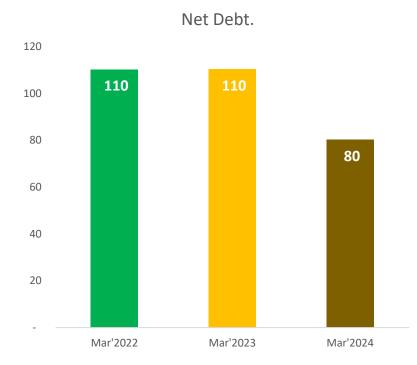




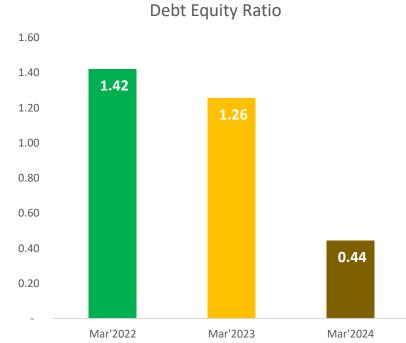
## **Quarter on Quarter Financial Performance**



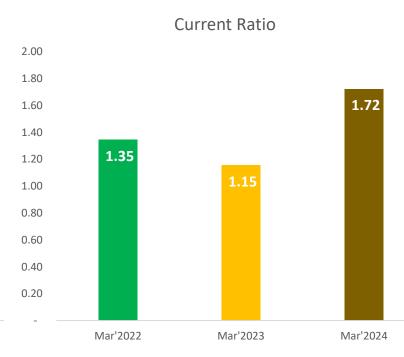




## Debt Equity Ratio



#### Current Ratio



Net Debt.	Mar'2022	Mar'2023	Mar'2024
Gross Debt	115.44	112.74	88.89
Cash & Bank	5.17	2.39	8.76
Net Debt	110.27	110.35	80.13

<b>Debt Equity Ratio</b>	Mar'2022	Mar'2023	Mar'2024
Debt	115.44	112.74	88.89
Equity	81.28	89.76	199.96
Debt Equity Ratio	1.42	1.26	0.44

<b>Current Ratio</b>	Mar'2022	Mar'2023	Mar'2024
Current Assets	161.18	162.40	196.24
Current Liabilitie	119.76	140.67	113.91
Current Ratio	1.35	1.15	1.72

