



U GRO Capital H1/Q2 FY20 Earnings Update

U GRO Capital | Who We Are





A highly specialized, technology enabled small business lending platform

Knowledge

Deep domain expertise of target segments to better understand the customer

Technology

A scalable, data driven approach to ensure dissemination of knowledge

Experienced Management Team *250+ Years of Experience*

Strong Corporate Governance
Board Controlled, Management Run

Large Institutional Capital ₹ 9,530 M (~US\$135 M) Of Equity

U GRO Capital | Executive Summary



U GRO Capital

A technology enabled, highly specialized, small business lending platform

Management team with a collective experience of **150+ years**

INR 950+ Cr of equity raised from marquee investorsA systemically important NBFC (NBFC-NDSI)

Secured Loan

Interest Rate - 11%-13% (Ticket size - INR 50 lakhs to 5 Crs)

Unsecured Loan

Interest Rate - 17-19% (Ticket size - INR 1 lakhs to 50 lakhs)

Supply Chain Financing

Interest Rate - 12-15% (Ticket size - INR 25 lakhs to 1.5 Crs)

Product Offerings



Sector Specialization

- Healthcare
- Educational Services
- Food Processing
- Hospitality
- Chemicals
- Auto Components
- Light Engineering
- Electrical Equipment
 & Components

Shortlisted from 180 sectors through an extensive study of macro-economic and sector specific data

8 Sectors Sector Specific
Statistical Scorecards

Traditional Channel

GRO Partners

(operating in target segments / geographies)

New Age Channels

Digital Channels

(leverage 3rd party and own platforms for lead sourcing)

Ecosystem Led

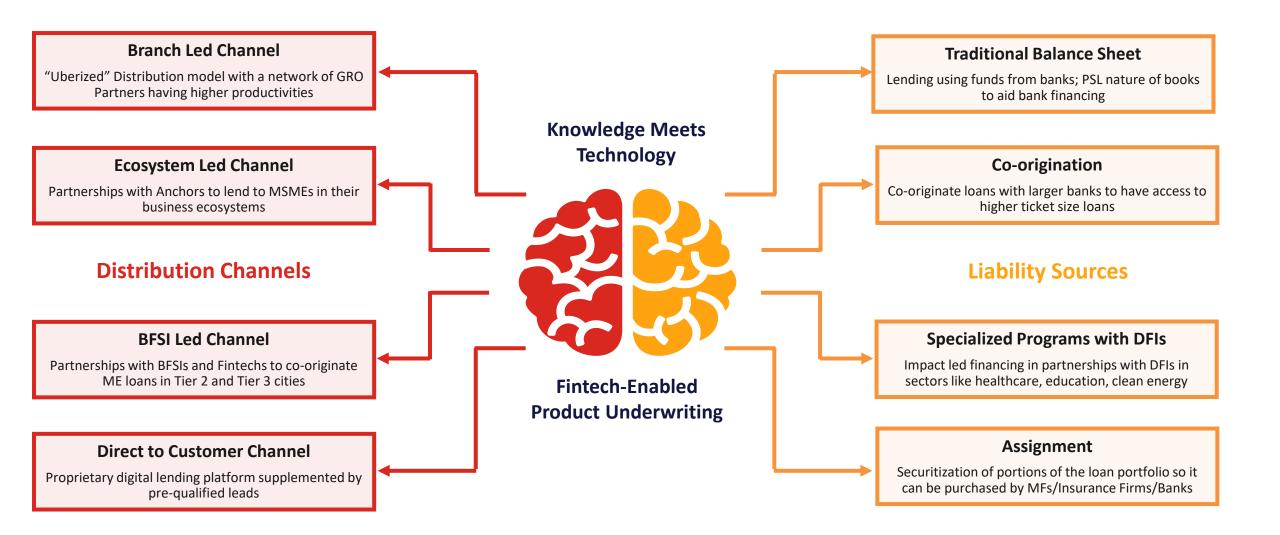
(prioritized segments)

BFSI Partnerships

Distribution Strategy

Our Business Model





Q2 FY20 | Our Journey So Far





Focus on sustainable growth and building long-term partnerships during the current period of challenging market conditions

H1 / Q2 FY20 Overview

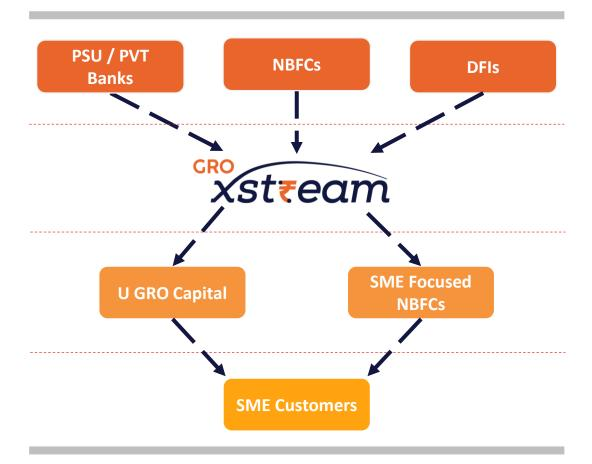


- ₹402Cr of total disbursals in Q2 compared to ₹218Cr in Q1
- Ninth branch opened in Pune; number of employees increased by 25 to 155
- Signed landmark co-lending partnerships with SBI and Bank of Baroda, the two largest Public Sector Banks in the country
- GRO Partner network expanded by 68% to a total of 232 spread across key SME clusters.
- Four incremental ecosystem anchors added in Q2, for a total of 15. This has led to an additional 65 vendors and ₹49Cr of incremental Supply Chain Financing AUM
- Outstanding portfolio of ₹575Cr as of end Q2, which is 67% secured and diversified sectorally and geographically
- Raised ₹139Cr of liability at a blended average of 11.5% from marquee sources in Q2 FY20:
 - ➤ Two term loans amounting to ₹65Cr
 - Poonawalla Finance, part of the US \$5B Cyrus Poonawalla Group: 18-month PTCs amounting to ₹24.38Cr
 - Sachin Bansal, founder of Flipkart: 13-month NCDs amounting to ₹50Cr
- Expansion of technological aspirations, with GRO-Xstream (for BFSI partnerships) and GRO-Plus (for GRO Partners) modules
 announced and further supply chain financing and direct digital modules in the development pipeline

GRO-Xstream is an Innovation Driven Approach to BFSI Partnerships







Transactions Enabled

Co-Lending Onward Lending

Securitization

Direct Assignment

Portfolio Buyout

Asset-Side Co-Origination Partnerships Signed and Onboarded

Partner	Туре	Description
KNAB Finance	UBL	KNAB is a digitally enabled MSME-focused NBFC
Capital India	SBL & UBL	Capital India is a listed SME lender
LivFin	SCF	LivFin focuses on supply chain financing for SMEs







Liability-Side Co-Lending Partnerships Signed and Onboarded







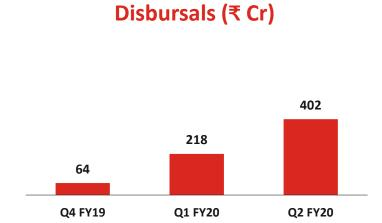
Secured & Unsecured Loans

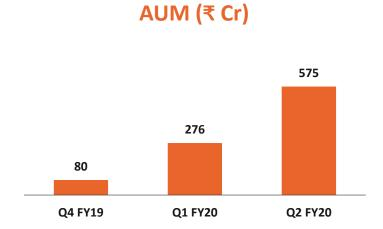


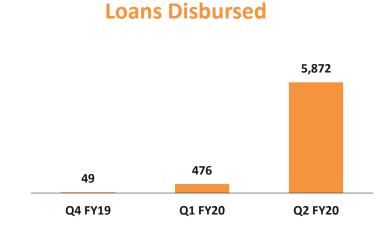


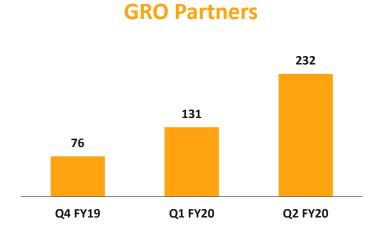
H1 / Q2 FY20 Update

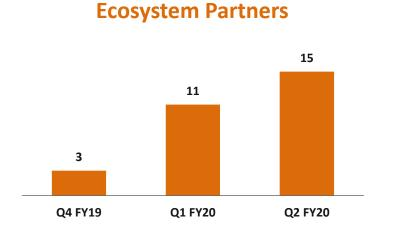


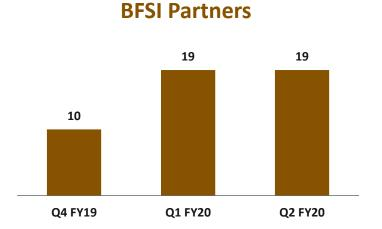








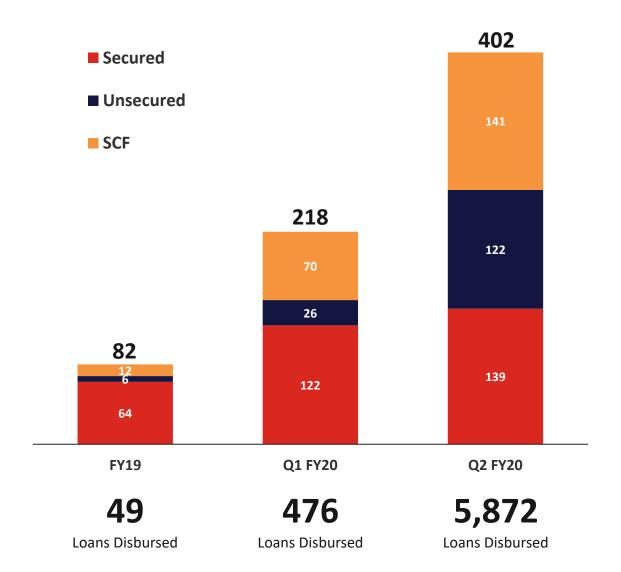




Disbursal and AUM | Q2 Snapshot



Disbursal Summary (₹ Cr)



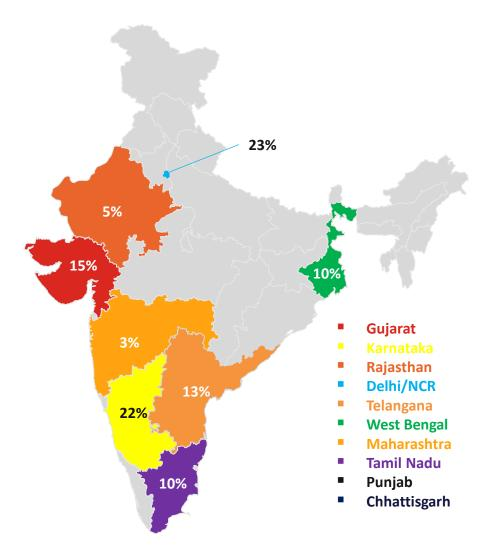
	Secured	Unsecured	SCF	Overall
AUM	261 Cr	189 Cr	125 Cr	575 Cr
Avg Ticket Size	29.8 lakhs	3.5 lakhs	120.1 lakhs	9.0 lakhs
Avg Yield	12.7%	18.8%	13.2%	14.4%

Focus on high risk thresholds and building a secure, granular and high-quality book

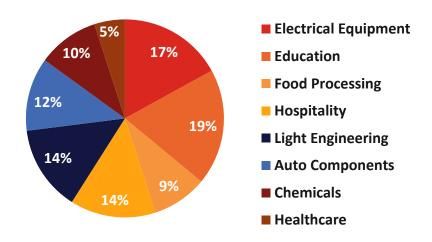
Portfolio Snapshot (As on Sep 30, 2019)



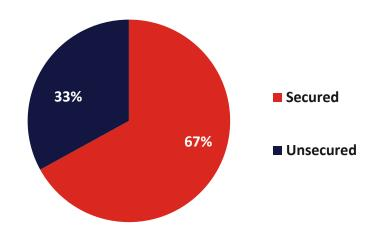
Geographical* Mix



Sectoral Mix



Secured Mix



^{*}Includes Branch-Led Secured and Unsecured Business Loans

Balance Sheet



Balance Sheet (INR Lakhs)	Q2 FY20	Q1 FY20
Financial Assets	91,682	82,416
Loans	56,729*	27,588
Cash and Investments	29,310	51,256
Other Financial Assets	5,643	3,572
Non-Financial Assets	4,882	5,590
Total Assets	96,564	88,006
Financial Liabilities	13,434	4,445
Trade/Other Payables	825	460
Borrowings	9,359	1,477
Other Financial Liabilities	3,251	2,507
Non-Financial Liabilities	397	375
Total Liabilities	13,831	4,820
Equity Share Capital	5,690	2,333
Other Equity	77,043	80,853
Total Equity	82,733	83,186
Total Liabilities + Equity	96,564	88,006

- Remain liquid with **INR 308 crores** of immediate liquidity on the balance sheet
- 2,00,00,000 compulsorily convertible instruments were converted in Q2
- INR 98 crores from conversion of warrants outstanding expected by December 2019

^{*}AUM as of Q2 is INR 575 crores, the 'Loans' figure adjusts for net payouts and ECL as per Ind-AS

Income Statement



Income Statement (INR Lakhs)	Q2 FY20	Q1 FY20	Q2 FY19
Operating Income	2,166	1,495	955
Less: Financing Costs	116	85	-
Net Income	2,050	1,410	955
Other Income	-	250	-
Total Income	2,050	1,660	955
Operating Expenses	2,410	1,815	574
Provision	250	67	-
Profit Before Tax	(611)	(222)	381
PBT after Exceptional Items	(347)	-	69
Less: Tax	(22)	(39)	(75)
Profit/(Loss) for the period	(325)	(183)	144
Other Comprehensive Income (Net of Tax)	3	-	-
Total Comprehensive Income	(322)	(183)	144

- Exceptional items for Q2 FY20 include a prior period expense of INR 1.5 crores and exceptional payments to third parties amounting to INR 1.14 crores, for a total of INR 2.64 crores
- Expenses elevated in Q2 FY20 due largely to expanded development costs for a range of technological innovations

Shareholding Pattern



Illustrative List of Investors

Private Equity Funds



SAMENA







Public Market Funds





Chhattisgarh **Investments**

MK Ventures

Insurance Firms



Family Offices





ii Famy Care Ltd. Taparia family

Jaspal Bindra

Gaurav Dalmia

Calculation of Shares Outstanding

Shares Issued & Outstanding (as at July 31, 2019) 5,68,97,374

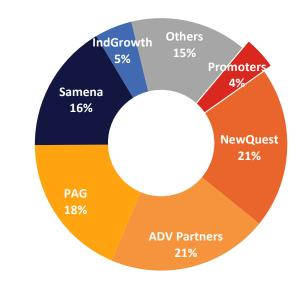
Add: Dilutive Instruments

Compulsorily Convertible Instruments 76,74,420

Warrants 87,83,785

Total Shares (Fully Diluted Basis) 7,33,55,579

Shareholding Pattern (Fully Diluted Basis, Post the demerger)



Initial fund raise from large PE funds, public market, insurance firms, family offices and HNIs





U GRO | An Introduction

Small Business Lending Isn't a Small Business



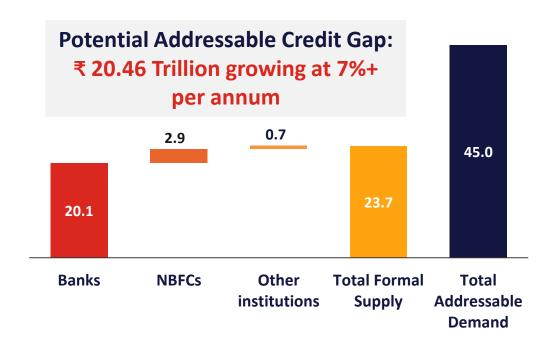






10% MSMEs with access to credit

US\$300 B | SME Credit Gap



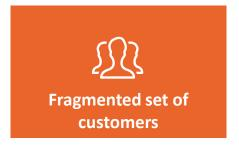
Bridging the USD 300 B gap will need USD 60-70 B in incremental equity capital | Growth isn't a challenge for small business financiers!

Diversity of Small Businesses Creates Challenges for Traditional Lenders



Challenges in lending to the SME segment...











...leading to a Frustrating Borrowing Experience for Small Businesses



Time consuming offline process



Non-tailored credit assessment



Rigid collateral requirements



Product mismatch

Our Mission



'To Solve the Unsolved'

India's US\$ 600 B+
SME Credit Availability Problem



Backed by Diverse and Marquee Shareholders



1994

Formation of Chokhani Securities

1994: Formation of Chokhani **1995**: Listing on the BSE

2004-Present: 14-year track-record

of profitability

2017

Dec

Preferential Allotment

₹ 4,350 M raised from global private equity firms - ADV Partners, NewQuest and IndGrowth

2018 Aug

Qualified Institutional Placement

₹ 1,120 M raised from public market funds, insurance companies

2017

Acquisition of Chokhani Securities Revamp of the management team Demerger of the lending business of Asia Pragati approved – ₹ 1,750 M

Birth of U GRO Capital

May 2018

₹ 1,920 M raised from large family offices / HNIs through a preferential allotment of shares

Preferential Allotment

Disbursements started in January, 19

Private Equity Funds







Public Market Funds





Chhattisgarh Investments

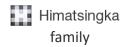
MK Ventures

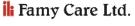
Insurance Firms



Family Offices







Jaspal Bindra

Taparia family

Strong Corporate Governance Framework Enshrined in the Articles



- High degree of regulatory oversight and transparency
- An institution created with a long-term view, designed for continued operational efficiency
- Access to permanent capital

- Mandatory requirement for a Big 4 firm to be appointed as the statutory and internal auditors
- Deloitte appointed as the statutory auditor and PWC appointed as the internal auditor

- Any proposed loan >1% of net worth or to a related party to require unanimous approval of ALCO and the Board
- Board approved multi-layer credit authority delegation
- Removal of key management (including CRO, CFO) to require 3/4th board approval
- Any significant action by the Company to need 3/4th approval of the Board

- Independent directors to comprise majority for perpetuity
- Any shareholder holding >10% to qualify for a board seat
- Key committees to be headed by an independent member with required credentials
- The majority of the NRC, ALCO and Audit Committees to comprise of independent directors

Special Resolution of Shareholders required for effecting any changes to the AoA Promoters/Management do not have unfettered rights to divert business strategy

U GRO

Founder With Experience Creating Institutions Across Financial Services...





- Core pillar of Religare's successful growth journey
- 6-year stint as the Group-CEO of Religare Enterprise
- Transitioned the company from an operating loss of ~USD 80 million in 2013 to USD 50 million of net profitability in 2016
- Presented the "CEO of the Year" award at the Asia Banking, Financial Services
 Insurance Excellence Awards in August 2015
- Started his entrepreneurial journey in 2016.

Mr. Shachindra Nath

Executive Chairman and Managing Director

26 years of experience in creating institutions across the financial services domain

Lending

SME Lending

Built India's 4th largest Non-Banking Finance business, focused on SMEs with a **book size of over USD 2.3 billion**

Housing Finance

Started the housing finance arm focused on funding the affordable housing segment

Capital Markets

Retail Broking

Created a platform with over 1,350 points of presence across India

Wealth Management

JV with Macquarie providing wealth management solutions to ultra HNI clients

Investment Banking

Mid-market focused institutional equities and investment banking platform with presence in 8 countries

Asset Management

Asset Management

Largest alternative asset management out of India:

Over US\$ 21 B of AUM with presence across the US, Europe, Asia and Africa

Marquee funds included
Northgate, IBOF, Landmark
Partners and Quadria Capital

Insurance

Life Insurance

Life insurance JV with AEGON NV of the Netherlands

Health Insurance

One of India's first specialized health insurance companies

Key Exits: Sale of the life insurance stake to Aegon, sale of the mutual fund business to Invesco, sale of Northgate to TCP, sale of Landmark Partners to the management team

...Supported by a Leadership Team With a Strong Track Record of Execution...





Abhijit Ghosh Chief Executive Officer AUM Managed: ₹ 180 B









Anuj Pandey Chief Operating Officer AUM Managed: ₹ 120 B









Kalpesh Ojha **Chief Financial Officer** Liability Raised: ₹ 700 B









J Sathiayan Chief Business Officer AUM Managed: ₹80 B







Manish Agarwal Chief Risk Officer AUM Managed: ₹ 1,200 B









Sandeep Kakar **Chief Growth Officer** AUM Managed: ₹ 150 B









Rajni Khurana **Chief Human Resources Officer** AUM Managed: NA







130 employee count

Fully formed team

4/5 Rated employees

Deep and large **ESOP** pool

Supervised by an Independent Board Comprising of Industry Luminaries



Independent Members of the Board



Specialization: Personnel Mgmt

Satyananda Mishra - Chairman, CSR Committee

- Ex-Chairman, MCX, Ex-CIC, GoI, Ex-Director SIDBI
- Over 40 years with the Indian Administrative Services
- Indian Administrative Services (Batch of 1973)
- M.A., Utkal University, M.Sc., London School of Economics



Specialization: SEBI Regulations

Rajeev K. Agarwal - Chairman, Stakeholder Committee

- Ex-Whole Time Member, SEBI
- Over 30 years with experience with SEBI, FMC, IRS
- Indian Revenue Service (Batch of 1983)
- B. Tech, IIT Roorkee



Specialization: Credit, SME

NK Maini - Chairman, Risk Management Committee

- Ex DMD, SIDBI
- Over 38 years with experience with SIDBI, UCO Bank and IDBI
- PGDM from MDI
- Currently a director with MUDRA, MFIN, NSCCL, Aye Finance, member of the advisory committee at Ivy Cap and Lok Capital



Specialization: Audit, Corp Fin

Abhijit Sen - Chairman, Audit Committee

- Ex-CFO, Citi-India
- Over 40 years of experience with Citi, CEAT, Tata
- PGDM from IIM Kolkata and B. Tech from IIT Kharagpur
- Advisor to EY, Independent Director at Trent, Cashpor Microcredit, Kalyani Forge, India First Life Insurance



Specialization: Audit, Tax

Ranjana Agarwal - Chairman, NRC Committee

- Board Member ICRA, Ex-Senior Partner, Deloitte
- Over 30 years of experience with Deloitte, Vaish and Associates
- CA from ICAI and a BA from Delhi University
- Currently an independent director at ICRA, Shubham Housing, Indo Ram Synthetics, Joyville Shaapoorji Housing



Specialization: RBI Regulations

S. Karuppasamy - Chairman, Compliance Committee

- Ex-Executive Director, RBI
- Over 40 years of experience with the RBI
- PG Diploma in Bank Management, Indian Institute of Banking & Finance, CAIIB (Honorary Fellow) & MA (Economics)
- Currently a member of the RBI services board, and a director at ARCIL and Vidharan (MFI)



Specialization: Retail Banking

Navin Puri

- Ex-Head of Branch Banking, HDFC Bank
- Over 30 years of experience at HDFC Bank and ANZ Grindlays Bank
- B. Com from St. Xavier's College Calcutta, MBA from Texas Christian University and CA from ICAI
- Currently a member of the Equitas Small Finance Bank board





Our Mission

Specialization Within 8 Selected Sectors



38 identified sub-sectors within 8 sectors

Focus on **SME clusters** in India

~50% - Contribution of the 8 sectors to the overall SME lending market in India

Validated independently by CRIF, CRISIL and the company distribution and underwriting teams



Large lending opportunity



Lower impact of regulatory changes



Relatively less competition from banks



Secular consumption driven growth



Low geographical concentration

We Further Narrowed Down on 38 Sub-sectors and Clusters...

Key clusters: NA





Key sub-sectors: General nursing homes, eye clinics, dental clinics, diagnostic labs, radiology/pathology labs, pharma retailers

Key clusters: NCR, Mumbai,

Bengaluru, Hyderabad and Chennai



Key sub-sectors: K-12 schools, play schools

Key clusters: NCR, Mumbai, Coimbatore, Chennai, Hyderabad

and Pune



Key sub-sectors: Dyes and pigments, bulk and polymers, agrochemicals Key clusters: Mumbai, NCR, Ahmedabad, Vadodara and Surat

Healthcare

Education





Hospitality

Key sub-sectors: Fine dining (standalone), QSRs, fine dining chains, manpower agencies, boutique hotels, guest houses



Electrical Equipment and Components



Auto Components

Key sub-sectors: Engine parts, drive transmission and steering parts, body and chassis, suspension and breaking parts, electrical parts, other equipment, traders

Key clusters: NCR, Mumbai, Kolkata, Hyderabad and Bengaluru



Food Processing/FMCG

Key sub-sectors: Dairy and dairy products, non-alcoholic beverages, consumer foods, poultry, sea food, food and beverage traders

Key clusters: NCR, Mumbai, Chennai,

Hvderabad and Pune



Light Engineering

Key sub-sectors: Casting and forging, medical equipment and devices, pipes, process control instruments, traders Key clusters: NCR, Chennai, Pune, Ludhiana, Bengaluru, Ahmedabad and Raikot

Sub-sectors selected basis the contribution to the overall sector credit demand and risk profiles

...to Create Customized Solutions for Customers...



Restaurants



Challenges Faced: Cash based collections reducing eligibility, a new restaurant takes time to reach positive cashflows

U GRO Approach

Assessment: A combination of Zomato ratings, seats, cuisine served, price points to arrive at eligibility

Cash Flows: If a franchise, then a 3-tranche disbursal – payment to franchisor, infra development, working capital. Payments to start post commencement of operations

Distribution: Tie up with food aggregators like Zomato, Swiggy and assess eligibility through transactional data

Pathology lab



Challenges Faced: Heavy investment in equipment, cash-based collections reducing eligibility

U GRO Approach

Assessment: Cash flow assessment through footfall, online booking, booking register, price list published online

Cash Flows: Leasing module used. Disbursal of funds to the manufacturer by U GRO. Pathology lab owner to pay only

rental per month

Distribution: Tie up with leasing agencies and manufacturers of equipment

... Enabled by an In-house Technology Platform





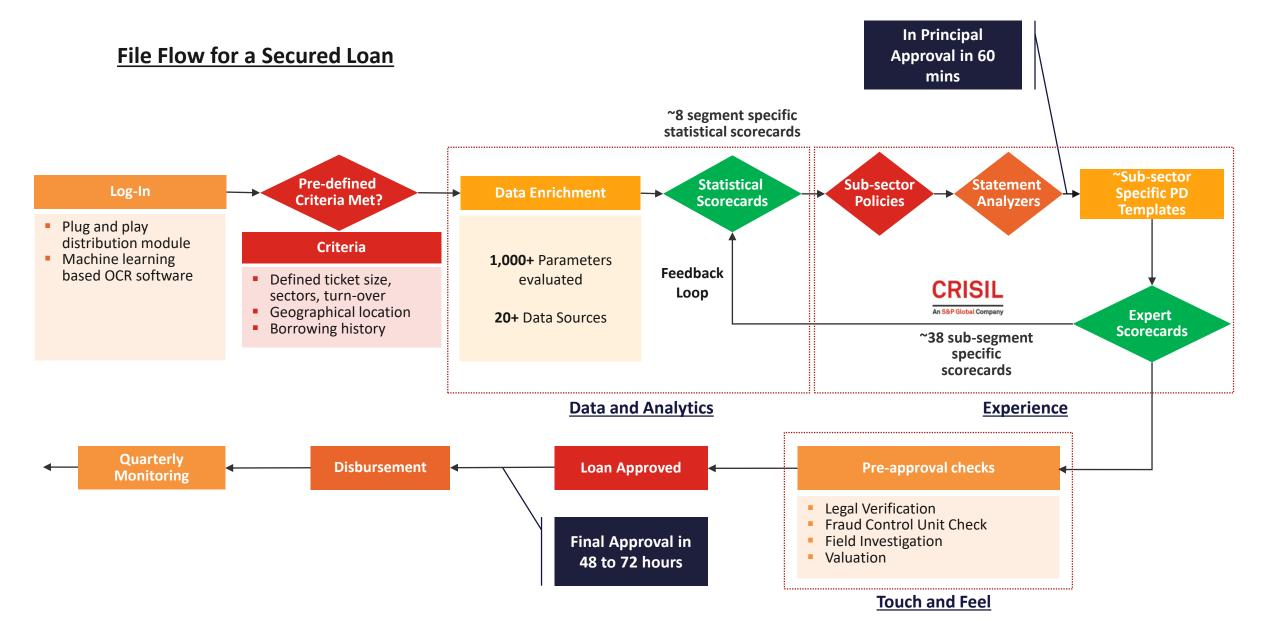




Sectoral Credit Enabled by Technology

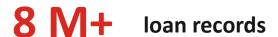
A Seamless, Customized Customer Journey





Data Analysis Based Proprietary 'Sectoral Statistical Score Cards'





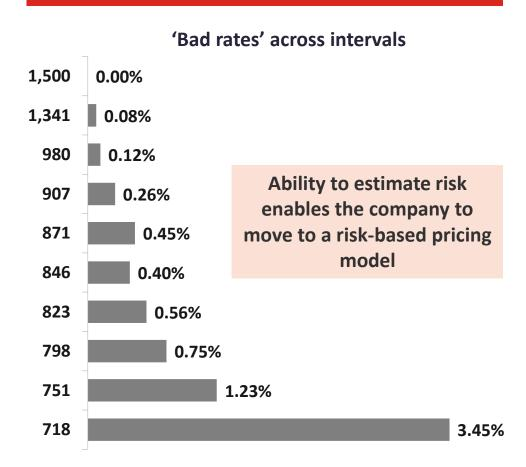
850 parameters per loan

60%+ GINI coefficient

70% 'bads' eliminated by removal of bottom 20% by score



Default rate across score ranges



Supplemented by an Industry First – 'Expert Scorecards' – for all Sub-sectors



Case A: Less than 20 bedded nursing home



Case B: 20-50 bedded nursing home



Case C: 50-100 bedded nursing home



Parameters	Factors	Case A	Case B	Case C
Facility related	Vintage of the entity	20%	15%	10%
	Doctor's Experience	20%	15%	10%
	Arrangement with pharmacy unit	30%	30%	40%
	NAHB accreditation	30%	40%	40%
Operational	Share of IPD revenues in overall nursing home revenue	15%	20%	20%
	Share of insurances cases in overall IPD admissions	15%	20%	20%
	Govt empanelled cases in overall insurance admissions	10%	10%	10%
	Occupancy rate	30%	20%	20%
	Revenue per occupied bed	30%	30%	30%
Financial	Operating margins	15%	15%	15%
	Return on Capital Employed	20%	20%	20%
	Interest coverage	30%	30%	30%
	Asset turnover ratio	20%	20%	20%
	Receivable days	15%	15%	15%

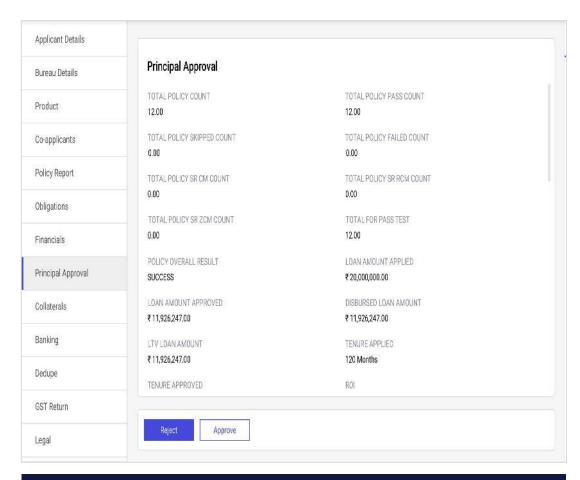
- Combination of operating and financial parameters
- Scorecards developed in consultation with CRISIL market experts
- Methodology
 - 1,000+ personal interviews across 9 locations
 - Responses for over 50+ curated questions for each sub-sector

Sector: Healthcare

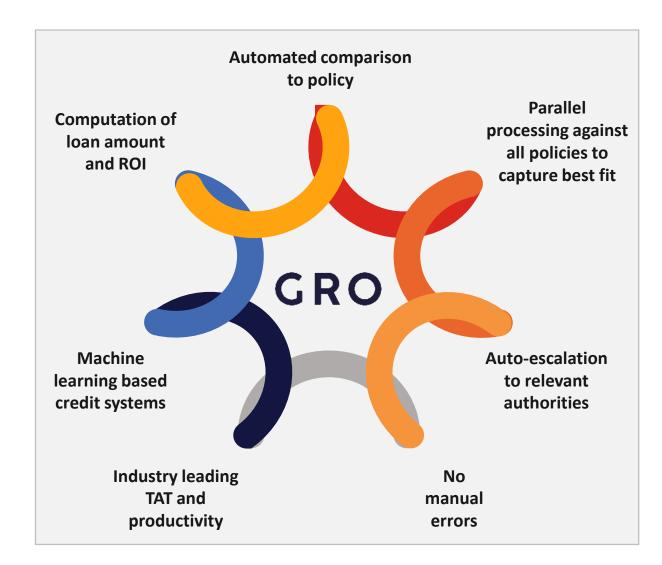
Sub Sector: Nursing Homes

Automated Policy Approvals Reducing Subjectivity in Credit Appraisal





| Highly flexible | Capable of handling complex computations and policies |



Our Product Philosophy



Moving beyond conventional products offered by most NBFCs in the market...

Secured Loans

Mostly long tenor, loan against property

Unsecured Loans

Short term working capital loans

Supply Chain Financing

30-90 day loans against invoices

To create sub-sector specific products by modulating the following attributes to meet customer requirements...



Collateral



Assessment Parameters



Tenor



Loan Structuring



Pricing

...With Tailored Products for Each Sub-Sector



Sector	Sub-sector	Target Segment	Key Insights	Key Propositions
Hospitality	Boutique Hotels	Two/three star mid sized and budget hotels	 Boutique hotels want a convenient and hassle-free loan process Business data available on digital marketplaces Very open to completely digital process 	 Pre-approved loan disbursement based on marketplace data e.g. trivago, MakeMyTrip etc. Parameters for loan decision include online rating, # of rooms, average room rate etc.
	Restaurants and QSRs	Quick service restaurants and fine dining restaurants	 Restaurants with different formats have highly disparate sources of income Broad range of margins across sub-types, affected in particular by owning a liquor license 	 Restaurant format-based eligibility approach - QSR standalone, QSR franchise and fine dining Scorecard approach with higher scores for owned property, liquor license, home delivery
Healthcare	Dental Clinics	Existing dental clinics	 Loan eligibility in this sector is quite margin reliant Dental clinics offering high end, very specialized services have higher margins 	 Procedure based lending approach Liquid Income program available based on specialization of the dentist Parameters for loan decision include doctor's qualifications, clinic vintage etc.
Food Processing & FMCG	FMCG Traders	Kirana shops measuring a minimum of 200 sq. ft	 Outlook and repayment behavior have a strong correlation with shop size and business vintage Volume is very dependent on speed at which they can rotate stock Business and sourcing stability are also of critical importance 	 Loans offered based mainly on floor area and business/shop vintage Further parameters monitored include supplier stability, quantity of stock maintained, inventory turnover etc.

Disrupting the Existing Model with an Approach to Serve the Entire Value Chain of ₹ 100,000 to ₹ 5,00,00,000 Loans to Small Businesses



Current distribution models

- Mostly DSA sourced, branch led model or a feet on street led model
- DSA shares a customer file with multiple NBFCs and has multiple rounds of followups to access financing resulting in low productivity
- Customer relationship with the DSA/FOS resulting in high level of customer churn
- Opex intensive model with almost a linear relationship between opex and disbursals

Turnover: Up to ₹50 Cr Ticket Size: Up to ₹5 Cr

Turnover: Up to₹20 Cr Ticket Size: Up to ₹5 Cr

Turnover: Up to ₹5 Cr Ticket Size: Up to ₹2 Cr

Turnover: Up to ₹1 Cr Ticket Size: Up to ₹50 L

Disrupting the conventional distribution channel

- "Uberized distribution model" increased distribution network of DSAs, CAs, brokers with higher productivity
- Branch FOS to be "relationship managers"

Harnessing Ecosystem based lending

- Access MSMEs through their business ecosystems by partnering with anchors, aggregators
- Assessment of partner transaction data

Reaching Customers directly and digitally

Digital lending on own platform supplemented by pre-qualified leads

Prospering the partnership approach

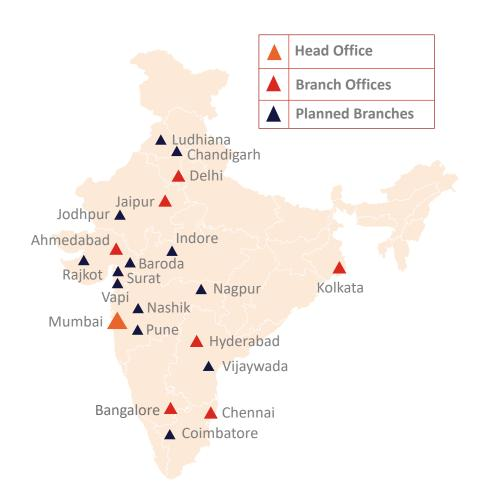
- Partnerships with NBFCs providing ME loans/fin-techs in Tier 2, Tier 3 cities
- Leveraging the distribution network of partners to create a low Opex lending model and be a complete liability solutions provider to them

Traditional Distribution

U GRO "Omnichannel" Distribution

Traditional Channels | A New Approach to the Old...



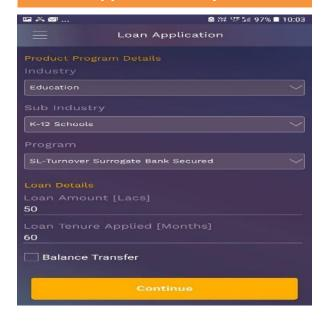


Locations identified through SME cluster analysis and portfolio benchmarking

Partner Selection Criteria

- Rigorous vetting of 1,200+ partners to reach an initial list of 100 channel partners.
- Selection criteria:
 - Track-record of 3+ years
 - Infrastructure Readiness
 - Portfolio performance
- Partners have a track-record of acquiring ₹ 50,000+ M per month
- Channel partners pay an onboarding fee – a first in the industry

Partner App: An Industry First



Value Proposition for Channel Partners

- Lower TAT : In principal approval in 1 hour
- Higher productivity: High conversion (~60%) post the in-principle approval
- Analytics-driven opportunity to cross-sell/top-up within their customer bases
- U GRO co-lends with larger banks, allowing partners to originate larger ticket sizes
- Payment within 7 days resulting in improved working capital management

Growth Channels | Ecosystem Based Lending



Dedicated "Growth Team" to build industry partnerships

Independent vertical headed by the Chief Growth Officer

Each sector to be led by a 'sector head'

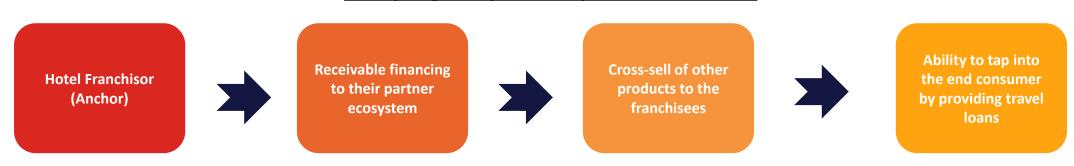
Develop partnerships in prioritized segments with key participants e.g. sector specific lenders, industry bodies

 E.g. Anchor led supply chain financing, partnerships with equipment suppliers

Partnership with a large food aggregator

- Pre-approved program based on data analytics for unsecured & secured loans to restaurants
- Performance data of restaurants partners with U GRO to be shared by the aggregator
 - Vintage, location, ratings/reviews, transactions
- Pay-outs to restaurants routed through an escrow account created for the program

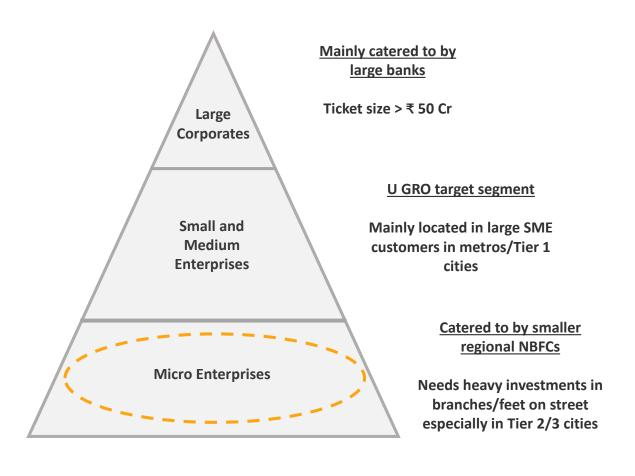
Ability to go deep into the partner value chain



Ability to tap into the partners' network of distributors, dealers, suppliers and then eventually the end customer through an ecosystem-based lending strategy

BFSI Partnership Channels | Ability to service the bottom of the pyramid





Symbiotic partnerships to cater to the MEL segment

Challenges faced by NBFCs:

 Given scale of NBFCs, their regional concentration and the target segment, access to credit for such NBFCs is limited

U GRO Solution:

- Create a steady liability solution for such NBFCs through multiple modes including direct lending, on tap assignment, co-lending and debt syndication
- Joint under-writing by U GRO and the partner NBFC

Advantage to U GRO

- Ability to create a large, granular micro-enterprise book without incurring significant opex
- First loss credit enhancement from the NBFC.

The BFSI partnership channel is U GRO's strategy to cater to the micro-enterprise segment without incurring significant Opex costs

Our Innovation-Driven Digital Lending Platform



Customer Service

Chatbot based, integrated with popular message apps (proposed)

- Completely Digital Customer Servicing
- No reliance on human interrvation
- Web-service based APIs for instant query/request handing over app/web or IVR call

Product Development

To Be

Launched

in Dec 2019

- Sectoral Need Gap **Identification** based on **Perception Maps**
- E.g. Solutions available for **Dentists Loan** (Healthcare → Doctors) & Kirana Shop **Loans** (FMCG → Trading)

Product and Marketing

Innovation driven by Micro-Level **Focus within Sub-sectors**

Sector-Focused Partnerships

- **Ecosystem Players**
- Aggregators
- Web Portals Listings
- **Payment Gateways**
- Marketplaces
- Industry Bodies/Associations

Marketing

- Customer Data Identification
- Push & Pull Marketing **Campaigns**
- Personalised Communication
- Personalised on-boarding journey (ChatBots)

Micro-targeting of customer and partner audiences for onboarding

Direct To Customer Campaigns

- Integrated Marketing Automation **Tool** for campaign delpoyment
- Medium: SMS/Flash Message /WhatsApp/Voice Blasts/Email
- Outbound Calling with loan solutions to optimise conversion

Underwriting/Fulfilment

60 Mins Decisioning – 100% Digital

- Based on Industry First Sector Specific Scorecards
- Pings other Tech Platforms for information gathering and validation via customized APIs
- Assisted models (Outbound Calling) to induce customers to convert
- Outsourced partners to collect documents and meet regulatory compliance

