

REF:INABB:STATUT:LODR:REGU 30:PPT:

May 8, 2019

BSE Limited P.J. Towers Dalal Street Mumbai 400 001 (Attn: DCS CRD)

National Stock Exchange of India Ltd Exchange Plaza, 5th Floor Plot No. C/1, G Block Bandra-Kurla Complex, Bandra (E) Mumbai 400 051

Dear Sirs

Sub: Presentation made to Analysts

We are sending herewith a copy of presentation made to Analysts today, for the information of the Stock Exchanges.

Thanking you

Yours faithfully

For ABB India Limited

B Gururaj

General Counsel & Company Secretary

FCS 2631

Encl: as above

Phone: +91 80 2294 9150 - 54 Fax :+91 80 2294 9148



ANALYST CALL, MAY 08, 2019

Resilient and consistent performance

Q1 2019



Important notices

This presentation includes forward-looking information and statements including statements concerning the outlook for our businesses. These statements are based on current expectations, estimates and projections about the factors that may affect our future performance, including global economic conditions, and the economic conditions of the regions and industries that are major markets for ABB Ltd. These expectations, estimates and projections are generally identifiable by statements containing words such as "expects," "believes," "estimates," "targets," "outlook" or similar expressions.

There are numerous risks and uncertainties, many of which are beyond our control, that could cause our actual results to differ materially from the forward-looking information and statements made in this presentation and which could affect our ability to achieve any or all of our stated targets. The important factors that could cause such differences include, among others:

- business risks associated with the volatile global economic environment and political conditions
- costs associated with compliance activities
- market acceptance of new products and services
- changes in governmental regulations and currency exchange rates, and
- such other factors as may be discussed from time to time in ABB India Ltd's filings with the Securities and Exchange Board of India (SEBI), including its Annual Report.

Although ABB Ltd believes that its expectations reflected in any such forward-looking statement are based upon reasonable assumptions, it can give no assurance that those expectations will be achieved.

Further, Information shared herein inter-alia contains some key financials pertaining to ABB India. ABB India being a listed entity is obliged by law not to share the said information to any one (other than those who are involved in the process and who are bound by Insider Trading Regulation) unless and until the financials are considered and approved by ABB India Board and thereafter announced to stock exchanges as per the listing obligations entrusted upon ABB India. Therefore, privy to this presentation should kindly ensure strict confidentiality of the information shared and discussed herein.



Agenda

Key highlights

Market overview & ABB project wins

Financials



ABB milestones in India



60% of oil and gas produced in India monitored by ABB systems



More than **5,000** connected robots across the globe remotely monitored from ABB Ability Innovation Center



~1,000 connected smart motion devices to digitalize Indian industry



More than **90%** of cement companies have an ABB system in operation



>300 electric locomotives of Indian Railways run on ABB made traction converters



Solutions to build the **biggest** datacenter in the country



Close to **1 million** liters a day of milk production at Asia's largest dairy plant run on ABB systems



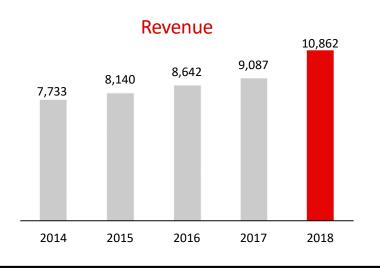
>370 digitalization contracts signed across 80 countries

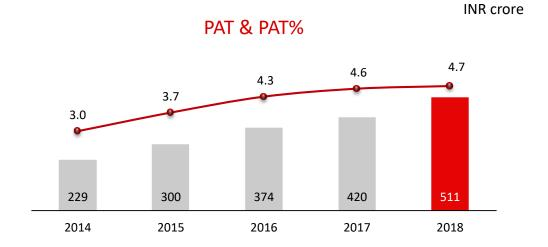


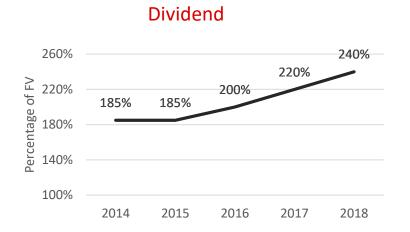
10 out of 13 operational metros deploy ABB technology

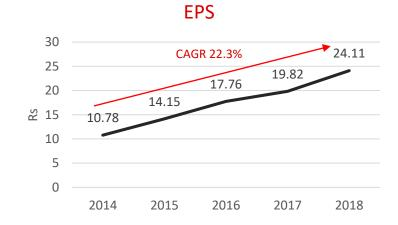


Creating value consistently for all stakeholders









Q1 2019: Resilient and consistent performance

Attractive growth

- Growth across divisions and majority business lines
- Continued growth in base orders, up by 17%
- Value creation through ABB Ability™ digital solutions

Stronger margins

Capacity utilization and revenue mix provided a major step-up in profitability

Optimized capital allocation

- Continued investment in smart factories, R&D, digital, brand
- Attractive shareholder returns

Q1 2019 vs Q1 2018

	D
Orders	Revenue
Rs 1,780 Cr	INR 1,850 Cr
4 %	18%
PBT	PAT
INR 139 Cr	INR 89 Cr
98%	95 %




ABB India – Recent Highlights

Strategic Partnerships and key order wins to accelerate India's growth

India's leading hospitality major deploys ABB's building automation solutions



Creating IoT qualification packs and model curriculum approved by NSDC with NASSCOM



ABB's auto transfer switching technology through the TruOne range at Mangalore airport



Drives for one of the biggest irrigation project Kaleshwaram of recent times



270 Cr order from DLW



Workshop with MSMEs on digital adoption as part of NITI Aayog Sol





Good growth in exports and service portfolio

Export orders up by 38%



Service revenue up by 21%





Accelerating growth in digital

Q1 highlights

Expanding ABB Ability portfolio in India



- Launch of ABB Ability MineOptimize digital solutions for mining companies
- Comprehensive portfolio of electrification, drives and automation solutions, engineering, digital applications and collaborative services

Leveraging digital technology for resurgent sectors



- ABB cyber security solutions for a petro- chemical major
- Digital service order with ABB Ability Expert Optimizer for cement manufacturer

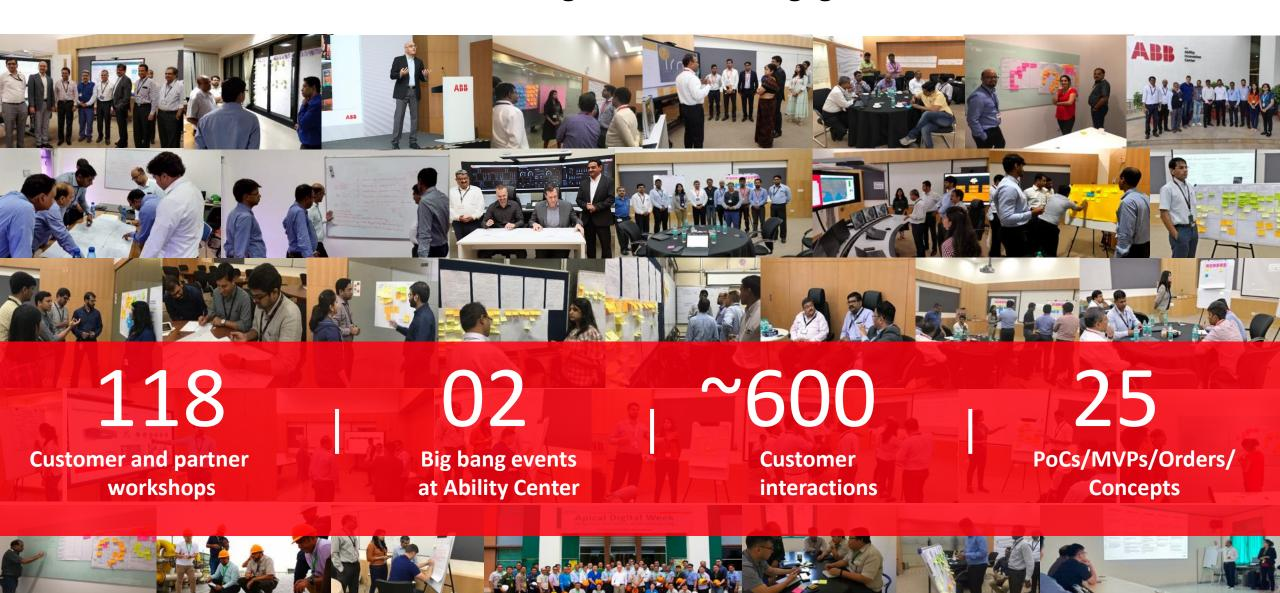
Digital technology to jumpstart India's maritime sector



M Pallonji Logistics to deploy engine diagnostics and advisory software of ABB Ability Tekomer Xpert to increase overall engine efficiency with reliability

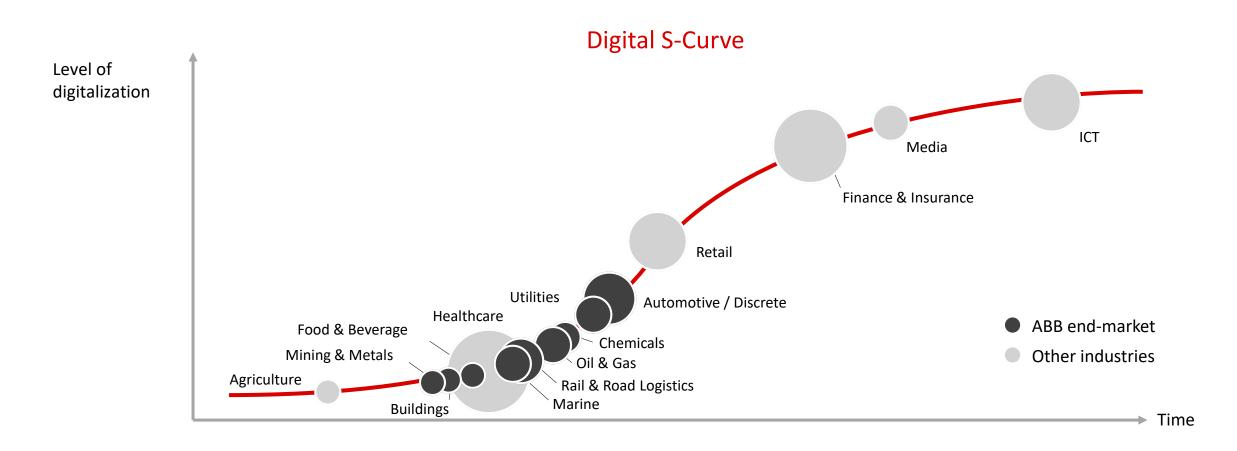


ABB increased three-fold in customer digital solutions engagements



Transformation through digital technologies

Current adoption and potential opportunities





The manufacturing sector is facing new challenges

Inaction is not an option...

Shift in consumer patterns



Increasing price transparency, customized products, batch size one & ever shorter lifecycles

Regulation and traceability



Increasing regulation and compliance measures require full traceability of manufactured goods

Aging infrastructure



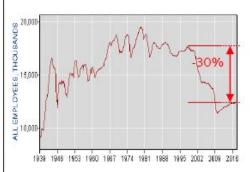
Aging manufacturing infrastructure from predigital area prevalent

Environmental concerns



Societies and new regulations push manufacturers to go green & clean

Aging workforce & skills gap



The manufacturing workforce is growing but far below historical levels

From Product Centric to Customer Centric → Requires

Flexibility, Quality

Increasing Cost Pressure → Requires

Cost Optimization

Enabler for Cost, Quality & Flexibility Improvements



ABB Ability™ Smart Factory solution

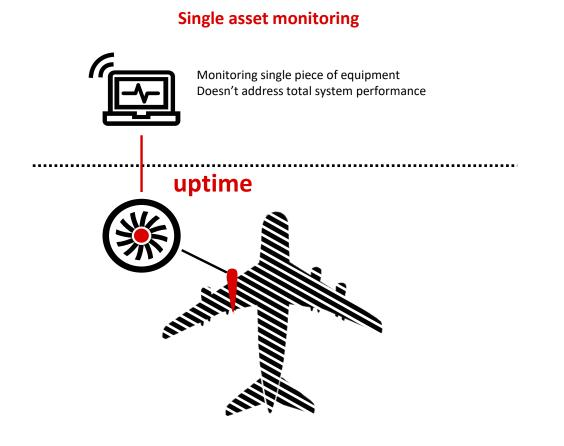
Program to have enhanced customer value proposition





ABB Ability™ differentiation

Own the architectural control points to unlock full digital potential



Ownership of architectural control points

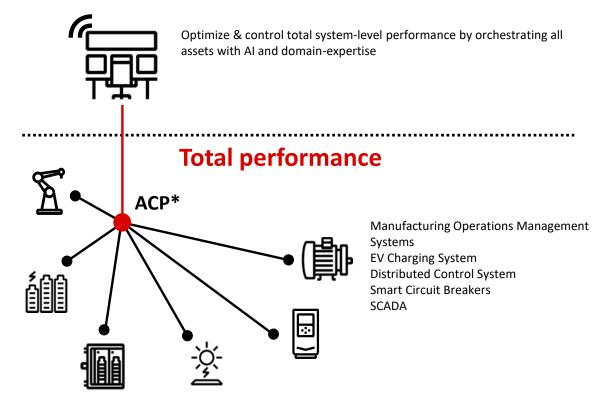
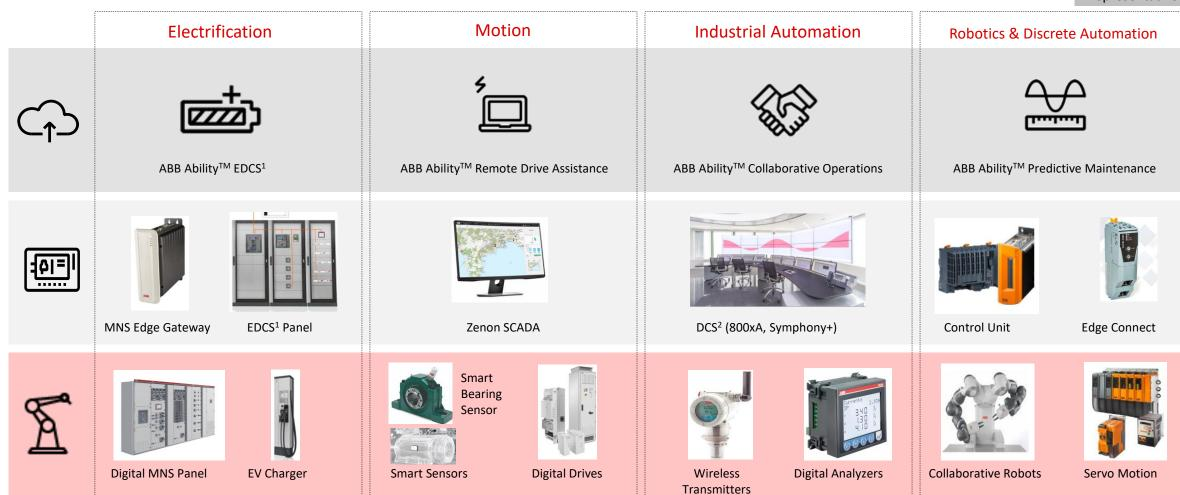




ABB digital portfolio offers industry leading solutions

Representative





Agenda

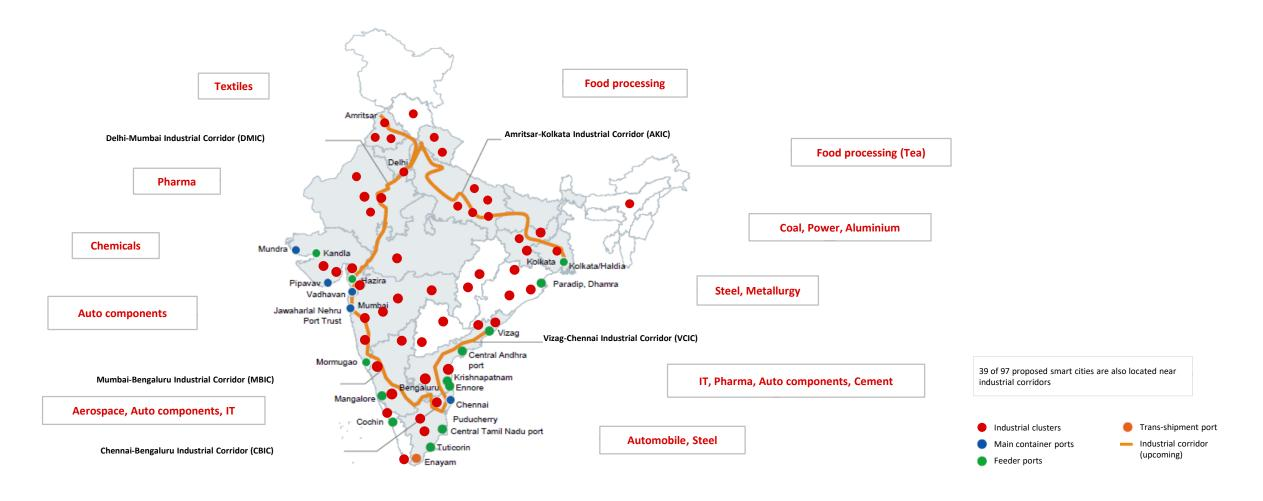
Key highlights

Market overview & ABB project wins

Financials



ABB India story is shaping along nation's growth journey







Pioneering technology leader in digital industries

Influencing the future of how we...

...power



...produce



...work



...live



...move



ABB Ability™

Influencing the future of how we Power

Digitization of Power distribution technologies

Power plant digital automation upgrade in Nepal



ABB MyRemoteCare for utilities for effective remote monitoring






Compact substations to Ring Main Units for access to popular spots e.g. Katra to Vaishnodevi



Influencing the future of how we Produce

Deploy digital solutions to drive safety, productivity & competitiveness

ABB Ability Expert Optimizer for cement manufacturer



Advanced applications for O&G sector





Drives and soft starters for edible oil companies



Influencing the future of how we Work

Technologies that build skills and uplift the workspace

Smart factories with upskilled workforce



First of its kind products launched in India







End to end automation and electrification solutions for one of India's biggest data centers





Influencing the future of how we Live

Creating the backbone for smarter and sustainable installations

Building automation solutions for hospitality major in the capital city



Switching and power safety systems for critical installations like airports and hospitals





Automation and power safety management solutions for retail





Influencing the future of how we Move

Sustainable mobility solutions for various modes of transportation

Customized traction solutions and power distribution panels



First indoor 25kV GIS for Nagpur metro

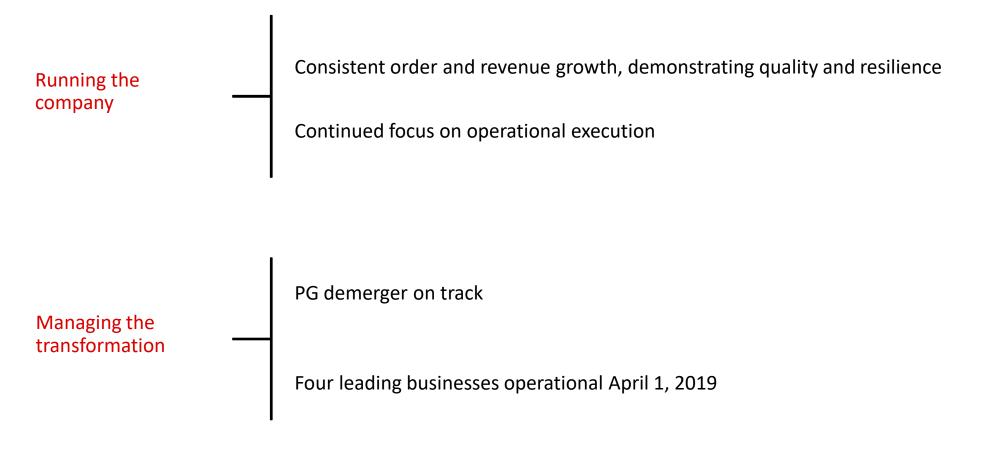


Marine customer day for logistic, coastal authorities





2019 priorities





Agenda


Key highlights

Market overview & ABB project wins

Financials



Consistent and inclusive performance





Slide 26

Financial summary

18% growth in revenue

(INR crore)

Q4, 2018	Performance Indicator	Q1, 2019	Q1, 2018	Change
1,900	Orders	1,780	1,684	+4%
4,227	Order Backlog (end of period)	4,726	5,133	
1,966	Revenue	1,850	1,566	+18%
202	Profit Before Tax (PBT)	139	70	+98%
10.3	PBT %	7.5	4.5	
129	Profit After Tax (PAT)	89	46	+95%
6.5	PAT %	4.8	2.9	
175	Operational EBITA	125	59	+111%
8.9	Operational EBITA%	6.8	3.9	



P&L Statement

(INR crore)

	Quarter ended o	Quarter ended on 31.03.2019		Quarter ended 31.03.2018		Quarter ended on 31.12.2018		Year ended 31.12.2018	
	Amount	%	Amount	%	Amount	%	Amount	%	
INCOME	_								
Revenue from Operations	1,850	100.0	1,566	100.0	1,966	100.0	6,690	100.0	
Other Income	19	1.0	23	1.5	16	0.8	84	1.3	
Total Income	1,869	101.0	1,589	103.1	1,982	100.8	6,774	101.3	
EXPENDITURE	_				_				
Material cost	1,267	68.5	1,078	68.8	1,325	67.4	4,514	67.5	
Personnel Expenses	157	8.5	145	9.3	100	5.1	530	7.9	
Other Expenses	280	15.1	244	15.6	330	16.8	1,162	17.4	
Exchange Rate Variation (net)	1	0.0	10	0.6	(5)	(0.3)	27	0.4	
Depreciation	23	1.3	23	1.4	24	1.2	93	1.4	
Interest	3	0.1	20	1.3	5	0.3	54	0.8	
Total Expenditure	1,731	93.5	1,519	97.0	1,780	90.5	6,379	95.3	
Profit Before Tax (continued)	139	7.5	70	4.5	202	10.3	395	5.9	
Comment to	50	2.7	1.4	0.0	61	2.4	140	2.1	
Current tax	50	2.7	14	0.9	61	3.1	140	2.1	
Deferred Tax	(0.2)	(0.0)	11	0.7	13	0.7	1	0.0	
Profit After Tax (continued)	89	4.8	46	3.0	129	6.5	254	3.8	
Profit After Tax (discontinued)	27		57		69		257		
Total PAT and % of total revenue	116	4.2	102	4.1	198	6.4	511	4.7	



Division performance

Strong execution

INR Crores

	For Q1, 2019			For Q1, 2018				For Q4, 2018		
Divisions	Sales	PBIT	PBIT %	Sales	PBIT	PBIT %	Sales	PBIT	PBIT %	
EP	731	64	8.8	651	67	10.3	748	76	10.2	
IA	361	37	10.2	302	39	12.9	515	73	14.2	
RM	800	79	9.9	597	43	7.2	698	75	10.7	
Total	1,850	141	7.6	1,566	90	5.7	1,966	208	10.6	

In Crores	Order Backlog	C	Capital employed		
	Q1, 2019	Q1, 2019	Q1, 2018	% Change	
Electrification Products	1,411	718	588	22%	
Industrial Automation	1,286	346	345	0.4%	
Robotics & Motion	1,798	269	312	-14%	
Unallocated		1,947	1,757	11%	
Total	4,726	4,137	3,720	11%	

EP – Strong orders driving inventory build up for future growth

RM – Strong order execution driving net working capital reduction

Sales is net of excise duty. Sum of all the segments will not match to total due to unallocated and inter segment sales.



Q1 2019 Segments

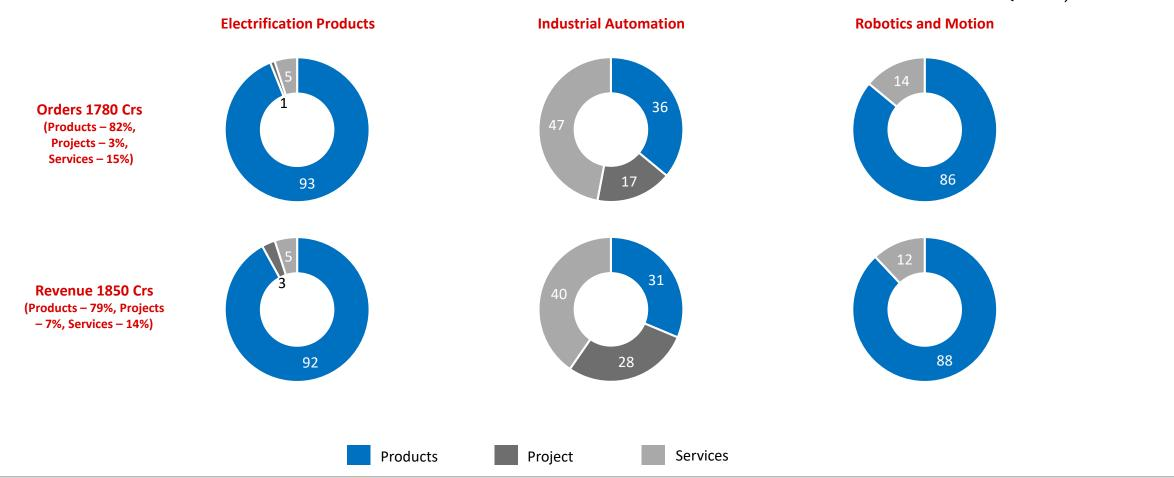
Solid growth for continued momentum

Orders Rs 800 Cr	Revenues Rs 731 Cr	PBIT Rs 64 Cr
Growth across systems and products Traction in distribution, channel partner Exports support solar inverter	Short cycle higher order backlog drives growth	Positive volumes offset by effects of revenue mix, adverse forex & market price challenges in solar
Orders Rs 312 Cr	Revenues Rs 361 Cr	PBIT Rs 37 Cr
Continued order inflow for Advanced Services & Digital offerings Delayed decision in system orders metals & Oil & Gas Sector	Higher backlog supports revenue growth especially from projects	Sustained PBIT in a mixed market
Orders Rs 729 Cr	Revenues Rs 800 Cr	PBIT Rs 79 Cr
Solid growth due to orders from transport, water & automotive sectors Service continues with the traction	Higher revenues from backlog of traction drives supplies to railways and supply of motors to various industries	Capacity utilization, varied customer base & mix support margin expansion
	Growth across systems and products Traction in distribution, channel partner Exports support solar inverter Orders Rs 312 Cr Continued order inflow for Advanced Services & Digital offerings Delayed decision in system orders metals & Oil & Gas Sector Orders Rs 729 Cr Solid growth due to orders from transport, water & automotive sectors	Growth across systems and products Traction in distribution, channel partner Exports support solar inverter Orders Rs 312 Cr Continued order inflow for Advanced Services & Digital offerings Delayed decision in system orders metals & Oil & Gas Sector Revenues Rs 361 Cr Higher backlog supports revenue growth especially from projects Revenues Rs 800 Cr Revenues Rs 800 Cr Higher revenues from backlog of traction drives supplies to railways and supply of motors to various




Share of total orders and revenues by division

Q1 2019, in % terms





Strong cash balance while supporting 18% revenue growth





#