April 26, 2022

BSE Limited

Phiroze Jeejeebhoy Towers, Dalal Street, Fort, Mumbai 400 001

BSE Scrip Code: 540767

Dear Sir(s),

National Stock Exchange of India Limited

Exchange Plaza, 5th Floor, Plot No. C/1,

G Block, Bandra Kurla Complex,

Bandra (East), Mumbai 400 051

NSE Scrip Symbol: NAM-INDIA

Sub.: Investor Presentation

Please find attached the presentation to be made to the Analyst on the financial performance and Audited Financial Results of the Company for the quarter and Financial Year ended March 31, 2022.

Thanking you,

Yours faithfully,

For Nippon Life India Asset Management Limited

Nilufer Shekhawat

Company Secretary & Compliance Officer



Investor Presentation Q4 FY22 April 2022



Highlights

Highest-ever Annual Profit after Tax at INR 7.4 billion (+9%)

FY22 Operating Profit at INR 7.6 billion (+46%)

NIMF has the largest investor base in the Industry
17 million investor folios (+7.0 million in FY22) led by strength in Retail segment

Base of Unique Investors at 12 million (+75%)
NIMF's share of Industry's investors at 36% (vs. 30% as at Mar-21)


Q4 MF QAAUM at INR 2,833 billion - up 24%

Highest-ever dividend of Rs. 11 per share (Interim dividend of Rs. 3.50 and proposed final dividend of Rs. 7.50)

NAM India - Profile

One of the largest Asset Manager in India, with 26 years of track record

NAM India AUM INR 3.46 trillion (as of Mar 31, 2022) Mutual INR 2,774 bn* **Funds** Managed INR 595 bn **Accounts** INR 88 bn **International** Advisory INR 27 bn



^{*} AUM as on Mar 31, 2022

Key focus areas - "Being Future Ready"

Superior fund performance

Consistent improvement in performance of key schemes supported overall market share gains in the quarter

Consolidate our Passive strategy

Dominant position (68% share in market volumes)

Continuously build a strong product portfolio (best-in-the-industry)

Expansion of non-MF businesses

- AIF & PMS businesses
- Leverage NLI's parentage to grow Offshore segment
- Only AMC to offer Indian investors access to Japan, Hong Kong and Taiwan markets

Leverage robust "Phygital" infrastructure

Friendly, Futuristic and **Frictionless**

Cater to digital native millennials as well as new adopters

~90% transactions are executed through paperless platforms

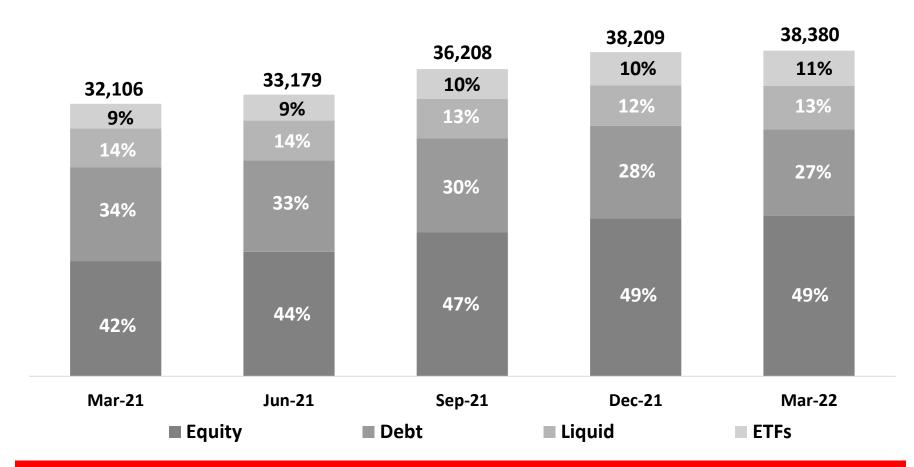
Profitable growth strategy with an "Investor First" philosophy



Industry AUM Trend

Quarterly AUM

Industry AAUM (INR bn)



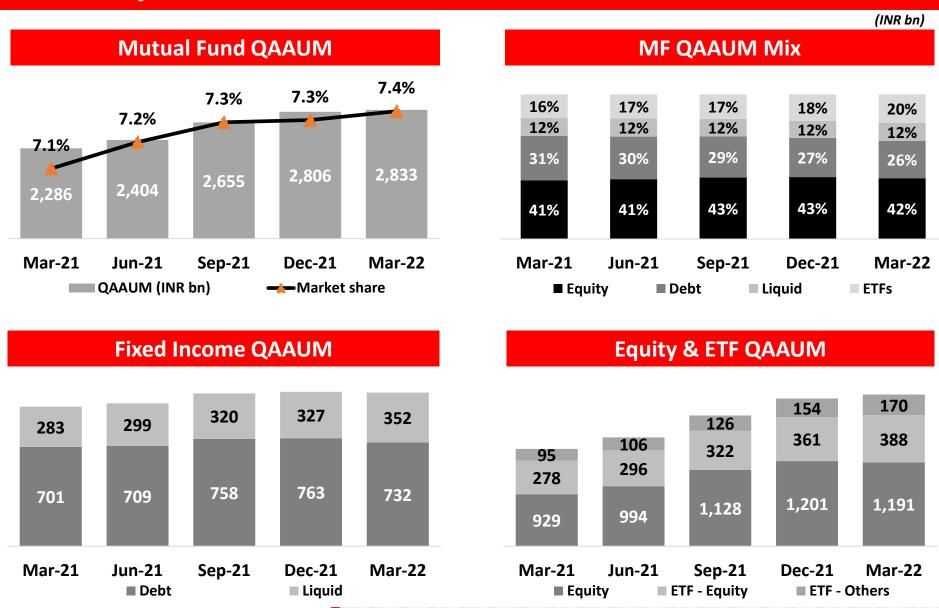
YoY growth led by equity & passive funds, while fixed income assets saw marginal fall; net flows in equities grew at a strong pace in FY22



^{*} Quarterly Average Assets under Management

NIMF - AUM Trends

Quarterly trends



^{*} Quarterly Average Assets under Management



"Investor First"

"Investor First" remains the core philosophy

Launched innovative schemes and further expanded product suite

- □ Successfully completed 7 NFOs (incl. Taiwan Equity Fund, Flexi Cap Fund, Nifty Auto ETF and Silver ETF)
- Garnered assets of approx. INR 40 billion from more than 275k investors
- Through these products, investors can seek exposure to new asset categories and diversify their portfolio through a risk-efficient strategy

Robust pipeline to further strengthen both active and passive offerings

Nippon India Innovation Fund

Nippon India

NASDAQ 100

Index Fund

Nippon India S&P **Europe 350 Index Fund**

Nippon India Intelligence FoF

Nippon India S&P EV Index Fund

Nippon India Target Retirement Fund 2040 FoF

Artificial

Nippon India Nifty AAA PSU Bond Plus SDL - 50:50 Index Fund (Maturity <4 years)

Nippon India Nifty AAA PSU Bond Plus SDL - 50:50 Index Fund (Maturity <11 years)

Nippon India Nifty AAA PSU Bond Plus SDL 4 years Recurring **Index Fund**

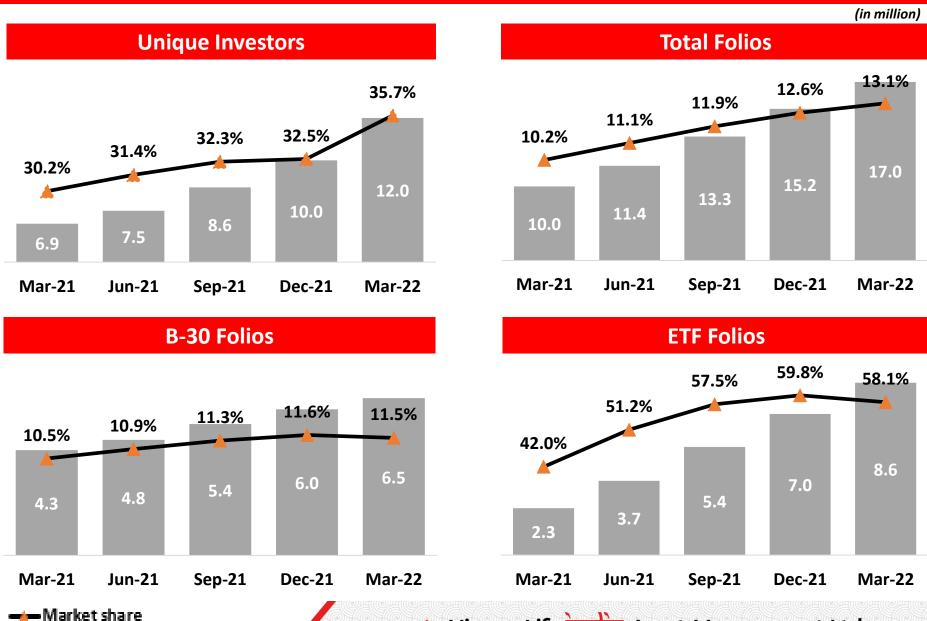
Nippon India Nifty AAA PSU Bond Plus SDL 6 years Recurring **Index Fund**

Nippon India Nifty Alpha Low Volatility 30 Index Fund

^{*} Draft schemes filed with SEBI

Retail Execution

Largest investor base in the Industry

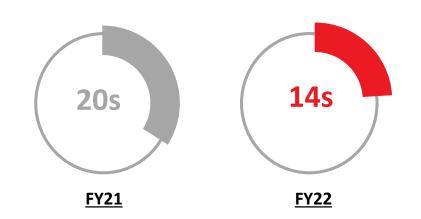


Strong pace of investor acquisition continues

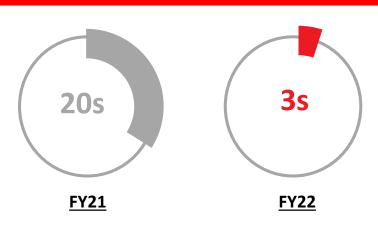
A new Digital Purchase every...

12s 7s FY21 FY22

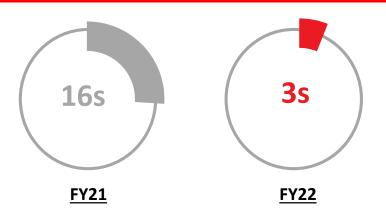
A new SIP Purchase every...



A new folio added every...



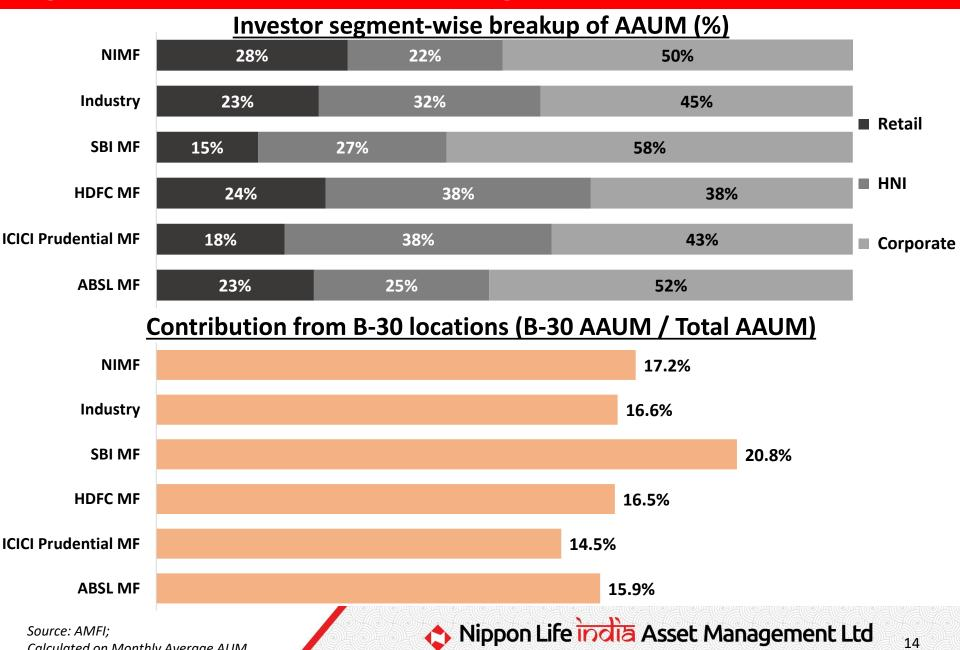
A new ETF folio added every...





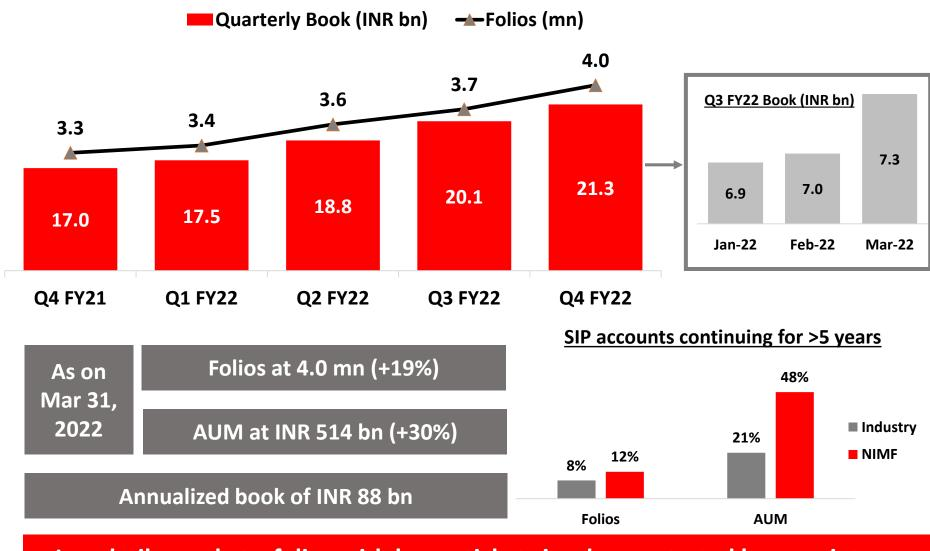
^{*} Frequency in seconds calculated with assumption of 252 days in a year

Higher share of Retail & B-30 segments



Calculated on Monthly Average AUM

Systematic Transactions



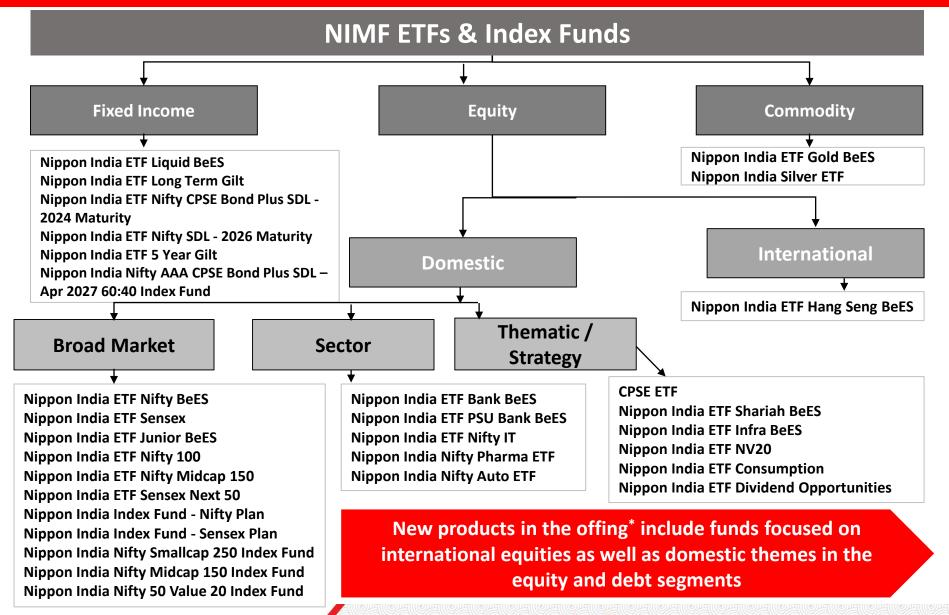
In volatile markets, folios with lower ticket size demonstrated longer vintage

Source: Internal Systematic Book is based on actual cash received



ETF - Leveraging first mover advantage

Comprehensive portfolio of Passive Funds



Nippon Life india Asset Management Ltd

Leadership position maintained

Largest bouquet of 25 ETFs in the industry across Equities, Debt & Commodities

~68%

58%

14%

INR 558 bn

INR 66 bn

Volume Share*

Share of folios

Market Share

ETF QAAUM

Gold ETF QAAUM

NSE volume (Jan - Mar 2022) (INR mn)**

Mutual Funds	Nifty 50 ETFs	Nifty Bank ETFs & Nifty Private Bank ETFs	Gold ETFs	Liquid ETFs
NIMF	679	407	264	1,577
SBI MF	157	63	55	-
Kotak MF	16	64	38	-
ICICI Prudential MF	83	40	43	104
HDFC MF	20	1	38	-
Others	66	3	6	29
Total	1,021	576	444	1,710
'Industry Avg.' (excl. NIMF ETF)	21	15	18	67
NIMF's volume (vis-à-vis 'Industry Average')	32x	26x	15x	24x

NIMF remains the Category leader - ETFs with highest liquidity in the Industry

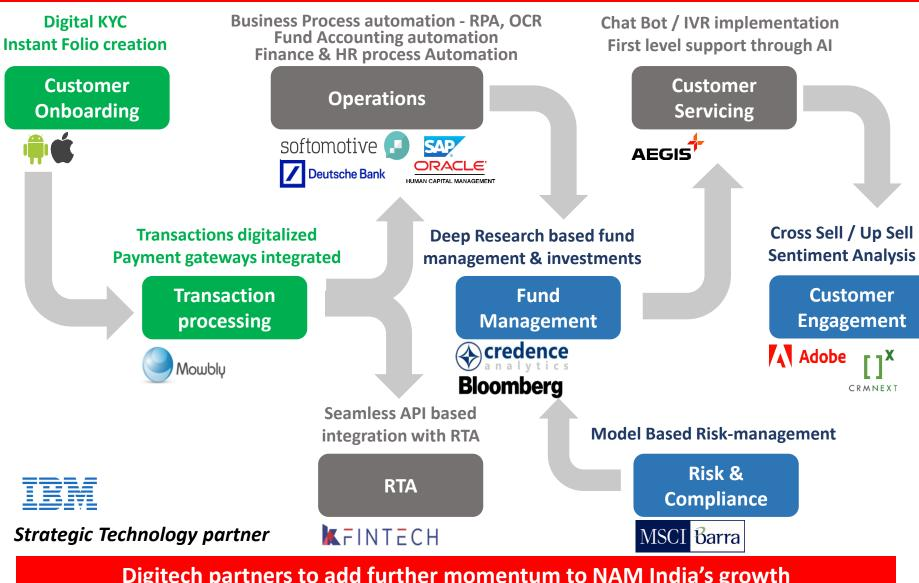


^{*} Share in ETF volumes on the NSE and BSE

^{**} Average Daily Turnover

Digital initiatives

Building Digitech Ecosystem



Digitech partners to add further momentum to NAM India's growth



All-new NIMF App - For today's investors & their diverse needs!





NIMF Investor App - Invest in Experience First & Funds Subsequently

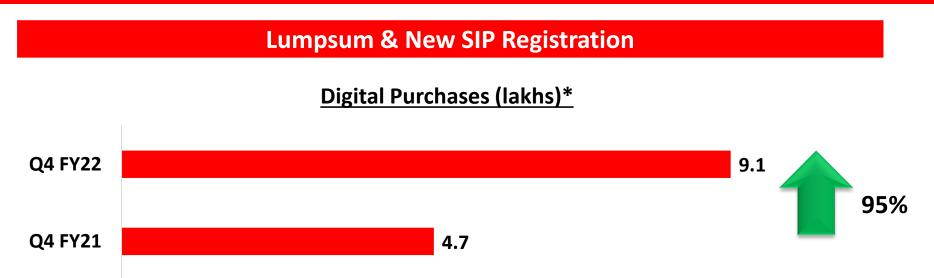
A new-age app that is styled for millennials & simplified for the current investor base

Next level, simplified and intuitive interface coupled with new age features and capabilities providing a best in class, enhanced digital experience

Keeping e-commerce best practices at its heart contemporary design, product discovery, aided decision making and customized experiences based on Analytics



Digital Business



- □ 9+ lakh digital new business transactions (Purchase + New SIP Registrations) in Q4 FY22
- □ Digital (New Purchase and SIP registrations) transactions crossed **3 million** (+63%) in FY22
- □ Digital contribution-to-total NIMF purchase transactions stood at **58%** in FY22
- □ Digital SIP registrations contributed 47% of the total new SIPs registered in FY22

^{*} Including New SIP registrations

^{*} Digital purchases through NIMF-owned Digital assets and digital integrations with distribution partners

Key initiatives undertaken in Q4 FY22

Performance Campaigns reaching new horizons



One of the first to partner with Google on their Beta product -Performance Max which achieved exceptional results



A complete 360⁰ integrated campaign structure leveraging networks outside GDN, DV 360 and Adobe



Geotargeted campaigns with regional affinity products backed by Analytics



End to end Vernacular campaigns in Hindi on Facebook and Google networks helped reaching new target segments



Expansion of performance campaigns to YouTube and Instagram to get purchase transactions



Targeted Cost Per Acquisition campaigns on GDN helped in reducing overall CPAs

Successful use of Adobe Suite to increase quality & quantity



Successful launch of Nippon India Silver ETF & Silver ETF FOF



Real time, Sensex linked mailers with real time updated dynamic fields

Rich Media SMS for increasing transaction rate



Adobe campaigns across all digital channels (email (along with Hindi content), SMS, App Push, Partner Co-Branded)



Customized paid campaigns to arrest leakages through redemption by customizing the purchase journey with the help of Adobe Target



360 ⁰ integrated Adobe campaigns leveraging GDN and Facebook for maximizing purchase transactions

Digital Ecosystem - Enhancements

Platform Experience



Net Banking for Corporate Transactions: Bringing ease, convenience and real-time instantaneousness in payments of corporate transactions on Corporate Invest Easy Portal.



Future-dated Switch Transaction: Investors can now schedule and execute switches on the NIMF website for any day in the future. The objective is to retain AUM from investments made in FMP schemes / Closed ended schemes



DIY feature for Grievance Redressal: A self-serve feature that provides investors with information on Grievance Redressal Process and a do-it-yourself window to raise service requests from Digital Assets, coupled with an option to reach SEBI in case of non-satisfactory service or response

Distribution



Strong Distribution

Total base of empaneled distributors rose to over 84,300

81

Banks







Deutsche Bank





95

National Distributors









82

Alternate (incl. PSU banks)









~84,100

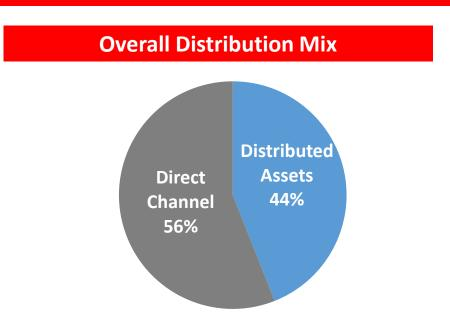
Mutual Fund Distributors

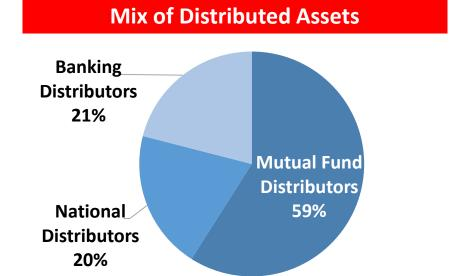


Large base of MFDs - one of our biggest strengths

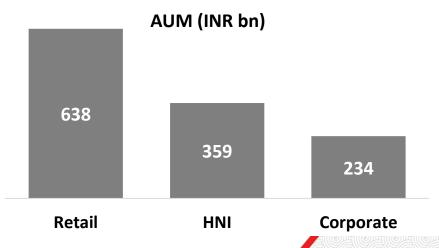


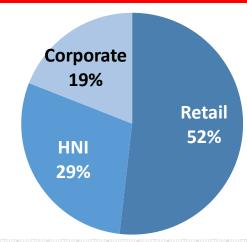
Leveraging partnership with MFDs





Distributed Assets (investor-wise)





Source: AMFI; Calculated on Monthly Average AUM

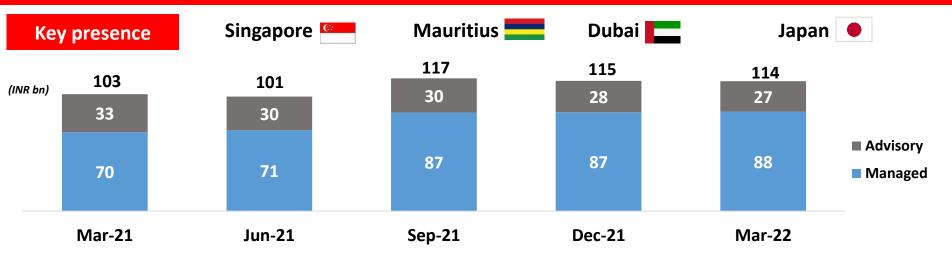
Other Businesses



Nippon India Alternate Investments (NIAIF)

- □ NIAIF delivered consistent long-term investment performance across asset classes
- □ As on March 2022, raised commitments of INR 45 billion across funds
- □ Real estate mandates
 - □ Fully committed the Real Estate mandates of offshore investors
 - ☐ Made 5 complete exits in Real Estate portfolios during the year
- Nippon India Digital Innovation Fund
 - □ Undertaken final closures and raised commitments of over \$100 million
 - □ Fund is invested across 6 underlying VC funds; approval in place for 3 more investments
- □ Equity
 - □ Final closure of the 6th equity scheme ("Champions of 21st century")
 - Launched 7th equity scheme ("Reimagine India Opportunity")

Offshore Business - Creating 'expressways' globally



Other International Tie Ups



ETFS Reliance India Nifty 50 ETF



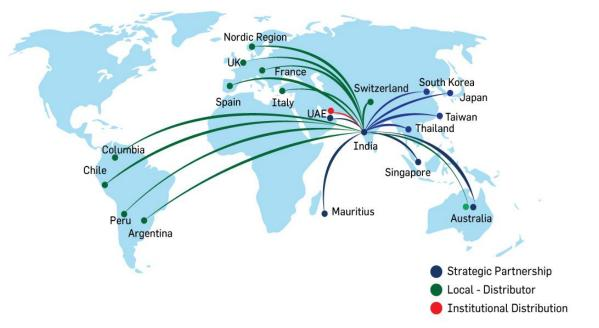
Godo Kaisha Genkai India Investment*



Bualuang Bharata Fund



Nippon India Taiwan Equity Fund





ESG Focus



ESG at NAM India

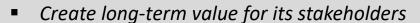
Comprehensive framework that will guide the policies, processes and responsible investment practices

Vision



To create a sustainable future for our stakeholders by integrating environmental, social and governance (ESG) principles into our business operations, investment processes and stewardship

Mission



- Ensure holistic integration of a responsible approach in its investment processes
- Maintain the highest standards of ethics and accountability in its operations
- Build a high potential workforce and invest in talent acquisition, development, and retention
- Foster wellbeing and safety of all its employees
- Implement sound systems to manage climate risks and opportunities for business and operations
- Manage environmental impact of its operations
- Ensure financial independence amongst stakeholders by promoting financial literacy
- Create a culture of inclusive growth by ensuring continued support to local communities

NAM India's social responsibility theme and commitment is aligned with the United Nations' Sustainable Development Goals (SDGs)



Responsible Investment at NAM India

As a UN PRI signatory, NAM India took several steps to integrate ESG parameters in its investment processes; multiple initiatives were implemented during Q4 FY22



Proprietary ESG Framework

- Enables ESG integration in investment decision making and monitoring
- Based on industry-best practices and recommendations by international experts



Launch of an ESG Dashboard

- Provides a snapshot of ESG performance and scores across different sectors in a single window
- Built-in functionality to conduct deep-dive analysis through sector specific tabs



ESG Research and Analysis

- Uses sector specific ESG reports to conduct in-depth analysis
- Monitors fund performance using reports for individual companies from reputed international vendors
- Dedicated interactions with ESG leaders at reputed brokerages

ESG Initiatives

Environment

Environment Consciousness:

- NAM has put controls in place to monitor its energy consumption and water consumption on a monthly basis
- Measures are being taken to sensitise its employees towards resource conservation
- Sensor-based taps have been installed at NAM's offices to optimize the water utilization
- NAM India is in the process of monitoring its paper consumption and is taking active steps to minimize paper consumption

<u>Policy Implementation:</u> NAM is in the process of implementing its Environment Policy

Social

Community Development Programs

- NAM has undertaken a project (in collaboration with Edelgive Foundation) to support Sustainable Livelihoods Initiative in South Odisha and, in turn, enhance the income levels of 21,000 households
- An initiative with Tata Institute of Social Sciences has been implemented to work towards health promotion, address malnutrition and enhance skills, as well as eradicating poverty through sustainable livelihoods. The program will touch 2,000+ tribal community members
- In collaboration with TERI, NAM is working towards integrated development of schools and community for environment sustainability and social development

<u>Policy Implementation:</u> Formal Supplier Code of Conduct, Human Rights and Stakeholder Engagement Policy

Governance

Innovation in Technology:

- Virtualisation: all datacenter devices are virtualized wherever the opportunity exists
- Green Datacenters: ensure use of environment-friendly Novec gas, with minimum global warming potential
- Enhancing Data Security: NAM
 India has implemented multi-factor authentication across all access points to ensure higher level of security

Responsible Investment: NAM India is in the process of formalizing its Responsible Investment framework to integrate ESG in fund management decision making

Financial Overview



Financial Summary

<u>Consolidated</u>							(1	NR mn)
Particulars	Q4 FY22	Q4 FY21	Change (YoY)	Q3 FY22	Change (QoQ)	FY22	FY21	Change (YoY)
Revenue from Operations	3,380	3,019	12%	3,385	-	13,066	10,621	23%
Operating Expenditure	1,381	1,441	-4%	1,335	3%	5,470	5,423	1%
Fee & Commission	160	141	13%	118	35%	513	432	19%
Employee benefits	745	654	14%	729	2%	2,903	2,713	7%
Finance cost	11	10	17%	7	71%	38	44	-14%
Other Expenses	396	566	-30%	417	-5%	1,743	1,901	-8%
Depreciation	69	71	-3%	65	7%	272	333	-18%
Core Operating Profit	1,999	1,578	27%	2,051	-3%	7,597	5,198	46%
Other Income	345	601	-43%	304	13%	2,290	3,572	-36%
Profit before Tax	2,344	2,179	8%	2,355	-	9,887	8,770	13%
Profit after Tax	1,749	1,668	5%	1,741	-	7,442	6,803	9%
Standalone								

Standalone

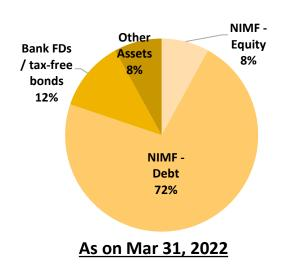
Particulars	Q4 FY22	Q4 FY21	Change (YoY)	Q3 FY22	Change (QoQ)	FY22	FY21	Change (YoY)
Revenue from operations	3,140	2,798	12%	3,150	-	12,140	9,865	23%
Core Operating Profit	1,938	1,520	28%	1,973	-2%	7,310	5,038	45%
Profit after Tax	1,706	1,574	8%	1,689	1%	7,112	6,494	10%

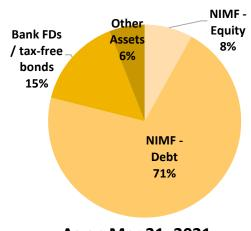


Financial Assets

Constituents of Financial Assets

(INR mn)	Mar 31, 2022	March 31, 2021	
Investment in NIMF's schemes	27,090	23,496	
- Equity	2,694	2,403	
- Debt	24,396	21,093	
Bank FDs and tax-free bonds	3,995	4,515	
Other assets	2,706	1,765	
Total	33,790	29,776	

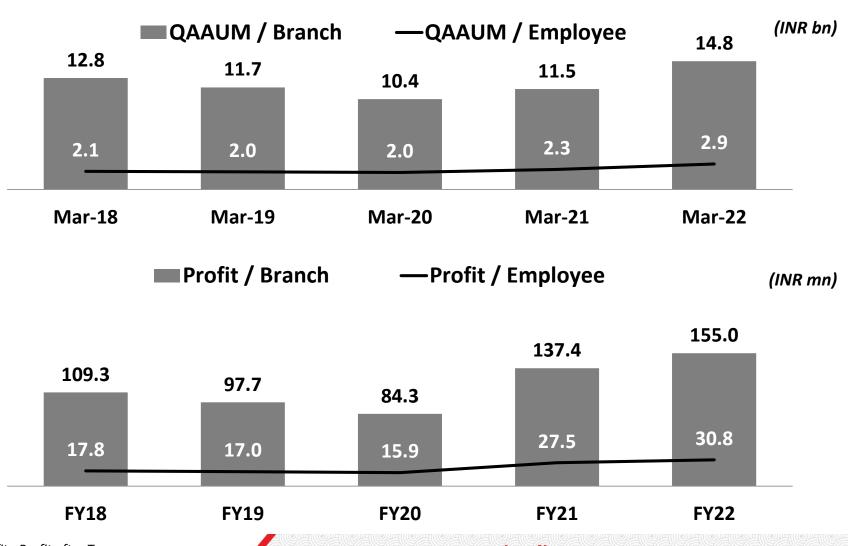




As on Mar 31, 2021

Operating Metrics

Benefits from operating leverage to manifest as AUM increases

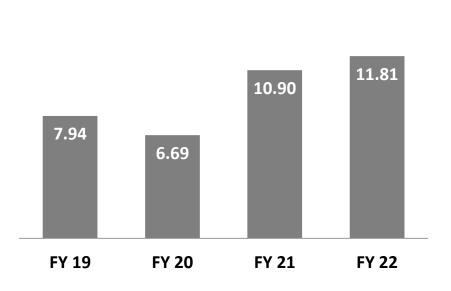


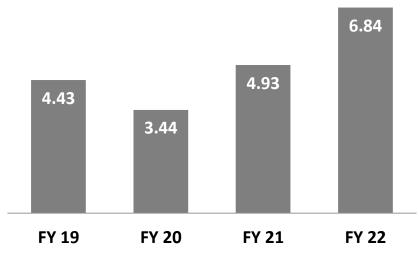
^{*} Profit - Profit after Tax

Dividend History



Dividend Payout (INR bn)



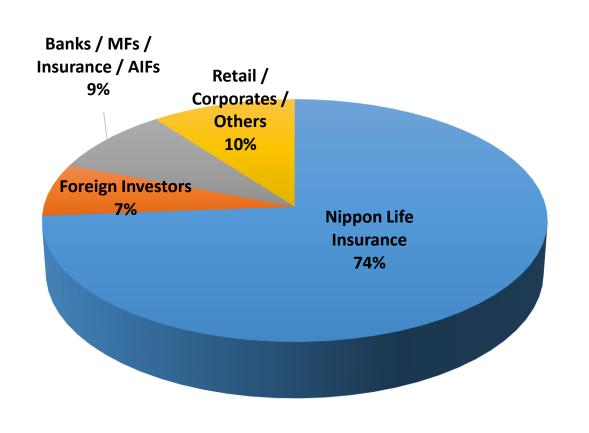


Total Dividend INR 11 per share in FY22

96% of FY22 earnings shared with shareholders

Cumulative dividend of INR 34 bn in last 8 financial years

Shareholding Pattern



As on Mar 31, 2022 NAM India has a base of over 169,200 holders

Constituent of
S&P BSE 150 MidCap Index
S&P BSE 200
S&P BSE 250 LargeMidCap Index
S&P BSE 400 MidSmallCap Index
S&P BSE 500
S&P BSE AllCap
NIFTY LargeMidcap 250
NIFTY Midcap 100
Nifty 200
Nifty 500
Nifty High Beta 50
Nifty MidSmallcap 400
Nifty Midcap 150
Nifty Total Market
Nifty500 Multicap 50:25:25



Thank you for your time! Stay safe!

Annexure

About Nippon Life Insurance

Profile

Nippon

Life

- □ Fortune 500 company (Rank 111 in 2021)¹
- □ Japan's largest private life insurer & one of the largest in the world²
- □ Total assets over US\$ 774 bn³
- □ 58 Asset Management related & 21 Insurance related operations worldwide⁴

Asset Management Shareholding - 73.8%⁵

Presence in India

Life Insurance Shareholding - 49.0%⁵

16.8% 15.3% 8.6% 7.8% 7.4%

Key Fig	ures
Premium income	¥5,190.1bn (FY2021)
Core operating profit	¥475.6bn (FY2021)
Total assets	¥87,847.5bn (Dec-2021)
Solvency margin ratio	1,159.0% (Dec-2021)
Number of insured persons ¹¹	14.47 million (Mar-2021)
Sales representatives ¹²	63,815 (Mar-2021)

- 1. www.fortune500.com 2. Company disclosure and the Life Insurance Association of Japan 3. 2021 March Financial Results of Nippon Life, USD1=JPY110.58 4.2021 Annual Report of Nippon Life
- 5. bseindia.com Dec 2021 6. 2021/March. Excluding Japan Post Insurance. Company disclosures and the Life Insurance Association of Japan

Life

- 7. Nippon Life represents the sum of Nippon Life, Taiju Life and Nippon Wealth Life 8. Dai-ichi Life represents the sum of Dai-ichi Life, Dai-ichi Frontier Life and Neo First Life
- 9. Sumitomo Life represents the sum of Sumitomo Life and Medicare Life 10. Prudential Financial represents the sum of Prudential Life, Gibraltar Life and Prudential Gibraltar Financial Life

Prudential 10

Financial

11. The sum of Nippon Life, Taiju Life, Nippon Wealth Life and Hanasaku Life 12. The sum of Nippon Life and Taiju Life

Dai-ichi Life⁸ Meiji Yasuda Sumitomo⁹

Life

Nippon Life Group



Nippon Life

Nippon

(73.8%)

Domestic Insurance Business Asset Management Business Taiju Life (82.6%)Life India Asset 大樹生命 Nippon india Mutual Fund Revenues from insurance and Management 📤 日本生命グルーフ reinsurance premiums (FY2020-21): \$3.8bn AUM (2021): \$54bn1 Nippon Wealth Life **Nissay Asset Management** (85.1%)(100.0%)ニッセイ・ウェルス生命 Revenues from insurance and AUM (2021/12): \$287.9bn reinsurance premiums (FY2020-21): \$2.5bn The TCW Group Hanasaku Life (27.5% by subsidiary²) (100%)AUM (2021/12): \$264.5bn **Post Advisory Group Retail Agent** Post Advisory Group (19.0% by subsidiary²) Life Salon AUM (2021/12): \$17.7bn (100.0%)Life Plaza Partners **DWS Group** (100.0%)(5.0%)**HOKEN110** AUM (2021/12): \$1.1 Tn (100.0%)



Source: Company filings, Company webpage, SNL

Notes: USD1=JPY114.89; USD1=INR74.47(as of Mar 2021); USD1=AUD 1.3788; USD1=THB33.53; USD1=IDR14,200; USD1=EUR1.1346 (as of Dec 2021)

- 1. AUM represents total AUM of mutual fund and portfolio management business as of Sep 2021
- Held by Nippon Life's fully owned subsidiary Nippon Life Americas, Inc.
- 68.34% held by Nippon Life's equity-method affiliate PT Sequis, in which Nippon Life holds 29.26% of the total voting rights. 0.01% is held directly by Nippon Life



Board Of Directors

Profile of Board Members...



General Ved Prakash Malik (Retd.) (Independent Director) has worked in the Indian Army as Chief of the Army Staff from October 1, 1997 to September 30, 2000. He had dual responsibility of being an advisor to the Government as well as commander of 1.2 million strong Indian Army to fulfill its national role and assigned missions. During the service at Indian Army, General Malik was bestowed with prestigious awards like Ati Vishishta Seva Medal (1986) and Param Vishita Seva Medal (1996). He has also received 'Excellence in Leadership Award' by Atur Foundation, 'Pride of Nation Award' by Doon Citizens Council and 'Distinguished Fellowship' by the Institute of Directors, New Delhi (1999).



Ms. Ameeta Chatterjee (Independent Director) has over 18 years of corporate finance experience in developing, managing and executing infrastructure projects across sectors in India and UK. After starting her career with ICICI Limited in 1995, she moved to KPMG to set up their infrastructure related Corporate Finance team. During her 8 years with KPMG, she gained experience across various sectors including health, education, Public Private Partnerships etc. In 2010, she moved to corporate sector as GM - Investments & Acquisitions at Leighton India Contractors Pvt. Ltd where she worked on various joint venture projects & also oversaw the finance, tax and secretarial matters. Since September 2011, she has been working as an independent consultant advising companies on strategic growth, India entry strategy etc.



Mr. Ashvin Parekh (Independent Director) is a qualified Chartered Accountant and has set up the advisory firm that provides services to the Boards and the management of BFSI companies. Mr. Parekh retired as a Senior Partner from Ernst & Young in June 2013. Earlier, Mr. Parekh was the ED of Deloitte Touche Tohmatsu India Pvt. Ltd. Mr. Parekh has also held senior positions in Arthur Anderson, PwC, KPMG and Hindustan Lever. Mr. Parekh has worked in the United Kingdom, Dubai, Australia, Germany and the US for about 11 years. He is registered with the World Bank and the Asian Development Bank as an expert in the financial services sector. He has worked on gamut of areas like business strategies, corporate planning, institutional strengthening and business transformation across industries including banking, insurance, pension and capital markets. He has been a member of several committees set up by the Ministry of Finance, RBI, IRDA and SEBI. He is also a member of industry bodies and associations namely CII, FICCI and ASSOCHAM.



Mr. B. Sriram (Independent Director) has 37 years of experience in all areas of Banking and Finance. He joined State Bank of India as a Probationary Officer in December 1981, and has held various key assignments within the Bank and the Group in Credit and Risk, Retail, Operations, IT, Treasury, Investment Banking and International Operations. His rich experience includes stints as Managing Director & CEO, IDBI Bank Ltd. (from June 30, 2018 to September 29, 2018), Managing Director, State Bank of India (from July 2014 to June 2018), Managing Director, State Bank of Bikaner & Jaipur (from March 2013 to July 2014).

Profile of Board Members



Mr. Minoru Kimura (Associate Director) serves as Managing Executive Officer, Head of Global Business at Nippon Life Insurance (Nippon). In his 32-year professional career with Nippon, he has engaged in corporate planning for more than 10 years. Also, he has worked for Nissay Asset Management in investment planning for 5 years from 2010 to 2015. Other than above, he has also spent his professional career with Nippon Deutsche Asset Management (Europe) and NLI Investments (Europe), where he carried the position of CEO for 4 years (2003 to 2007). He has engaged in Head of Asia Pacific at Nippon for 2 years (2018-2020) and Regional CEO for the Americas and Europe for 2 years (2020-2022).



Mr. Tomohiro Yao (Associate Director) is Regional CEO for Asia Pacific and Head of India at Nippon Life Insurance (Nippon). He is responsible for operations in the Asia Pacific. He is a seasoned professional with over 25 years of experience in the life insurance industry. He has extensive knowledge of Planning & Research and Global Business Planning at Nippon. In 2011 he assumed charge as Executive Assistant to the Chairman of Life Insurance Association, Japan for 2 years. Following which, he was engaged in Nippon's Global Business Planning, leading Nippon's international M&A strategy. He was also responsible for driving Nippon's overseas insurance businesses including India, mainland China as well as the US. He holds a degree of B.A. (Law) from Kyoto University and an MBA from Wharton School, University of Pennsylvania.



Mr. Akira Shibata (Associate Director) currently serves as the General Manager / Global Business Planning Department at Nippon Life Insurance (Nippon). In his 20-year professional career with Nippon, He has engaged in Finance Planning & Management business for 3 years. Also, he has been engaged in Public & Investors Relations for 3 years. Other than above, he has also spent his professional career in the Nippon's U.S. group insurance subsidiary, Nippon Life Insurance Company of America, where he carried the position of Vice President for 4 years (2008 to 2012).



Mr. Sundeep Sikka (Executive Director & CEO) has held both Vice-Chairman and Chairman positions of the industrial body AMFI (Association of Mutual Funds in India). Sundeep joined NAM India in 2003, holding various leadership positions before being elevated in 2009, when he became one of the youngest CEOs of India. Possessing rich experience in the financial services sector, Sundeep went on to lead NAM India towards tremendous growth of assets and to emerge as one of the most trusted mutual fund houses in India. He has grown the company to an all-round brand that thrice won 'Aon Best Employer' in the last four years and was certified 'Great Place to Work' in 2018.

Disclaimer

This presentation does not constitute a prospectus, an offering circular, an advertisement, a private placement offer letter or offer document or an offer, or a solicitation of any offer, to purchase or sell any securities under the Companies Act, 2013 and the rules made thereunder, the Securities and Exchange Board of India (Issue of Capital and Disclosure Requirements) Regulations, 2009, as amended, or any other applicable law. This presentation should not be considered as a recommendation that any investor should subscribe for, or purchase, any securities of Reliance Capital Limited or its subsidiaries or its associates (together, the "Company") and should not be used as a basis for any investment decision.

The information contained in this presentation is only current as of its date and has not been independently verified. No representation, warranty, guarantee or undertaking, express or implied, is or will be made as to, and no reliance should be placed on, the accuracy, completeness or fairness of the information, estimates, projections and opinions contained in this presentation. The Company may alter, modify or otherwise change in any manner the contents of this presentation, without obligation to notify any person of such revision or changes.

This presentation contains statements that constitute forward-looking statements. These statements include descriptions regarding the intent, belief or current expectations of the Company or its directors and officers with respect to the results of operations and financial condition of the Company. These statements can be recognized by the use of words such as "expects," "plans," "will," "estimates," "projects," or other words of similar meaning. Such forward-looking statements are not guarantees of future performance and involve risks and uncertainties, and actual results may differ from those in such forward-looking statements as a result of various factors and assumptions which the Company believes to be reasonable in light of its operating experience in recent years. The risks and uncertainties relating to these statements include, but not limited to, risks and uncertainties, regarding fluctuations in earnings, our ability to manage growth, competition, our ability to manage our operations, government policies, regulations etc. The Company does not undertake to revise any forward-looking statement that may be made from time to time by or on behalf of the Company. Given these risks, uncertainties and other factors, viewers of this presentation are cautioned not to place undue reliance on these forward looking statements.

None of the Company or any of its affiliates, advisers or representatives accepts any liability whatsoever for any loss howsoever arising from any information presented or contained in this presentation. Please note that the past performance of the Company is not, and should not be considered as, indicative of future results. Furthermore, no person is authorized to give any information or make any representation which is not contained in, or is inconsistent with, this presentation. Any such extraneous or inconsistent information or representation, if given or made, should not be relied upon as having been authorized by or on behalf of the Company.

This presentation and its contents are confidential and should not be distributed, published or reproduced, in whole or part, or disclosed by recipients directly or indirectly to any other person. The distribution of this presentation in certain jurisdictions may be restricted by law. Accordingly, any persons in possession of this presentation should inform themselves about and observe any such restrictions.

The information contained herein does not constitute an offer of securities for sale in the United States or in any other jurisdiction. Securities may not be offered or sold in the United States absent registration or an exemption from registration under the U.S. Securities Act of 1933, as amended.

