



AUTOMOTIVE AXLES LIMITED

November, 2021



SNAPSHOT FY21



FY21: REVENUE - ₹913 Cr; EBIDTA - ₹73 Cr (8.0%); PBT - ₹30 Cr (3.3%)



MANUFACTURING LOCATIONS - 4 Manufacturing locations

Mysore, Jamshedpur, Pantnagar, Hosur



EQUITY SHARE: Meritor Inc, USA – 35.5%, Kalyani Group – 35.5%, Public – 29%



WORKFORCE - 2,000+ employees



CUSTOMERS – All major CV, specialty and defense OEMs



PRODUCTS – Axles, brakes and suspension systems



MARKET POSITION - #1 in Axles (independent) & #2 in Brakes

COVID UPDATE

Current Status



Total Vaccination > 99%* employees vaccinated

Key Initiatives



Vaccination camps for employees and families



 Awareness campaigns for sensitising employees and families on covid appropriate behaviour



 Regular communication from the leadership team to ensure adherence to protocols and keep up employee morale



- Set up a 86 bed facility in Mysore for Covid treatment
- Donated mobile labs for improving diagnostics reach to rural areas
- Donated 3 crores to PM cares fund
- Donating oxygen generation plant to a hospital
- Upgraded the Occupational Health Centre at Mysore, "SMART KSHEMA" With 24/7 oxygen facilitated bed and advanced instruments



^{*}Note: 99% employees vaccinated atleast with one dose

DIVERSE End Markets and Major Customers


Diverse End Markets













Major Customers





















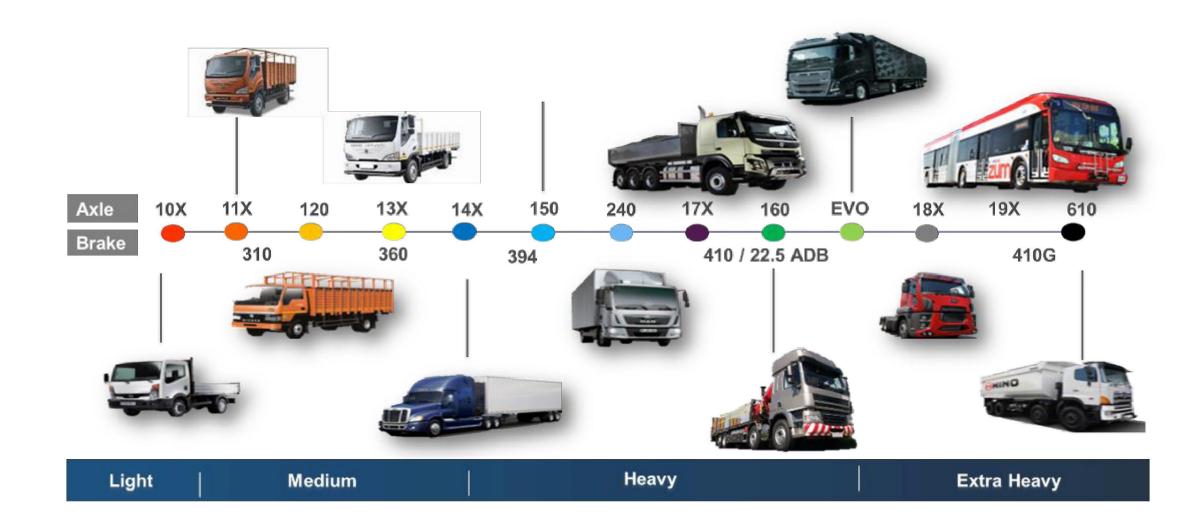








MOST COMPREHENSIVE Axle & Brake Offerings



NEW AXLE ASSEMBLY PLANT ~ Industry V4.0 Enabled

Axle Assembly Plant

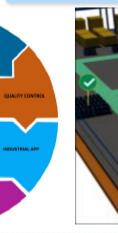


- Axle assembly plant with robotic paint shop & Industry 4.0 Enabled
- Total Area 4734 Sqm
- Axle Assembly 20K/ Month





Industry 4.0



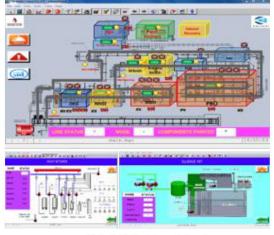
INDUSTRY o-_4.0[¬]o



Traceability & Real Time Monitoring



SMART MANUFACTURING SYSTEM Conveyor A									
(DLE !	90 %	Do	wnTime [00:25	As	sking Rate	912	
Shift 1 aronan-cooca				Shift 2 GLOOM-100 Ha			SNIft 3 noons-areas		
290/300				120/300			0/300		
Actual/Target			Actual/Target			Actuel/Target			
	Cleant	Dowetime		Courc	Downdone		Count	Sowntime	
P	2	00:02	P	2	00:04	P	U	00:00	
Q	7	00:12	Q	0	00:00	Q.	0	00:00	
M	5	00:06	M	0	00:00	M	0	00:00	
5	0	00:00	5	0	00:00	5	0	00:00	



SCADA Enabled

Digital MIS





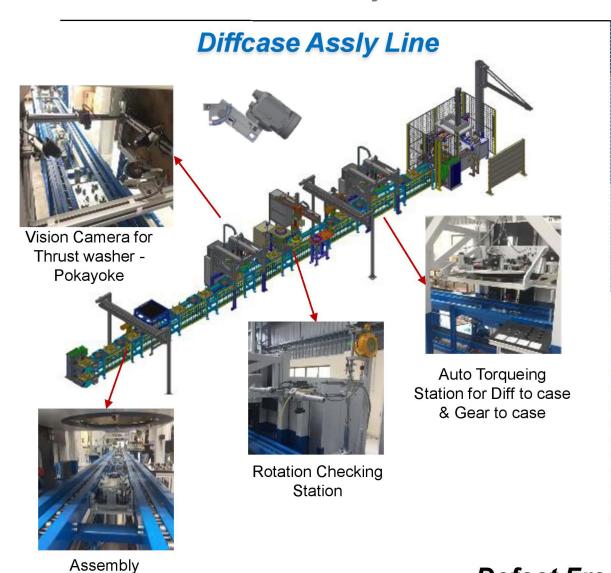
Real-time Analytics




Product Traceability

DIGITAL Assembly Line









Defect Free Product Line

Conveyor

TECHNOLOGY Initiatives

Welding





Auto torch

Cleaning

Touch Sensing Adaptive Welding TAST Tandem wire weld Automated Torch Cleaning System

Machining







Twin turret

High Speed

cutting

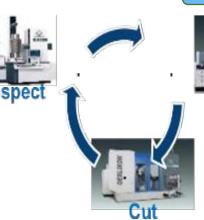
Multi Spindles Simultaneous Machining

Twin turret



TAST

Gear





Set







Spiron II cutting System

Close Loop Manufacturing

Quiet Ride

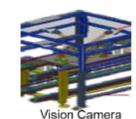
Assembly

Shrink Fit Tooling









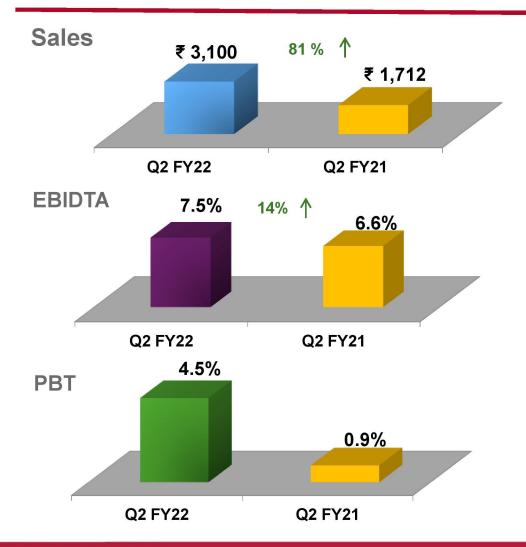
Auto Torqueing





FINANCIAL RESULTS:

Q2 Performance



Key Highlights

Revenue:

Q2 revenue has grown by 81% YOY

EBITDA:

EBITDA grown by 13% YOY Protect and grow EBITDA

PBT:

- No working capital borrowing
- PBT cost remain at same level, with good absorption benefit.


Commodity price increases puts pressure on profitability (% to sales) in the current FY

Continuous focus on Cost Control and Process Improvement

KEY ACTIONS to Manage Business Successfully

Business Growth Strategy

- New Business wins and opportunities in pipeline
- Product Development Launch of New products
- Drive eMobility business
- Digitalization Implementation of Industry 4.0
- Geared up with capacity to cater to rising market demand



Cost Measures

- Cost control measures in place for Conversion, Material and Manpower cost control
- Commodity price increases gives continuous pressure in reflecting the true cost reduction in the financials
- Continuing our focus on overall cost optimization and Significant savings expected through M2022 timeframe



Safety Practices

- Regular and continuous audits led by the Management Team to ensure safety protocols
- Multi-shift operations continue across locations
- 99% staff vaccinated and we are continuing COVID protocols and safety measures.



GROWTH through Mission 25 Strategy

AAL Vs MHCV Market Growth





Mission 25 Focus	Status		
Grow Revenue	On Track		
Enhance Profitability	On Track		
New Business Wins	On Track		
Operations Excellence	On Track		
Customer Value	On Track		



