

G R INFRAPROJECTS LIMITED

(Formerly known as G.R. Agarwal Builders and Developers Limited)

CIN: L45201GJ1995PLC098652

14th February 2023

To, **BSE Limited** Phiroze Jeejeebhoy Towers Dalal Street, Fort Mumbai - 400001 Scrip Code: 543317

National Stock Exchange of India Limited Exchange Plaza, Plot No. C-1 G Block, Bandra-Kurla Complex, Bandra(E) Mumbai -400051 Symbol: GRINFRA

Sub: Investor Presentation on the financial results for the quarter ended 31st December 2022.

Dear Sir,

Please find enclosed herewith copy of Investor Presentation on the Unaudited Financial Results of the Company for the quarter ended 31st December 2022. The above information is also being uploaded on the Company's website at www.grinfra.com.

This is for your information and record.

Thanking you,

Yours sincerely, For G R Infraprojects Limited

Sudhir Mutha Company Secretary ICSI Membership No. ACS18857

Enclosed: As above.

CORPORATE OFFICE:

2nd Floor, Novus Tower Plot No. 18, Sector-18 Gurugram, Haryana-122015, India

Ph.: +91-124-6435000

HEAD OFFICE:

GR House, Hiran Magri, Sector-11 Udaipur, Rajasthan-313002, India Ph.: +91-294-2487370, 2483033

REGISTERED OFFICE:

Revenue Block No. 223 Old Survey No. 384/1, 384/2, Paiki and 384/3, Khata No. 464, Kochariya Ahmedabad, Gujarat-382220, India

Reg. No.:RQ91/6251 ISO 14001:2015 Reg. No.:RE91/11130 ISO 45001:2018 Reg. No.:ROH91/11131

Email: info@grinfra.com Website: www.grinfra.com



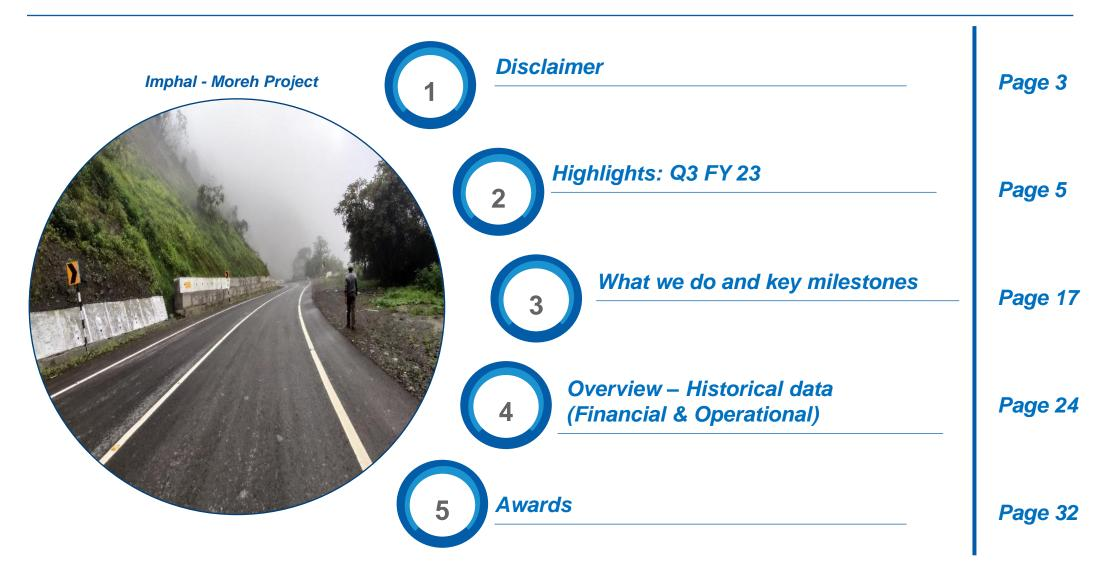


G R Infraprojects Limited
Getting People Places, Faster

Company Presentation

Context







Disclaimer (1/2)

This presentation is issued by G R Infraprojects Limited (the "Company") for general information purposes only, without regard to specific objectives, suitability, financial situations and needs of any particular person. This presentation does not constitute or form part of any offer or invitation or inducement to sell or issue, or any solicitation of any offer to purchase or subscribe for, any securities of the Company or its subsidiaries or its joint ventures, nor shall it or any part of it or the fact of its distribution form the basis of, or be relied on in connection with, any contract or commitment therefor. No person is authorized to give any information or to make any representation not contained in or inconsistent with this presentation and if given or made, such information or representation must not be relied upon as having been authorized by any person.

This presentation may include statements which may constitute forward-looking statements. All statements that address expectations or projections about the future, including, but not limited to, statements about the strategy for growth, business development, market position, expenditures, and financial results, are forward looking statements. Forward looking statements are based on certain assumptions and expectations of future events. This presentation should not be relied upon as a recommendation or forecast by the Company. Please note that the past performance of the Company, its subsidiaries, its joint ventures and its associates, as applicable, is not, and should not be considered as, indicative of future results. The Company cannot guarantee that these assumptions and expectations are accurate or will be realised. The actual results, performance or achievements, could thus differ materially from those projected in any such forward-looking statements. The Company does not undertake to revise any forward-looking statement that may be made from time to time by or on behalf of the Company. Given these risks, uncertainties and other factors, viewers of this presentation are cautioned not to place undue reliance on these forward-looking statements.

This presentation may not be copied or disseminated, in whole or in part, and in any manner or for any purpose. No person is authorized to give any information or to make any representation not contained in or inconsistent with this presentation and if given or made, such information or representation must not be relied upon as having been authorized by any person. Failure to comply with this restriction may constitute a violation of applicable laws.



Disclaimer (2/2)

The information contained in these materials has not been independently verified. None of the Company, its subsidiaries, its joint ventures, its directors or affiliates or associates, as applicable, nor any of its or their respective employees, advisers or representatives or any other person accepts any responsibility or liability whatsoever, whether arising in tort, contract or otherwise, for any errors, omissions or inaccuracies in such information or opinions or for any loss, cost or damage suffered or incurred howsoever arising, directly or indirectly, from any use of this document or its contents or otherwise in connection with this document, and makes no representation or warranty, express or implied, for the contents of this document including its accuracy, fairness, completeness or verification or for any other statement made or purported to be made by any of them, or on behalf of them, and nothing in this presentation shall be relied upon as a promise or representation in this respect, whether as to the past or the future. The information and opinions contained in this presentation are current, and if not stated otherwise, as of the date of this presentation. The Company undertakes no obligation to update or revise any information or the opinions expressed in this presentation as a result of new information, future events or otherwise. Any opinions or information expressed in this presentation are subject to change without notice.

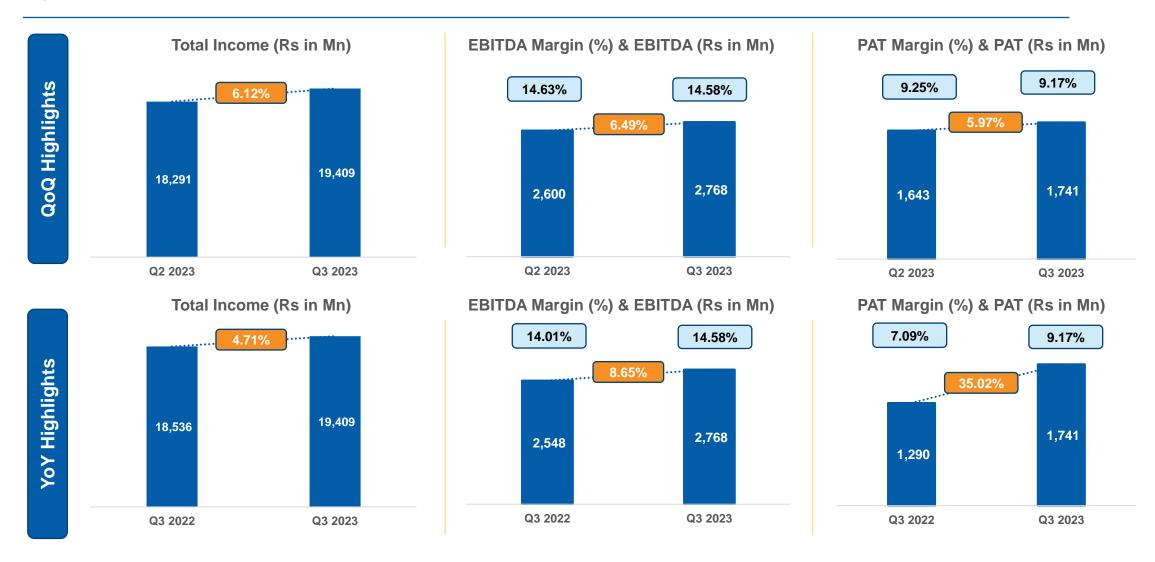
This presentation is not intended for distribution or publication in the United States (including its territories and possessions, any state of the United States and the District of Columbia). Neither this document nor any part or copy of it may be distributed, directly or indirectly, in the United States. The distribution of this document in certain jurisdictions may be restricted by law and persons in to whose possession this presentation comes should inform themselves about and observe any such restrictions. By reviewing this presentation, you agree to be bound by the foregoing limitations. You further represent and agree that you are located outside the United States, and you are permitted under the laws of your jurisdiction to receive this presentation.

This presentation is not an offer to sell or a solicitation of any offer to buy the securities of the Company in the United States or in any other jurisdiction where such offer or sale would be unlawful. Securities may not be offered, sold, resold, pledged, delivered, distributed or transferred, directly or indirectly, in to or within the United States absent registration under the Securities Act of 1933, as amended ("the Securities Act"), except pursuant to an exemption from, or in a transaction not subject to, the registration requirements of the Securities Act and in compliance with any applicable securities laws of any state or other jurisdiction of the United States. The Company's securities have not been and will not be registered under the Securities Act.



Q3 - FY 23



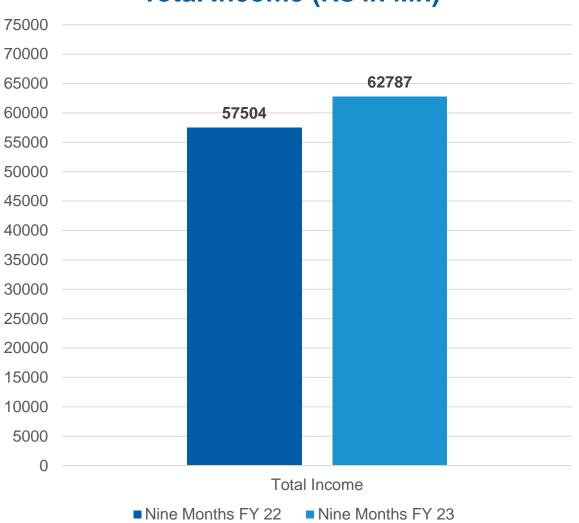


Note: 1) Q3 FY 23, includes bonus/gst claim amount of Rs 29.44 Mn (Q2 FY 23 Rs 63.63 Mn and Q3 FY 22 Rs. 68.19 Mn). Note: 2) All data on a Standalone basis.

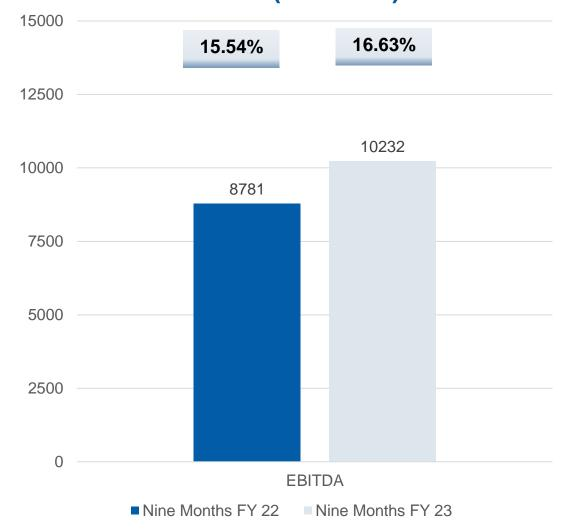
Nine Months Ended Financial Year 23







EBITDA (Rs in Mn)

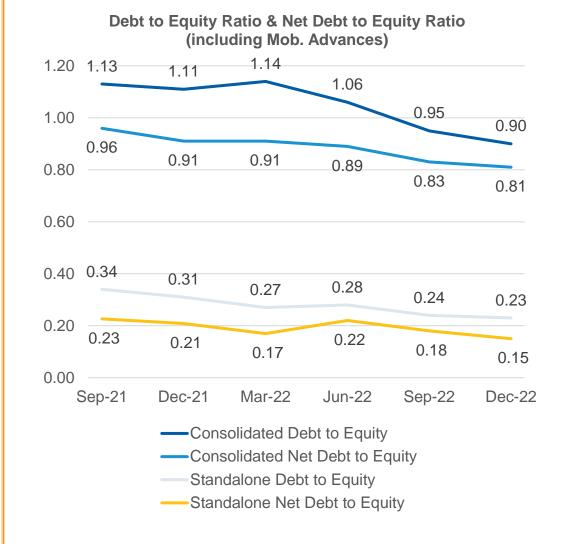


Note: 1) All data on a Standalone basis.

Q3 FY 23









Standalone Profit and Loss Statement (Rs in Millions)

| | Α | В | С | D | Е | F |
|--|----------------|----------------|----------------|-------------------------|-------------------------|----------------|
| Particulars | Q3 FY 22-23 | Q2 FY 22-23 | Q3 FY 21-22 | Nine Months FY 22-23 | Nine Months FY 21-22 | FYE 2021-22 |
| Income | | | | | | |
| Revenue from operations | 18,988.11 | 17,771.74 | 18,184.43 | 61,526.69 | 56,510.99 | 79,191.75 |
| Other income | 421.33 | 519.02 | 351.44 | 1,259.84 | 992.77 | 1,324.02 |
| Total income | 19,409.44 | 18,290.76 | 18,535.87 | 62,786.53 | 57,503.76 | 80,515.77 |
| | | | | | | |
| Expenses | | | | | | |
| Cost of materials consumed | 494.01 | 433.85 | 734.11 | 1,800.85 | 2,065.38 | 3,150.68 |
| Civil construction costs | 13,705.42 | 12,647.69 | 12,965.84 | 43,393.03 | 40,538.16 | 56,219.11 |
| Changes in inventories | 32.78 | 36.49 | -34.08 | -61.01 | -92.64 | -61.82 |
| Employee benefits expense | 1,536.40 | 1,618.87 | 1,486.76 | 4,905.33 | 4,301.37 | 5,864.16 |
| Other expense | 399.83 | 383.87 | 361.75 | 1,102.47 | 773.23 | 1,014.42 |
| CSR expense | 51.20 | 51.20 | 121.91 | 153.60 | 144.53 | 194.65 |
| EBITDA (INR) | 2,768.47 | 2,599.77 | 2,548.14 | 10,232.42 | 8,780.96 | 12,810.55 |
| EBITDA (%) | 14.58% | 14.63% | 14.01% | 16.63% | 15.54% | 16.18% |
| Loss on sale of investment in subsidiaries | - | - | 30.83 | - | 30.83 | 30.83 |
| Finance costs | 248.13 | 235.58 | 297.37 | 753.09 | 995.64 | 1,268.67 |
| Depreciation and amortisation expense | 612.46 | 620.17 | 823.08 | 1,866.63 | 2,198.92 | 2,816.30 |
| Profit before tax | 2,329.21 | 2,263.04 | 1,748.30 | 8,872.54 | 6,548.34 | 10,018.77 |
| Tax expenses | 587.77 | 619.77 | 458.52 | 2,276.92 | 1,592.10 | 2,410.62 |
| Profit after tax | 1,741.44 | 1,643.27 | 1,289.78 | 6,595.62 | 4,956.24 | 7,608.15 |



Consolidated Profit and Loss Statement (Rs in Millions)

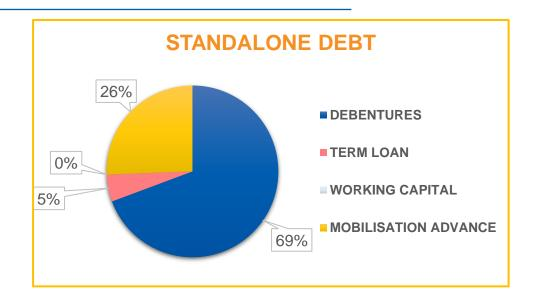
| | Α | В | С | D | Е | F |
|--|----------------|----------------|----------------|-------------------------|-------------------------|----------------|
| Particulars | Q3 FY 22-23 | Q2 FY 22-23 | Q3 FY 21-22 | Nine Months FY 22-23 | Nine Months FY 21-22 | FYE 2021-22 |
| Income | | | | | | |
| Revenue from operations | 21,918.79 | 21,363.60 | 19,552.99 | 70,203.92 | 60,622.36 | 84,583.48 |
| Other income | 174.16 | 252.89 | 205.36 | 564.61 | 483.74 | 666.18 |
| Total income | 22,092.95 | 21,616.49 | 19,758.35 | 70,768.53 | 61,106.10 | 85,249.66 |
| | | | | | | |
| Expenses | | | | | | |
| Cost of materials consumed | 494.01 | 433.85 | 734.11 | 1,800.85 | 2,065.38 | 3,150.68 |
| Civil construction costs | 13,451.77 | 12,746.91 | 13,038.63 | 43,320.07 | 40,717.44 | 56,473.42 |
| Changes in inventories | 32.78 | 36.49 | -34.08 | -61.01 | -92.64 | -61.82 |
| Employee benefits expense | 1,512.29 | 1,629.25 | 1,488.29 | 4,892.79 | 4,304.92 | 5,868.90 |
| Other expense | 427.78 | 452.46 | 543.79 | 1,264.82 | 1,215.35 | 1,603.21 |
| CSR expense | 51.99 | 51.20 | 121.91 | 154.39 | 144.53 | 194.65 |
| EBITDA (INR) | 5,948.17 | 6,013.44 | 3,660.34 | 18,832.01 | 12,267.38 | 17,354.44 |
| EBITDA (%) | 27.14% | 28.15% | 18.72% | 26.82% | 20.24% | 20.52% |
| Loss on sale of investment in subsidiaries | - | - | 13.33 | - | 13.33 | 13.33 |
| Finance costs | 1,171.98 | 1,078.22 | 1,036.75 | 3,219.40 | 3,124.61 | 4,202.58 |
| Depreciation and amortisation expense | 612.06 | 620.17 | 823.08 | 1,866.23 | 2,198.92 | 2,816.30 |
| Profit before tax | 4,338.29 | 4,567.94 | 1,992.54 | 14,310.99 | 7,414.26 | 10,988.41 |
| Tax expenses | 1,101.74 | 1,205.65 | 537.74 | 3,663.56 | 1,860.68 | 2,669.27 |
| Profit after tax | 3,236.55 | 3,362.29 | 1,454.80 | 10,647.43 | 5,553.58 | 8,319.14 |

Debt Breakup (Fund Based) as on December 31, 2022



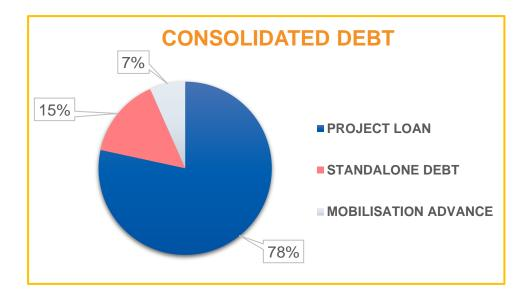
Standalone Debt

| Particulars | Rs. In Million |
|----------------------|----------------|
| Debentures | 7,884.80 |
| Term Loan | 578.65 |
| Working Capital | 0.41 |
| Mobilization Advance | 2,911.32 |
| Total Debt | 11,375.18 |
| #Cash and Bank | 3,963.20 |
| | |



Consolidated Debt

| Particulars | Rs. In Million | |
|--|----------------|--|
| Project loan* | 44,296.38 | |
| Standalone debt | 8463.86 | |
| Mobilization Advance | 3743.28 | |
| Total Debt | 56,503.52 | |
| #Cash and Bank | 8855.59 | |
| | | |
| *Includes AAA Rated Loans amounting to Rs. 35,152.80 Million | | |



Development during the Year – Execution of Concession/ Share Purchase Agreements & Financial Closures



| S. No. | Name of SPV | Date of Concession Agreement / Share Purchase Agreement | Date of Financial Closure |
|--------|---|---|------------------------------|
| 1 | GR Ujjain Badnawar Highway Private Limited | May 10, 2022 | August 8, 2022 |
| 2 | GR Govindpur Rajura Highway Private Limited | May 17, 2022 | August 5, 2022 |
| 3 | GR Bamni Highway Private Limited | May 17, 2022 | September 19, 2022 |
| 4 | Rajgarh Transmission Limited | May 30, 2022* | November 14, 2022 |
| 5 | GR Bhimasar Bhuj Highway Private Limited | May 30, 2022 | October 12, 2022 |
| 6 | GR Madanapalli Pileru Highway Private Limited | June 02, 2022 | October 15, 2022 |
| 7 | GR Bandikui Jaipur Highway Private Limited | June 14, 2022 | October 20, 2022 |

Other Developments:

1. Bharat Highways InvIT ("InvIT"), settled by G R Infraprojects Limited has filed Draft Offer Document with SEBI for Public Issue of units of the InvIT.

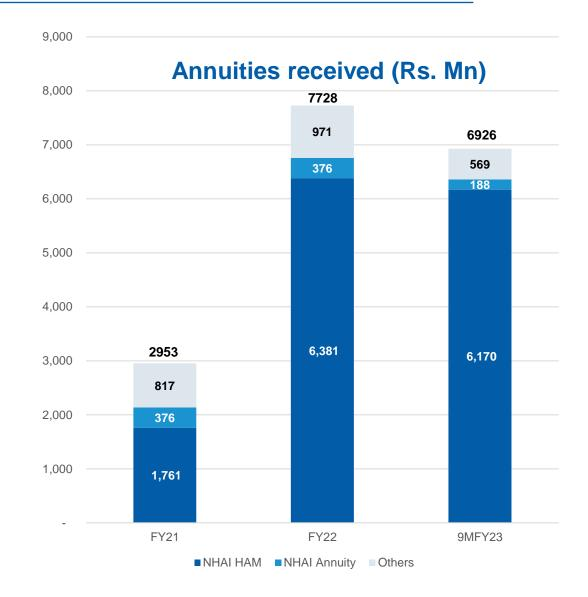
* Share purchase agreement





(Rs. In Millions)

| Type of Project | FY21 | FY22 | 9MFY23 |
|-----------------|-------|-------|--------|
| NHAI HAM | 1,761 | 6,381 | 6,170 |
| NHAI Annuity | 376 | 376 | 188 |
| Others | 817 | 971 | 569 |
| Total | 2,953 | 7,728 | 6,926 |













Reengus-Sikar (BoT) Nagaur-Mukundgarh (HAM) Phagwara-Rupnagar (HAM) Porbandar-Dwarka (HAM) Handia-Varanasi (HAM) Akkalkot-Solapur (HAM) Sangli-Solapur (HAM) Gundugolanu-Devarapalli (HAM) Dwarka-Devariya (HAM)

Note: Appointed Date of Bamni-MH/TG Border (HAM) is awaited

GRIL

Portfolio of Road / Transmission Projects* (Under Construction)

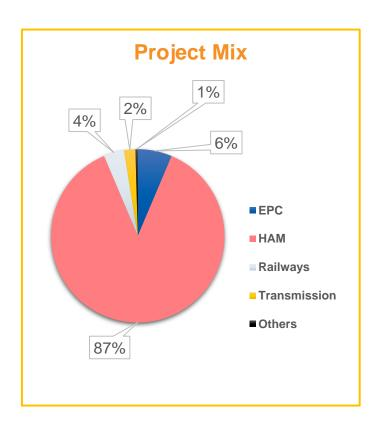
Aligarh-Kanpur (HAM) Ena-Kim (HAM) Shirsad-Masvan (HAM) Bilaspur-Urga (HAM) Galgalia-Bahadurganj (HAM) Bahadurganj-Araria (HAM) Amritsar Bathinda Corridor (HAM) Ludhiana-Rupnagar (HAM) Ujjain-Badnawar (HAM) Anjar Bhuj (HAM) Madanapalli-Pileru (HAM) Bandikui-Jaipur Corridor (HAM) Govindpur-Rajura (HAM) Transmission system in Rajgarh*

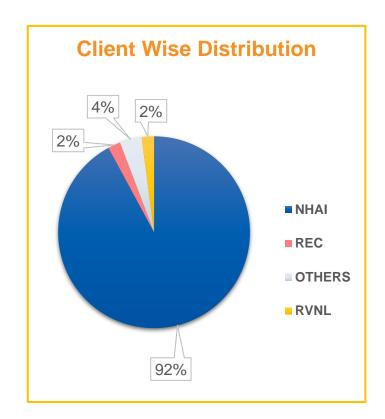


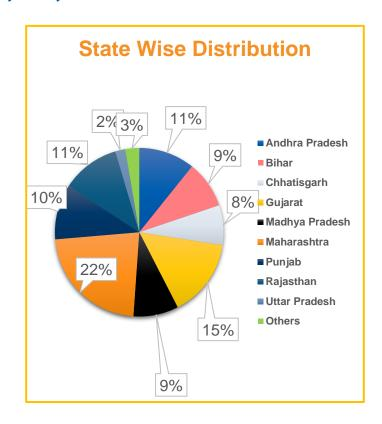




Order book as on 31st December 2022 is Rs 1,40,733.59 Million









GRIL – Our Business

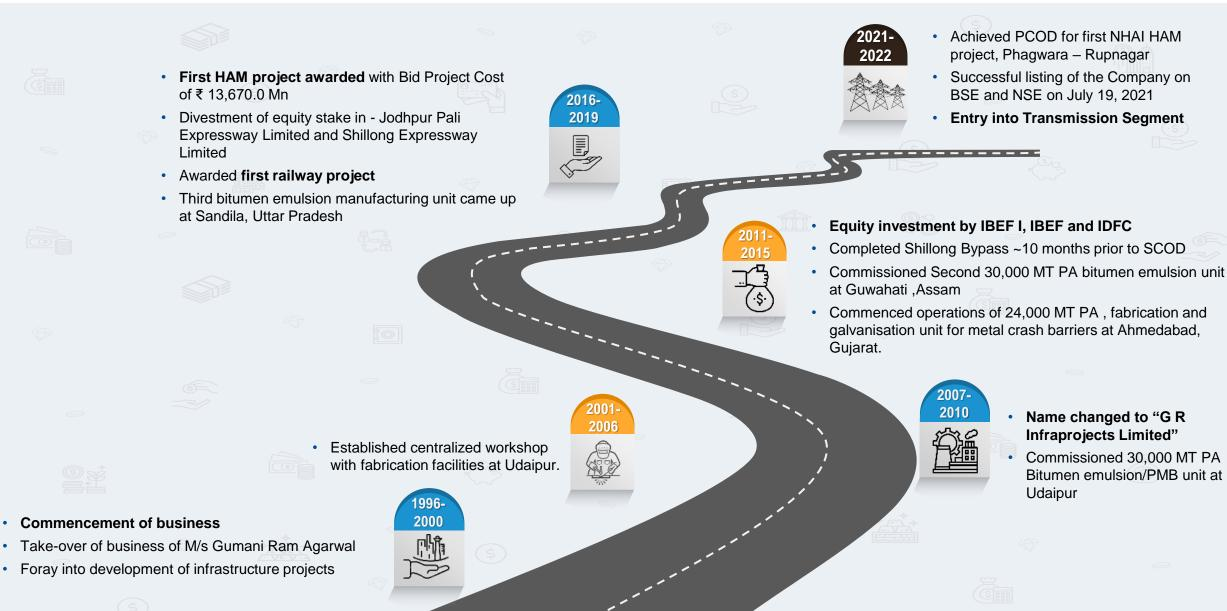






Key Milestones





Overview – GRIL Snapshot



An Integrated EPC Company, with proven track record of timely project execution over last 25 years.









8000+ plant & equipment



16,000+ employees



Dedicated repair & maintenance workshop



Rating AA (Stable)
CRISIL & CARE

Committed to growth, with purpose





Construction

We understand the nations need, design it through perfection and build it to dreams

Finance & Governance

We drive business performance through disciplined financial management and governance







Environment

We show our care for the environment through CSR initiatives

Communities & People

We bring benefits to all communities that work with us and nurture a place to grow



Strong Board with diverse experience





Vinod Kumar Agarwal: Chairman and Wholetime Director

He has over 25 years of experience in the road construction industry. He has been a Director on our Board since incorporation of our Company and has been instrumental in the growth of our Company. He looks after the strategy and policy formulation for our Company and liaises with various departments of the Government and also manages various processes in our Company.



Ajendra Kumar Agarwal : Managing Director

He holds a bachelor's degree in civil engineering from Jodhpur University and has experience of over 25 years in the road construction industry. He is responsible to administer the overall functioning of our Company. He heads the in-house design team and is actively involved in continuous value engineering using the latest specifications and methodologies.



Vikas Agarwal: Wholetime Director

He holds a bachelor's degree in commerce from Mohanlal Sukhadia University, Udaipur. He has over 15 years of experience in the road construction industry. He is responsible to look after the functioning of running projects and plays an instrumental role in digital transformation of our Company.



Kalpana Gupta: Non-Executive Independent Director

She is an associate of the Indian Institute of Bankers. In addition, she has been certified by the National Institute of Securities Markets for the completion of the securities markets foundation certification examination, mutual fund distributors certification examination, and the retirement adviser certification examination. She has prior experience of over 34 years in the banking sector and was most recently associated with Punjab National Bank as general manager.

Strong Board with diverse experience





Rajendra Kumar Jain : Non- Executive Independent Director

He holds a bachelor's degree in commerce from Rajasthan University and a master's degree in commerce (specialising in business administration) from Maharshi Dayanand Saraswati University, Ajmer. He is also a fellow of the Institute of Company Secretaries of India. He has over 17 years of experience as a practicing company secretary.



Desh Raj Dogra: Non-Executive Independent Director

He holds a bachelor's and a master's degree in science from Himachal Pradesh University and a master's degree in business administration from University of Delhi. He is also a certificated associate of the Indian Institute of Bankers and has over 37 years of experience in the financial sector, mainly in the areas of banking and credit rating. He was associated with Dena Bank for 15 years and has retired as a Managing Director and Chief Executive Officer of CARE Ratings.



Rajan Malhotra: Non-Executive Independent Director

He is aged 66 years, qualified as B.Tech (Mech.) and has over 42 years of experience in the Engineering and Construction Industry. He has worked with L& T for over 40 years, in various capacities, in India Brief Profile and overseas. He was Advisor to the MD & CEO, in his last appointment, before he took retirement. He had headed Larsen & Toubro's construction business for Northern India, based in Delhi. Mr. Malhotra also looked after corporate affairs for the company's business in Delhi.



Chander Khamesra: *Non-Executive Independent Director*

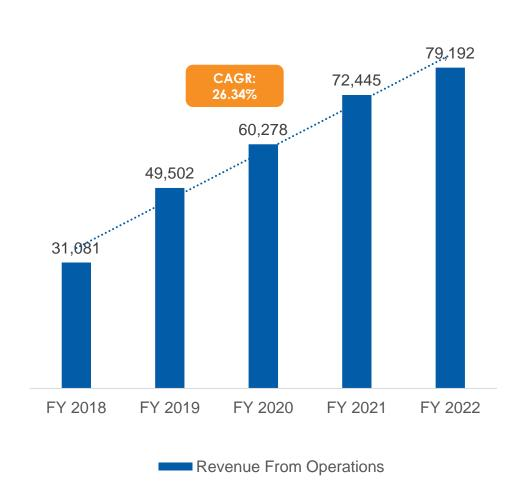
He holds a bachelor's degree in commerce and a master's degree in business administration (executive) from the Mohanlal Sukhadia University, Udaipur. He has 21 years of experience in the jewellery industry. In addition to our Company, he is currently on the board of directors of Mayura Jewels (India) Private Limited.

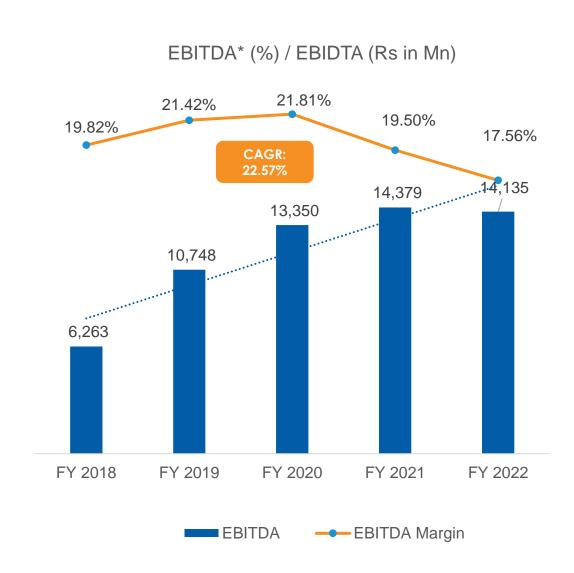






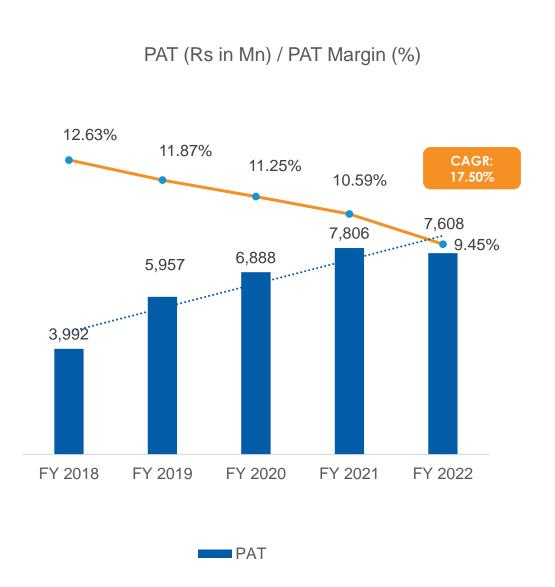


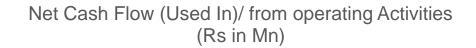


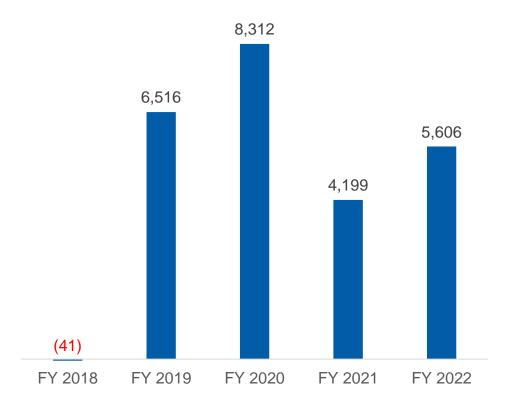


Overview- Historical Financial Data







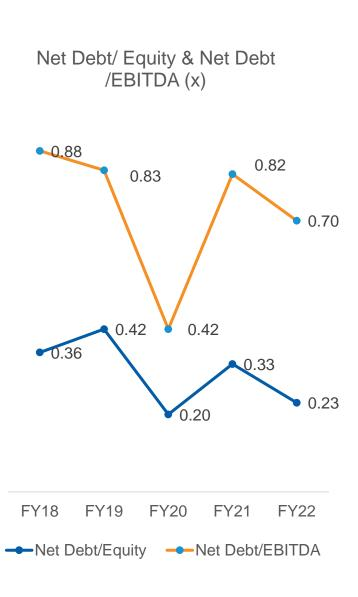


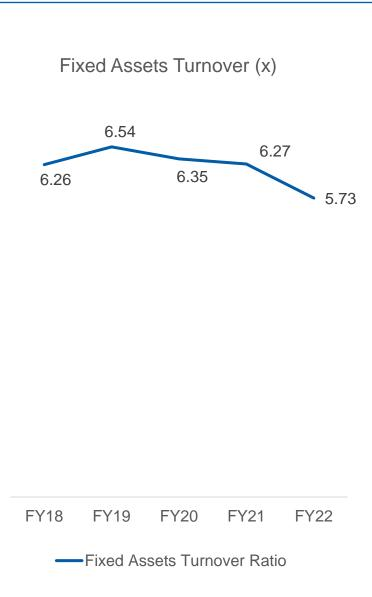
■ Net Cash From Operating Activities

All data on Standalone basis 26

Overview- Historical Financial Data







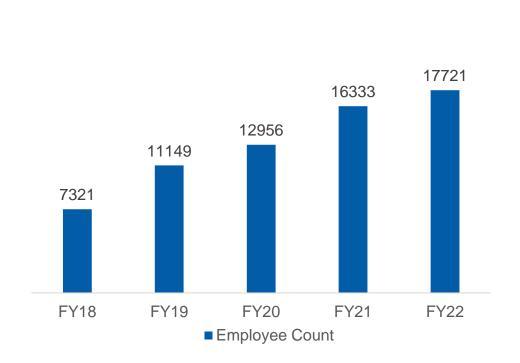


All data on Standalone basis

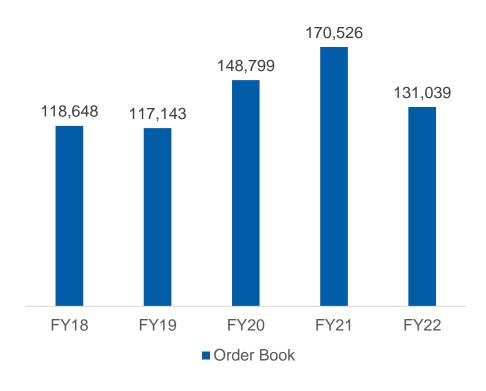




Employee Count



Order Book* (Rs.in Mn)



*excluding GST







Design and engineering (Centralized): Continuous improvements are made on the designs in coordination with the Project Management Team (PMT)



Manufacturing (In-house across the country): Supply is synchronized with site progress and product specifications are finalized by PMT



Service



Quality control (ISO 9001:2015, ISO 140001:2015 & ISO 45001:2018 certifications): Coordinates with quality team to rectify defects at the earliest



Procurement (Centralized): Procurement manager on-site conveys the material requirements to the PMT and central procurement team



Supply logistics (In-house with GPS tracking and diagnostic tools): Ensures timely delivery of materials in coordination with PMT



On-site Project Management Team: Transfers information on material, manpower, current progress and other aspects to the PMT

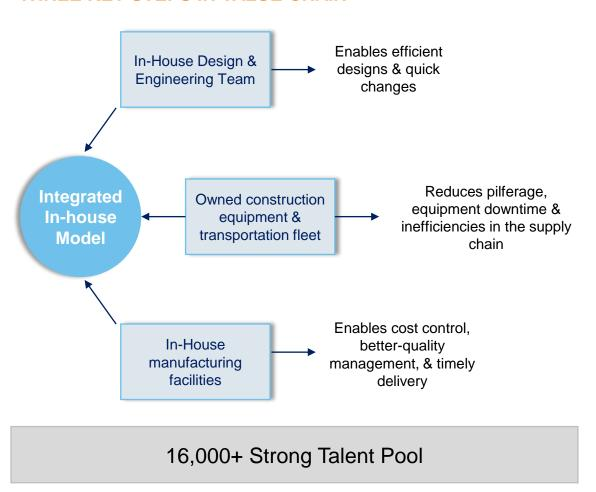


Integration of technology at every step of construction, strong planning & monitoring, clearly defined processes, and digital project management ensures robust **Corporate Governance**.

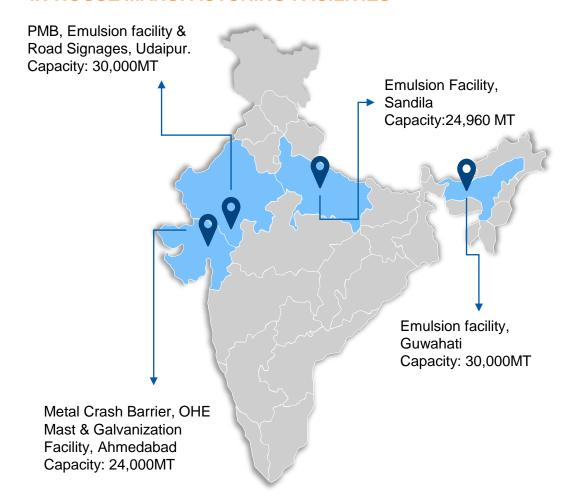




THREE KEY STEPS IN VALUE CHAIN



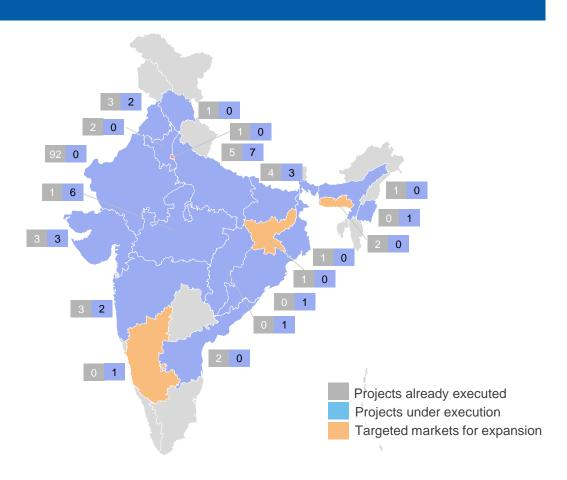
IN-HOUSE MANUFACTURING FACILITIES



Strong Pan-India Presence



MARKET PRESENCE IN 19 STATES OF INDIA



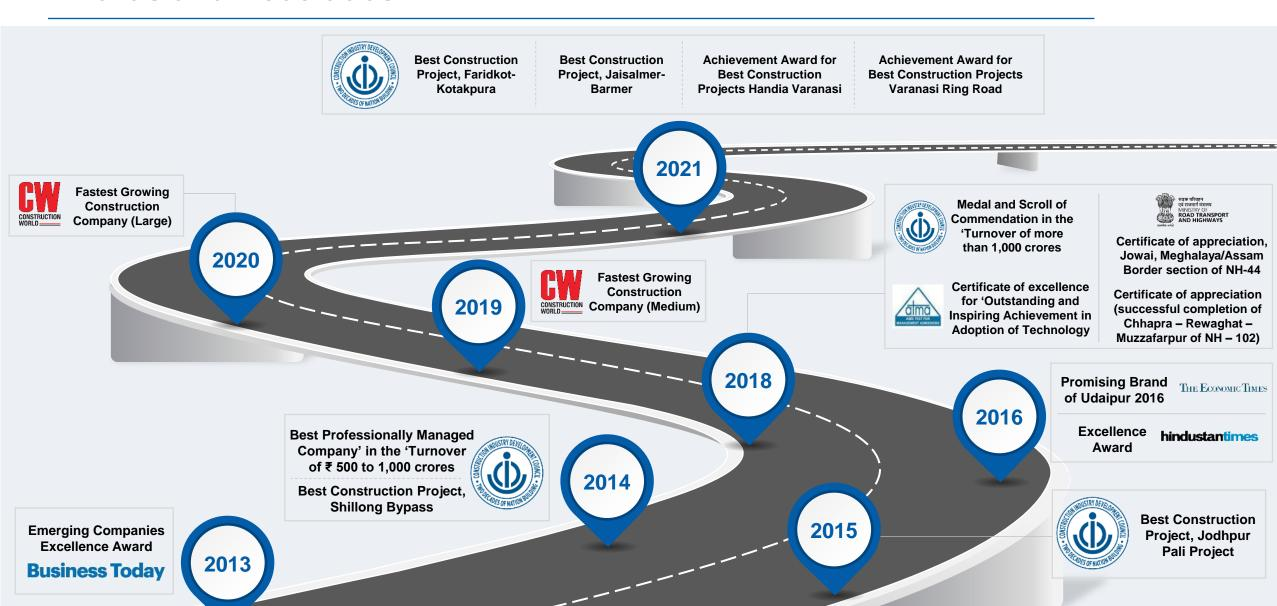
HIGHLIGHTS

- Track-record of executing national and state highways, bridges, culverts, flyovers, tunnels and rail over-bridges
- Since 2006, has executed more than 100 road construction projects and more than 20 HAM projects (as at date, 8 HAM/BOT projects have been completed, rest are under execution)
- Successfully diversified into executing railways and metro projects
- Experienced in difficult Hilly Terrains such as Himachal Pradesh, Uttarakhand, Assam and Manipur.
- Pan India presence gives a very strong advantage to leverage the Geographical & Local challenge



Awards and Accolades







G R Infraprojects Limited
Getting People Places, Faster

Company Presentation

Thank You

Anand Rathi, CFO
G R Infraprojects Limited
Second Floor, Novus Tower,
Plot No.18, Sector-18, Gurugram,
Haryana-122015, +91 124 643 5000