

NITIN SPINNERS LTD.



NITIS

May 10, 2021

BSE Ltd.

Department of Corporate Services
PhirozeJeejeebhoy Towers
Dalal Street
Mumbai – 400 001

Company Code - 532698

National Stock Exchange of India Limited

Exchange Plaza, BandraKurla Complex Bandra (E), **Mumbai – 400 051.**

Company ID - NITINSPIN

Sub.: Investors' Presentation on the Financial Results for the Quarter and Year ended 31st March, 2021 in pursuant to Regulation 30 of the SEBI (Listing Obligation and Disclosure Requirements) Regulations, 2015

Dear Sir/ Madam,

Pursuant to the provisions of Regulation 30 of the SEBI (Listing Obligation and Disclosure Requirements) Regulations 2015, please find attached copy of Investors' Presentation on the Financial Results for Quarter and Year ended 31st March, 2021. The same is also available on the website of the Company www.nitinspinners.com.

This is for your information & records please.

Thanking you, Yours faithfully,

For-Nitin Spinners Ltd.

(Sudhir Garg)

Company Secretary & GM (Legal)

Encl. a/a

CIN.: L17111RJ1992PLC006987

Regd. Office & Plant: 16-17 Km. Stone, Chittor Road, Hamirgarh, Bhilwara (Raj.) 311 025

Tel.: 286110 to113, Fax: 91-1482-286114 & 117

E-mail: nsl@nitinspinners.com, Website: www.nitinspinners.com








Nitin Spinners Limited





May 2021

commitment towards Excellence

Safe Harbour



This presentation and the accompanying slides (the "Presentation"), which have been prepared by **Nitin Spinners Limited** (the "Company"), have been prepared solely for information purposes and do not constitute any offer, recommendation or invitation to purchase or subscribe for any securities, and shall not form the basis or be relied on in connection with any contract or binding commitment what so ever. No offering of securities of the Company will be made except by means of a statutory offering document containing detailed information about the Company.

This Presentation has been prepared by the Company based on information and data which the Company considers reliable, but the Company makes no representation or warranty, express or implied, whatsoever, and no reliance shall be placed on, the truth, accuracy, completeness, fairness and reasonableness of the contents of this Presentation. This Presentation may not be all inclusive and may not contain all of the information that you may consider material. Any liability in respect of the contents of, or any omission from, this Presentation is expressly excluded.

Certain matters discussed in this Presentation may contain statements regarding the Company's market opportunity and business prospects that are individually and collectively forward-looking statements. Such forward-looking statements are not guarantees of future performance and are subject to known and unknown risks, uncertainties and assumptions that are difficult to predict. These risks and uncertainties include, but are not limited to, the performance of the Indian economy and of the economies of various international markets, the performance of the industry in India and world-wide, competition, the company's ability to successfully implement its strategy, the Company's future levels of growth and expansion, technological implementation, changes and advancements, changes in revenue, income or cash flows, the Company's market preferences and its exposure to market risks, as well as other risks. The Company's actual results, levels of activity, performance or achievements could differ materially and adversely from results expressed in or implied by this Presentation. The Company assumes no obligation to update any forward-looking information contained in this Presentation. Any forward-looking statements and projections made by third parties included in this Presentation are not adopted by the Company and the Company is not responsible for such third-party statements and projections.



Financial Highlights

Key Highlights





- Maintained Topline and Bottom-Line growth despite pandemic times
- Firmly established new products i.e. Blended Yarns and finished woven fabrics
- Finished Woven fabrics are being supplied to well known international and domestic brands
 - Q4 FY21 Revenue up by 34.6% YoY, owing to better realization and increased Exports
 - Q4 FY21 EBITDA up by 91.5% YoY, owing to stringent cost control measures
 - Q4 FY21 PAT up by 557.1% YoY
 - Cash EPS more than doubled to Rs. 11.55 in Q4 FY21 from Rs. 5.50 in Q4 FY20



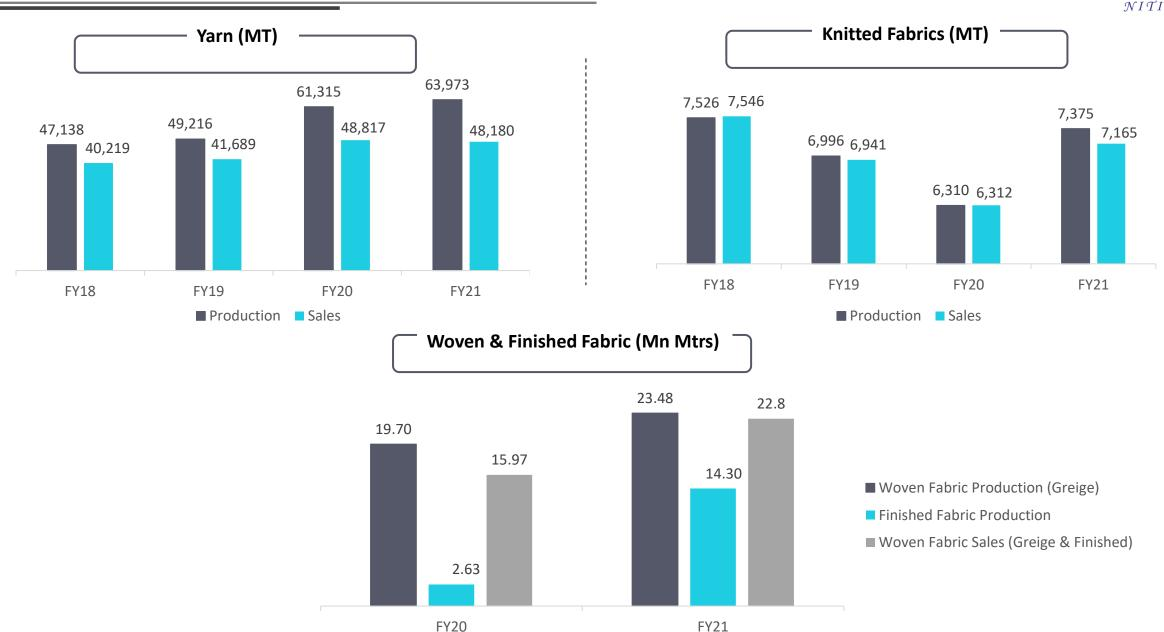


Achieved highest ever Turnover and Profits during the year

- FY21 Revenue up by 13% YoY, crossed Rs. 1,000 cr of Export turnover during year, i.e. ~US\$ 140 million
- FY21 EBITDA Rs. 257 cr, up by 52% YoY from Rs. 170 cr in FY20
- FY21 PAT Rs. 69 cr, up by 189% YoY from Rs. 24 cr in FY20
- Achieved Cash EPS of Rs. 28.44 in FY21, up by 53% from Rs. 18.60 in FY20
- Long-Term Debt to Equity ratio reduced from 1.4 to 1
- The Board of Directors have recommended dividend of 15% (Rs. 1.50 per share) for FY21

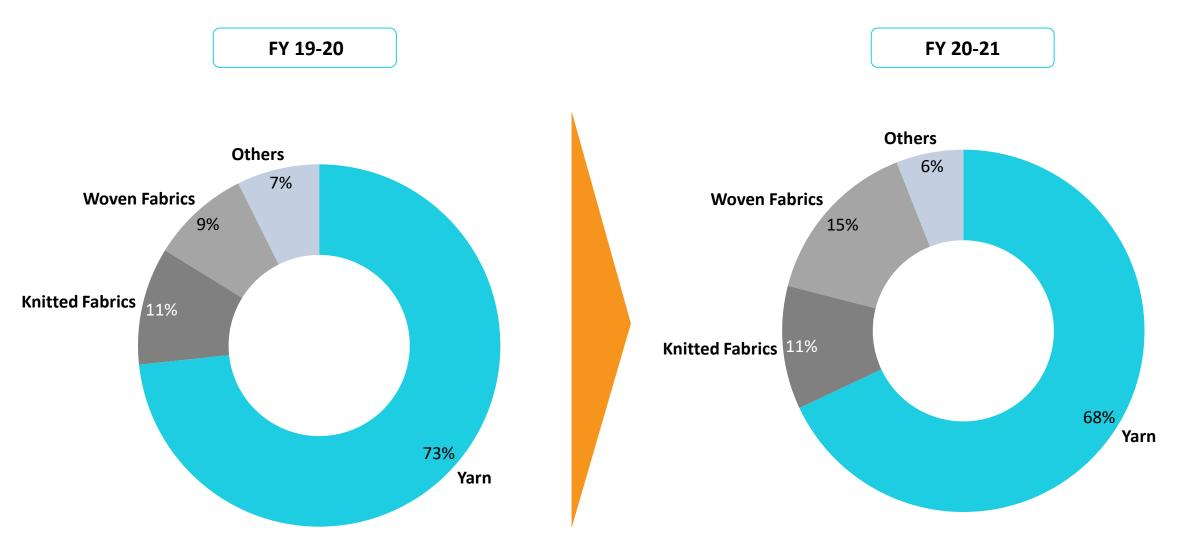
Operational Matrix – Production & Sales Volumes





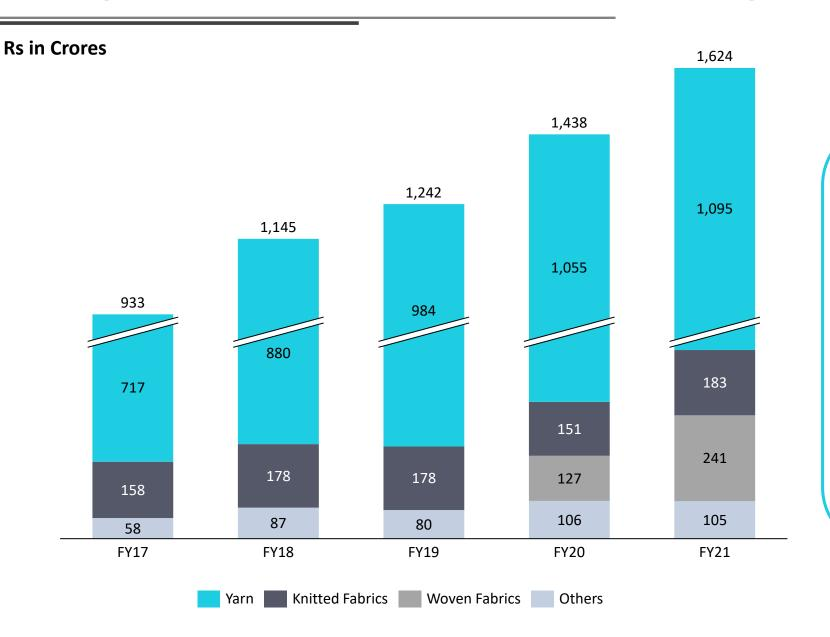
Growing contribution of Value-added while focusing on Core





Growing contribution of Value-added while focusing on Core

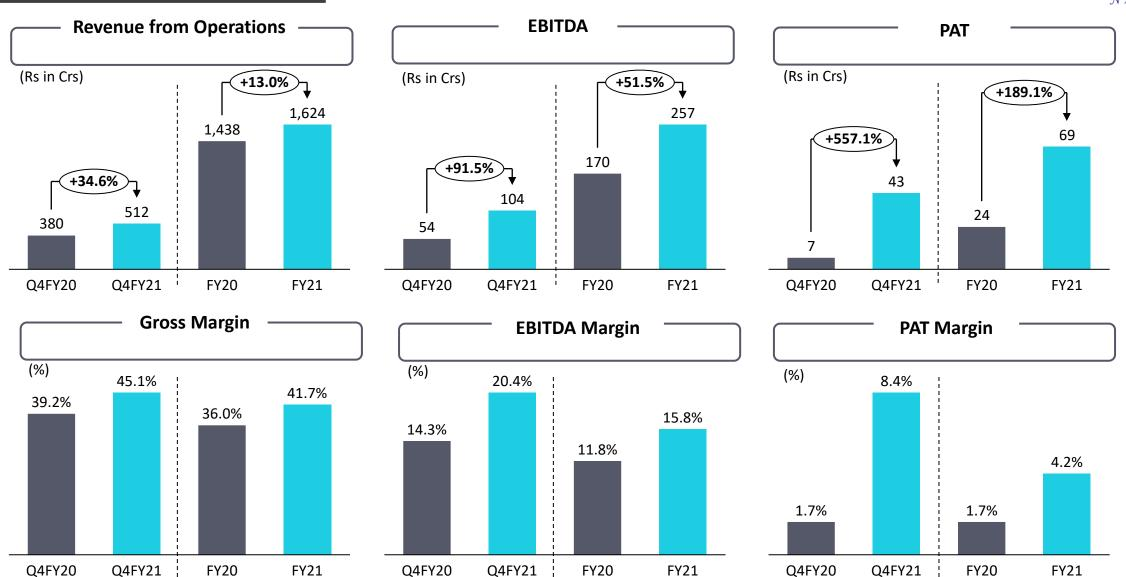




- Steady increase in sales of Yarn over FY17-FY21
- Added the value-added segment of Woven fabrics and Finished Fabrics in FY20
- Achieved sales of 22.8 mn Meters of Woven Fabric in FY21 contributing to 15% of revenue in FY21
- Value-added segments have higher profitability

Quarterly Financial Highlights





Profit and Loss Statement



Particulars (Rs. Crores)	Q4FY21	Q4FY20	Y-o-Y	FY21	FY20	Y-o-Y
Revenue from Operations	512	380		1,624	1,438	
Total Revenue	512	380	34.6%	1,624	1,438	13.0%
Cost Materials Consumed	304	232		972	922	
Change in Inventories	-23	0		-26	-2	
Total Overheads	281	231		946	920	
Gross Margin	231	149	55.0%	678	518	30.8%
Gross Margin (%)	45.1%	39.2%		41.7%	36.0%	
Employee Expenses	30	28		112	94	
Other Expenses	97	67		309	254	
EBITDA	104	54	91.5%	257	170	51.5%
EBITDA Margin (%)	20.4%	14.3%		15.8%	11.8%	
Depreciation	22	24		91	81	
Other Income	0	1		2	2	
EBIT	82	31	168.8%	168	91	84.3%
EBIT Margin (%)	16.1%	8.1%		10.4%	6.3%	
Finance Cost	16	21		62	56	
Profit Before Tax	66	10	569.0%	107	36	198.8%
Profit Before Tax%	13.0%	2.6%		6.6%	2.5%	
Tax	24	3		38	12	
Profit After Tax	43	7	557.1%	69	24	189.1%
PAT Margin (%)	8.4%	1.7%		4.2%	1.7%	
EPS (As per Profit after Tax)	7.62	1.16		12.25	4.24	
Cash EPS	11.55	5.50		28.44	18.60	

Balance Sheet



Particulars (Rs. Crores)	FY21	FY20	FY19	FY18	FY17
ASSETS					
Non-current assets	1,073	1,156	1,015	582	617
Property, Plant and Equipment	1059	1138	523	569	613
Capital work-in-progress	2	0	468	4	-
Intangible Assets	1	2	0	0	0
Other non-current assets	12	16	23	8	4
Current assets	603	489	421	346	268
Inventories	355	265	228	205	170
Financial Assets					
(i) Trade receivables	166	153	121	88	48
(ii) Cash and cash equivalents	0	0	3	0	1
(iii) Bank balances other than (ii)	1	0	0	0	0
(iv) Other Financial Assets	1	0	3	0	3
Current Tax Asset (Net)	0	1	0	0	0
Other Current Assets	81	70	67	52	46
TOTAL	1,676	1,645	1,436	929	885

Particulars (Rs. Crores)	FY21	FY20	FY19	FY18	FY17
EQUITY AND LIABILITIES					
EQUITY	563	494	483	417	264
Equity Share Capital	56	56	56	56	46
Other Equity	507	438	426	361	218
Non-Current Liabilities	637	726	660	336	411
Financial Liabilities					
(i) Borrowings	564	676	619	311	389
(ii) Other Financial Liabilities	0	0	0	0	0
Deferred Tax Liablities (Net)	54	33	30	17	14
Provisions	20	17	12	9	8
Current liabilities	476	425	293	176	210
Financial Liabilities					
(i) Borrowings	283	287	185	88	112
(ii) Trade Payables	55	41	35	26	18
(iv) Other Financial Liabilities	126	91	66	58	75
Other Current Liabilities	7	4	3	2	4
Provisions	2	2	1	1	1
Current tax liabilities (net)	4	0	3	1	0
TOTAL	1676	1,645	1,436	929	885

Cash Flow Statement



Particulars (Rs. Crores)	FY21	FY20	FY19	FY18	FY17
Operating profit before working capital changes	260	172	181	158	134
Changes in working capital	-89	-64	-59	-76	-65
Cash generated from Operations	171	108	123	81	69
Direct taxes paid (net of refund)	(16)	(10)	(19)	(15)	(16)
Net Cash from Operating Activities (A)	155	98	104	66	54
Net Cash from Investing Activities (B)	-11	-217	-483	-20	-241
Net Cash from Financing Activities (C)	-144	116	382	-47	188
Net change in Cash & Cash Equivalents	0	-3	3	-1	1

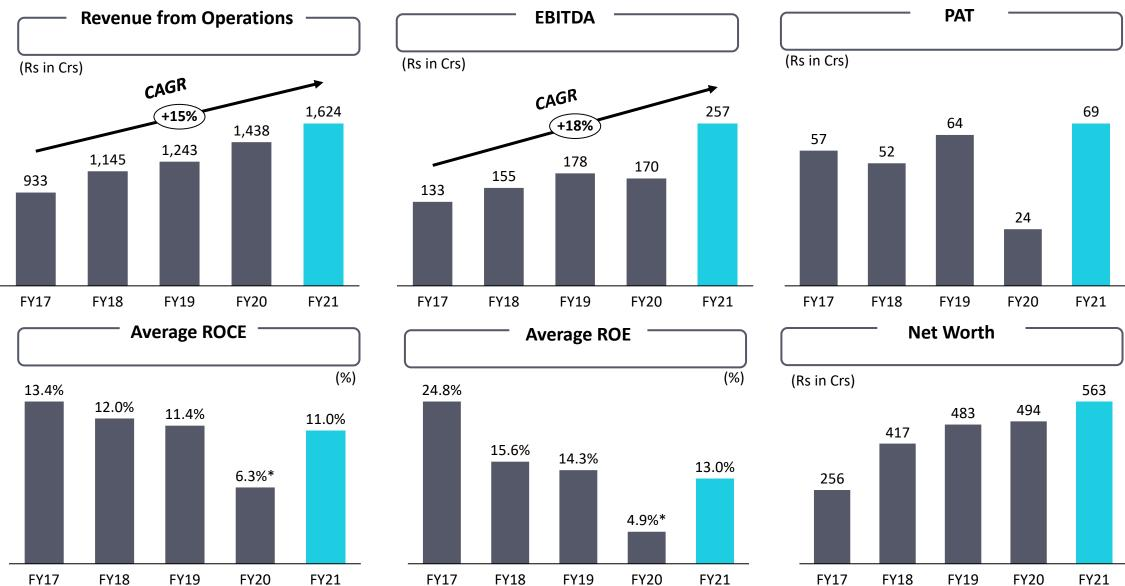
Historical Profit and Loss Statement



Particulars (Rs. Crores)	FY21	FY20	FY19	FY18	FY17
Revenue from Operations	1,624	1,438	1,243	1,145	933
Total Revenue	1,624	1,438	1,243	1,145	933
Cost Materials Consumed	972	922	789	714	617
Change in Inventories	-26	-2	-7	13	-28
Total Overheads	946	920	781	728	589
Gross Margin	678	518	461	418	344
Gross Margin (%)	41.7%	36.0%	37.1%	36.5%	36.9%
Employee Expenses	112	94	68	61	52
Other Expenses	309	254	215	202	159
EBITDA	257	170	178	155	133
EBITDA Margin (%)	15.8%	11.8%	14.3%	13.5%	14.3%
Depreciation	91	81	55	56	42
Other Income	2	2	3	2	1
EBIT	168	91	126	101	93
EBIT Margin (%)	10.4%	6.3%	10.2%	8.8%	9.9%
Finance Cost	62	56	29	30	22
Profit Before Tax	107	36	97	71	70
Profir Before Tax%	6.6%	2.5%	7.8%	6.2%	7.5%
Tax	38	12	33	19	13
Profit After Tax	68.87	24	64	52	57
PAT Margin (%)	4.2%	1.7%	5.2%	4.6%	6.1%
EPS (As per Profit after Tax)	12.25	4.24	11.43	10.56	12.51
Cash EPS	28.44	18.61	21.17	21.89	21.60

Historical Financial Highlights

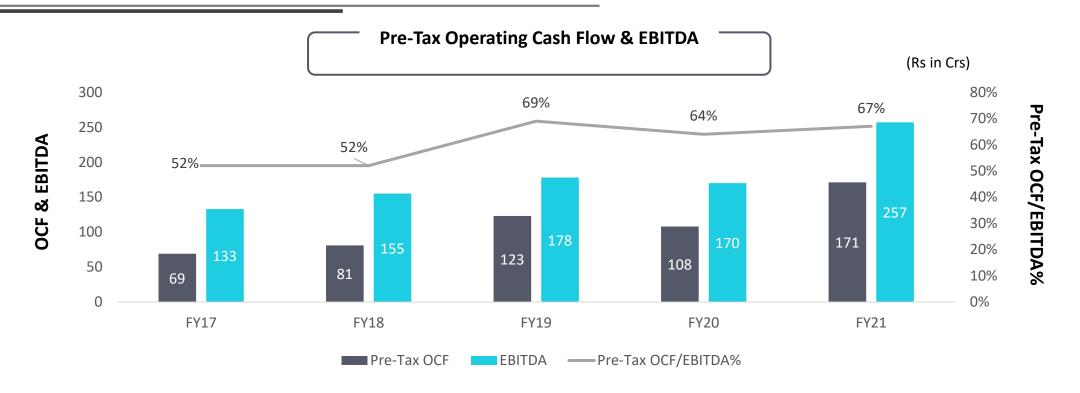




^{*} On account of major expansion under execution, 2020 Capital Ratios impacted

Strong Operating Cash Flows





- Witnessed consistent growth in Cash flows from operations and Cash EPS
- Achieved robust Operating Cash Flows in the year of challenges and disruption
- Witnessed CAGR growth of 19.89% over 2017 2021



Company Overview

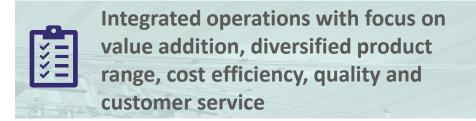
A Resilient Organisation

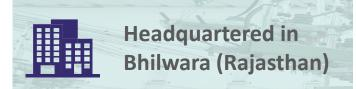


India's Leading manufacturer of Cotton & Blended Yarn, Knitted Fabrics, Greige and Finished Woven Fabrics
















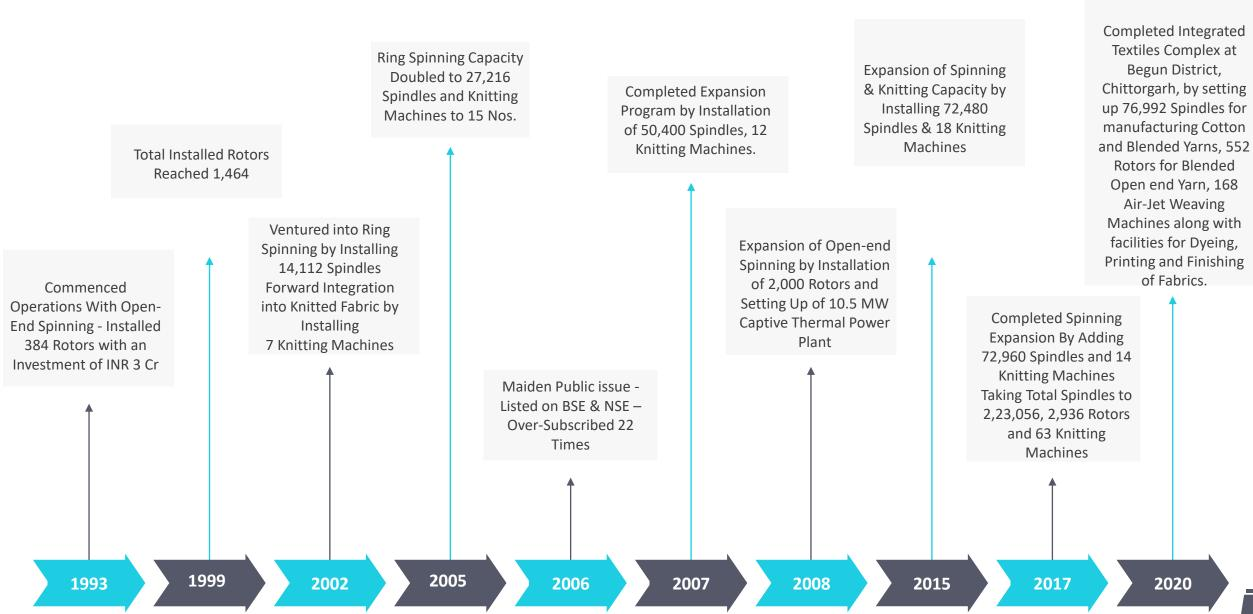






Our Journey





Our Competitive Edge



State-of-the-art manufacturing facilities

Achieved higher productivity and efficient utilization on the back of investments in R&D and cutting-edge technology



Growth Driven Strategy
Leads to Success



Building Reliability across Globe

Domestic Manufacturing plants located in the cotton growing belt giving logistics and cost advantages

Strong International Presence with long term relationships with customers

Cost Efficient Operations

Efficient Project Execution of large projects leading to savings in capital cost and faster utilization of assets









Environmentally responsive

Zero Liquid discharge system to ensure no liquid disposal

Versatile Product Mix & Innovative Offerings

Offering complete range of products that fulfills the wide end industry needs and State of Art Fabric Designing facilities helps to develop innovative design





Experienced and highly qualified promoters

Strong entrepreneurship and vast experience of the Promoters have helped create a strong business model for the company

Cost Efficient Operating Model





Our best in-class technology and state-of-art machineries results in cost efficiency, faster turn around and further enhances our efficiency quotient



Our ability to reprocess the waste and use that as an input does additional savings of raw material



Captive solar power and generators helps in reducing power cost and ensures Consistent power supply



With its focused endeavors and strong research and development, the company has been successful in developing value-added products



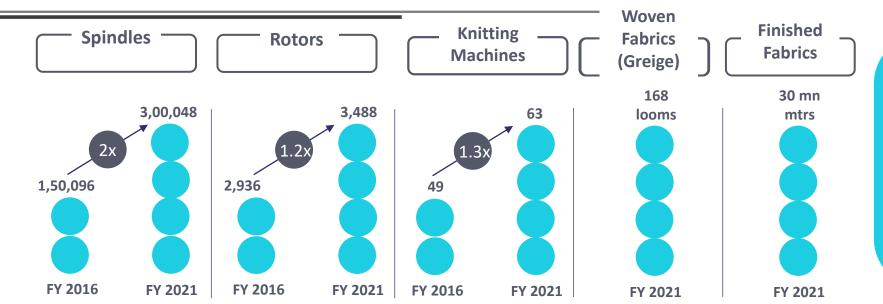
Our plants are located on national highways and in proximity to ports and cotton-producing areas which helps us in saving the transportation cost and quick delivery turnaround



Large availability of cotton within 250km radius with production of nearly 10 lakh bales of cotton

Integrated Operations – Fibre to Finished Fabrics





Overall Production Capacity

Yarn: 72,000 TPA

Knitted Fabrics: 8,500 TPA

Processed Woven Fabrics with Dyeing, Finishing and Printing capacity of 30 mn MTS/PA

VALUE-CREATION PROCESS

Quality Cotton Procurement
Sourcing of raw material as per strict Quality parameters

R&D trials undertaken produce wide range of Yarns and Fabrics
Cotton & Blended Yarn
Knitted and Woven Finished Fabrics
Taking Customer feedback inculcating development of the product

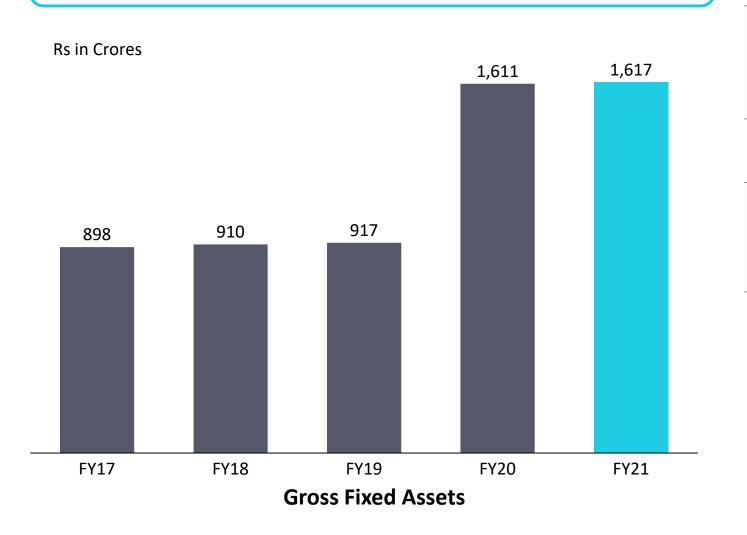


Reaching out to customers across India and abroad through strong distribution network

Building Strong Asset Base



Steadily Expanding the assets Portfolio by adding plants to focus on Value-added Products





Increasing contribution of VALUE-ADDED PRODUCTS



CATER to INTERNATIONAL MARKETS



Most of capex eligible for State Investment subsidy, leading to better ROE


Wide Product Range & End-User Application



Products

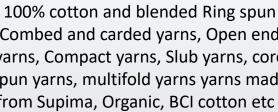
Offerings

End-User Applications



The company offers a wide range of products cater varied customer needs and end user application

Combed and carded yarns, Open end yarns, Compact yarns, Slub yarns, core spun yarns, multifold yarns yarns made from Supima, Organic, BCI cotton etc., Count range 6 to 100s





Woven Apparel



Knitted Apparel







Bed Linen

Knitted Fabric

An extensive portfolio of knitted fabrics to meet the rising demand of high quality fabrics in the global apparel industry

Single jersey, Open width with Elastene, 3 t fleece, interlock, Rib etc



Inner Wear





Comfort Wear





Sports Wear



Masks

Finished Woven Fabrics

A complete range of Dyed and Printed Fabrics for Fashion, Apparel and work wear industry

100% Cotton & Cotton Blends in Piece dyed, Printed, Yarn Dyed variations in different weaves and Finishes including special finishes









Protective Wear

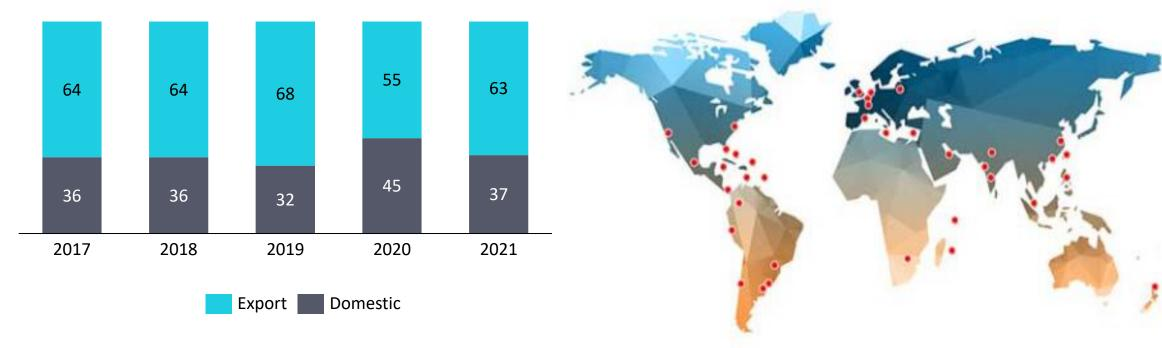




Fortifying Global Presence



Geographical Distribution of Revenue %



- Crossed Rs. 1,000 crore turnover from Exports during the fiscal ended FY21
- Strong R&D on developing value-added products combined with systematic processes and robust distribution network has allowed us to create value for both global and domestic client base
- The company exports more than 63% of its production to over 60 countries across the globe. However, the company has started to focus on domestic market, in view of increased domestic consumption and per capita spend on clothing in India

Preferred Source to Our Customers







INDIA, A PREFFERRED PARTNER

Overseas end-user textile and apparel players prefer to source their yarn and fabrics requirements from India



PRESENCE IN VALUE ADDED FABRICS

Our foray into the Finished Fabric segment has allowed us to tap the exciting growth prospects into this space and further strengthen our foothold in the International Fashion Arena



FOCUSED CUSTOMER SERVICE

The company has always remained committed to customer service by timely delivery, offering wide basket of products and best in class after sale service.



STRONG TECHNOLOGICAL CAPABILITIES

Cutting-edge technology, continuous investments in R&D, and international quality standard products have made us one of the leaders in yarn and fabric manufacturing

Fully equipped to add customer value



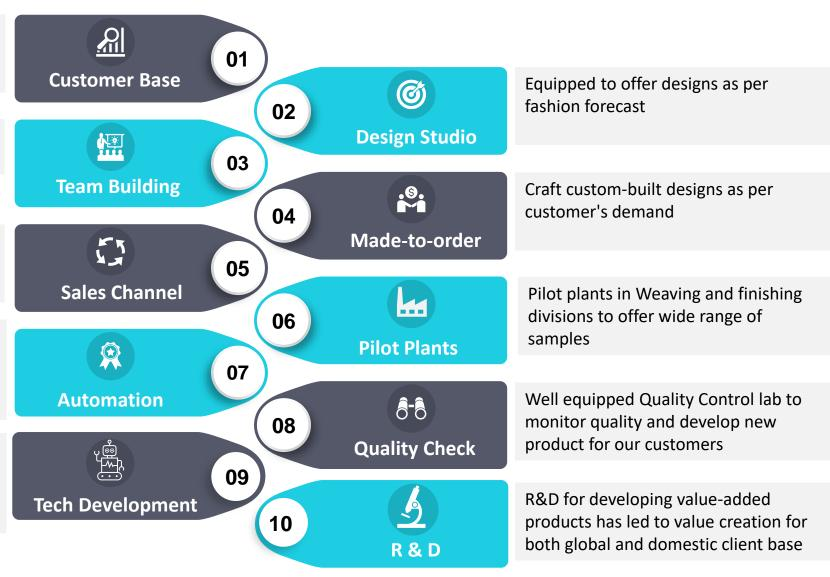
Established and diversified client base, association with various international/domestic agents

Harmonious team spirit in maintaining good employee-employer relations

Hybrid marketing module comprising of direct customers approach and through agent network

Consistent check of facilities to optimize performance and control breakdowns through online monitoring systems

Continuous investment in latest technology which churns to achieve enhance capacity utilization and economies of scale



Our Clientele Base



Domestic





























International























Industry Opportunities



Growth drivers for textile sector in FY2022

- Evolving Market Landscape and Business Dynamics
 - ▶ Availability of Raw Materials, India has advantage of abundant availability of Raw materials i.e., Cotton and Manmade fibers at international competitive prices. This will lead to future growth
 - ▶ Ban imposed by the US on textile items made from cotton using prison labour in Xinjiang Autonomous Region in September 2020, also presents growth opportunities
- Policy Support and Challenges
 - ▶ Clarity on the structure and rates of export incentives in India remains a key development to watch out for in the sector, as it will have a bearing on the competitiveness of India's apparel exports, and help the players plan pricing better
 - ▶ The Production Linked Incentives scheme (PLI) for textiles, will create opportunities for further growth for the industry and company.
- Social Trends and Consumer Sentiments
 - ► Shift in buying pattern
 - Price Sensitivity
 - ► E-Commerce surge

OUTLOOK

- Pent up demand, reduced channel inventory, increased consumer confidence together with recovery in economic prospects and overall buying power are estimated to support sales growth in FY 2022 Revenues
- Export demand is likely to be supported by competitive domestic cotton prices and US-China trade issues. With recovery in demand, growth in FY2022 is likely to be driven by volumes as well as realisations
- India being largest producer and exporter of cotton & blended yarn, will be largest beneficiary of demand recovery

Pandemic impacted the sector especially the domestic segment. However, easing of restrictions and environment dynamics helped pick-up in exports which led the way to recovery for the company

Accreditations



- The company is having all quality certification as per International Standards
- The company has also been certified by OEKOTex,
 Global Organic Textile Standard (GOTS) which
 prescribes standards for the processing of fibres
 from certified organic agriculture
- The company has also been authorized to use the SUPIMA trademark, Cotton USA, which also certifies that Company is purchasing, consuming or using yarn or fabric made from America Pima cotton that is grown in the United State of America

Our Quality Certifications























Awards and Recognitions



Texprocil Awards



Silver plaque for the second highest exports of Cotton Yarn counts 50s and above for the year 2018-19



Bronze Trophy for the third highest exports of Cotton Yarn counts 50s and below under Category II for the year 2015-16



Silver Trophy for Second Highest Exports in the category of Grey Fabrics for the years 2006-07, 2007-08 and 2017-18.



Bronze Trophy for Third Highest Exports in the category of Grey Fabrics for the years 2010-11, 2014-15 and 2015-16





Other Recognitions



"UCCI Excellence Award" by Udaipur Chamber of Commerce & Industry under the "Large Manufacturing Enterprise" category in year 2017, 2018 and 2019



Conferred with Rajasthan Energy Conservation Award and won first prize in large scale spinning for the years 2014-15 and 2015-16 and second prize in 2017-18 and 2018-19



State Award for **"Excellence in Exports"** for the years 2007-08, 2010-11, 2013-14 and 2016-17 by the Government of Rajasthan

Experienced Promoter Group





Mr. R. L. Nolkha

- Senior professional with FCA, FCS & FCMA Qualifications with more than 45 years of indepth experience of textile industry and marketing
- Has been associated with well reputed textile group as Managing Director for 18 years in Branded Fabric marketing
- Presently Vice Chairman of Confederation of Textiles Industries (CITI) and on Board of Governors of Textiles Skill Development Council. Also served as Chairman of Rajasthan Textile Mills Association ,Northern India Textiles Research Association and President of Mewar Chamber of Commerce & Industry
- Provides Long term Vision and Strategic Directions to the Company



Mr. Dinesh Nolkha

- Professionally Qualified with FCA & FCMA with about 29 Years of Industrial experience
- Instrumental in setting up the company
- Handles Yarn Marketing, Finance and General Administration
- Presently Chairman Northern India Textiles Research Association (NITRA) and Committee member Rajasthan Textiles Mills Association (RTMA) . Earlier served as President of Mewar Chamber of Commerce & Industry



Mr. Nitin Nolakha

- A Management graduate with more than 20 Years of Industrial experience
- Member of Managing Committee of Mewar Chamber of Commerce and Industry
- Looking after Marketing of Fabrics , procurement of Materials and implementation of projects

Responsible Corporate







 Installation of Solar Rooftop system in Hostel Building



Promoting education of differently-abled children, construction of rooms in school



Construction of toilets as a part of Swachh
Bharat Abhiyan



- Contribution towards COVID relief
- Rural development activity by construction of drainage system



Contribution to
Confederation of
Textiles industries (CTI)
for cotton development
and research



Installation of energyefficient equipment. Zero liquid discharge system through reutilization of wastewater









Contributing to Sustainable Development Goals



















Contributing to the Sustainable Development Goals adopted by all the UN Member States in 2015, as a part of the 2030 Agenda for Sustainable Development

Way Forward...





- CONSOLIDATION
 - Consolidate our existing products and capacities
- TOPLINE GROWTH

 Strive to maintain topline growth momentum by optimizing capacity utilisation and continue to add value-added products
- GROWTH OPPORTUNITIES

 Debottlenecking of existing manufacturing facilities to increase production base
- GEOGRAPHICAL EXPANSION
 Continue to explore newer markets across the geographies
- GOVERNMENT SUPPORT
 Closely watching the situation of pandemic and Govt Policies to chart out future growth plans
 - ✓ Government thrust on Atmanirbhar Bharat is expected to surge internal demand for raw materials thereby uplifting industry ecosystem
 - ✓ Capitalize on growth opportunities arising from Government's PLI scheme



For further information, Please Contact:

Company:



CIN: L17111RJ1992PLC006987

Mr. P Maheshwari- CFO

pmaheshwari@nitinspinners.com

www.nitinspinners.com

Investor Relation Advisors:

SGA Strategic Growth Advisors

CIN: U74140MH2010PTC204285

Akashi Modi / Vinit Vora

akashi.modi@sgapl.net / vinit.vora@sgapl.net

+91 96198 96128 / +91 98190 68322

www.sgapl.net