Industrial Growth Center, Siltara Raipur (CG) 493111, India Tel: +91 771 2216100 Fax: +91 771 2216198/99 PAN No.: AAACR6149L CIN: L27100MH1973PLC 016617

www.seml.co.in info@seml.co.in An ISO 9001, ISO 14001 & OHSAS 18001 Certified Company





25th May 2021

BSE Ltd Phiroze Jeejeebhoy Towers Dalal Street - Mumbai 400 021 Fax No.: 91-22-22721919,

Security Code: 504614

National Stock Exchange of India Ltd. Exchange Plaza, Bandra Kurla Complex Bandra (E), Mumbai - 400051 Fax No: 022-26598120

Security Code: SARDAEN

Dear Sir,

Sub: Investor Presentation on the results for the Q4/FY21

With reference to the captioned subject, pursuant to Regulation 30 (6) read with Part A of Schedule III of SEBI (Listing Obligations and Disclosure Requirements) Regulation 2015, we are enclosing herewith the Investor Presentation on the Q4/FY21 results of our Company.

The said Investor Presentation is also being placed on the website of the Company www.seml.co.in. The said presentation will also be shared with various Analysts / Investors.

You are requested to take the information on records and disseminate the same for the information of the investors. Please acknowledge receipt.

Thanking you,

Yours faithfully, For Sarda Energy & Minerals Ltd.

ed Signatory

Encl: As above



SARDA ENERGY AND MINERALS LIMITED

Mining | Steel | Ferro Alloys | Hydro Power



Safe Harbour Statement

This presentation and the accompanying slides (the "Presentation"), which have been prepared by Sarda Energy & Minerals Ltd (the "Company") solely for information purposes and do not constitute any offer, recommendation or invitation to purchase or subscribe for any securities and shall not form the basis or be relied on in connection with any contract or binding commitment whatsoever. No offering of securities of the Company will be made except by means of a statutory offering document containing detailed information about the Company.

This Presentation has been prepared by the Company based on information and data which the Company considers reliable, but the Company makes no representation or warranty, express or implied, whatsoever, and no reliance shall be placed on, the truth, accuracy, completeness, fairness and reasonableness of the contents of this Presentation. This Presentation may not be all inclusive and may not contain all the information that you may consider material. Any liability in respect of the contents of, or any omission from, this Presentation is expressly excluded. All product names, logos, and brands are property of their respective owners. All company, product and service names used in this presentation are for identification purposes only. Use of these names, logos, and brands does not imply endorsement.

Certain matters discussed in this Presentation may contain statements regarding the Company's market opportunity and business prospects that are individually and collectively forward-looking statements. Such forward-looking statements are not guaranteeing of future performance and are subject to known and unknown risks, uncertainties and assumptions that are difficult to predict. These risks and uncertainties include, but are not limited to, the performance of the Indian economy and of the economies of various international markets, the performance of the industry in India and world-wide, competition, the company's ability to successfully implement its strategy, the Company's future levels of growth and expansion, technological implementation, changes and advancements, changes in revenue, income or cash flows, the Company's market preferences and its exposure to market risks, as well as other risks. The Company's actual results, levels of activity, performance or achievements could differ materially and adversely from results expressed in or implied by this Presentation. The Company assumes no obligation to update any forward-looking information contained in this Presentation. Any forward-looking statements and projections made by third parties included in this Presentation are not adopted by the Company and the Company is not responsible for such third-party statements and projections.



Table of Contents

1 Q4/FY21 - Key Highlights

2 SEML – De-risked and Diversified

3 Financial Performance

4 Corporate Social Responsibility







Q4 & FY21 | Key Highlights

Challenging Year – Exceptional Performance



Highest Ever EBITDA and PAT

- Consolidated EBITDA grew 96% YoY to INR 664 cr in FY21 and up ~9x YoY to INR 226 cr in Q4FY21
- Consolidated PAT grew 193% YoY to INR 376 cr in FY21 and INR 139 cr in Q4FY21 (loss in Q4FY20)



Highest Ever Dividend, backed by Enhanced Cashflows

 The Board has recommended highest ever dividend of INR 7.5 per share (75% of the face value) for FY21 (50% in FY20)



Won Two Coal Blocks In Recent Coal Mine Auctions

- Shahpur West Coal Mine, in Madhya Pradesh, with extractable reserves of **13.4 MMT**
- Gare Palma IV/7 Coal Mine, in Chhattisgarh, with extractable reserves of **142 MMT**



Pellet Capacity Expansion - From 6 lac MT to 8 lac MT

 Received the 'Consent to Operate' the enhanced capacity of Iron Ore Pellet with immediate effect in March 2021 by the Chhattisgarh Environment Conservation Board, Raipur



Sikkim Hydro Power Project - Achieves Synchronization

- Both units of 56.5 MW each has been synchronized with the Grid
- The plant with a total capacity of 113 MW is likely to commence commercial operation in **June 2021**



Consolidated P&L – Highest Ever Quarterly and Yearly EBITDA

INR in Cr	Q4FY21	Q4FY20	YoY	Q3FY21	QoQ	FY21	FY20	YoY
Revenues	699	438		604		2,199	2,000	
Other Income	42	-54		38		144	-17	
Total Income	741	384	93%	642	15%	2343	1,983	18%
Raw Material	422	273		367		1,347	1,293	
Employee Expenses	24	18		22		89	88	
Other Operating Expenses	68	70		67		243	263	
EBITDA	226	23	892%	187	21%	664	339	96%
EBITDA Margin (%)	30.6%	5.9%		29.1%		28.3%	17.1%	
Depreciation	19	19		19		75	78	
Interest	22	21		17		79	82	
Exceptional Items	-6	0		0		-15	0	
Profit Before Tax	180	-17	NA	151	19%	495	179	177%
Tax	42	12		34		115	43	
Share of P/L of Associates and JV	1	-2		-1		-4	-7	
PAT	139	-32	NA	116	20%	376	128	193%
PAT Margin (%)	18.8%	-8.3%		18.0%		16.1%	6.5%	
EPS	38.68	-8.95		32.06		104.00	35.05	
Adjusted EBITDA	204*	84	143%	155	31%	556*	396	40%

Note: 1) *Adjusted for Mark-to-Market gain of INR 22.9 Cr in Q4FY21 & INR 93.6 Cr in FY21; and Forex loss of INR 0.01 Cr in Q4FY21 & Forex gain of INR 14.2 Cr in FY21



Standalone P&L - Highest Ever Quarterly and Yearly EBITDA

INR in Cr	Q4FY21	Q4FY20	YoY	Q3FY21	QoQ	FY21	FY20	YoY
Revenues	551	281		440		1,595	1,424	
Other Income	27	-9		28		107	61	
Total Income	579	272	113%	467	24%	1,702	1,485	15%
Raw Material	338	171		261		974	920	
Employee Expenses	18	13		17		68	68	
Other Operating Expenses	51	56		47		182	195	
EBITDA	171	32	429%	143	20%	479	301	59%
EBITDA Margin (%)	29.5%	11.9%		30.5%		28.1%	20.3%	
Depreciation	12	13		12		48	51	
Interest	8	10		8		34	36	
Exceptional Items	-6	0		0		-15	0	
Profit Before Tax	145	9	1444%	122	19%	382	214	79%
Tax	34	4		28		85	32	
PAT	111	5	2035%	94	18%	297	182	63%
PAT Margin (%)	19.3%	1.9%		20.2%		17.4%	12.3%	
EPS	30.91	1.45		26.16		82.26	50.57	
Adjusted EBITDA	155*	58	167%	127	22%	425*	326	31%

Note: 1) *Adjusted for Mark-to-Market gain of INR 17.1 Cr in Q4FY21 & INR 50.3 Cr in FY21; and Forex loss of INR 1.8 Cr in Q4FY21 & Forex gain of INR 3.26 Cr in FY21



Balance Sheet - Comfortable Liquidity Position; Net D/E Below 1x

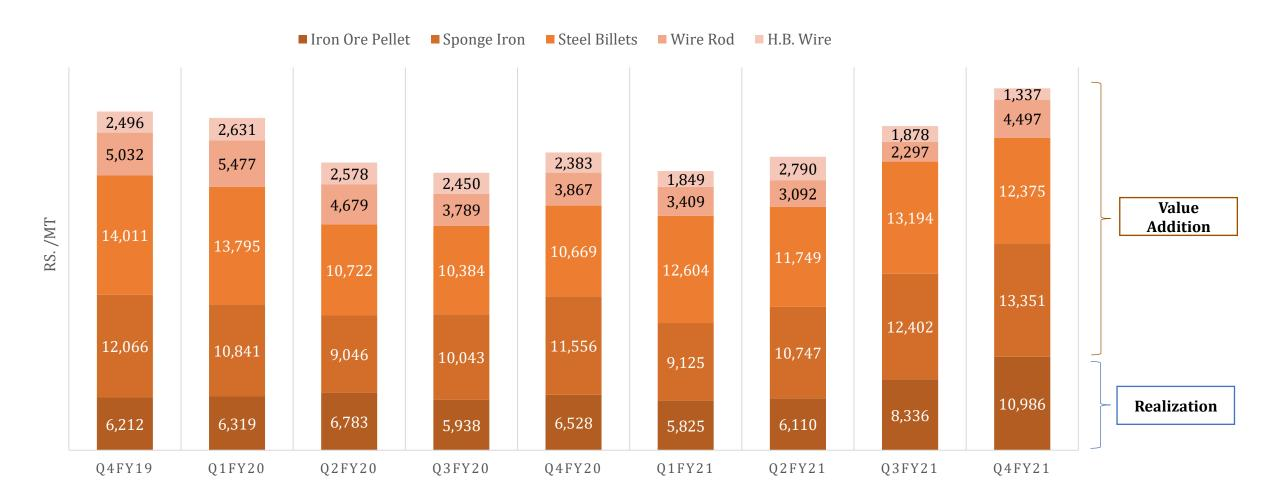
T. L.I (IND C.)	Conso	lidated	Stand	alone
Liabilities (INR Cr)	Mar-20	Mar-21	Mar-20	Mar-
Shareholder's Funds	1,870	2,221	1,731	2,01
Share capital	36	36	36	36
Other equity	1,834	2,185	1,695	1,97
Minority Interest	100	101	-	-
Non-Current Liabilities	1,506	1,595	306	27 1
Long-term borrowings	1,408	1,493	259	218
Other financial liabilities	28	8	2	3
Long-term provisions	9	9	3	2
Deferred tax liability	61	85	43	47
Current Liabilities	626	605	344	308
Short-term borrowings	215	108	106	11
Trade payables	214	205	137	165
Other financial liabilities	170	251	83	101
Short-term provisions	7	6	7	5
Other current liabilities	20	34	11	27
Total Equities & Liabilities	4,102	4,521	2,382	2,59

Accets (IND Cv)	Conso	lidated	Standalone		
Assets (INR Cr)	Mar-20	Mar-21	Mar-20	Mar-21	
Non-Current Assets	2,798	3,021	1,404	1,448	
Property, plant & equipment	1,209	1,172	497	481	
Capital W.I.P	1,365	1,619	26	66	
Investment property	52	53	43	45	
Intangible assets (incl. WIP)	71	62	11	3	
Investment in associates/JV	30	28	-	-	
Financial assets	25	25	809	822	
Other non-current assets	46	62	18	32	
Current Assets	1,304	1,500	978	1,142	
Inventories	501	579	370	439	
Trade receivables	124	138	62	78	
Investments	139	215	42	92	
Cash & cash equivalents	165	98	4	3	
Loans & advances	260	308	409	393	
Other current assets	116	163	91	136	
Total Assets	4,102	4,521	2,382	2,590	



Metals Segment - Firming Product Prices, Coupled With...

Steel Segment: Product wise Incremental Realization



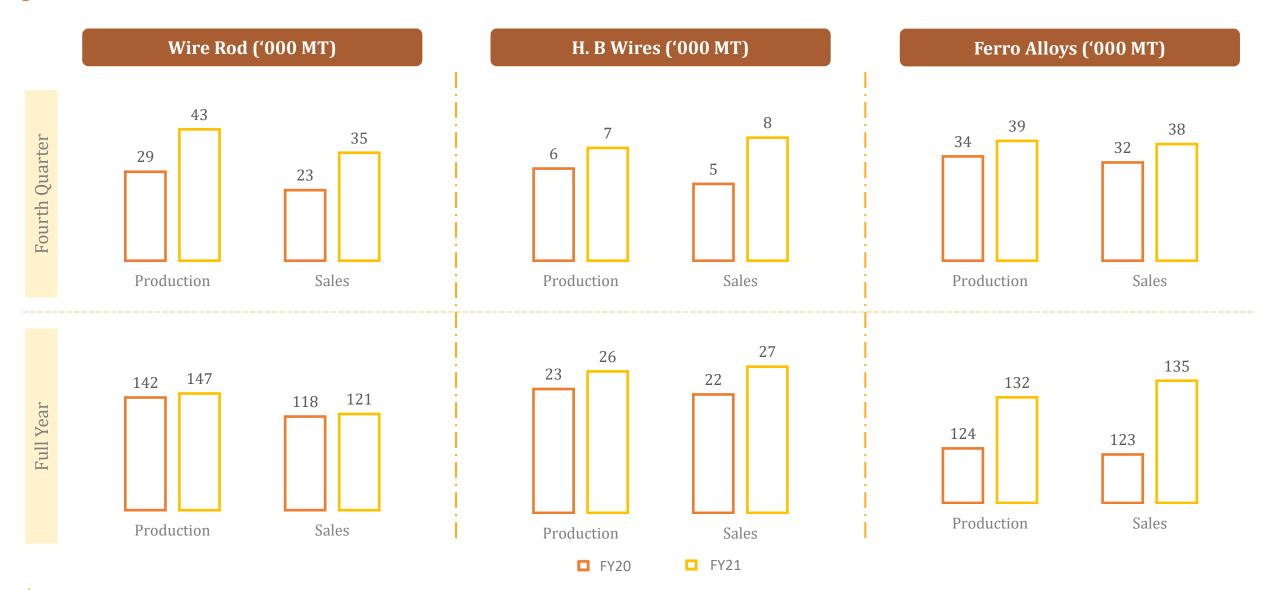


...Robust Volume Growth Across Products (1/2)



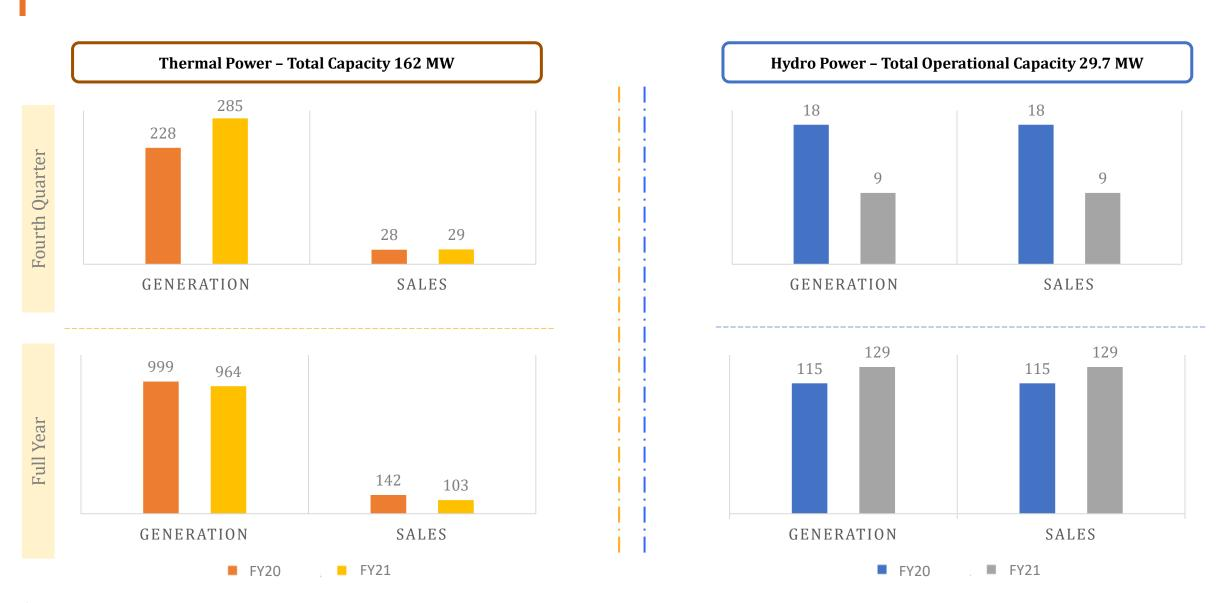


...Robust Volume Growth Across Products (2/2)





Power Segment - Highest Ever Hydro Power Generation; Set to Increase...





...With the likely Commissioning of the Sikkim Hydro Project in June 2021

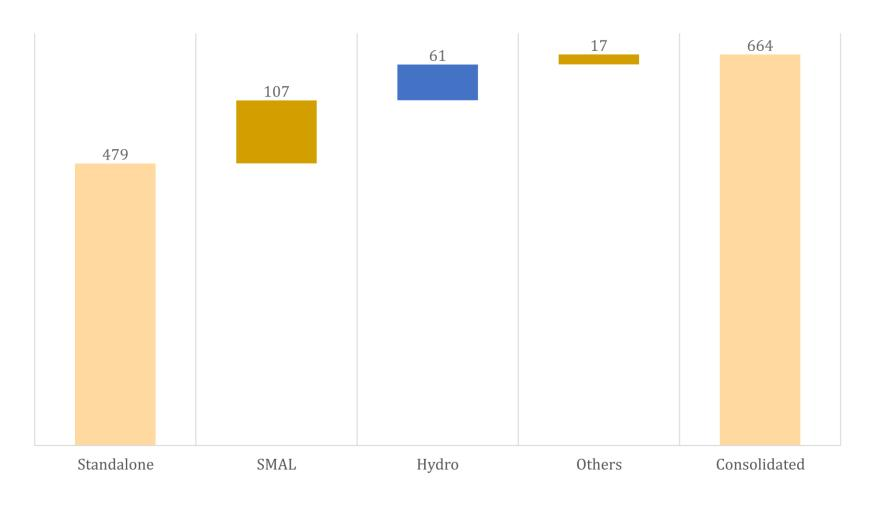




Note: Actual site pictures 13

...To Provide A Significant Fillip to EBITDA (Highest Ever in FY21)...

EBITDA Bridge - FY21 (in INR Crore)

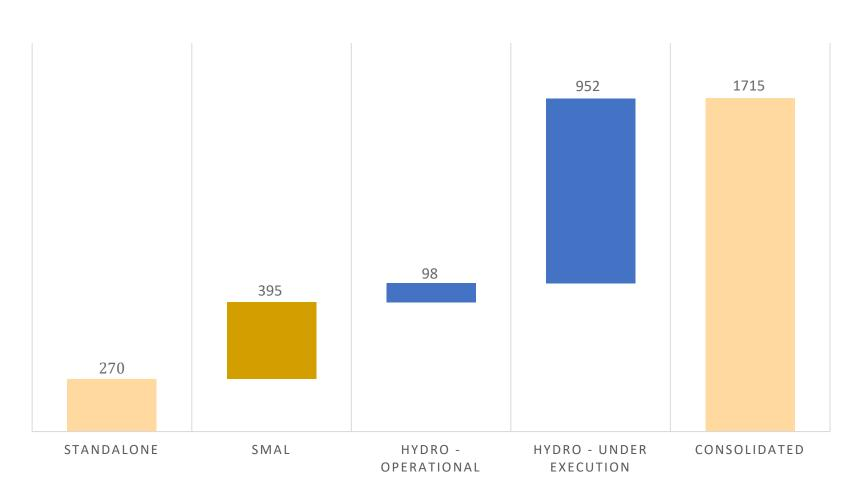


- A quantum jump in EBITDA is likely, post the commissioning of the Sikkim Hydropower Project.
- Resulting in significant diversification of cash flow profile of the Company.



... Debt Set To Be Pared Upon Operationalization Of Sikkim Hydro

Debt Bridge - FY21 (in INR Crore)



 Majority of the Total Debt is on account of the Sikkim Hydro project, repayment of which would start with the commissioning of the project as per the repayment schedule.



Key Strategies to Drive Growth and Competitive Advantage



Vertical Integration and Capacity Expansion

- Recently won two Coal Mines to reduce input costs
- Received 'Consent to Operate' the expanded capacity of Iron Ore Pellet plant from 6 lac MT to 8 lac MT, effective March 2021



Diversification

From Commodity to Green Energy Player (Hydro)

- De-risked by adding annuity-like Revenue Stream (Hydro Power)
- Nearing commercialization of a large sized (113 MW) project at Sikkim and nearly 25 MW of project in pipeline



Financial Prowess

- Comfortable liquidity and leverage position TOL/NW of 0.99x
- Set to improve with the commissioning of the Sikkim Hydro Power Project and utilization of Pellet capacity



Strong Focus on ESG

- Existing Hydropower portfolio of 142.7 MW and another 25 MW under execution
- Prudent governance philosophies and sustainable business practices with strong focus on social responsibility

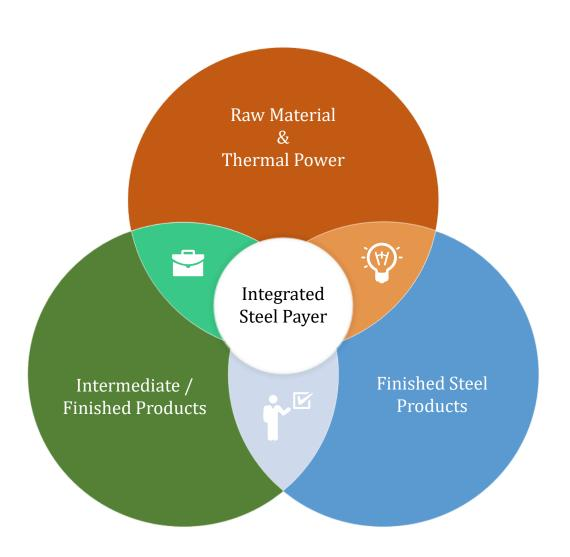
Well placed to continue on the growth trajectory





SEML | De-Risked and Diversified

Metal Business | Vertically Integrated Steel Player...



Raw Material & Thermal Power (Captively procured key inputs, assures cost and quality control)







Iron Ore Mine

Coal Mine

Thermal Power

Intermediate / Finished Products (Flexibility to sell products across entire product value chain)







Pellets

Sponge Iron

Billets

Finished Steel Products





Wire Rods

HB Wires



... Backed by Captive Resources, Driving Down Costs Significantly



Captive Iron Ore Mine

(Total Capacity of 1.5 MMT p.a.)

- Located at Rajnandgaon, Chhattisgarh, which is in proximity of only ~140 km from the Company's steel plant at Siltara, Chhattisgarh
- Currently operating at a capacity of 0.4 0.5
 MMT p.a.



Captive Thermal Plants

(Total capacity of 162 MW)

- Located at both the manufacturing facilities -Siltara, Chhhattisgarh and Vizag
- The combined power generation capacity stands at ~162 MW
- The average generation (FY17-21) stands at ~915 units p.a.
- Both plants combined **cater to ~100%** of the Company's in-house power requirement



Recently won two Coal Mines

(Total Capacity of 1.8 MMT p.a.)

- Shahpur West Coal Mine, in Madhya Pradesh, having extractable reserves of **13.4 MMT** and production capacity of 0.6 MMT p.a.
- Gare Palma IV/ 7 Coal Mine, in Chhatisgarh, having extractable reserves **142 MT** and production capacity of 1.2 MMT p.a. The Company has opearted this mine previously and expects to commission it by **Oct 2021**
- Both the mines are located within ~200 kms of the steel plant at Chhattisgarh, where the coal will be used, thereby further improving the operating efficienicies for the Company



Robust Presence Across Steel Products – Siltara Plant in Chhattisgarh...

		Pellets	Sponge Iron	Billets	Wire Rods	HB Wires
	Description	Produced from Iron Ore fines & sold domestically	Produced from captive Iron Ore Lumps & Pellets. Preferred Route of Steel making.	Semi finished steel product produced by continuous casting process. Well positioned with complete back-end integration.	Hot rolled product made from direct hot billet charging.	HB Wires- Wire rods are cold drawn to HB wires to sizes
(Current Capacity	8,00,000 MT	3,60,000 MT	3,00,000 MT	1,80,000 MT	30,000 MT
	Planned Expansion	Recently expanded by 2,00,000 MT	NA	Recently expanded to 3,00,000 MT	Increase in Billet production leads to rise in Wire Rods production	NA
	Captive Consumption	25 - 30%	50-55%	80-85%	15-20%	NA

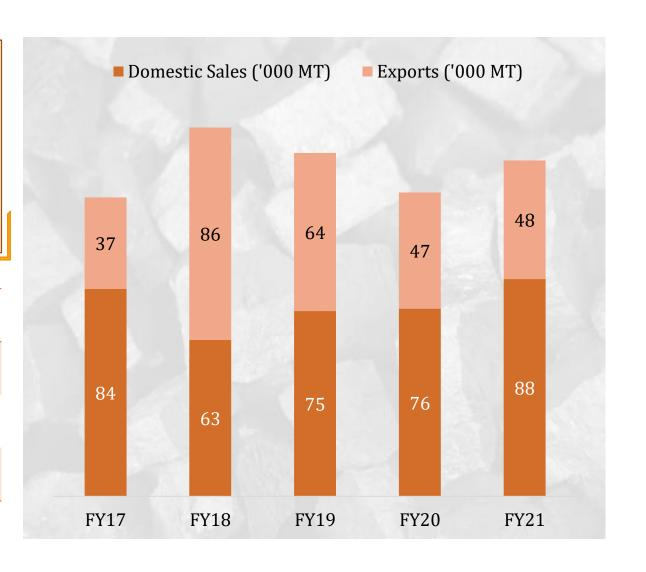


...And a Leading Manufacturer and Exporter of Ferro Alloys

- Manufactures manganese-based Ferro Alloys sold domestically as well exported to other countries
- Leading exporter of manganese-based Ferro Alloys
- Exports Awards:
 - SMAL received prestigious export promotion council award in 2018
 - SEML & SMAL received Two-Star export house status from GOI

Plant Location	Current Capacity	Primary Markets
Vishakhapatnam	2*33 MVA	Exports
Siltara, Raipur	5*9 MVA	Domestic
Total	111 MVA	

• Recently approved expansion project: Adding one more furnace of 36 MVA at the Vizag facility





Hydro Power Business | Operational Assets of ~30 MW...

	4.8 MW	24.9 MW		
Location	Uttarakhand	Chhattisgarh		
Name of the River	Sarju	Gullu		
Year of Commissioning	2008	2017		
Tariff	INR 3.85 per unit	INR 5.21 per unit		
Term of PPA	35-year PPA with State Discom	35-year PPA with State Discom		
PLF - FY21	57%	50%		
Debt (Current)	Debt Free since 2017	INR 98 Cr		
Key Updates	Expansion of 3 MW being proposed	Generating Free Cash Flows since its first year		

With State Governments' needing to blend their sources of power, Hydropower plants offer a **reliable and economically viable** means of **diversifying the Company's revenues** and are **best suited** to meet the **peak power** requirements of the **States**



... With an Additional ~138 MW in the Works

		<u> </u>			
	113 MW	24.9 MW			
Location	Sikkim	Chhattisgarh			
Name of the River	Rongnichu	Rehar			
Likely Year of Commissioning	2021	2025			
Tariff	Under determination	-			
Term of PPA	35-year PPA with Chhattisgarh State Discom	-			
Debt (Current)	INR 952 Cr	Financial closure under progress			
Key Updates	Nearing commissioning	Land acquisition & regulatory approvals underway			

Given the nature of Hydropower business, a **quantum jump in Company's EBITDA** is likely post commissioning of the Sikkim Hydropower Project (expected in June 2021)



Well-Experienced and Strong Leadership at the Helm



Kamal Kishore Sarda *CMD*

- Mechanical Engineer with 45 years experience in Iron and Steel Industry
- Responsible for the groups vision and strategic direction



Pankaj Sarda Joint MD

- Mechanical Engineer with 17 years experience in Iron and Steel Industry
- Responsible for steering SEML towards the path of growth



Padam Kumar Jain
Director & CFO

- CA, CS with a rich experience of more than 35 years
- Looks after accounting, finance, taxation, costing and corporate laws



Manish Sarda DMD, SMAL

- MBA in International Business with 26 years of experience in Iron and Steel Industry
- Focused on overall development of commercial activities and Ferro Alloys business
- Chairman of Indian Ferro Alloy Producers' Association



Neeraj Sarda DMD, SMAL

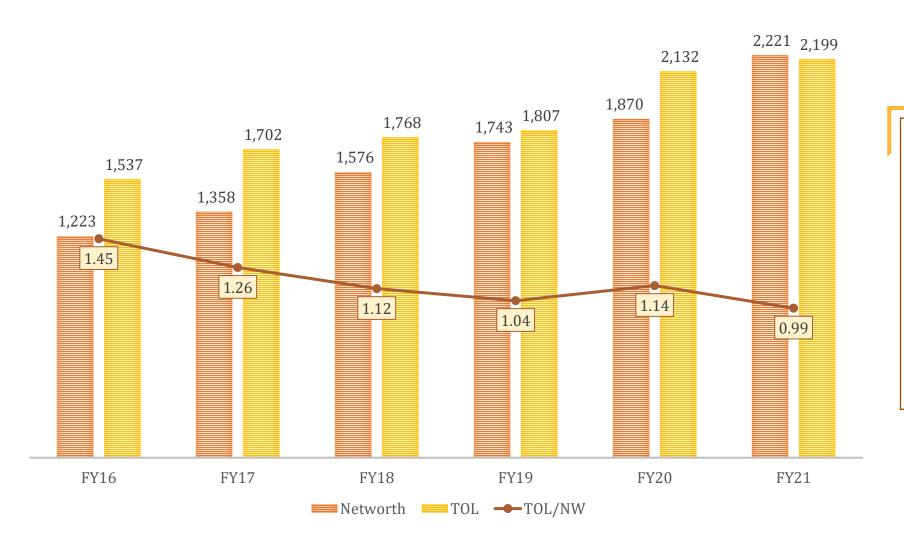
- MBA in Finance &
 Marketing with more than
 16 years of experience in
 Iron & Steel Industry
- Second generation entrepreneur, responsible for the entire Vishakhapatnam operations





Financial Performance

Strong Balance Sheet: Comfortable Leverage Position



- Improving TOL/ NW ratio along with strong liquidity position
- With additional cashflows post commissioning of Sikkim Hydro project, the liquidity will further strengthen



Consolidated P&L – Consistent Growth and High Profit Margins

INR in Cr	FY17	FY18	FY19	FY20	FY21
Revenues	1,434	2,217	2,324	2,000	2,199
Other Income	67	70	17	-17	144
Total Income	1,502	2,287	2,341	1,983	2343
Raw Material	942	1,478	1,493	1,293	1,347
Employee Expenses	75	77	87	88	89
Other Operating Expenses	200	260	261	263	243
EBITDA	284	472	499	339	664
EBITDA Margin (%)	19%	21%	21%	17%	28%
Depreciation	69	73	76	78	75
Interest	94	97	99	82	79
Exceptional Item	-	-	-	-	-15
Profit Before Tax	122	302	324	179	495
Share of Associates and JV	(28)	8	-	(7)	(4)
Tax	23	90	117	43	115
PAT	127	205	207	128	376
PAT Margin (%)	8%	9%	9%	6%	16%
EPS	35.58	56.01	56.36	35.05	104.00



Consolidated BS – Conservative Capital Structure and Strong Liquidity Profile

INR in Cr	FY17	FY18	FY19	FY20	FY21
Share Capital	36	36	36	36	36
Tangible Networth	1,322	1,540	1,707	1,834	2,185
Minority Interest	83	88	132	100	101
Long Term Borrowings	936	998	1,078	1,436	1,500
Short Term Borrowings	348	327	268	215	108
Other Liabilities	390	423	461	481	591
Total Liability	3,115	3,413	3,681	4,102	4,521
Net Fixed Asset	1,194	1,367	1,358	1,332	1,287
CWIP	788	775	1,054	1,365	1,619
Investment	226	215	196	169	243
Cash & Cash Equivalents	11	68	45	165	98
Other Assets	896	988	1,028	1,071	1,274
Total Assets	3,115	3,413	3,681	4,102	4,521





Corporate Social Responsibility

Focus on Safety, Health & Social Responsibility



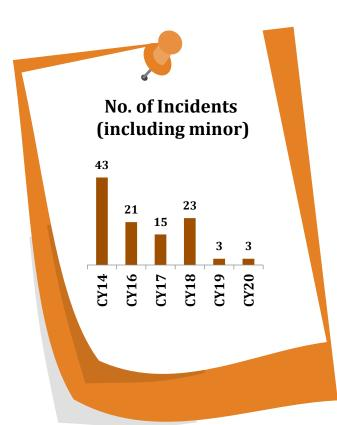
Health & Safety

SEML awarded - Appreciation Award for Best Company in the Entire Eastern Region in Safety category

Regular medical check ups & inhouse medical facilities

Incident rate (including minor injuries) has seen a declining trend over past few years

Conducting trainings on safety measures every year





Social Responsibility

Adopted 90 single-teacher schools in the tribal areas of Chhattisgarh

Runs well-equipped ambulance with doctors & has set up first-aid facilities in the villages surrounding its mines

Potable water supply to villages

Conducted awareness on mother and child health care programs

Regularly supporting local administration in COVID-19 related measures



COVID-19 Initiatives





Donated Food Grains to Villagers





Provided Medical Kit & Apparatus help to COVID-19 Hospitals



COVID testing camps for Villagers



Vaccine Drive for Employees



Responsible Corporate Citizen (1/2)

Education: Enabling quality education in community

Salary support to Teachers at Siltara & Mines area village schools; Reward to Meritorious students of 10th & 12th; Support to Educational Trust development; Support to Ekal Vidyalayas for education development of tribal students with FTS; Imparted computer education for village students

Health: Preventive & curative healthcare services

Operating mobile medical van with free medicines in mines area villages; Mobilized Doctors for community healthcare services; Financial support to critical patients for their advanced treatment and organised various health/blood donation camps

Infrastructure: Creating community assets

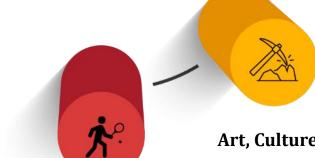
Creation of community assets like community hall, service road, cross drain, walkways etc. for the community benefit in nearby villages and created Rainwater harvesting structures for water shed development

Livelihood: Environmental & economical sustainability

Mass bamboo plantation, Pond deepening work for Water shed development, Potable water supply in Siltara, Mandhar & Mines area villages, Compensation to farmers for crop loss at Akoli & Tada village, Livelihood development of physically challenged, Saplings for plantation under Udaan Scheme, Sewing Training program

Art, Culture and Sport: Sports & culture development

Support for the local cultural promotion festival - Jhanki, Dance & Folk Art in villages; Support for the local sports and culture like Madai Mela and Kabaddi, etc.; Support to Mr Shrimant Jha Para Olympic Wrestler & Mr Anshuman Sharma



Responsible Corporate Citizen (2/2)

Education







Health







Infrastructure







Livelihood







Cultural









THANK YOU



Mr. Nilay Joshi (Head – Corporate Finance) njoshi@seml.co.in

125 B-Wing Mittal Court, Nariman Point, Mumbai 400 021



Ms. Pooja Sharma / Ms. Sheetal Keswani pooja.sharma@stellar-ir.com / sheetal@stellar-ir.com Kanakia Wall Street, Andheri (East), Mumbai 400 093

www.seml.co.in