

May 23, 2023

National Stock Exchange of India Limited			BSE Limited			
Exchange Plaza, 5 th Floor			Corporate R	Corporate Relationship Department		
Plot No. C/1, G Block; Bandra (East)			Phiroze Jeejeebhoy Towers			
Mumbai 400 051			Dalal Street; Fort, Mumbai 400 001			
Equity	Scrip Code	RADIOCITY	Equity	Scrip Code	540366	
	ISIN	INE919I01024		ISIN	INE919I01024	
NCRPS	Scrip Code	RADIOCITY	NCRPS	Scrip Code	717504	
	ISIN	INE919I04010		ISIN	INE919I04010	

Sub: Investor Presentation on Audited Financial Results of the Company for the fourth quarter and financial year ended March 31, 2023

Dear Sir/Ma'am,

In accordance with Regulation 30 of the SEBI (Listing Obligations and Disclosure Requirements) Regulations, 2015, please find enclosed herewith a copy of presentation to Analysts/ Investors on the financial performance of the Company for Audited Financial Results of the fourth quarter and financial year ended March 31, 2023.

The aforesaid Analysts/ Investors Presentation is also available on the website of the Company https://www.radiocity.in

Kindly take the above on your record.

Thanking you
For Music Broadcast Limited

Arpita Kapoor Company Secretary and Compliance Officer

Encl: as above











Safe Harbor





This presentation and the accompanying slides (the "Presentation"), which have been prepared by **Music Broadcast Limited** (the "Company"), have been prepared solely for information purposes and do not constitute any offer, recommendation or invitation to purchase or subscribe for any securities, and shall not form the basis or be relied on in connection with any contract or binding commitment what so ever. No offering of securities of the Company will be made except by means of a statutory offering document containing detailed information about the Company.

This Presentation has been prepared by the Company based on information and data which the Company considers reliable, but the Company makes no representation or warranty, express or implied, whatsoever, and no reliance shall be placed on, the truth, accuracy, completeness, fairness and reasonableness of the contents of this Presentation. This Presentation may not be all inclusive and may not contain all of the information that you may consider material. Any liability in respect of the contents of, or any omission from, this Presentation is expressly excluded.

Certain matters discussed in this Presentation may contain statements regarding the Company's market opportunity and business prospects that are individually and collectively forward-looking statements. Such forward-looking statements are not guarantees of future performance and are subject to known and unknown risks, uncertainties and assumptions that are difficult to predict. These risks and uncertainties include, but are not limited to, the performance of the Indian economy and of the economies of various international markets, the performance of the industry in India and world-wide, competition, the company's ability to successfully implement its strategy, the Company's future levels of growth and expansion, technological implementation, changes and advancements, changes in revenue, income or cash flows, the Company's market preferences and its exposure to market risks, as well as other risks. The Company's actual results, levels of activity, performance or achievements could differ materially and adversely from results expressed in or implied by this Presentation. The Company assumes no obligation to update any forward-looking information contained in this Presentation. Any forward-looking statements and projections made by third parties included in this Presentation are not adopted by the Company and the Company is not responsible for such third party statements and projections.

Key Highlights – Q4FY23







Radio City

- Company has registered a 20.6% EBITDA Margin
- Recorded a market share of 20%* in Q4FY23
- 38% of the total clients on the Radio platform advertised on Radio City
- 33% of New clients on Radio platform advertised on Radio City
- Collection of Rs. 63.1 Crores during the quarter, of which collection from Government was Rs. 9.6 Crores
- Cash and Cash Equivalents of Rs. 295 Crores as on March 31st, 2023



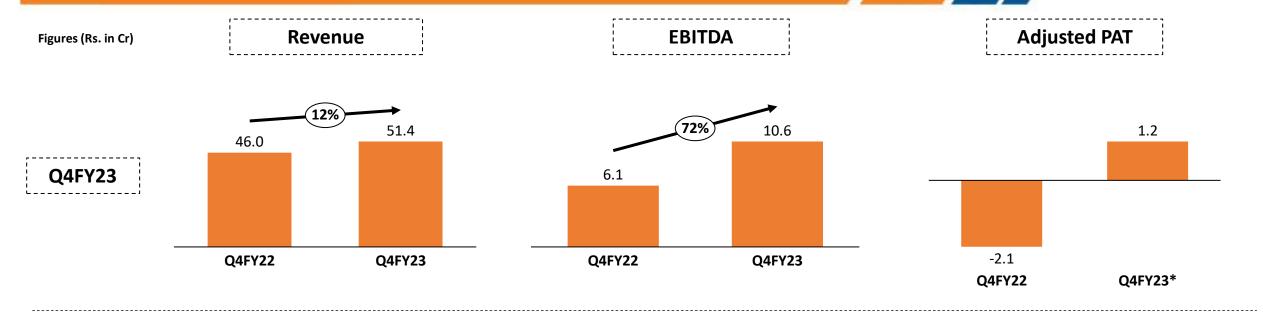
Radio Industry

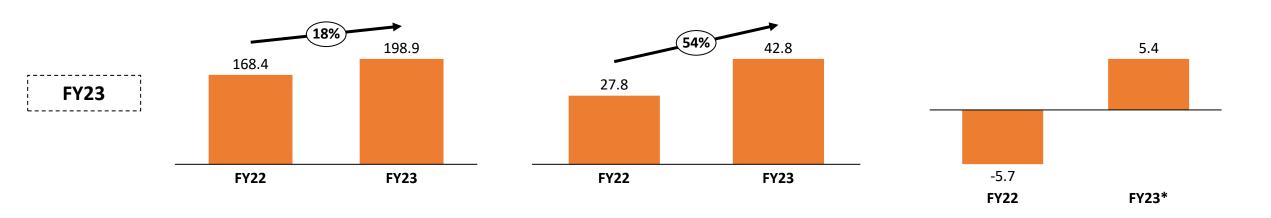
- 12% YoY growth in volumes for Q4FY23
- 23% growth in client count for Q4FY23 as compared to Q4FY22
- 2.7 K clients are new in Q4FY23 out of 4.7 K total clients advertised on Radio platform

Key Numbers for Q4 & FY23





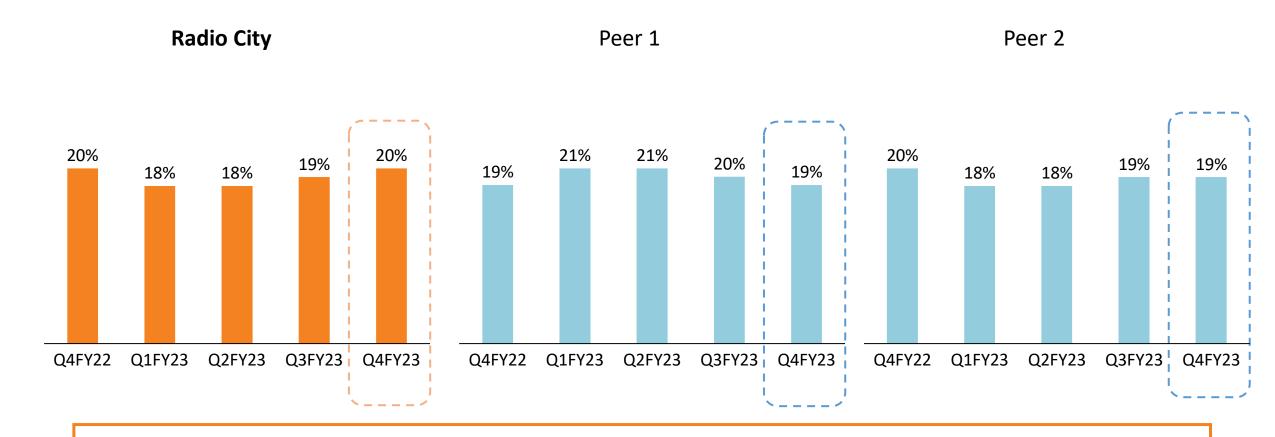




Increased Market Share







Increase in market share to 20% in Q4FY23 from 19% of Q3FY23

Source: Aircheck 15 Markets

Initiatives Driving Ad-Volumes







Bole Toh Property

Show Sponsorship

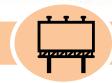


Govt. Proactive pitches



Regional Property





National Properties



Local Initiatives



Digital First Integrations



Big Ticket Content Integrations

- 32% Revenue Garnered from Created Business Properties, Proactive pitches, Digital, Sponsorships & Special days
- Q4FY23 Digital revenue has grown by **92%** over Q4FY22
- 2nd Highest client count share in the Industry with 38% in Q4FY23

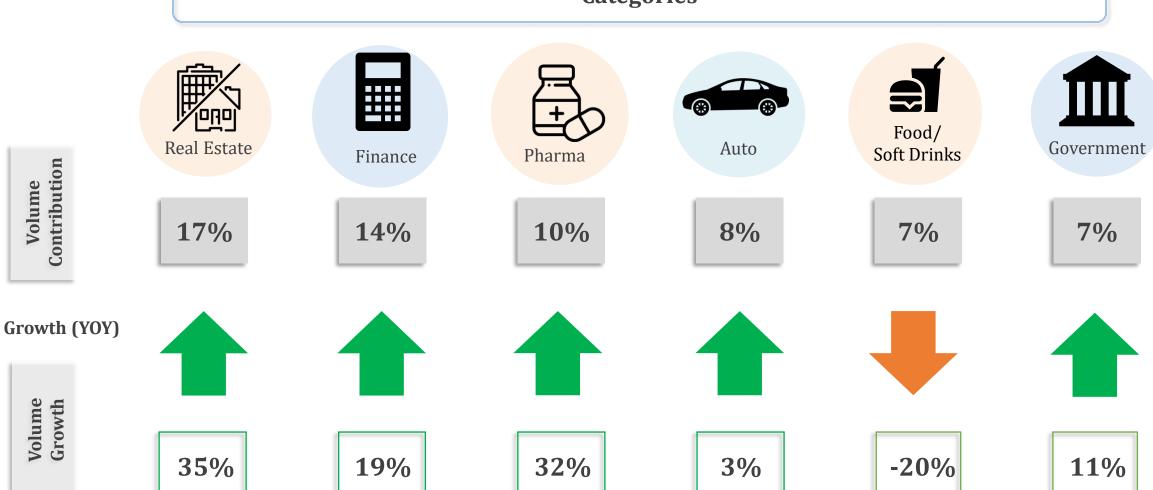


Radio Industry - Q4FY23 Category Trend





Categories









Digital Initiatives





Digital Highlights

Digital reach of **432 Mn** through social media apps like Youtube, Facebook, Twitter, Instagram and Web Radio



Rank #1 4.1 Mn



Rank #2 332.9 K



Rank #3 367.2 K



Rank #3 1.4 Mn

Maruti Suzuki



Brand led posts, Informative videos and audiograms were posted which helped spread awareness about the brand's C.S.R. campaign

Sesame Workshop



6 videos and 10 static posts were created & posted on Radio City's social media platforms. The 3 videos posted so far have garnered 800K+ reach

UP Warriors



The posts were uploaded on Radio City's Facebook page and the reels on RJ's personal handle







Radio City started 2023 on a high note by bagging two awards at India Audio Summit & Awards 2023

- o RJ Ginnie won The Best Morning Show award for 'Kaam Wapsi'
- The Best CSR Initiative Award was awarded to 'Aapni Bhasha Aapno Swag'

Radio City became the only radio network from India to win a Bronze Award and Four Finalist position at New York Festivals Radio Awards 2023



- Won a bronze award for 'Blade Running Victoriously Through Life' in the category 'Heroes Feature' and received four finalist certificates for
 - o Public Service Announcement Promotion for the campaign Peeche Wale Babu Helmet Laga Lo
 - o Best Talk/Interview Special for Cine verve 8 States, 8 Radio Hosts, 1 Movie, 1 Star
 - Best Two-way Telephone Talk/ Interview Show for RJ Ginnie
 - o Public Service Announcement Promotion for Radio City Handwash Sound



Radio City won 19 awards at the 12th edition of ACEF Global Customer Engagement Forum & Awards 2023

- Received 10 Gold, 5 Silver and 4 Bronze awards across varied radio categories
- o RJ Shonali and RJ Nikhil bagged 'RJ of the Year' Award



Radio City swayed at the 11th Edition of the E4M Golden Mikes- Radio & Audio Awards with 18 Glorious Wins!

- o Received 4 Gold, 5 Silver, and 9 Bronze awards
- RJ Ginnie won 'RJ of the Year' award

Profit and Loss Statement





Particulars (Rs. in Cr)	Q4FY23	Q4FY22	YoY	Q3FY23	QoQ	FY23	FY22	YoY
Revenue	51.4	46.0	12%	54.7	-6%	198.9	168.4	18%
Other Income	5.2	4.2		5.2		19.7	16.8	
Total Income	56.6	50.3		59.9		218.6	185.2	
Licenses Fees	4.9	4.8		4.9		19.4	19.1	
Employee Expenses	15.4	14.3		15.7		60.6	53.1	
Other Expenses	25.7	25.0		24.8		95.8	85.2	
EBITDA	10.6	6.1	<i>73%</i>	14.5	-27%	42.8	27.8	54%
EBITDA Margin	20.6%	13.3%		26.6%		21.5%	16.5%	
Depreciation/Amortization	8.2	8.2		8.2		32.8	32.7	
EBIT	2.4	(2.0)	-	6.4	-62%	10.0	(4.9)	-
EBIT Margin	4.7%	-4.4%		11.6%		5.0%	-2.9%	
Adjusted Finance costs*	0.4	0.6		0.5		2.0	2.6	
РВТ	2.0	(2.7)	-	5.8	-66%	8.0	(7.6)	-
Tax	0.8	(0.6)		1.7		2.6	(1.9)	
Adjusted PAT	1.2	(2.1)	-	4.1	-73%	5.4	(5.7)	-
Adjusted PAT Margin	2.2%	-4.5%		7.5%		2.7%	-3.4%	
Interest on NCRPS	1.9	0.0		0.0		1.9	0.0	
Final PAT	(0.8)	(2.1)	-	4.1	-	3.4	(5.7)	-
Other Comprehensive Income	0.1	(0.3)		0.1		0.3	(0.5)	
Total Comprehensive Income	(0.7)	(2.4)	-	4.2	-	3.7	(6.2)	-

^{*}adjusted for interest on NCRPS

Balance Sheet





Assets (Rs. in Cr)	March 31, 2023	March 31, 2022
Total Non Current Assets	507.8	501.5
Fixed Assets	233.2	255.0
Tangible Assets	68.2	65.2
Intangible Assets	152.5	172.7
Right of use asset	12.5	17.1
Financial Assets		
Investments	204.0	192.3
Other Financial Asset	42.9	24.2
Deferred Tax Asset(Net)	18.2	19.7
Other Non Current Assets	2.9	3.3
Non Current Tax Assets	6.6	7.0
Total Current Assets	148.4	152.6
Current Investments	15.7	26.8
Trade Receivables	65.9	75.6
Cash & Cash Equivalents	6.4	7.6
Bank Balances	0.5	18.4
Other Financial Assets	37.8	6.3
Other Current Assets	22.1	17.9
TOTAL ASSETS	656.2	654.1

Liabilities (Rs. in Cr)	March 31, 2023	March 31, 2022	
Shareholders Fund	524.7	603.6	
Share Capital	69.1	69.1	
Other Equity	455.6	534.5	
Total Non Current Liabilities	95.1	15.3	
Long Term Borrowings*	83.7	0.0	
Lease Liabilities	9.0	13.5	
Employee Benefit Obligation	2.4	1.9	
Total Current Liabilities	36.3	35.1	
Short Term Borrowings	0.0	0.0	
Trade Payables	17.3	16.4	
Lease Liabilities	5.6	6.0	
Other Financial Liabilities	2.7	2.2	
Employee Benefit Obligation	1.3	1.1	
Other Current Liabilities	9.4	9.4	
Current tax liabilities (net)	0.0	0.0	
TOTAL EQUITY & LIABILITIES	656.2	654.1	

^{*0.1%} Non-Convertible Non-Cumulative Redeemable Preference Shares (NCRPS)







Particulars (Rs. in Crs)	March 31, 2023	March 31, 2022
Profit before tax	6.1	(7.6)
Adjustments	20.3	25.0
Operating Profit Before Working Capital Changes	26.4	17.4
Change in operating assets and liabilities	4.9	5.7
Cash generated from operations	31.3	23.1
Income taxes paid (net of refunds)	(0.8)	(0.4)
Net cash inflow from operating activities (A)	30.5	22.7
Net cash inflow/(outflow) from investing activities (B)	(23.8)	(17.6)
Net cash outflow from financing activities (C)	(7.9)	(7.4)
Net increase/(decrease) in cash and cash equivalents (A+B+C)	(1.2)	(2.3)
Cash and cash equivalents at the beginning of the year	7.6	9.9
Cash and cash equivalents at the end of the year	6.4	7.6



Contact Us



CIN: L64200MH1999PLC137729

Mr. Rajiv Shah

Email: rajivs@myradiocity.com

www.radiocity.in



CIN: U74140MH2010PTC204285

Mr. Jigar Kavaiya / Ms. Ami Parekh

Email: jigar.kavaiya@sgapl.net / ami.parekh@sgapl.net

www.sgapl.net