

July 29, 2021

MHRIL/SE/21-22/45

Listing Compliance National Stock Exchange of India Limited Exchange Plaza, Plot No. C/1, G Block Bandra-Kurla Complex Bandra E, Mumbai – 400 051 Scrip Code: MHRIL Department of Corporate Services BSE Limited Floor 25, PJ Towers, Dalal Street Mumbai – 400 001 Scrip Code: 533088

Dear Sir/ Madam,

Sub: Presentation on Financial Results for the guarter ended June 30, 2021

Pursuant to Regulation 30 of the Securities and Exchange Board of India (Listing Obligations and Disclosure Requirements) Regulations, 2015 ("SEBI Listing Regulations"), please find enclosed a presentation on the Financial Results of the Company for the quarter ended June 30, 2021 to be made to the Investors / Analysts.

The aforesaid presentation is also being hosted on the website of the Company, <u>www.clubmahindra.com</u> in accordance with Regulation 46 of the SEBI Listing Regulations.

Kindly take the same on record.

Thanking you,

Yours faithfully, For Mahindra Holidays & Resorts India Limited

Dhanraj Mulki General Counsel & Company Secretary

Encl: As above



Mahindra Holidays & Resorts India Limited

Corporate Office: Mahindra Tower, 1st Floor, "A' Wing, Dr. G.M. Bhosle Marg, P.K. Kurne Chowk, Worli, Mumbai - 400 018. t: +91 22 3368 4722





Mahindra Holidays & Resorts India Ltd.

India's Best Workplace in Hospitality, 2021 Great Place to Work® Institute India

Q1 FY22 Investor Presentation

29th July 2021

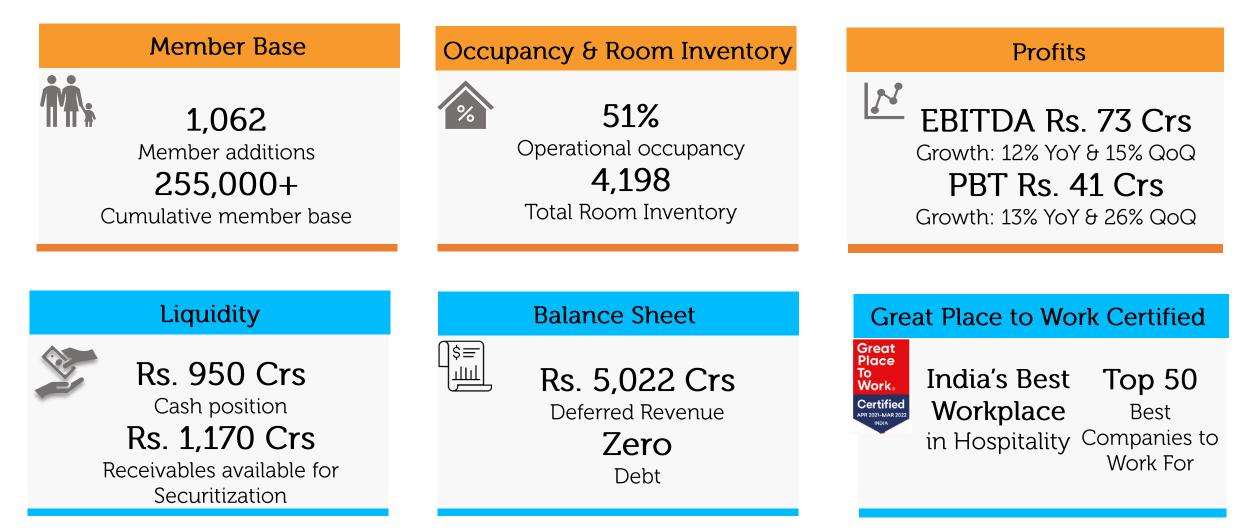
Club Mahindra Kanha, Madhya Pradesh

Outline



Performance Highlights	03
Environment Scan & Hospitality Industry	07
Q1 FY22 Quarterly Performance	13
Long-Term Value Creation	23
Subsidiary Performance (Holiday Club Resorts)	28
Consolidated Financial Performance	40
MHRIL India Business Model	44
MHRIL Historical Standalone Financial Performance	53
Annexure:	<u>61</u>
Company Overview	<u>62</u>

The Resilience of our Business Model is demonstrated once again in Q1 FY22 amidst the second wave of Covid-19



Club**Mahindra**

MHRIL - At a Glance



Industry Outlook

Well Poised to Drive Domestic Leisure Travel Demand

New and emerging consumer trends augur well for us:

- Leisure destinations to lead recovery
- Most of our resorts are at drivable distances from cities

Large and attractive addressable market for Vacation Ownership ('VO') in India

• VO penetration in India is at ~2% vs ~11% in U.S.

Our Key Differentiators

- Unique and resilient business model
- Large base of loyal and committed members
- Wide variety of marquee properties across India and abroad
- Preferred choice for unparalleled family vacationing experiences
- Part of the Mahindra group a trusted brand and a market leader

A Strong Performance Track Record

- Multiple annuity revenue streams
- Enhanced operational efficiencies
- Growing profitability and margins
- Supported by a strong balance sheet and liquidity position

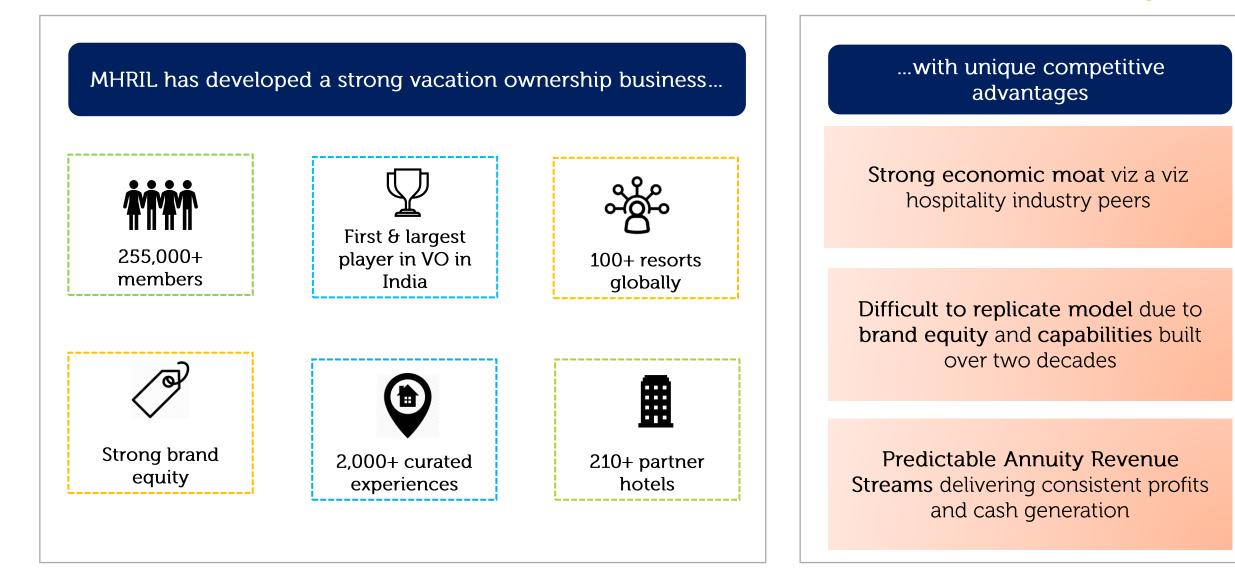
Long-Term Value Creation

Key Strategic Initiatives to Drive Consistent Growth:

- Expand our resort network at an accelerated pace
- Deliver Superlative Customer Experience
- Grow cumulative member base through Referral, Digital & Alliances
- Consistent and sustained profit growth
- Aligning our business objectives with ESG goals

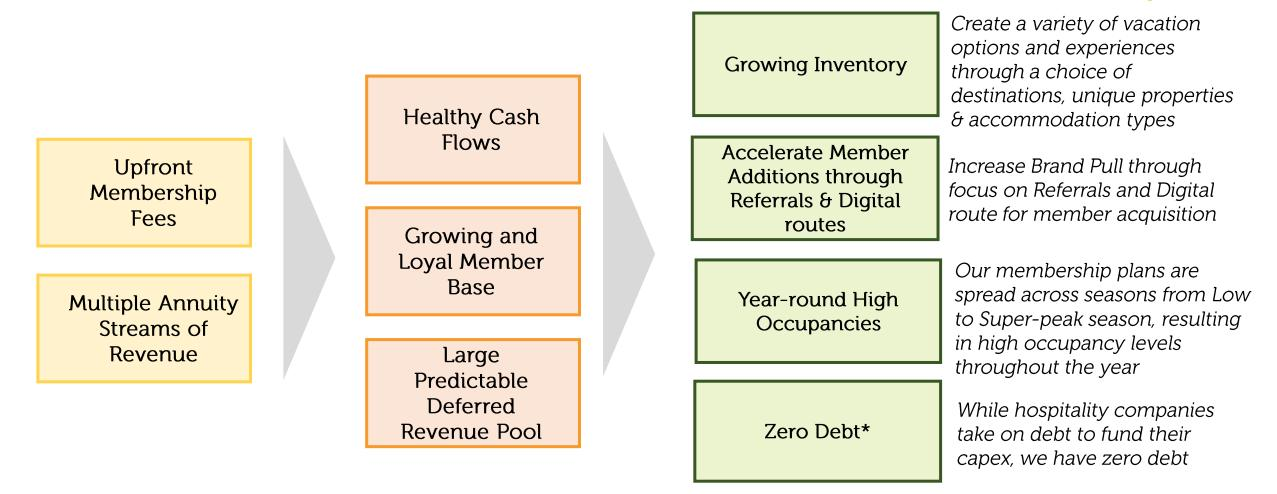
Built over 25 years, we have created a unique and sustainable Vacation Ownership business in the Indian Leisure space





We Differentiate ourselves from Other Hospitality Players through High Occupancies and Zero Debt





Our Business Model is not constrained by the occupancy and debt challenges faced by most of the hospitality players and this augurs well for the growth of our member base and room inventory

*On a Standalone basis





Environment Scan & Hospitality Sector

India is emerging out of the second Covid-19 wave





We are on the verge of a flattened second Covid-19 wave with daily cases down by 90% from the peak of nearly 4 lakh cases per day



India leads the total vaccination count globally with 440 mn vaccine doses administered till date



• Most states in India have eased localized restrictions over the past couple of months



Continued Fiscal and Monetary support and the government's ~Rs. 6.3 tn package will mitigate the effects of the second wave on the economy



While economic indicators are gradually recovering, mobility indicators have recovered swiftly in June/July'21



 On the back of pent-up demand, easing of financial conditions and strong global growth, Indian economy is expected to gain momentum from H2FY22

As India emerges out of the second Covid-19 wave, relaxation of lockdown restrictions, continued government support, and pick up in vaccination rollout is expected to boost consumer confidence

Consumer choices are now centered towards health and wellness, and new-found vacation ideas





Focus on Health & Wellness: Health, hygiene and safety have become crucial factors for the consumers due to the pandemic



Evolution of Workcation^B: Relocating and setting up work from home offices in leisure locations is gaining momentum among youth

30% recent travelers are working remotely from leisure destinations⁴



Domestic Motorable Locations: Risks

of public transport and unpredictable travel restrictions have caused rise in domestic tourism

5% vacation searches in June were for local drivable destinations³



Experience led stays: Travelers are looking for personalized and unique vacation experiences close to local communities in niche locations



Leisure Trips and Staycations^A: Travel restrictions have facilitated the rise of staycations, adventure led trips and solo travelling



Increase in Mature Travellers: Retirees and mature travelers, a key target segment, had significantly reduced travel in 2020. But, as vaccinations increase, they are open to travel again



people are more inclined to travel in 2021
 than they were in 2020⁵

Global Vacation Ownership Landscape



Globally there are 5,000 timeshare resorts in 121 countries

In the U.S. there are 1,500+ timeshare resorts with over 200,000+ Timeshare units

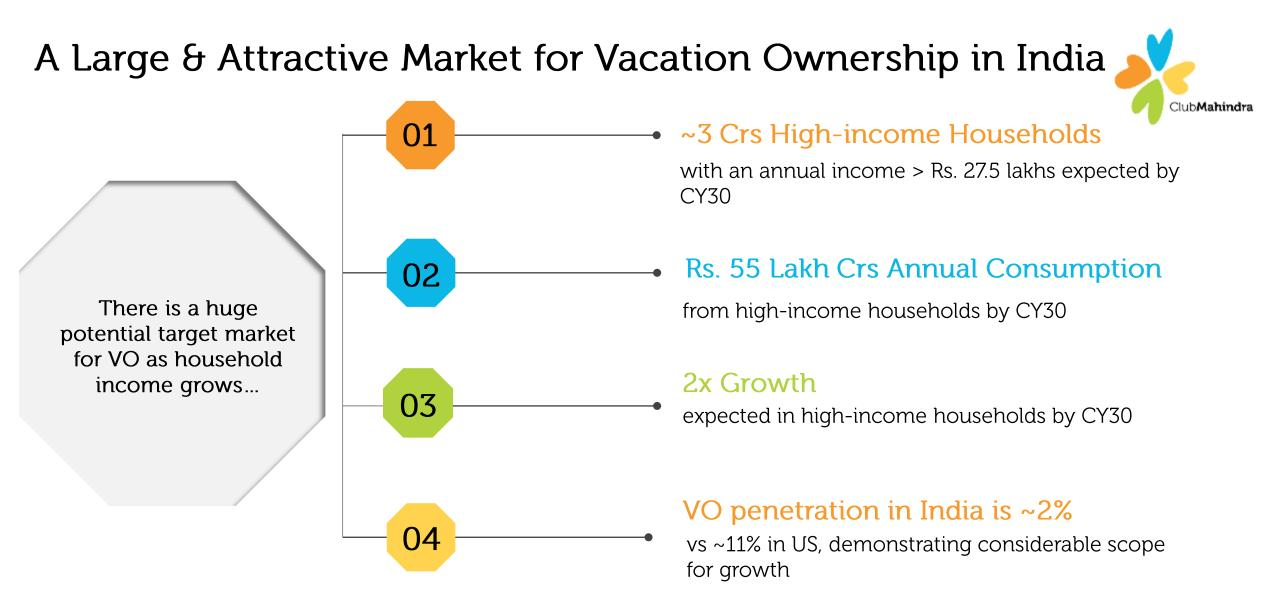
> VO industry: ~11% penetration of US households with income over \$50,000 (81 Mn households)

- U.S. timeshare industry sales volume witnessed a CAGR of ~5% from \$ 9.2 bn in 2016 to \$ 10.5 bn in 2019
- However due to impact of COVID, total sales volume decreased by ~53% from \$10.5 bn in 2019 to \$4.9 bn in 2020

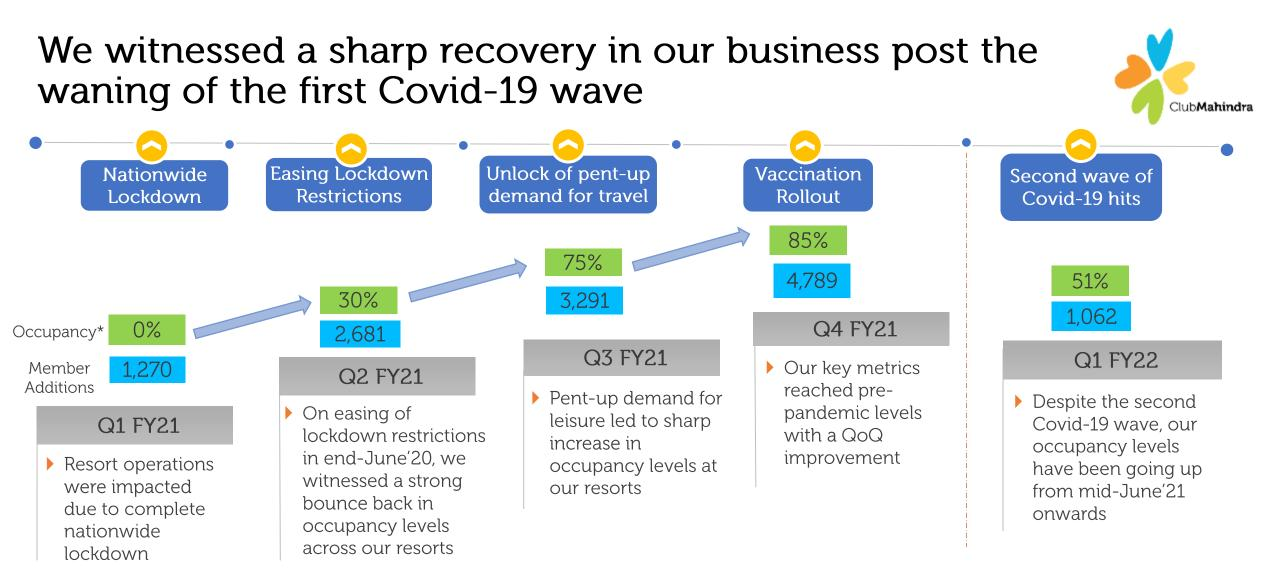
VO Player	Market Cap* (\$Bn)	No. of Resorts [#]	Cumulative Member Base [#]
Marriot Vacation Worldwide	6.5	120	7,00,000
Wyndham Destinations (Travel & Leisure Co.)	5.0	245	8,67,000
Hilton Grand Vacations	3.5	62	3,30,000

*As on 30th June'21

Marriott Vacation worldwide details as of Q1CY21, Rest as on CY20



An expanding aspirational consumer segment and low penetration levels of VO provide significant headroom for the growth of the Vacation Ownership market in India



Our Business recovered to pre-Covid levels in Q4 FY21 on account of pent-up demand for leisure travel amongst our members





Q1 FY22 Performance

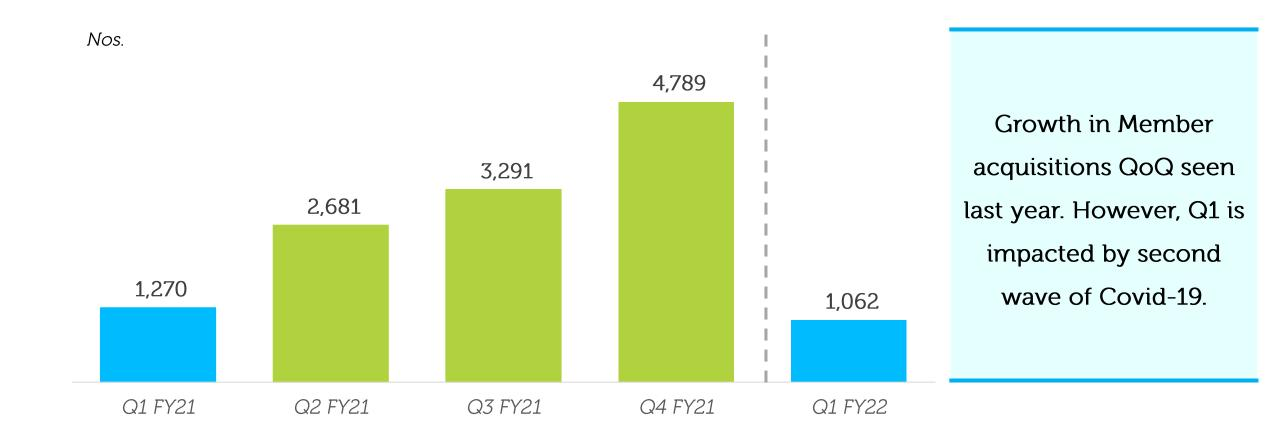
Strong Business Performance in Q1 FY22



Operational Resilience: Exec	ution Strength	Financial Resilience: Predictabl	e Annuity Revenues
Occupancy*	51%	PBT growth	13% (YoY)
Member Additions	1,062 units	Deferred Revenue Pool	Rs. 5,022 Crs
Operating Cash flow	Rs. 36 Crs	Cash Position	Rs. 950 Crs
Total Room Inventory	4,198 units	Total Receivables	Rs. 1,170 Crs

Quarterly Member Acquisitions

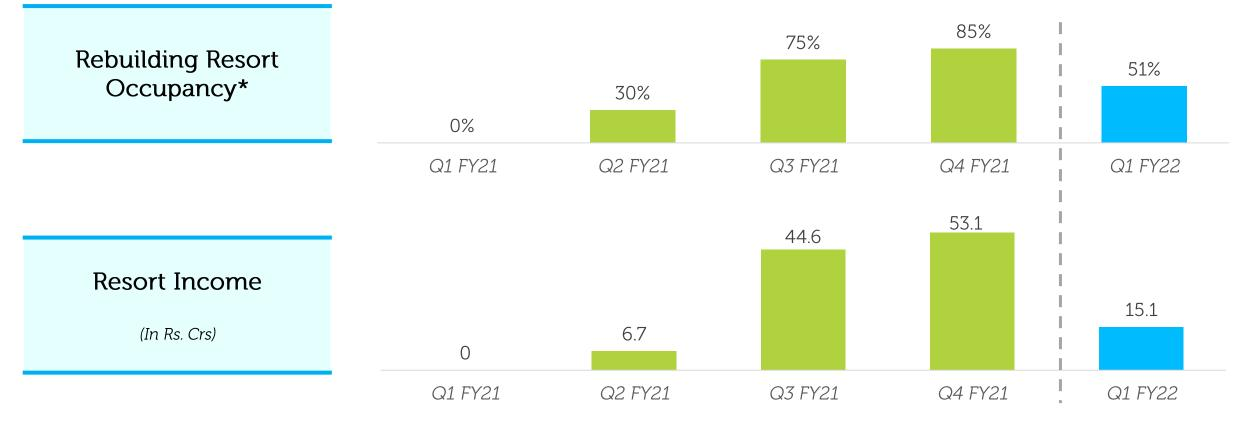




Member acquisitions through the Referral & Digital route at 63% in Q1 FY22

Resort Performance

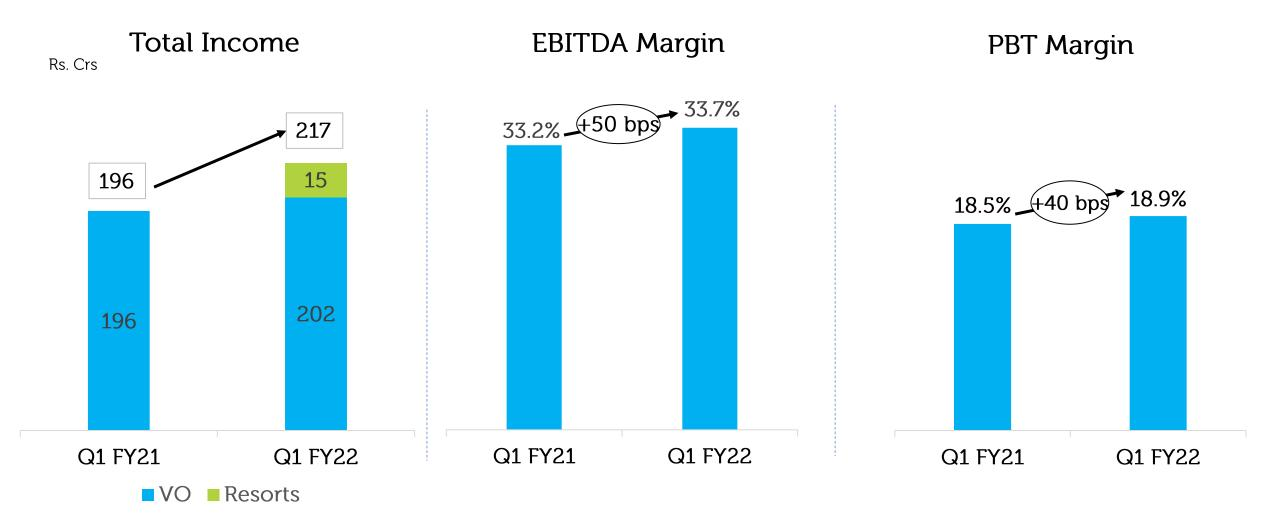




- Local restrictions led to drop in occupancies from mid-April to early June
- Our resort occupancies have improved from June due to accelerated vaccination rollouts

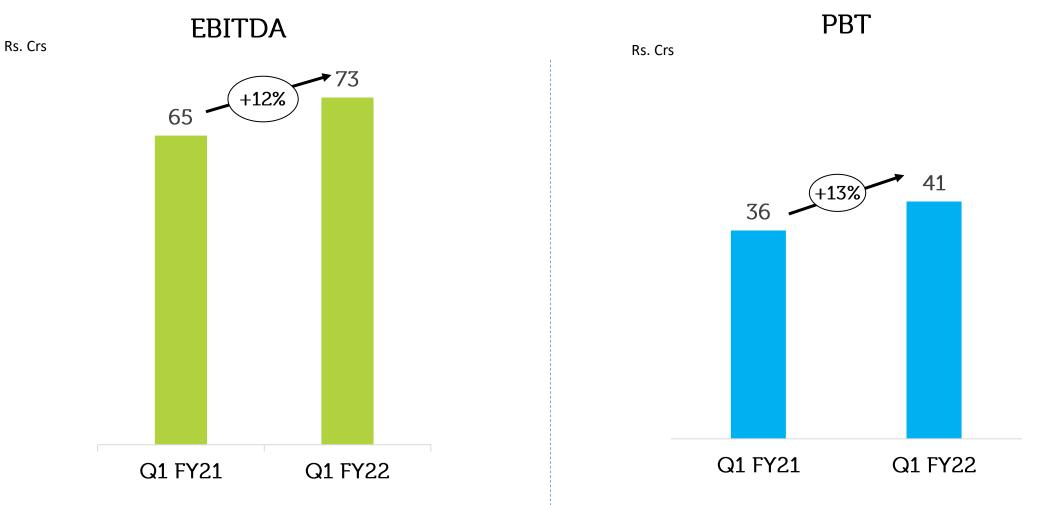
Q1 FY22 Performance YoY





Q1 FY22 Profits





Income Break Up – Q1 FY22



Total Income	Quarter (Rs. Lakhs)		
Total Income	Q1 FY22	Q1 FY21	YoY Gr
Income from Vacation Ownership	9,035	8,274	9.2%
ASF	7,507	7,498	0.1%
Interest & Others	1,626	1,927	-15.6%
Non-Operating Income	1,588	1,315	20.8%
Income From Lease Rent waivers	423	631	-33.0%
Total Income other than Resort Income	20,179	19,645	2.7%
Resort Income	1,506	2	
Total Income	21,685	19,647	10.4%

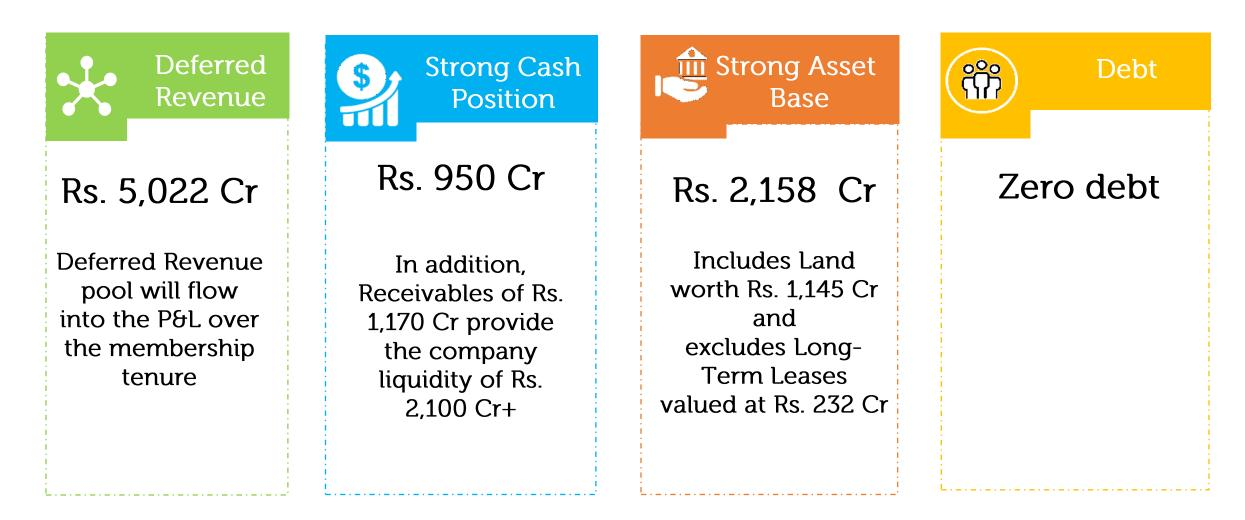
Resort Revenues were at Rs. 15.1 Crs in Q1 FY22 due to lower occupancies in our resorts vs a complete nationwide lockdown in Q1 FY21

Profit & Loss Statement – Q1 FY22

1	Club Mahindra

Deutieuleus	Quarter (Rs. Lakhs)		
Particulars	Q1 FY22	Q1 FY21	YoY Gr
Revenue from Operations	19,674	17,701	11.1%
Non-Operating Income	1,588	1,315	20.8%
Income From Lease Rent waivers	423	631	-33.0%
Total Income	21,685	19,647	10.4%
Employee Benefit Expenses	6,271	6,590	-4.8%
Sales & Marketing Expenses	2,859	2,028	41.0%
Rent	1,099	1,292	-14.9%
Other Expenses	4,152	3,221	28.9%
Total Expenditure	14,381	13,131	9.5%
EBITDA	7,304	6,516	12.1%
EBITDA Margin %	33.7%	33.2%	
Finance Cost	430	355	21.1%
Depreciation	2,784	2,533	9.9%
Profit Before Tax (PBT)	4,090	3,628	12.7%
PBT Margin %	18.9%	18.5%	
Tax Expenses	1,064	953	11.6%
Profit after Tax (PAT)	3,026	2,675	13.1%
PAT Margin %	14.0%	13.6%	





Snapshot of Balance Sheet

Rs. La	akhs	ClubMahind
As on 30 th June 2021	As on 31 st March 2021	
2,15,792	2,14,285	
23,164	15,412	
1,16,985	1,20,479	
95,018	93,967	
22,665	23,637	
69,784	70,381	
55,564	54,324	
5,98,972	5,92,485	
13,295	13,292	
86,801	83,688	
77,026	76,926	
-138	-163	

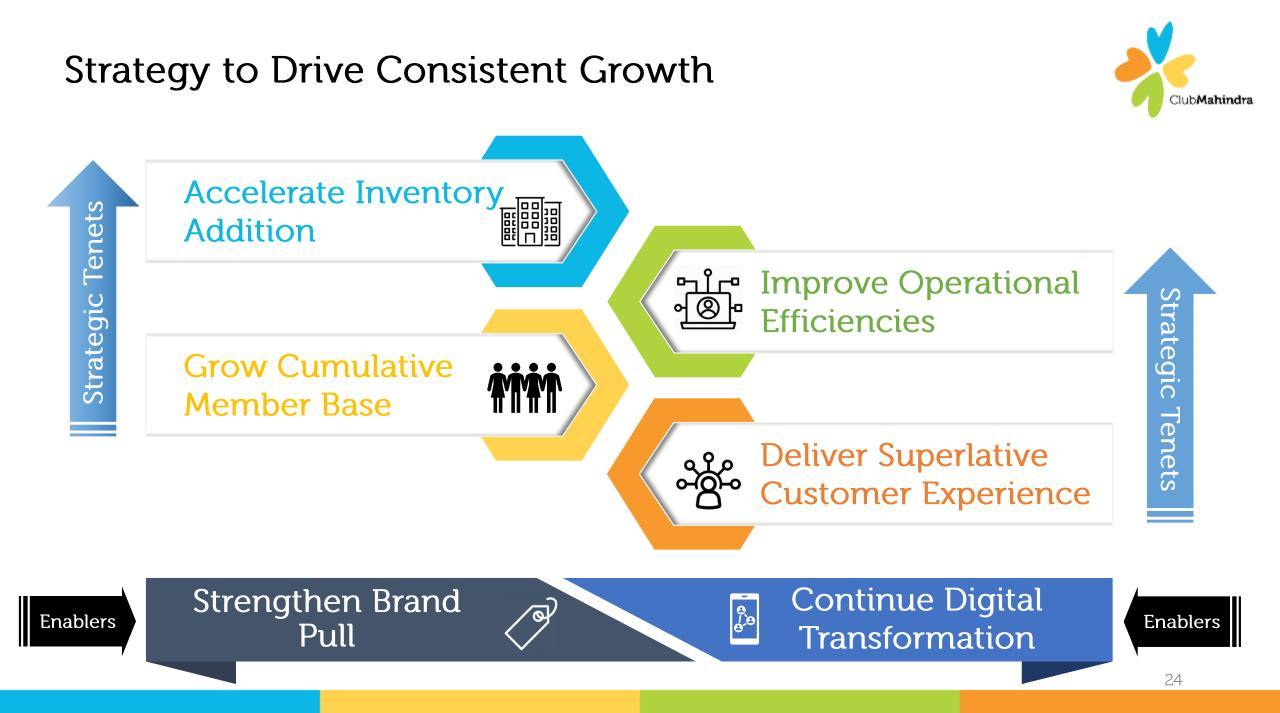
	As on 30 ^{°°} June 2021	As on 31 st March 2021
ASSETS		
Property, Plant and Equipment	2,15,792	2,14,285
Right of Use Asset (IND AS 116)	23,164	15,412
Trade receivables	1,16,985	1,20,479
Cash and cash equivalents (regrouped)	95,018	93,967
Deferred Tax (Net)	22,665	23,637
Deferred Acquisition Cost	69,784	70,381
Other Assets	55,564	54,324
	5,98,972	5,92,485
LIABILITIES		
Shareholders Equity	13,295	13,292
Other equity		
Reserves & Surplus	86,801	83,688
Revaluation Reserve	77,026	76,926
Other Comprehensive Income	-138	-163
Transition Difference	-1,40,272	-1,40,272
	36,712	33,471
Deferred Revenue		
VO	4,85,451	4,92,933
ASF	16,767	15,193
Lease Liability (IND AS 116)	24,201	16,469
Other Liabilities	35,841	34,419
	5,98,972	5,92,485

Description

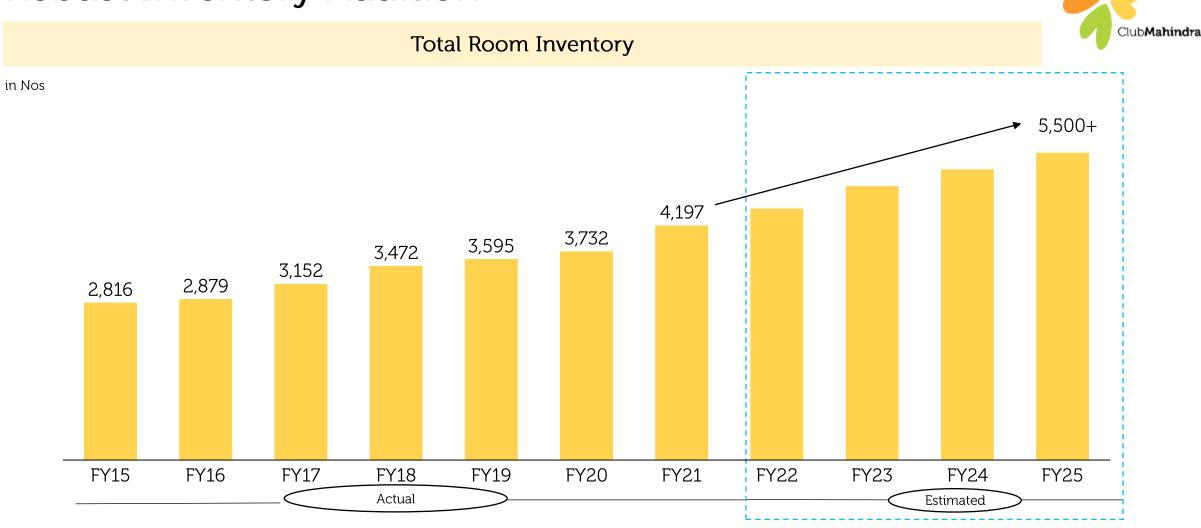
KANDAGHAT HIMACHAL PRADESH



Long-Term Value Creation



Robust Inventory Addition



Room inventory additions are planned to achieve 5,500+ room units in the next 4 years

Creating Superlative & Innovative Customer Experience





Kebab and Biryani Festival

Experiences

<u>In Resort</u>



Rajasthani Theme





Pottery Making



Kids Magic Show







Yoga Session



Accelerate Member Additions



Scale up Member acquisition through Referrals, Digital and Alliances



Use a multi-product portfolio to acquire members based on lifestage segmentation (Go Zest, CMH-25 and Bliss)



Scale up resort onsite sales teams to acquire new members and upgrade existing members



Accelerate customer acquisition by expanding the geographical reach in Tier 2 and Tier 3 cities

Holiday Club Resorts (HCR) We Create Dream Holidays

Holiday Club Resorts - The Largest European Timeshare Company







Holiday Club Saariselkä, Finland



Largest Vacation Ownership company in Europe

- 33 Timeshare Destinations 25 in Finland, 2 in Sweden, 6 in Spain (5 in Gran Canary, 1 in Costa del Sol)
- 60,000+ Timeshare owners



Leading Resort Operator in Scandinavia

- 8 large Spa resorts in Finland, 1 in Sweden
- 1,200+ Hotel Rooms
- 1.3 million visitors/year

Wide variety of resort activities and services

- 8 large indoor/outdoor waterparks, 43 restaurants
- 4 Golf Courses, 2 Activity Parks, indoor ice arena, tennis, ski, gym, etc

HCR offers varied consumer experiences





Varied Revenue Streams



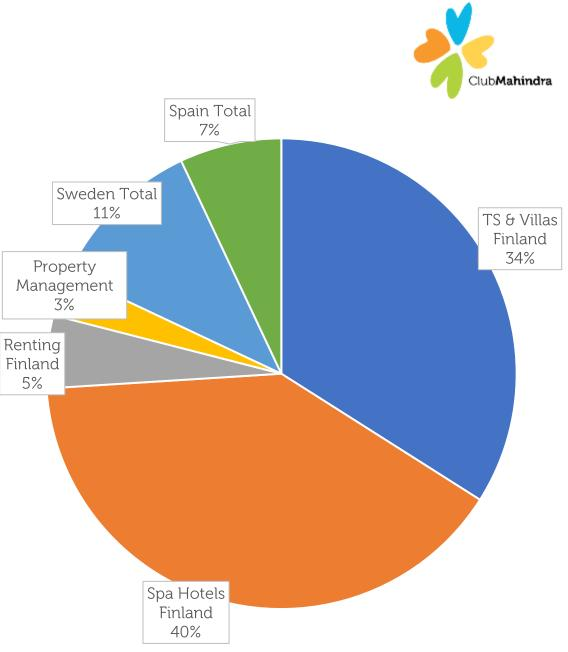
- ✤ HCR has two major businesses:
 - Sale of Timeshare
 - Timeshare sales are either traditional timeshare weeks or fractional villa sales
 - Spa Hotels with waterparks
 - A typical Spa Hotel in Finland comprises waterparks with numerous activities for families
 - Spa Hotels Revenues consist of room rentals, food & beverage services, waterpark revenues and other activities
- ✤ Other revenue streams:
 - Holiday Apartment Rentals Renting Timeshare holiday homes, either unutilized customer weeks or HCR's owned inventory
 - Property Management Providing property management services for timeshare
 owners

Revenue Mix

Revenue Contribution – Finland 82%, Sweden 11% and Spain 7%

Finland Revenue consists of:

- Sales of Timeshare weekly intervals and Villas fractionals: 34%
- Spa Resort operations hotels and restaurants, spas and other activities: 40%
- Holiday Home Rental: 5%
- Property management: 3%



Holiday Club Katinkulta

- One of the largest and most versatile resort in the Nordic Countries
- Connected to major ski and sport resort Vuokatti surrounded by vast forests and beautiful lakes and hills
- 116 hotel rooms, 558 apartments, 90,000+ visitors annually
- Activity spa with indoor/outdoor pools and sauna world
- One of the largest golf destinations in Finland with three golf courses
- Variety of restaurants, shops and relaxing treatments
- Lakeside, ski tracks, tennis, bowling, indoor/outdoor gym
- Popular downhill ski center and children's activity park nearby



Holiday Club Saimaa

- Historical milieu, located in beautiful natural landscape of Eastern Finland, spread over 300 hectares of land by the vast lake Saimaa
- 229 hotel rooms, 281 apartments,
 60,000+ visitors annually
- Waterpark with a variety of indoor and outdoor pools and sauna world as well as spa treatments.
- Wide variety of restaurant concepts
- Multifunctional ice arena, conference center and festival venue
- Golf course, bowling, padel, tennis, gym, children's activity park





Holiday Club Vierumäki - latest Spa Hotel launched in mid-July 2021

- Holiday Club Vierumäki is 125 kms, ~1 hour drive from Helsinki Airport and is a leading destination for active sports holidays in Southern Finland surrounded by beautiful woods and lakes
- It is the 8th addition to our Spa Hotels and has a range of sports activities such as golf courses, indoor & outdoor tennis, badminton courts, ice arenas, ski tracks, swimming, etc
- The Hotel has 190 rooms, variety of restaurant services, conference facilities and a day spa with relaxing treatments
- Holiday Club offers timeshare both as weekly
 intervals and villa fractionals in the vicinity







Club**Mahindra**



Holiday Club Q1 FY22 Performance

HCRO Revenue Grew by 65% YoY



Particulars	Quarter (Euro Mn)		
	Q1 FY22	Q1 FY21	
Timeshare	5.24	3.13	
Spa Hotels	7.84	4.80	
Renting	1.76	0.59	
Real Estate Management	1.44	1.50	
Villas	0.71	1.10	
Other Income	4.01	1.62	
Total Revenue	21.00	12.74	

Nos. are as per FAS Accounts

- Timeshare and Spa hotels revenues increased in Q1 FY22 vs Q1 FY21 primarily due to:
 - Vaccination drive has boosted confidence of domestic tourists to start holidaying with limited restrictions
 - Increased level of Timeshare and Spa Hotel operations in Q1 FY22 vs operations for one month in Q1 FY 21 due to Covid-19
- In Q1 FY 22, HCR received Government Subsidy of 2.58 M€ as part of Covid-19 relief included in Other Income

HCR Reduced its Operational Losses YoY despite Covid-19

Deutieuleue	Quarter (Euro Mn)		
Particulars	Q1 FY22	Q1 FY21	R
Turnover	21.00	12.74	
Operating Profit / (Loss)	(3.46)	(5.12)	
Less: Depreciation and Amortisation Expense	1.17	1.35	
Less: Financial Expense	0.29	0.18	C
Profit / (Loss) before Tax	(4.92)	(6.65)	
Add: Minority Share + Associate Share	0.00	0.45	
Add: Taxes	0.94	1.42	
Profit / (Loss) after Tax	(3.98)	(4.78)	

Nos. are as per FAS Accounts

Revenue:

 HCRO has earned a revenue of 21.0 M€ in Q1 FY22 as compared to 12.7 M€ in Q1 FY21, up by 65% YoY

Operating Profit/Loss:

 Despite the Covid-19 related restrictions, HCR contained its operational losses to 3.46 M€

HCR Outlook



- Vaccination rollout is improving the sentiment for tourism in Europe
- Domestic leisure travel is strong in Finland and Sweden and is expected to remain so throughout the year
- Summer holiday season in Finland is at its peak with high occupancies in Spa Hotels and rentals – holiday season continues till mid-August
- Focus on implementing cost efficiency measures will continue throughout the year





Consolidated Financial Performance

Consolidated Revenue from Operations – Growth of 29% YoY



Dontioulono	Quarter (Rs. Lakhs)		
Particulars	Q1 FY22	Q1 FY21	
- MHRIL	21,788	19,500	
- HCRO	20,041	13,008	
Total Segment Revenue	41,829	32,508	
- Others	-	13	
Revenue from Operations	41,829	32,521	

Performance Improved Significantly YoY despite Covid-19



Particulars	Quarter (Rs. Lakhs)	
	Q1 FY22	Q1 FY21
- MHRIL	4,234	3 <i>,</i> 550
- HCRO	(4,317)	(5,220)
PBT before Ind AS 116 & Consolidation adjustments	(83)	(1,670)
- Ind AS 116 Impact	(395)	(204)
Segment Results	(478)	(1,874)
- Forex Gain/ (Loss)	(822)	(861)
- Others	(644)	(719)
Total Segment Results (PBT)	(1,944)	(3,454)

*Forex Gain/(Loss) represents the accounting impact of Forex fluctuations on our borrowings for the investment in our European subsidiary. However, there is no real gain/(loss) since our underlying asset is also in Foreign Currency which creates a natural hedge.

Consolidated Profit & Loss Statement



Particulars	Quarter (Rs. Lakhs)	
	Q1 FY22	Q1 FY21
Income from Operations	37,088	29,403
Non-Operating Revenue	4,741	3,118
Total Income	41,829	32,521
Cost of vacation ownership weeks	3,488	3,085
Employee benefits expense	12,880	11,134
Other expenses	17,937	13,320
Operational EBITDA	7,524	4,982
Operational EBITDA %	18.0%	15.3%
Finance costs	2,815	2,052
Depreciation	6,653	6,384
Profit/(Loss) before tax	(1,944)	(3,454)

- Total Income is at Rs 418 Crs, up by 29% as compared to Q1 FY21
- Q1 FY22 Operational EBITDA is at Rs 75.2 Crs, up by 51%. EBITDA Margins are up by 270 bps YoY





MHRIL India Business Model

Our Capabilities Built Over 25 years of Our Journey



Creation of marquee resorts in new and unexplored destinations

Choice of 67 Domestic Resorts, 10 resorts in South-East Asia, 9 Associate Resorts in USA, 33 Holiday Club Destinations & 9 Spa Resorts in Europe

 Manage fully serviced resorts with high standards of hospitality even at remote destinations

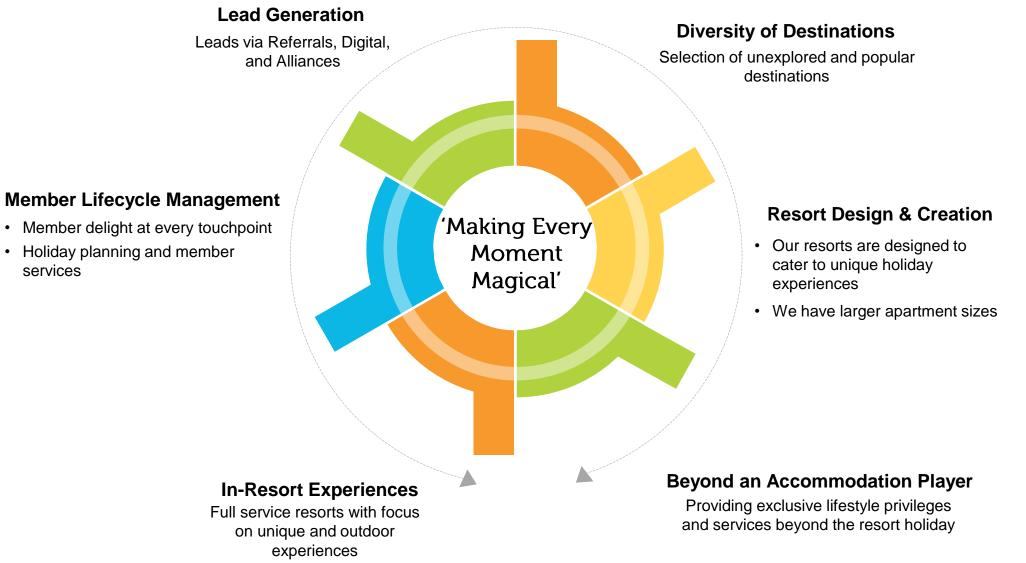
- Offer unparalleled family holidaying experiences
- Service an ecosystem of 255,000+ members
- Online and offline lead generation capability to create a funnel of prospects

Largest direct selling company sales force network in the hospitality industry

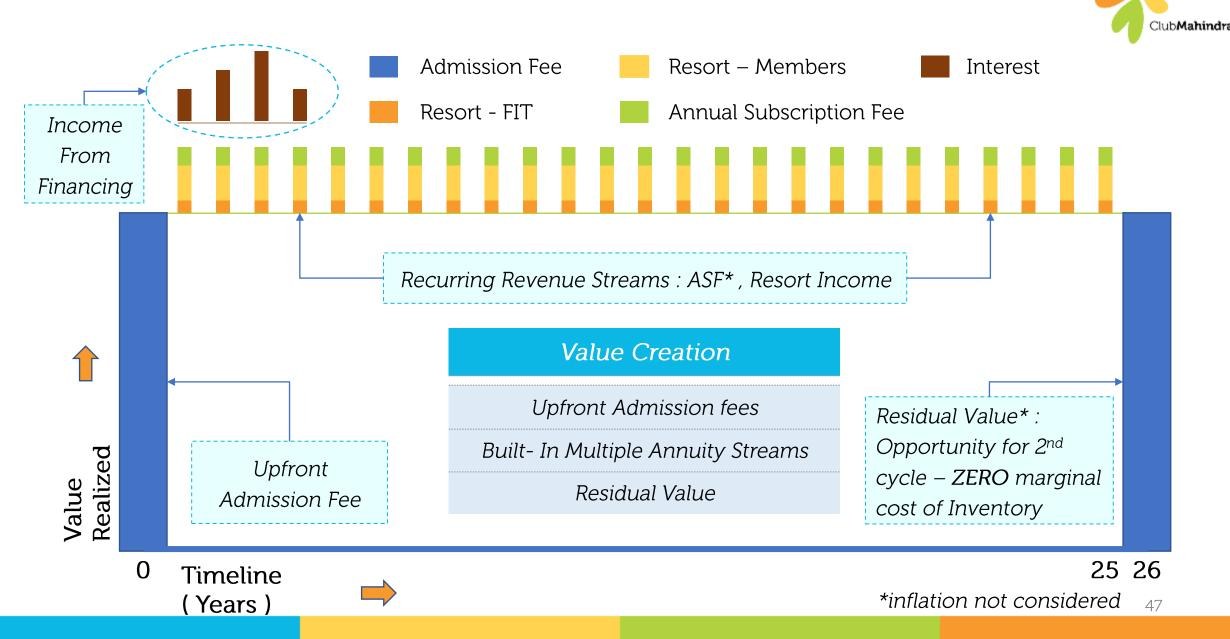
Club Mahindra Binsar

Fully Integrated Value Chain





Unique and Resilient Business Model



Our Business Model is well-positioned to emerge stronger





Large and Loyal Member Base

255,000+ members holidaying with families & friends



<u>Spacious Properties and</u> <u>Rooms</u>

 Hotels spread over a sizeable area and large rooms → Conducive to social distancing



<u>Year-round High</u> <u>Occupancies</u>

• Owing to membership plans spread across seasons from low to super peak season



Dedicated Focus on Family Vacations

• Properties are designed to cater to the needs of all family members.



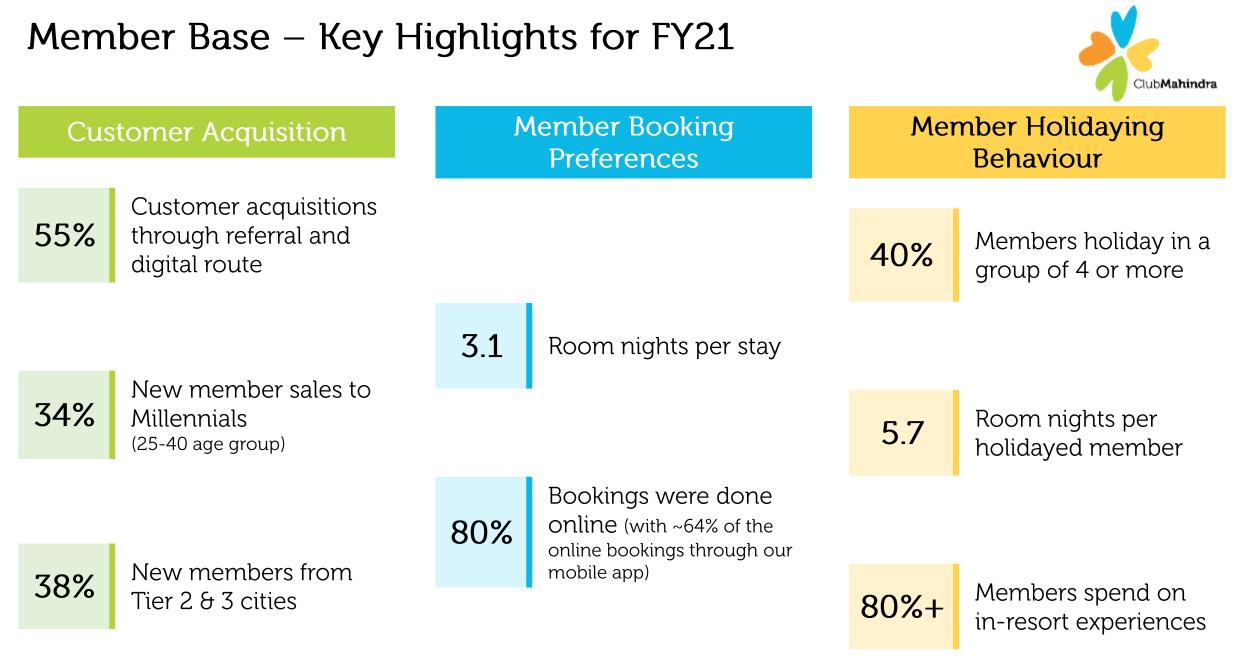
Choice of Destinations

- Multiple options domestically & globally
- Present across terrains like beaches, natural landscapes, hill stations, popular tourist spots, heritage sites, etc



Multiple Accommodation Types

 Multitude of options ranging from villas, tents, & cottages to apartments (Studio, 1BR, 2BR)



Diverse set of products targeting multiple customer segments







Target Consumer

Couples with Young Children Affluent, NCCS A, 30-40 years of age

Consumer Preferences

- Cautious explorers & comfort travelers
- Plan vacations in advance

Bliss - 10 Years, Points Based Membership



Empty Nesters Affluent, NCCS A, 50-65 years of age,

- Financially secure & free from familial responsibilities
- Place a premium on comfort and convenience

GoZest! - 3 Years, Points Based Membership



Recently Married Couples NCCS A2-B1, <30 years of age

- Social media influence & validation impacts choices
- Eager for new and exciting experiences, in the city or while traveling

Our Expanding Destination Network



ClubMahindra

67 Resorts in India + 10 in South-East Asia and 9 Associate Resorts in USA Holiday <mark>Clu</mark>b

33 Timeshare Destinations and 9 Spa Resorts in Europe Holiday Exchange Program - Club Mahindra 'Horizon' 210+ Partner Hotels worldwide **RCI** *** 4,300 Resorts in 110 countries

The resilience of our model was demonstrated during the pandemic and we are well placed to capitalize on the revival in the sector



We are completely focused on leisure travel and family experiences and are 01 best positioned to benefit from the pent-up demand for leisure travel With 67 resorts across India, we are poised to take advantage of consumer 02 preferences for domestic travel over international destinations Travelers are increasingly opting for short getaways, staycations, and outdoor 03 experiences which augur well for our resorts, many of which are at drivable distances from cities Our large base of 255,000+ committed members are prioritizing vacationing at 04 our resorts which have witnessed year-round occupancies We have large room sizes, spacious resorts, & plenty of outdoor activities, which make our properties better suited for social distancing and holidaying with 05 extended family & friends Club Mahindra Virajpet,

06

We are the preferred and trusted leisure hospitality player with certified cleaning and safety protocols (by Bureau Veritas)

Karnataka



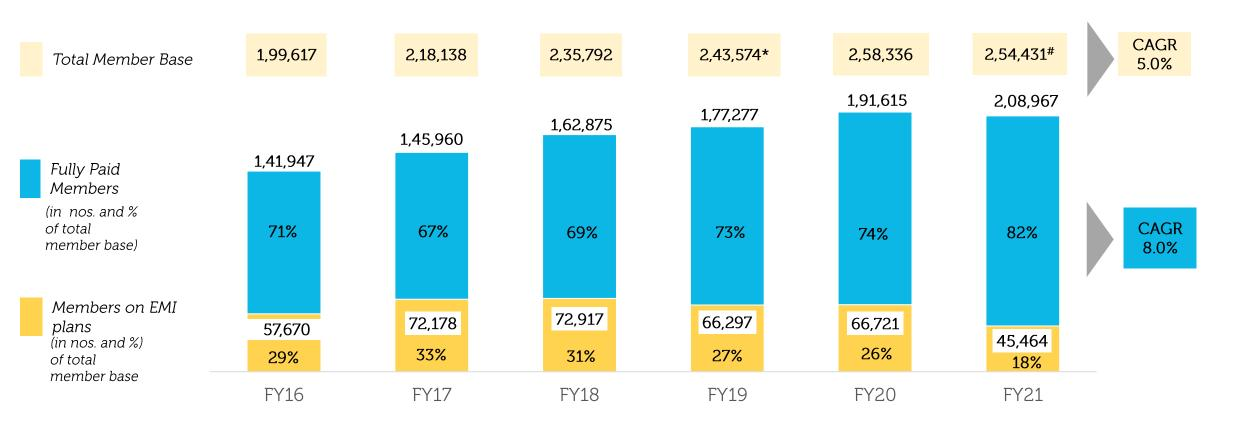


MHRIL Historical Standalone Financial Performance

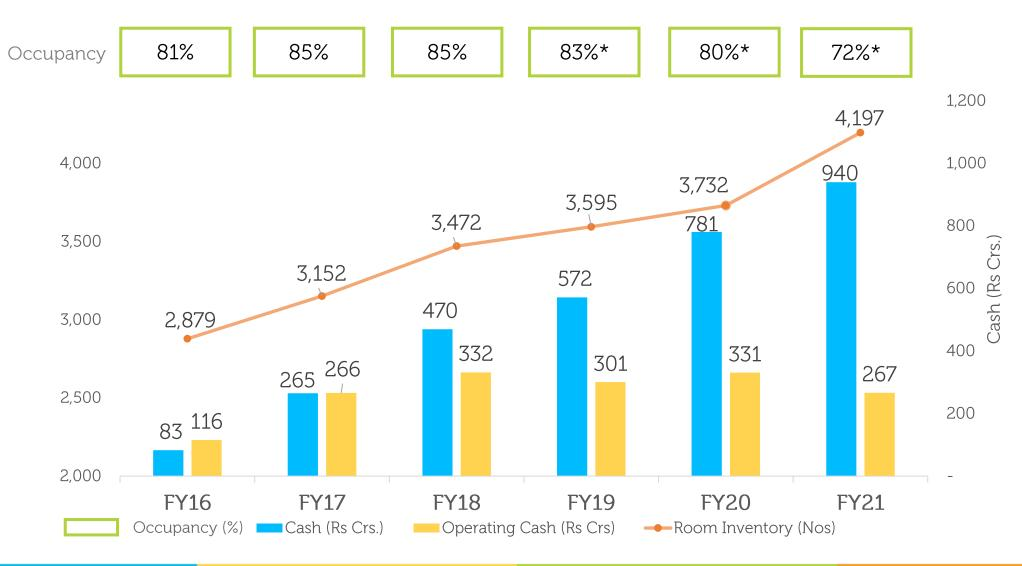
Large base of committed members continues to grow



Fully paid members crossed 200,000+ in FY21 (CAGR of 8% over the FY16-21 period)

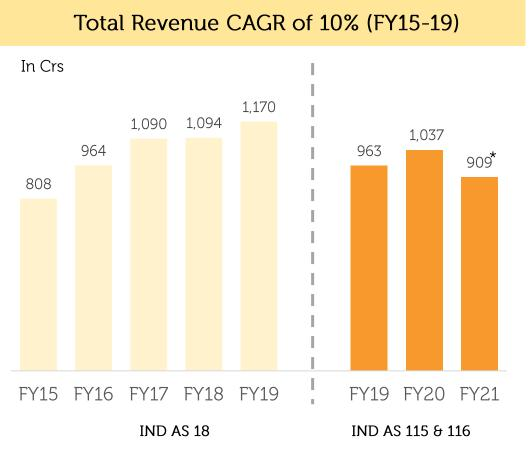


Investment in Room Inventory continues with High Occupancy Levels and a growing Cash position

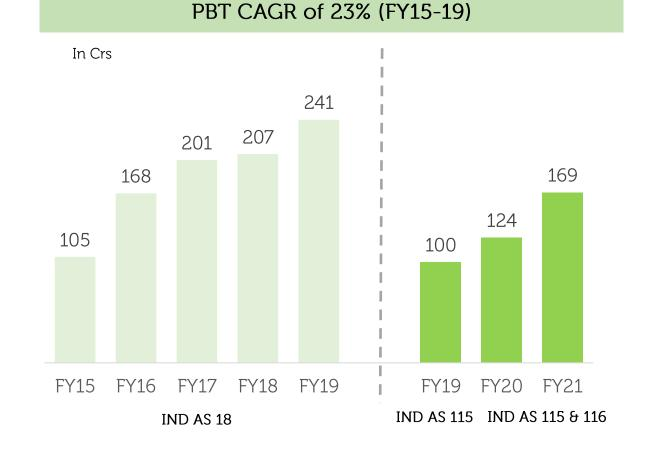


A Strong and Consistent Performance Track Record



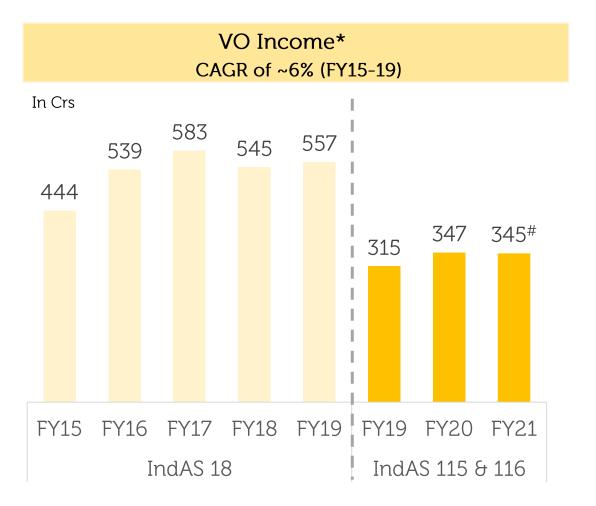


*Total Revenue was impacted by lower Resort Revenue due to Covid-19 lockdown restrictions

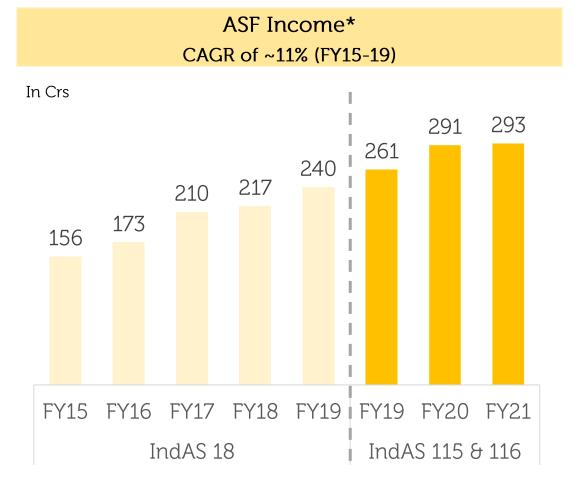


Multiple Annuity Revenue Streams



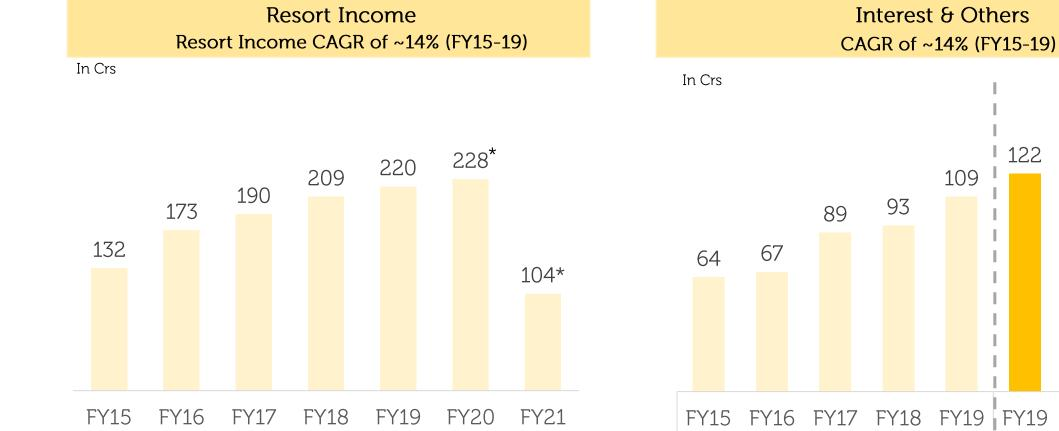


*VO Income and ASF Income was lower in FY21 due to one-off cancellations




Multiple Annuity Revenue Streams





*Resort Income was impacted due to Covid-19 since March 2020



122

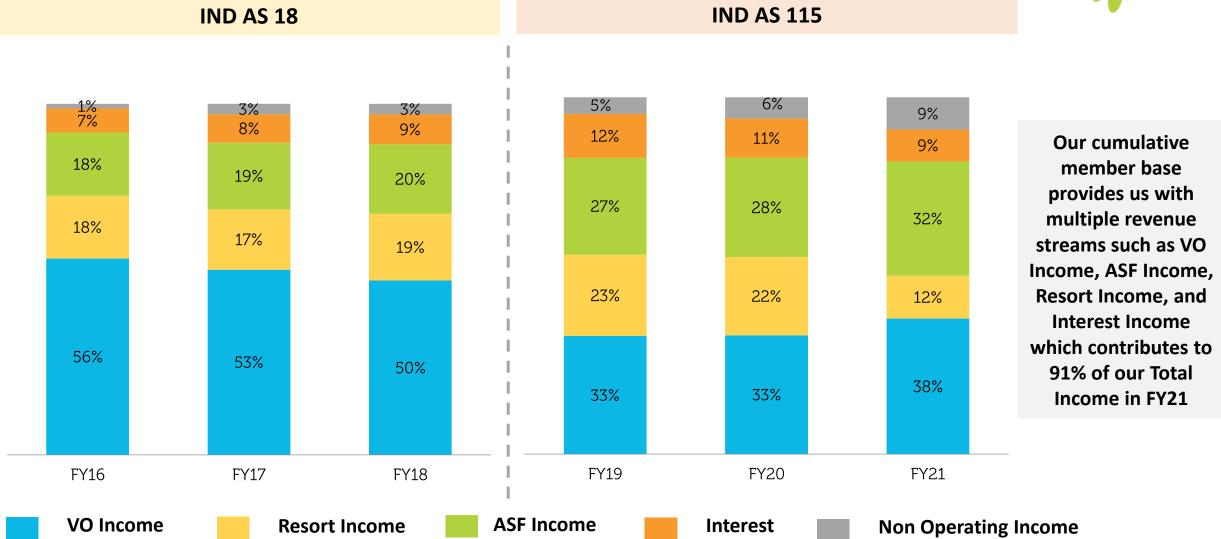
111

80#

One-off cancellations of overdue members

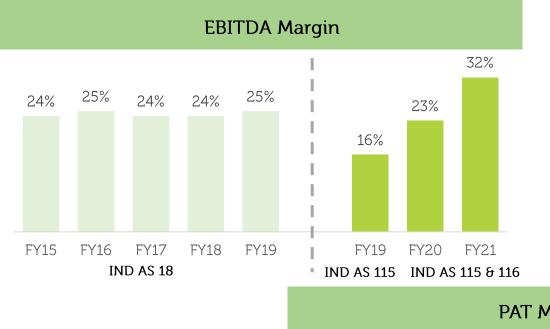
Revenue Mix

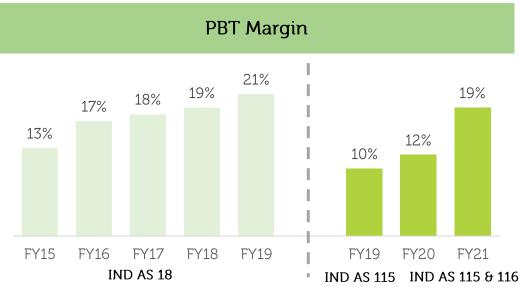


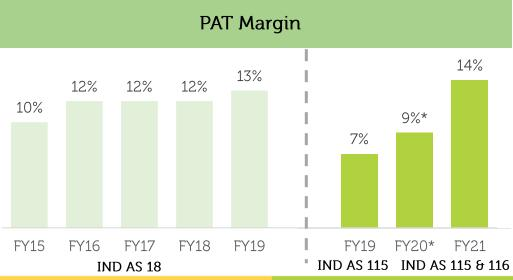


Growing Profit Margins









* Prior to one-time transition impact of Rs. 199.7 Crs due to adoption of lower corporate tax rate in Q4FY20

Note: Mar'20 and FY21 was impacted by Covid-19





Annexures







Company Overview

Wide variety of marquee properties across India and abroad




Hill Stations	Beaches	Cities
 Naldehra, Kandaghat, Manali, Dharamshala, Mashobra Kanatal, Binsar, Mussoorie, Naukuchiatal Srinagar Gangtok,, Kalimpong, Darjeeling, Baiguney Mahabaleshwar, Lonavala, Hatgad Ooty, Kodaikanal, Yercaud, Coorg, Munnar, Wayanad Punakha, Paro – Bhutan Mount Abu 	 Goa - Varca, Emerald Palms, Acacia Palms, Assonora Ganpatipule Diu Cherai Puducherry Pattaya, Phuket Colombo Alibaug Andaman – Port Blair, Havelock Island, Neil Island 	 Ahmedabad, Nadiad Bengaluru Kochi Dubai Kuala Lumpur Singapore Bangkok
Wildlife & Natural Landscapes	Forts & Heritage	Backwaters & Rivers
 Corbett Gir Kanha Bandhavgarh Thekkady Ranthambore Ranthambore Netrang 	 Kumbhalgarh, Udaipur, Jaisalmer, Jodhpur, Jaipur Agra Dwarka Hampi, Mysore Khajuraho 	 Kerala – Ashtamudi, Alleppey, Arookutty Poovar Bengal Ganga

Marquee properties in India



Naldehra, Himachal Pradesh



Munnar, Kerala



64

Marquee properties in India




Manali, Himachal Pradesh

Jaisalmer, Rajasthan



Marquee properties in South-East Asia











Marquee properties in India- New resorts added in FY21



Assonora, Goa









Marquee properties in India- New resorts added in FY21

Jaipur, Rajasthan



Netrang, Gujarat





Member Experiences



Only @Club Mahindra Experiences







Dine by the Kosi River at Corbett



Fun adventure activities in Virajpet



Enjoy water rides at the in-house water park in Assonora





Pottery Making in Kumbhalgarh






Meter-long Tea in Munnar

Food Festivals





Street Food Festival



Rajasthani Theme



Biryani & Kebab Festival



Only @Club Mahindra Experiences





Member Experiences – Holiday Club Resorts



Enjoy the Midnight sun in summer

Magical Blue Winters



Soak in the natural landscapes



Enjoy the Northern Lights at our resort in Saariselka, Finland and #MeetTheRealSanta



Member Testimonials





Kshitiz @kshitiz2708

Finally heading out from @clubmahindra corbett and must admit that the hospitality was top notch. Thanks to all the members from the housekeeping, F&B, front office and the fun activity for making this memorable!

@anandmahindra @aggarwalprarit @singhkavinder





...

Thank you team#clubmahindranetrang. For making our stay comfortable and joyful. With safety measures. Mr. Prashant Mr Satish (chef) Mr. Arjun thanks a lot once again..



Sarthak Mehra @sammy0141

...

Just had an awesome candle light dinner with my wife on ocassion of our 1st Anversarry, Thanks CM Snow Peak's team for making this lovely moment memorable, thank you for the bestest arrangement Thanks Machinder, Umesh, Naveen and Amar Great Management @gaganmontu @singhkavinder



Member Testimonials continued...



Guru Konda @kondanoor

@clubmahindra Having lot of fun & Adventures @clubmahindra Virajpet Resort by following all Covid-19 safety protocols. Thank you @anandmahindra sir. My 8year old son completed all 24 activities and got certificate from Club Mahindra. #Happymoments.





@anandmahindra @singhkavinder

Excellent experience at the property Ambiance and service is up to the mark All the team members and staff is very professional and their hospitality is excellent

Surely gives everyone the experience of FIVE STAR Thank you Ms. PALAK AND MR.TUSHAR



Asad Ghori @asadutters · Mar 20

This is the view from my hotel room. A recent trip to #uttrakhand @clubmahindra #mussoorie It was amazing the ride, roads and everything I experienced. I've decided to #travel more often now. #TravelTheWorld #experience



Jenessh Shah @JenesshS · Feb 14

Thanks a Ton MahindraHolidays@Tungi Resorts for making My Anniversary very Special, Special Thanks to Mr.Debashish Dey & Mr.Sayyam Jain for making it extra special by your hospitality, Am suppose to check out on the day of my Anniversary, so the previous night, they arranged



Best in class "Covid Safe" protocols implemented at our Resorts

- Partnered with Bureau Veritas, a global leader in testing, inspection and certification of 'Covid Safe' protocols
- Created AV communication for our members on all safety & hygiene actions taken at our resorts
- Implemented best-in-class safety & hygiene guidelines



 Implemented contactless service delivery at check in, check out, use of digitized menus, online payments etc. at our resorts

Club Mahindra #SafeStay

Regular Sanitization

- High touch surfaces are cleaned more frequently
- Common areas and back of the house areas are frequently sanitized

Resort Experience

- Realigned spaces and services in restaurants to ensure social distancing
- Re-engineered menus with inroom dining services





#TravelwithConfidence Offerings





Members can get tested for Covid-19 at home (RTPCR test)



Free seat selection, meals & flexible cancellation of flights



Covid Insurance and Travel Insurance covers for members



Car sanitization packages through Mahindra First Choice Wheels



State-wise travel guidelines updated for members for their reference



Exclusive self-driven car deals and Chauffer driven sanitized car rentals

Club Mahindra Varca, Goa



CM Emerald Palms, Goa





CM Kanatal, Uttarakhand



4 of our Resorts were awarded as "Best of Best" – Part of the Top 25 resorts by Trip Advisor

39 Resorts and 4 restaurants received the Travellers Choice award

Awards & Accolades



Great Place To Work Certified APR 2021-MAR 2022	Recognized as India's Best Workplace in Hospitality and amongst the Top 50 Best Companies to Work for by the Great Place to Work [®] Institute India for 2021	TIMES TRAVEL AWARDS	Recognized as India's Most Popular Resort Chain - 2019
	Excellence in Biodiversity (2020) for conservation and sustainability management at our Madikeri, Coorg resort		Recognized with Golden Peacock Award for Sustainability in 2018
RCI®	Accredited with 31 Gold crown resort status, 2020	Amazon Al Conclave Presented by aws	Enterprise AI Award – Travel and Hospitality Segment' - Amazon AI Conclave' for Booking & Recommendation platform on AWS ML
INSTITUTE for COMPETITIVENESS PORTER PRIZE	Consecutive winners of Porter Prize for Creating Distinctive Value in Business (2017 & 2018)	HolidaylQ.com Holiday better	India's Favourite Resort Chain based on reviews of 12 mn+ registered travellers of Holiday IQ





Thank You

For further enquiries, please contact: Investor Relations Officer Mahindra Holidays & Resorts India Ltd. Email: investors@mahindraholidays.com