

We make people move

Outline

- 01 Q1FY19 Result Highlights
- O2 About the Company
- 03 Key Strengths and Drivers
- 04 Growth Strategy
- 05 Financial Highlights

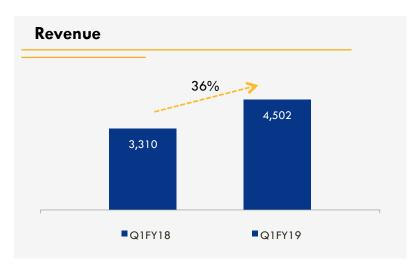


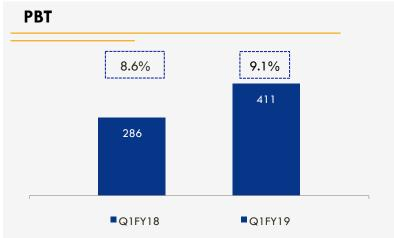




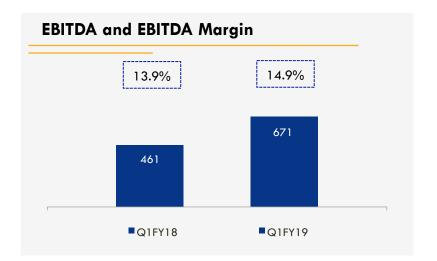
Result Highlights Q1FY19

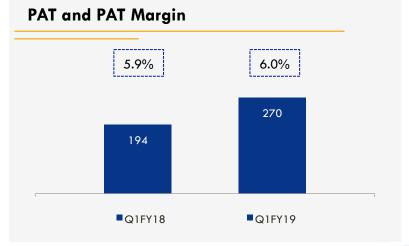
36% robust growth in topline













Q1FY19 Standalone Profitability Highlights

	Q1FY19	Q1FY18	QoQ	Q4FY18
Revenue from operations	4,501.69	3,310.01	36%	5,037.76
Cost of material consumed	2,256.08	1,477.81	53%	1,720.32
Contract and site expenses	1,249.26	1,186.85	5%	2,245.60
Employee expenses	282.61	152.49	85%	233.14
Other expenses	42.90	31.92	34%	51.72
Total Operating expenses	3,830.86	2,849.08	34%	4,250.80
EBITDA	670.83	460.94	46%	786.98
EBITDA margin	14.9%	13.9%		15.6%
Finance Cost	115.28	72.29	59%	148.90
Depreciation	174.81	104.61	67%	193.26
Other Income	30.50	1.66	1732%	11.86
PBT	411.24	285.70	44%	456.67
PBT margin	9.1%	8.6%		9.1%
Tax Expenses (Credits)	141.13	92.05	56%	96.33
PAT	270.12	193.65	39%	360.34
PAT margin	6.0%	5.9%		7.2%

Financials in Rs mn

Revenue for Q1FY19 is net of GST, whereas for Q1FY18 is gross number





O2 About the Company

Company Overview

Experienced roads and highways construction company

15

Years of track record in project execution

31

projects under execution (26 roads & highways)

1,400+

Number of plant & machinery

6

States where projects have been executed

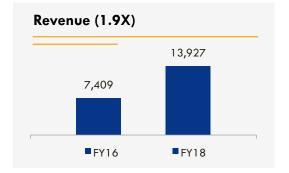
3,700+

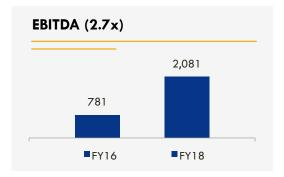
Qualified and experienced employees

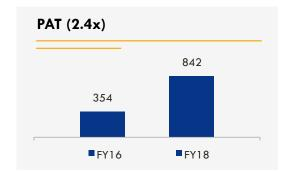
Rs 53,058 mn

Order Book

(unexecuted as on June 30, 2018)





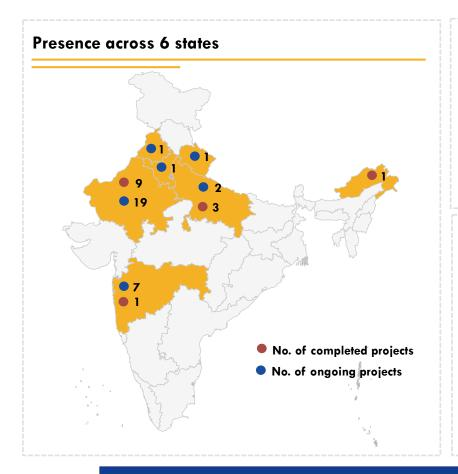


Revenue for FY18 and Q4FY18 is net of GST, whereas for previous years are gross numbers All operational data is as on June 30, 2018



Track Record

Executed projects across geographies and clients



Clients











runiic works behartiicii

Accreditations and awards

Quality Management

ISO 9001:2015

Environment Management

ISO 14001:2004 Health & Safety



- Letter of appreciation in 2012 from L&T for being the most quality consciousness sub-contractor
- Bonus from PWD for early completion of widening and strengthening of NH-96 Faizabad-Allahabad Road in UP

Pre-qualified to bid independently for bids by NHAI and MoRTH for contract values of up to Rs 11,200 mn



Milestones

Evolved from sub-contractor to main contractor with higher value contracts





2010-14



2015-16



2017-18



Incorporated in 2003

Executed **first sub-contract work** of construction of
embankment

Commenced construction of a portion of the Yamuna

Expressway –

~Rs, 1,000mn



Four laning of 49 mm on the Jaipur-Tonk-Deoli section on NH-12 – ~Rs 2,500mn

Four laning of the Warora
- Bamni section in
Maharashtra —
~Rs 2,600mn



Construction project of four laning of NH-65, on the Kaithal- Rajasthan border - ~Rs 4,000mn

Executed second renewal coat on the pavement of six lane Jaipur

Two construction projects from NHAI - ~Rs 4,000mn



7 construction projects in Maharashtra by MoRTH – ~Rs 19,000mn

Won first Hybrid Annuity
Project in Haryana ~Rs
6,060mn

Powered for high growth:

Order book – Rs 53,058 mn Equipment bank – 1,441 nos Manpower – 3,700+ nos

Listed on BSE and NSE



^{*}Milestones are as per calendar year

Completed Projects

Completed notable projects of different sizes & complexities











Project

Construction of
Tonk-Deoli Jaipur
Section

4 laning of
WaroraChandrapurBallarpur

Construction
Kuberpur to
Fatehabad- Agra
Inner Ring Road

2nd Renewal Coat
on the Pavement of
6 lane JaipurKishangarh

Widening &
Strengthening of
NH96

Client

Modern Road Makers IL&FS Transportation
Networks

NHAI

GVK

NHAI

Role

Sub-contractor

Sub-contractor

Contractor

Sub-contractor

Contractor

Project size

Rs 3,620mn

Rs 2,638mn

Rs 3,047mn

Rs 1,423mn

Rs 1,634mn



Joint Ventures

Between 2013-17, ongoing/completed 5 roads and highways projects through JVs

M.G Rameshwar **Ranjit Buildcon** Colossal **Tata Projects** JV partner **Prasad Sharma Contractors** Construction Limited Limited **Pvt Limited** Contractor **Changlang district** Bari-Baseri-Weir-**Project Babatpur to** Chittorgarhboundary to the Bhusawar-Varanasi section of Construction **Udaipur section of** khonsa section of Chhonkarwara-NH-56 in Uttar **Activities** NH-76 Rajasthan the new NH-215 in Pahari road up to Pradesh Haryana border **Arunachal Pradesh** Nature of Rehabilitation & Construction activities **Development** Six Laning **Four Laning** work augmentation of 2 laning Ownership 26% 30% 30% **70**% 51% interest



Management Team

Experienced and qualified senior management and operational team

Mr. Harendra Singh

Chairman and Managing Director

- 23 years of experience in the construction industry
- Holds bachelor's degree in engineering (civil) from Jodhpur University
- Awarded twice by the Indian Achievers Forum for his outstanding achievement in business and social service

Mr. Rajeev Mishra

Chief Financial Officer

- Over 10 years of experience in banking and real estate industry
- Holds a master's degree in business administration
- Holds a diploma in human resource development from the National Institute of Industrial Research and Development

Mr. Ajay Kumar Gupta Holds a Bachelor's degree in mechanical engineering from the U.P. Tech Board **AVP - Plant & Equipment** Over 34 years of experience in the field of construction plants and equipment Mr. Sudhir Jain Holds a Bachelor's degree in civil engineering from the University of Madras **Project Director** Over 7 years of experience in the field of engineering Functional Heads Mr. Vinod Agarwal Holds a Bachelor's degree and a Master's degree in commerce, each from Rajasthan University **AVP - Commercials and** Over 30 years of experience in the field of finance Accounts Holds a Bachelor's degree in engineering and a Master's degree in transportation engineering Mr. Rakesh Shivran Senior GM - Civil Over 14 years of experience in the field of engineering Mr. Satish Kumar Sharma Holds a Bachelor's degree in civil engineering & a Master's degree in business administration Senior GM - Planning and Over 21 years of experience in the field of engineering **Quality Standard** Ms. Ankita Mehra Holds a Bachelor's and Master's degree in commerce **CS & Compliance Officer** Fellow member of the Institute of Company Secretaries of India



Board of Directors

Management supported by independent Board

Mr. Vijendra Singh

Whole-time Director

- 23 years of experience in the construction industry
- Responsible for the overall functioning of the Company

Mr. Ashok Kumar Thakur

Independent Director

- Holds a master's degree in commerce from Lucknow University
- Over 37 years of experience in the banking industry

Mr. Onkar Singh

Independent Director

- Holds a bachelor's & master's degree in commerce and philosophy
- Over 20 years of experience in the economic administration and rural development sector

Ms. Pooja Hemant Goyal

Independent Director

- Holds a bachelor's degree in commerce a master's degree in law
- Over 5 years of experience in the legal industry





^{*}Mr. Dinesh Kumar Goyal has been appointed as a Executive director subject to shareholders approval. Mr. Goyal is an retired IAS, has more than 40 years experience in working at top level position in departments such as finance, Energy, Public Works, Road & Highway & others.



03 Key Strengths and Drivers

INDUSTRY OPPORTUNITY

Increasing investments
Policy support and reforms
Insufficient network

DIFFERENTIATED BUSINESS MODEL

Evaluation and management skills

Equipment bank

Project team

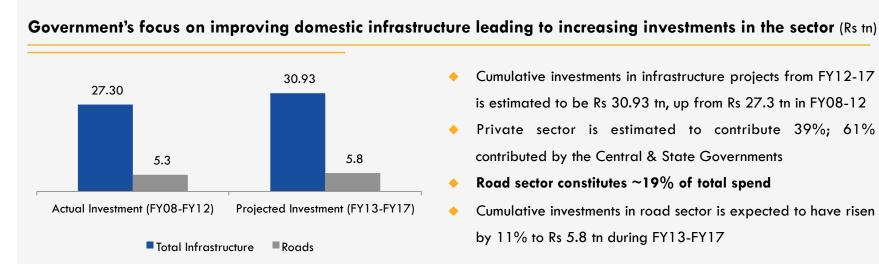
ROBUST ORDER BOOK

3.8x FY18 revenues
Provides revenue visibility

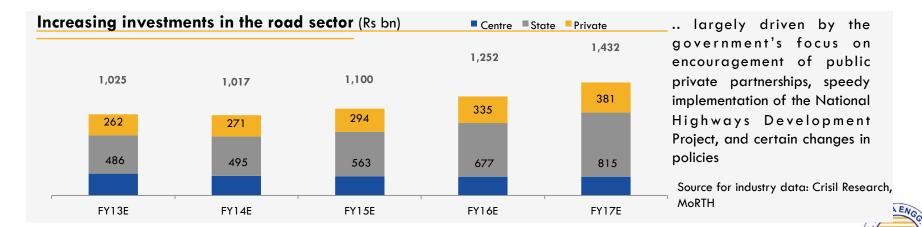
TO DRIVE
GROWTH WITH
SUPERIOR
MARGINS

Industry Opportunity

Increasing investment in the infrastructure sector with focus on roads & highways



- Cumulative investments in infrastructure projects from FY12-17 is estimated to be Rs 30.93 tn, up from Rs 27.3 tn in FY08-12
- Private sector is estimated to contribute 39%; 61% contributed by the Central & State Governments
- Road sector constitutes ~19% of total spend
- Cumulative investments in road sector is expected to have risen by 11% to Rs 5.8 tn during FY13-FY17



Industry Opportunity

Several factors driving the growth in infrastructure investments

NH constitutes a mere 1.7% of the road network but carry about 40% of the total road traffic

Road Network (FY17)	Length (in Km)	% of total length	% of total traffic
National Highways	103,933	1.71%	40%
State Highways	161,487	2.65%	60%
Other roads	5,820,744	95.64%	
Total	6,086,164	100%	100%

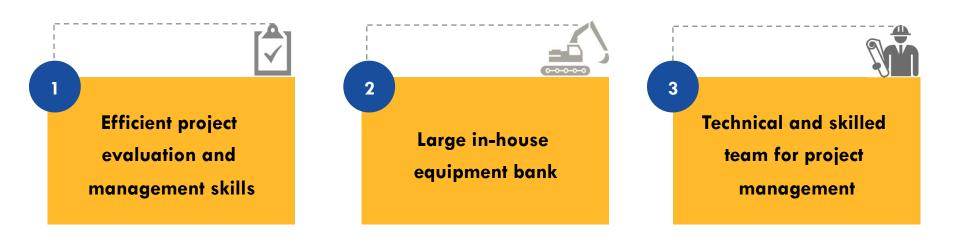
- Policy changes fueling growth land availability, fasttrack clearances, revival of stalled projects, etc.
- Increasing private participation through policies which are private sector friendly
- Rise in government investments, reforms and higher budgetary support
- Healthy economic growth fuelled by increased economic activity
- ☑ Backbone of passenger and freight traffic

Expected investment of Rs 4.1 tn in next five years in NH, up by 2.8 times, as compared to past five years



Differentiated Business Model

Presence across the project lifecycle for better efficiency



Differentiated business model with focus on efficient execution, complete integration, no subcontracting, equipment ownership and skilled manpower...

... leading to cost optimization and better margins



Project Evaluation and Management

Presence across the project lifecycle for better efficiency and cost optimization

Preliminary project evaluation

- Focus on selection of projects with favorable execution conditions
- Projects with our hurdle rate of profitability



- ◆ In-house team for technical surveys and feasibility studies
- Analyze design parameters and cost involved in the project



Rational bids at competitive prices based on in-house assessments



- Focus on high quality construction
- Strong internal systems and processes to track the progress and execution
- Experienced execution team to ensure timely and cost effective execution



Maintenance

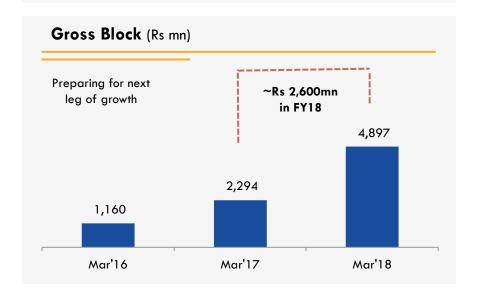
In-house team for maintenance related activities; reduces operational cost



2 Equipment Bank

Invested Rs 3,700+ mn in plant and machinery in last 2 years

- Owned equipments ensures control over execution
- Ensures availability and quick mobilization
- Eliminate delays and cost over-runs due to untimely breakdowns or non-availability



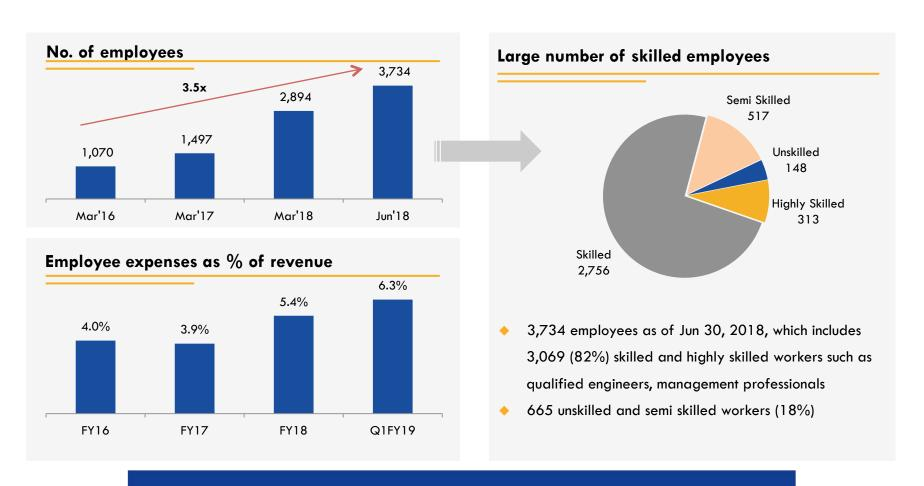


Fleet of modern construction equipment totaling 1,441 for large scale execution



3 Project Team

Total 3,734 employees; net addition of 840 in employees in Q1FY19

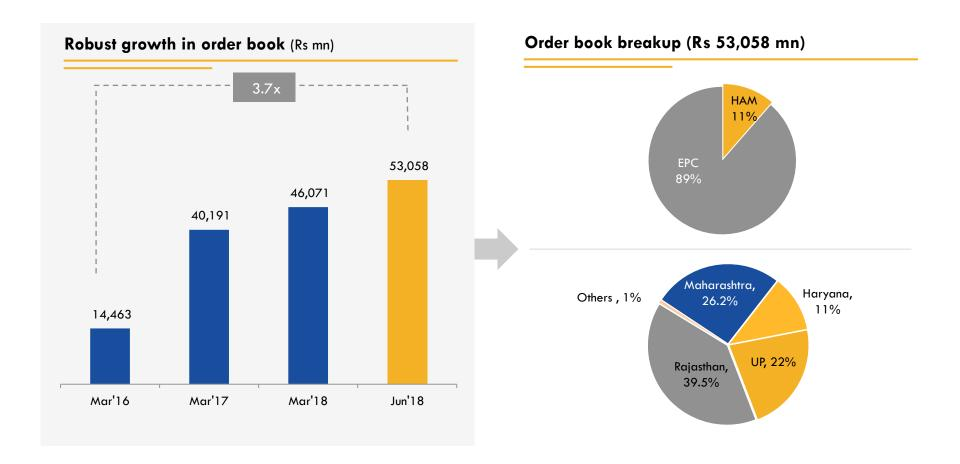


Skilled employees across functions for efficient execution



Order Book

Robust order book of Rs 53,058 mn (\sim 3.8x FY18 Revenues)



Diversified order book with focus on government clients





Top 5 orders under execution

Project	Nature of work	Appointed Date	Value (Rs mn)
Gulabpura- Chittorgarh Section-2	Six Laning	Nov 2017	7,117
Chittorgarh- Udaipur Section of NH-76 Section-1	Six Laning	Jul 201 <i>7</i>	4,834
Nagpur-Katol- Warud State Highway	Rehabilitation & Up-gradation from Two lane with paved shoulder	Jun 2017	3,142
Nandurbar - Prakasha- Sahada-Khetia State Highway	Rehabilitation & Up-gradation to two lane with paved shoulders/ 4 lane	Jun 2017	2,981
Amarvati-Nandgaon-Morshi-warud- Pandhurna	Rehabilitation & Up-gradation from Two lane with paved shoulder	Jun 2017	2,945





04 Growth Strategy

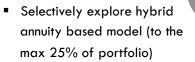
Strategy

Continue focus on core EPC projects with superior margins

- Focus on road and highways **EPC**
- Invest in modern construction equipment
- Attract and retain talented employees
- SAP implementation under progress



Opportunities



- Diversify beyond roads and highways sector by leveraging existing capabilities
- Railways, airport runways, and metros and water treatment and sewerage related projects



- Reduce business concentration in limited geography
- De-risk by expanding the presence in different states
- Significant portion of geographic expansion to be in Gujarat, Punjab and MP



- Focus on profitability through better project selection, timely execution and strict cost controls
- Continued focus on WC management and cash flow generation
- Deleverage balance sheet



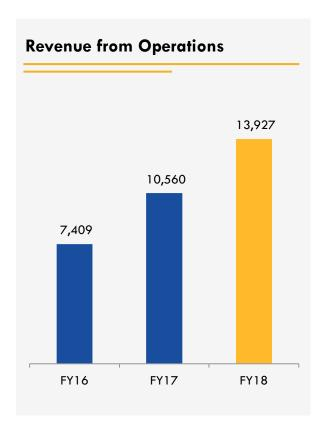


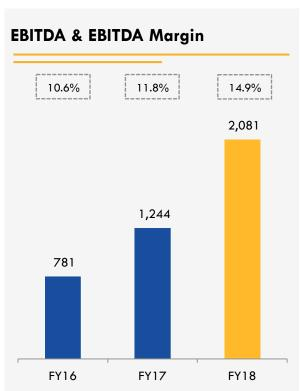
05 Financial Highlights

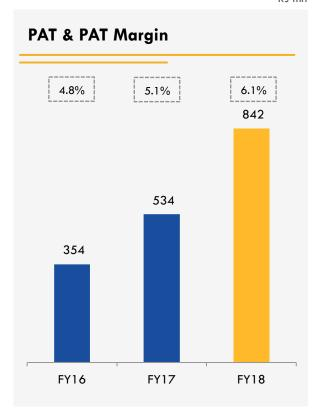
Revenue, EBITDA and PAT

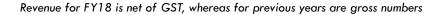
Robust topline and profitability growth ...

Rs mn



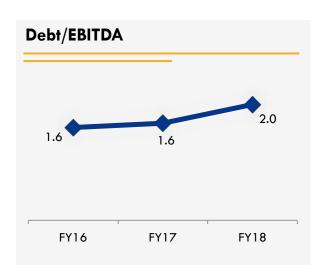


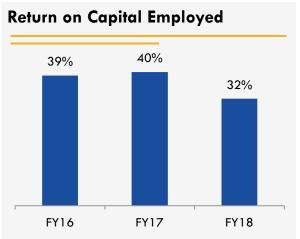


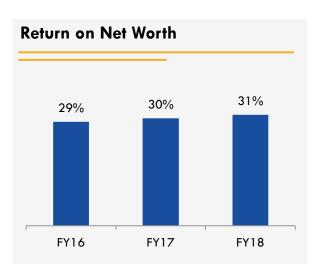




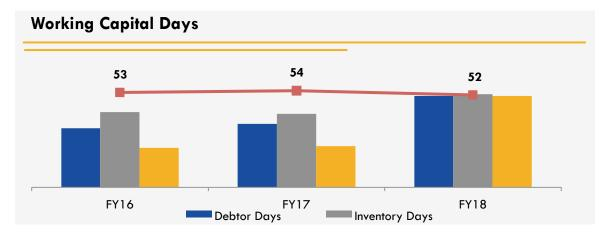
Return Ratios ... leading to superior return ratios







Disciplined working capital management



- Debt is calculated as: Long Term + Short Term Borrowings + Current Portion of Long Term Borrowing
- ✓ ROCE is calculated as: EBIT/(Total Assets-current Liabilities)
- Return On Net Worth is calculated as: PAT/Networth

(IPO proceeds are excluded from the ROCE & Ro NW for FY18)

- ✓ Debtors Days is calculated as Average Trade Receivables / Revenue From Operations
- ✓ Inventory Days is calculated as Average Inventory / Cost of Materials
- ✓ Creditors Days is calculated as Average Trade Payables / (Cost of Materials + Contract & Site Expenses)



Consolidated Profit and Loss Statement

Rs mn	Mar-18	Mar-1 <i>7</i>
Revenue from operations	13,927.25	10,560.28
Cost of material consumed	5,462.38	4,088.66
Contract and site expenses	5,474.70	4,715.79
Employee expenses	761.43	407.93
Other expenses	148.05	103.55
Total Operating expenses	11,846.56	9,315.92
EBITDA	2,080.71	1,244.37
EBITDA margin	14.9%	11.8%
Depreciation	539.18	256.01
Other Income	46.67	34.17
Interest	400.58	188.76
РВТ	1,187.60	833.76
PBT Margin	8.5%	7.9%
Tax Expenses (Credits)	344.96	299.58
PAT	842.64	534.17
PAT Margin	6.1%	5.1%

Revenue for FY18 is net of GST, whereas for FY17 is gross number

The company has adopted IND AS from. April 1, 2017. The impact of transition has been provided on April 1, 2016 and all period restated accordingly.



Consolidated Balance Sheet

Rs mn	Mar-18	Mar-1 <i>7</i>	Mar-16
Share Capital	651.71	180.20	180.20
Reserves	4,756.92	1,581.15	1,047.51
Shareholders' Funds	5,408.63	1,761.35	1,227.71
Long Term Borrowings	1,246.98	634.78	284.47
Trade Payable	487.85	295.37	88.45
Employee benefit obligations	0.73	-	1.04
Total Non-Current Liabilities	1,735.55	930.15	373.96
Short Term Borrowings	1,761.73	932.88	589.87
Trade Payables	2,793.43	869.46	613.82
Other Financial liabilities	1,332.89	509.74	367.90
Employee benefit obligations	92.60	47.00	40.64
Other Current Liabilities	1,671.76	595.44	770.92
Current Tax Liabilities	47.76	75.47	9.23
Total Current Liabilities	7,700.16	3,029.99	2,392.37
Total Liabilities	14,844.35	5,721.49	3,994.04
Fixed Assets incl. CWIP	4,204.76	2,050.68	1,210.02
Trade Receivables	48.54	28.66	5.60
Other financial assets	142.13	67.53	78.22
Deferred tax assets	61.30	22.52	10.40
ncome Tax assets	15.75	15.61	16.04
Other Non Current Assets	185.92	145.39	173.33
Total Non-Current Assets	4,658.39	2,330.39	1,493.61
nventories	1,067.53	492.04	435.31
Trade Receivables	4,294.29	1,809.18	1,385.27
Cash and Bank	2,289.31	482.65	268.89
Short term Loans and Advances	-	7.33	39.00
Other financial assets	2,032.82	290.89	185.76
Other Current Assets	502.02	308.99	186.19
Total Current Assets	10,185.96	3,391.10	2,500.43
Total Assets	14,844.35	5,721.49	3,994.04

The company has adopted IND AS from. April 1, 2017. The impact of transition has been provided on April 1, 2016 and all period restated accordingly.



Disclaimer

This presentation and the accompanying slides (the "Presentation"), which have been prepared by HG Infra Engineering Limited (the "Company"), have been prepared solely for information purposes and do not constitute any offer, recommendation or invitation to purchase or subscribe for any securities, and shall not form the basis or be relied on in connection with any contract or binding commitment whatsoever. No offering of securities of the Company will be made except by means of a statutory offering document containing detailed information about the Company.

This Presentation has been prepared by the Company based on information and data which the Company considers reliable, but the Company makes no representation or warranty, express or implied, whatsoever, and no reliance shall be placed on, the truth, accuracy, completeness, fairness and reasonableness of the contents of this Presentation. This Presentation may not be all inclusive and may not contain all of the information that you may consider material. Any liability in respect of the contents of, or any omission from, this Presentation is expressly excluded.

Certain matters discussed in this Presentation may contain statements regarding the Company's market opportunity and business prospects that are individually and collectively forward-looking statements. Such forward-looking statements are not guarantees of future performance and are subject to known and unknown risks, uncertainties and assumptions that are difficult to predict. These risks and uncertainties include, but are not limited to, the performance of the Indian economy and of the economies of various international markets, the performance of the industry in India and world-wide, competition, the company's ability to successfully implement its strategy, the Company's future levels of growth and expansion, technological implementation, changes and advancements, changes in revenue, income or cash flows, the Company's market preferences and its exposure to market risks, as well as other risks. The Company's actual results, levels of activity, performance or achievements could differ materially and adversely from results expressed in or implied by this Presentation. The Company assumes no obligation to update any forward-looking information contained in this Presentation. Any forward-looking statements and projections made by third parties included in this Presentation are not adopted by the Company and the Company is not responsible for such third party statements and projections.

Company



Mr. Rajeev Mishra
CFO
rajeev.mishra@hainfra.com

III Floor, Sheel Mohar Plaza, A-1, Tilak Marg, C-Scheme, Jaipur- 302001

Investor Relations Advisors: Credo Advisors



Ms. Pooja Dokania
pooja@credoadvisors.in
022-62398008

Mr. Rajeev Menon
rajeev@credoadvisors.in
022-62398008

B/ 1011A, Kanakia Wall Street, Andheri (East), Mumbai

www.hainfra.com