



23rd May, 2023

#### **Corporate Relations Department**

**BSE** Limited Phiroze Jeejeebhoy Towers. Dalal Street Mumbai - 400 001

Scrip Code: 506194 Class of Security: Equity Listing Compliance Department

National Stock Exchange of India Limited Exchange Plaza, Plot No. C/1, G Block, Bandra-Kurla Complex Bandra (East), Mumbai - 400 051

Symbol: ARIHANTSUP Series: EO

Sir/Madam.

#### Sub: Earnings Presentation of the Financial Results for the Quarter and Financial Year ended 31st March 2023:

Pursuant to Regulation 30 of SEBI (Listing Obligations and Disclosure Requirements) Regulations, 2015, please find attached herewith the Earnings Presentation for the financial year ended 31st March 2023.

Kindly take the same in your records and inform the Stakeholders accordingly.

Thanking You

Yours Faithfully

#### For Arihant Superstructures Limited



Ashokkumar B. Chhajer Director DIN- 01965094

Enclosed: a/a

Arihant Aura, B-Wing, 25" Floor, Plot No 13/1, TTC Industrial Area, Thane Belapur Road, Turbhe, Navi Mumbai, Moharashtra - 400705

Tel.: 022 6249 3333

Website : www.osl.net.in 022 6249 3344 Emoil : info@asl.net.in

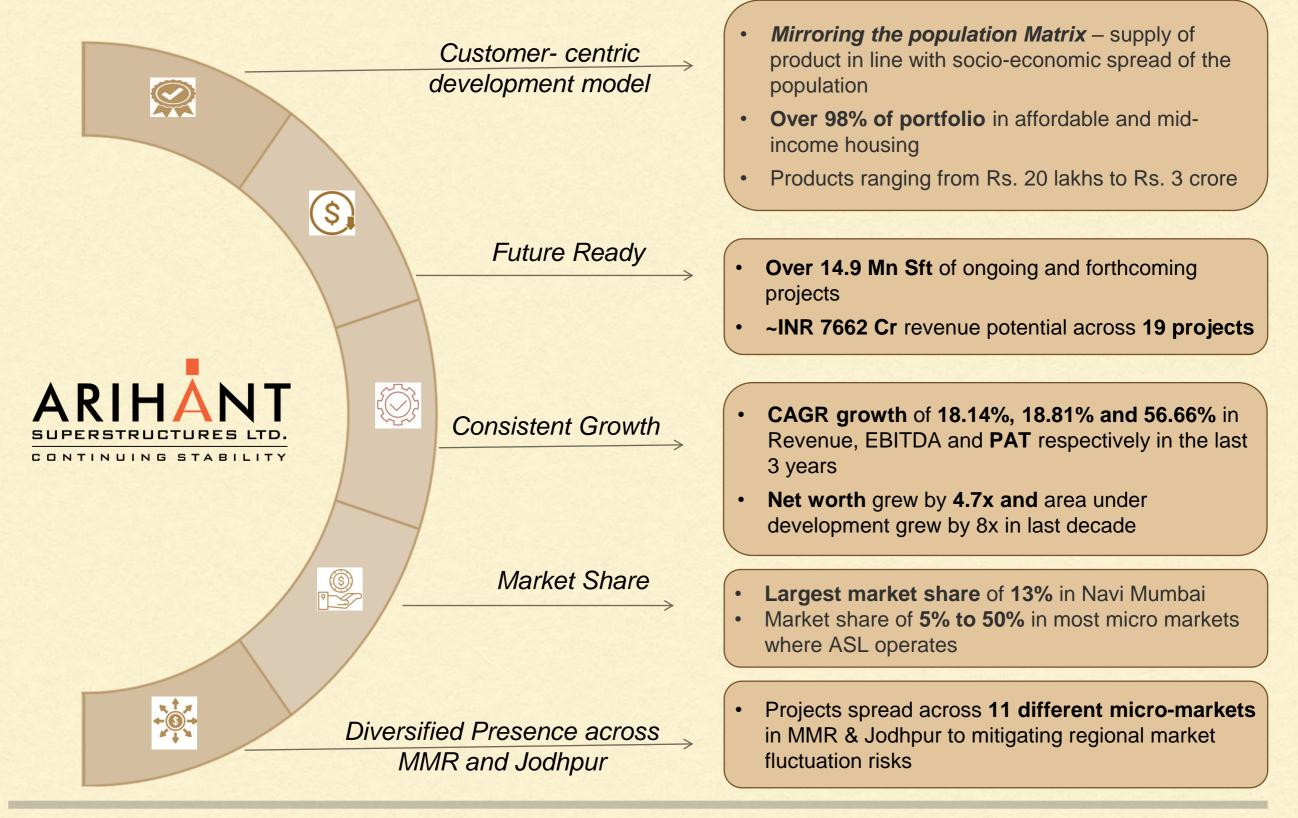
# **INVESTOR PRESENTATION**

FY 2023



CONTINUING STABILITY

# ASL: One of the largest real estate player in affordable and mid-income housing segment



# **Capital Efficient Business Model**

#### **Asset Light Model** Low-Cost Land Continuing to enter into JD, JV or DM Acquire lands on outright basis at lowarrangement in Mid-income segment cost for affordable housing Targeting redevelopment opportunities Reaching out landowners directly rather primarily in Navi Mumbai for Highthan acquiring it through land income housing which presents a aggregators **Business** Land huge opportunity after implementation acquisition model of UDCPR Our avg. Cost of land acquisition is less than INR 500/Sq. Ft. ~33% of our Ongoing Projects area is • based on an asset-light model **Process Driven Execution Efficient cost Management Operations** Execution Integrated with capabilities to carry-out ASL's procurement & engineering projects from initialization to team's has extensive sourcing completion through our in-house teams network Reducing overheads and dependency Tie-ups with leading manufacturers of on external firms the various ancillary industries Over 3.8 Million Sq. Ft. completed in Enables distinguished offerings at • last 5 years competitive cost

# **KEY HIGHLIGHTS FOR FY23**

## **CMD'S MESSAGE**

We are glad to report the highest annual revenue of INR 392 Crs, 18% CAGR in last 3 years and the highest Operating Profit till date of INR80 Crs, again a CAGR of 19% during the same period.

Our Blended margins currently are around 18% which includes older projects having a margin of ~10% (since they are weathered multiple uncertainties in the real estate market post demonetization, followed by GST introduction and last but not the least, lockdown due to Covid). The new projects on the other hand are churning out a margin of ~35%+.

Our volumes would have been higher by 352 units, if not for the voluntary refund for our project "Arihant Aakarshan" due to DP Plan zoning reservation. We stopped work despite having received Commencement Certificate for the same and initiated the refund process for the customers. We are not concerned about the loss of the project since we would be compensated adequately by the concerned authorities acquiring the land, as the market value has gained significantly. Our returns could be better than envisaged at the project initiation stage.

The company has 14.86 mn sqft in pipeline worth INR 7662 Crs. As a guidance note, the company had ~ 130 acres of land as of FY22 which has increased to ~165 acres during last financial year and is expected to touch ~ 200 acres with acquisitions lined up in FY24



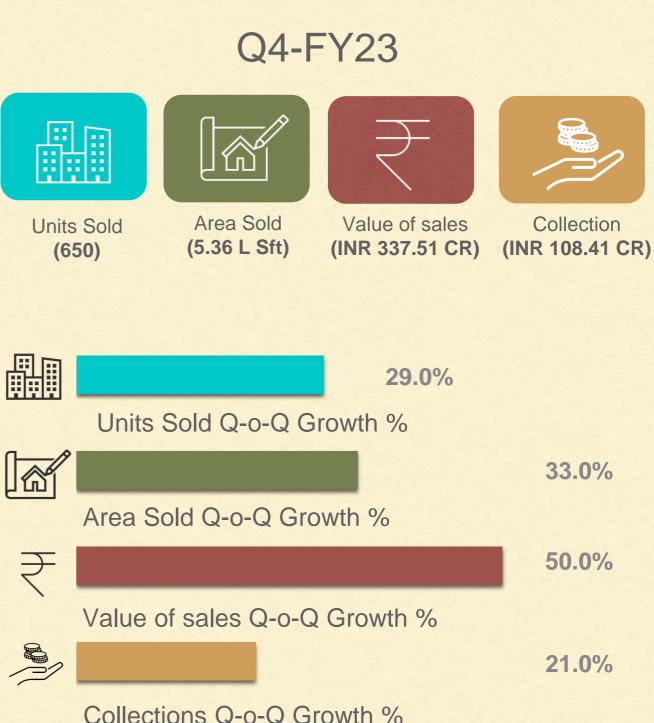
# **OPERATIONAL HIGHLIGHTS**



## **Business Development**

In the current Financial Year the company entered into the new market of Titwala by acquiring 2.5 acres of Land on Out-right basis. The company has also entered into an asset-light model by entering a Joint Development Agreement for 7 acres of Land at Shilphata in Thane District. The Company Ventured into plotted development through an outright purchase of ~25 acres of land at Chowk.

In FY23 company has added approximately 20.56 lakh Sft with a GDV of ~INR 1005.3 Cr to the Project portfolio/



(1) Sales for FY23 includes 322 units aggregating to 2.21 ISft. with a booking value of INR 113.13 Cr includes under development management model

# NEW LAUNCH – Q4 FY23



The Company has launched a new tower named "Galenia" in the existing project "Arihant Aspire" which is a lifestyle project in March-23 in the affordable housing segment in Panvel, one of the fastest growing micro markets in MMR.

The tower shall comprise of 43 storey with ~3.74 lakh Sft. saleable area with modern lifestyle amenities.

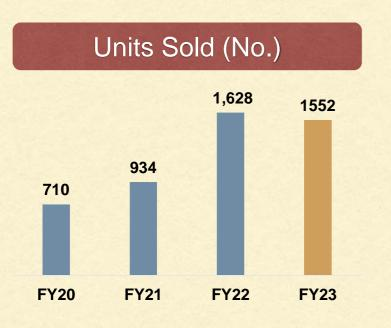
\*Artistic Impression for reference only

Area Launched – ~3.74 lakh Sft

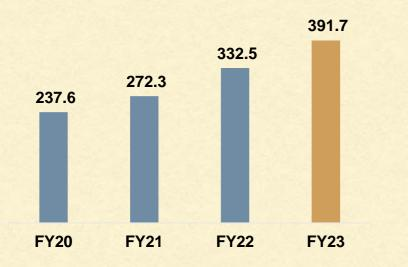
No. of Units Launched – 366

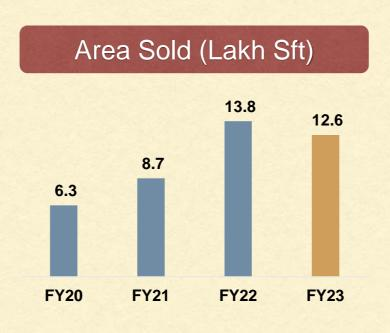
Units Booked – 234 (64 %)

# FY23 AT A GLANCE

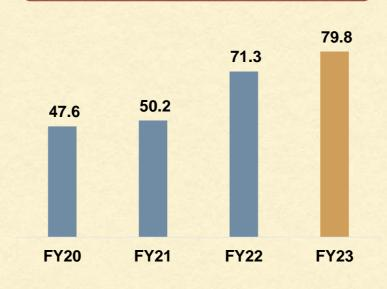


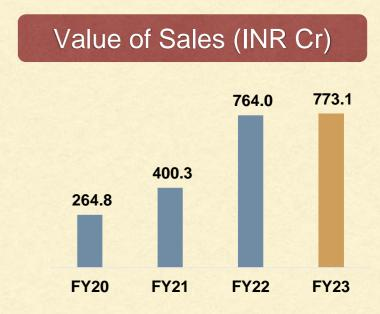
Total Revenue (INR Cr)



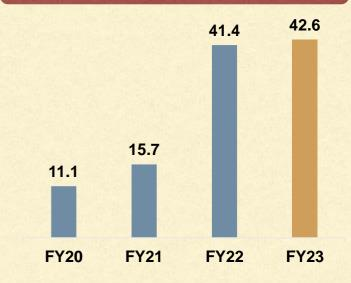


EBITDA (INR Cr)





PAT (INR Cr)



# RESULTS – FY23

(INR Cr)	FY23	FY22	Y-o-Y Change (%)
Total Income	391.73	332.54	17.8%
Total Operating Expenses	311.90	261.27	19.4%
EBITDA	79.83	71.27	12.0%
EBITDA Margin (%)	20.38%	21.43%	
EBIT	67.77	52.70	28.6%
EBIT Margin (%)	20.81%	20.17%	3.2%
Profit / (Loss) after tax	42.68	41.39	3.1%
PAT Margin (%)	10.89%	12.45%	

Figures in INR Crores

# **KEY NUMBERS**

Sales	Total	Q1 FY23	Q2 FY23	Q3 FY23	Q4 FY23	Sales	Total	Q1 FY22	Q2 FY22	Q3 FY22	Q4 FY22
Arihant Superstructures Limited	74.83	28.74	21.82	15.89	8.38	Arihant Superstructures Limited	158.29	30.20	45.75	66.45	15.89
Arihant Vatika Realty Private Limited	103.89	17.61	23.08	38.83	24.37	Arihant Vatika Realty Private Limited	100.95	27.70	23.55	25.75	23.95
Arihant Aashiyana Private Limited	20.72	1.35	7.07	9.09	3.21	Arihant Aashiyana Private Limited	17.86	9.40	5.14	1.97	1.35
Arihant Abode Limited	190.02	41.28	68.40	50.90	29.43	Arihant Abode Limited	61.04	16.97	13.41	16.66	14.00

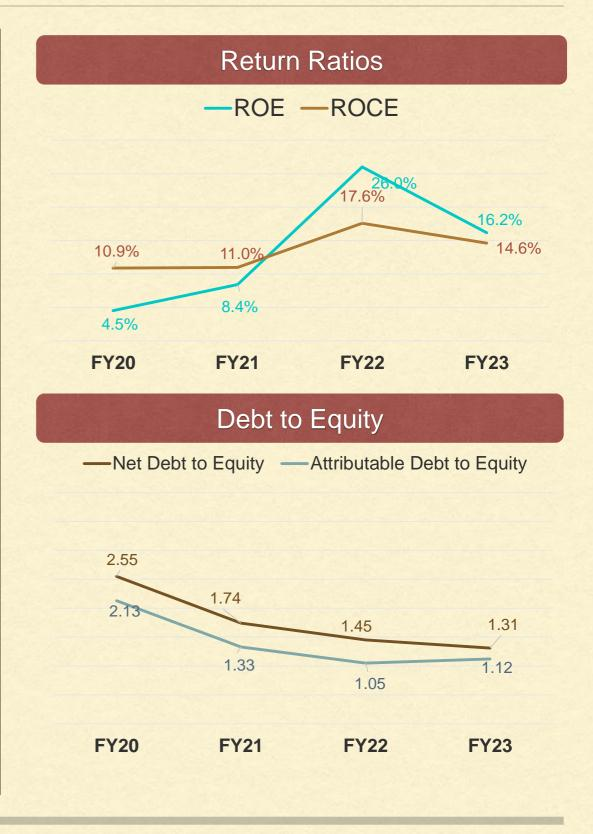
РАТ	Total	Q1 FY23	Q2 FY23	Q3 FY23	Q4 FY23	PAT	Total	Q1 FY22	Q2 FY22	Q3 FY22	Q4 FY22
Arihant Superstructures Limited	18.47	6.97	6.02	6.98	(1.50)	Arihant Superstructures Limited	46.90	6.97	12.98	19.97	6.98
Arihant Vatika Realty Private Limited	13.45	1.07	1.86	8.66	1.86	Arihant Vatika Realty Private Limited	2.97	1.72	0.63	0.18	0.45
Arihant Aashiyana Private Limited	0.11	(0.26)	0.03	0.44	(0.10)	Arihant Aashiyana Private Limited	(2.60)	(0.72)	(1.77)	(1.75)	1.64
Arihant Abode Limited	14.67	4.09	4.73	4.36	1.50	Arihant Abode Limited	0.82	0.18	0.18	0.18	0.28

# **DEBT & RETURN RATIOS**

Entity	Entity Debt (INR Cr)	% holding	Debt attributable as per % holding (INR Cr)
ASL	97.77	100%	97.77
Arihant Vatika	0.92	60%	0.55
Arihant Aashiyana	79.15	60%	47.49
Arihant Abode	184.32	60%	110.59
Arihant Gruhnirman	14.96	60%	8.98
Less: Intercompany Eliminations	(45.26)		(27.16)
Total Debt	331.86		238.22
Less: Cash & Cash Equivalents	(7.96)		
Net Debt	323.90		

Effective debt of ASL is worked out based on ASL's shareholding in subsidiaries

Any liability of the holding company is calculated at 100% and of its subsidiaries at 60% to arrive at attributable debt to ASL



# CONSOLIDATED INCOME STATEMENT

Particulars (INR Cr)	FY20	FY21	FY22	FY23
Total Revenue	237.6	272.3	332.5	391.7
Cost of Construction, Land & Development	119.2	149.2	289.1	281.6
Changes in Inventories	33.6	33.4	(92.3)	(36.8)
Employee Benefits Expense	12.1	11.9	16.4	19.4
Other Expenses	25.1	27.6	48	47.7
Total Expenses	190.0	222.1	284.0	311.9
EBITDA	47.6	50.2	71.3	79.8
Depreciation	2.0	2.0	1.7	2
Interest & Finance Charges	30.0	28.1	21.0	25.6
PBT	15.6	20.0	48.5	52.2
Total Taxes	4.5	4.3	7.1	9.6
PAT	11.0	15.7	41.4	42.6

# **CONSOLIDATED BALANCE SHEET**

Equity and Liabilities (INR Cr)	FY20	FY21	FY22	FY23
Share Capital	41.2	41.2	41.2	41.2
Reserves and Surplus	85.6	97.5	137.3	168.6
Non-Controlling Interest	20.0	24.6	24.6	35.9
Total Equity	146.8	163.3	203.0	245.6
Long Term Borrowings	316.9	249.9	175.2	310.9
Short Term Borrowings	69.8	45.6	124.1	21.0
Trade Payables	63.0	52.8	61.8	74.6
Advance from Customers	144.5	170.0	277.0	311.4
Other Liabilities & provisions	6.6	7.2	3.3	69.4
Total Liabilities	747.6	688.9	854.4	1032.8

Assets	FY20	FY21	FY22	FY23
Fixed Assets	9.5	8.9	9.2	10.3
Investment in Property	9.8	11.4	11.4	11.6
Other Financial Assets	47.3	31.7	34.0	0.0
Other Non-current Assets	0.1	0.2	0.2	40.0
Total Non-current Assets	66.7	52.2	54.9	62.1
Inventories	388.1	354.7	447.0	483.8
Trade Receivables	35.1	26.0	59.9	85.2
Cash and Cash Equivalents	11.5	12.0	14.7	8.0
Loans & Other Financial Assets (current)	23.2	4.9	12.4	5.7
Land	189.8	199.8	219.5	293.2
Other Assets	33.2	39.3	37.0	94.9
Total Assets	747.6	688.9	854.4	1032.8

# LAUNCH PIPELINE

Project	Location	Category	Timeline	No. of Units	Area (Sft)	Est. Revenue potential (INR Cr)
Anmol	Badlapur	Affordable	QI- FY24	178	129,084	52
Aaradhya	Kalyan	Affordable	QI - FY24	192	169,008	81
Aspire	Panvel	Mid-Income	Q2 - FY24	320	313,600	210
Aakarshan	Taloja	Affordable	Q3 - FY24	439	266,378	135
Aloki	Karjat	Affordable	Q3 - FY24	198	152,769	52
Aaradhya	Kalyan	Affordable	Q3 - FY24	220	165,736	80
Avanti	Shilphata	Mid-Income	Q4 - FY24	425	340,000	204
TBD*	Chowk	Mid-Income	Q4 - FY24	150	300,000	90
Total (B)				2,122	1,836,575	904

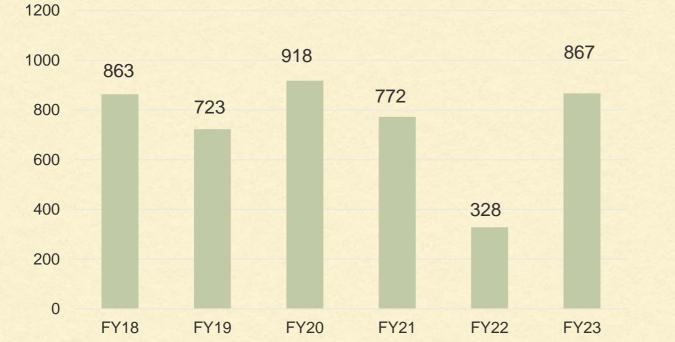
\*Project includes new phase or new towers/wings in existing phase

\*Management Estimate for reference only and subject to periodic reviews

# **CONSISTENT PACE OF DELIVERY**

- We move forward with a strong belief that timely delivery with superior quality will be the key differentiator in the future
- Consistently delivered 700-900 units year on year since past many years and working towards improving the pace
- While most projects were in under construction stage in FY23, the next 2 years should see significant deliveries across different projects.





## Project Delivery (No. of Units)



# **BOARD OF DIRECTORS**

## **Executive Directors**

## Ashok Chhajer Chairman & Managing Director

- Over 2 decades in the real estate business
- Prior experience ranging from textile, oil refinery to real estate sector
- At Arihant, he oversees corporate strategy, project design and land acquisition functions
- Works relentlessly towards, transparency, corporate governance and stakeholder management

## Nimish Shah Whole-Time Director

- A civil engineer with over 19 years experience in construction and related activities
- Actively involved in all the nuances of engineering including Planning and Execution, project estimation, contracts and site organization of projects
- Earlier a government registered contractor in Maharashtra and was also associated with several entities in real estate sector

## Parth Chhajer Whole-Time Director

- Worked briefly with the leading capital markets group CLSA in its India Equity Research Team before joining ASL in 2018
- Responsible for product development, marketing & sales strategy and actively involved in finance function
- He is a Bachelor of Science (Economics) from Pennsylvania State University, USA.

## Independent Directors

## Chandra Iyengar Independent Director

- 1973 batch IAS Officer
- Was Additional Chief Secretary-Home dept. for GOM
- Has led several departments in GOM and GOI, such as Public Health, Industries, Women & Child Development, Higher Education, Finance, etc.

## Raj Narain Bharadwaj, Independent Director

- Former Chairman and Managing Director of Life Insurance Corporation of India
- Has vast experience in economics and BFSI
- Former Member of the Securities Appellate Tribunal, Government of India and Ministry of Finance

# MANAGEMENT TEAM

#### Dhiraj Jopat Chief Financial Officer

- Qualified Professional with over twenty-seven years of experience.
- He is a chartered accountant, cost and management accountant, company secretary and an advanced management graduate from Indian Institute of Management, Bangalore.
- He has special insight on IBC, valuation of financial assets and securities as being qualified from Insolvency & Bankruptcy Board of India, New Delhi.

#### Bavik Chhajer Head Business Operations & HR

- He is a Bachelor of Science (Business) from Indiana State University, USA.
- Has been responsible for construction activities along with efficient material procurement. Additionally he oversees Human Resource department.
- He joined the ASL group in 2020 before which he has worked with organisations like HDFC Red and Jones Lang LaSalle in developing solutions in real estate sector..

### Darshni Lakhani Company Secretary

- CS Darshni H. Lakhani is an Associate Member of ICSI, having 4 years post qualification experience
- She is a graduate in Commerce from Mumbai University
- She has her expertise in areas of, Corporate Governance, SEBI related matters and RERA compliances.

### Kapil Sengar VP Sales

- 18 Years of experience in sales across industries such as Real Estate, Finance & Insurance
- Prior to joining ASL, Kapil has worked with reputed brands like Reliance, Kotak Mahindra, HSBC and Adhijraj Constructions
- Kapil has an MBA from DAVV, Indore

## Teji Ghosh VP Marketing & Brand Management

- Responsible for long term client engagement and relationships with all media agencies
- Has worked with a leading media agency for more than 15 years and handled accounts in Real estate, PSU Banking, Clothing brand and Retail Brands
- Child Development, Higher Education, Finance, etc.

## Vijay Desai Chief Engineer

- He is a graduate in BE Civil and has procured MBA in operations
- Has 33 years of work experience in concept & initiation, planning, execution, monitoring and close out of multiple projects concurrently., Brown field, Renovation, SEZ, Hotels, Residential, Mall, Multiplexes, Hypermarkets, Industrial, and Power Projects
- Has completed project aggregating to 20 Million sft

# **AWARDS & RECOGNITIONS**



2021-2023

Excellence in Modern- Edge Technology by Bharat24



Marksman **Daily Most** Preferred brand 2022



**Business Excellence** Award by Adsync and Zee Business for Affordable Housing Project of the Year



Industry's No. 1 – Promoter **Presented By** Herald Global **Real Estate** Development



**Zee Business** Award – Developer of the Year(Affordable Housing)



Iconic Award by Radio City for Arihant Aspire, Panvel



**IGBC** Pre-certified

**Platinum Rating** 

for Aspire project

2017-2020



Affordable Housing Project of the Year for Arihant Arshiya by CREDAI MCHI



Best **Developer** for Green Buildings by **CIA World** 





Arihant Adita - Jodhpur's no1 Housing Society Award, Red FM



Dainik Bhaskar (94.3 MYFM) -Award for Excellence in Quality Construction



Award for Quality construction in affordable housing by The Economic Times, ET Realty award

## ESG

## ASL engages in sustainable development of Environment, Society and Governance



## Environment

- Most of our developments have sewage treatment plants, rainwater harvesting, solar power & heating as well as a green cover
- Use of Aerated Autoclave blocks having lower embodied energy and much higher insulation value
- Energy efficient lighting and use of low VOC paints & adhesives
- Our flagship project Arihant Aspire has been pre-certified in the 'Platinum' category by IGBC



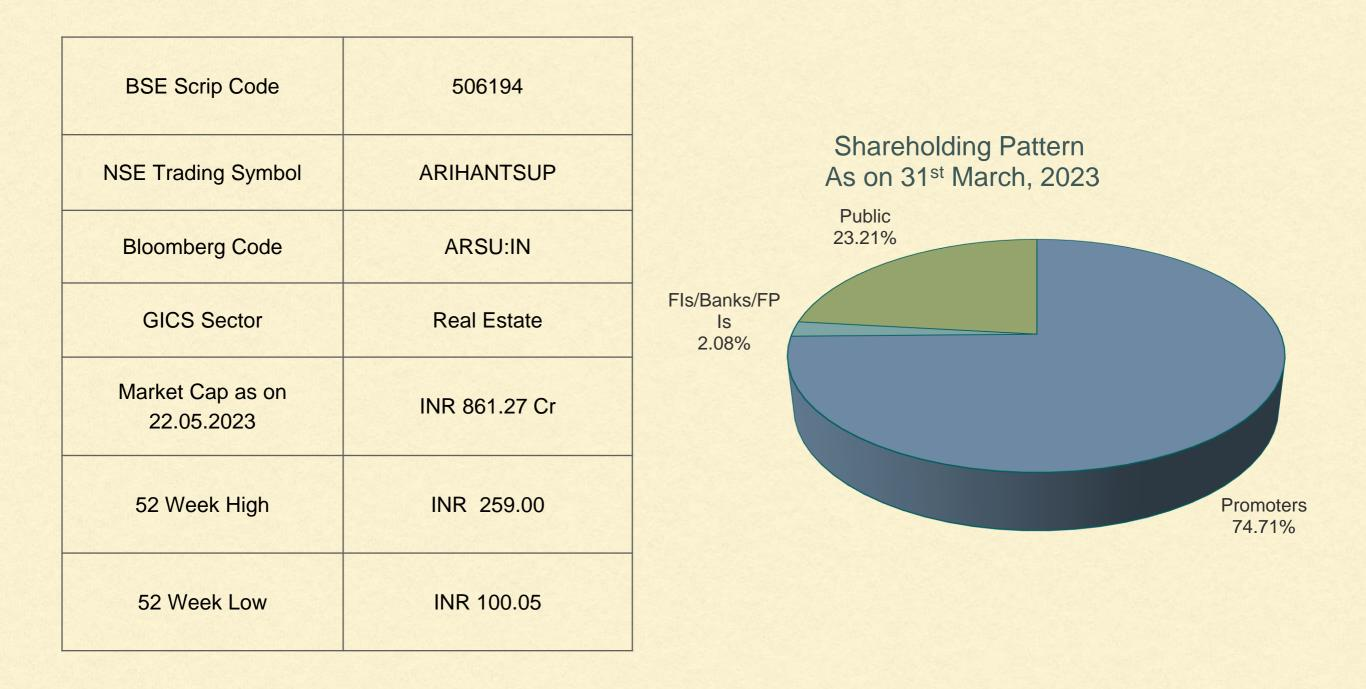
- Social development by supporting Rural development projects, rural infrastructure and livelihood enhancement projects
- Disaster management, including relief, rehabilitation and reconstruction activities
- Promoting education, including special education and employment enhancing vocation skills



## Governance

- The Board inculcates culture of accountability, transparency, and integrity
- The Company has adopted governance framework in accordance with the applicable SEBI Regulations
  - 3 out of 6 Board Members are Non-Executive Members and Independent Members

# CAPITAL MARKET DATA



# **PROJECT PORTFOLIO**

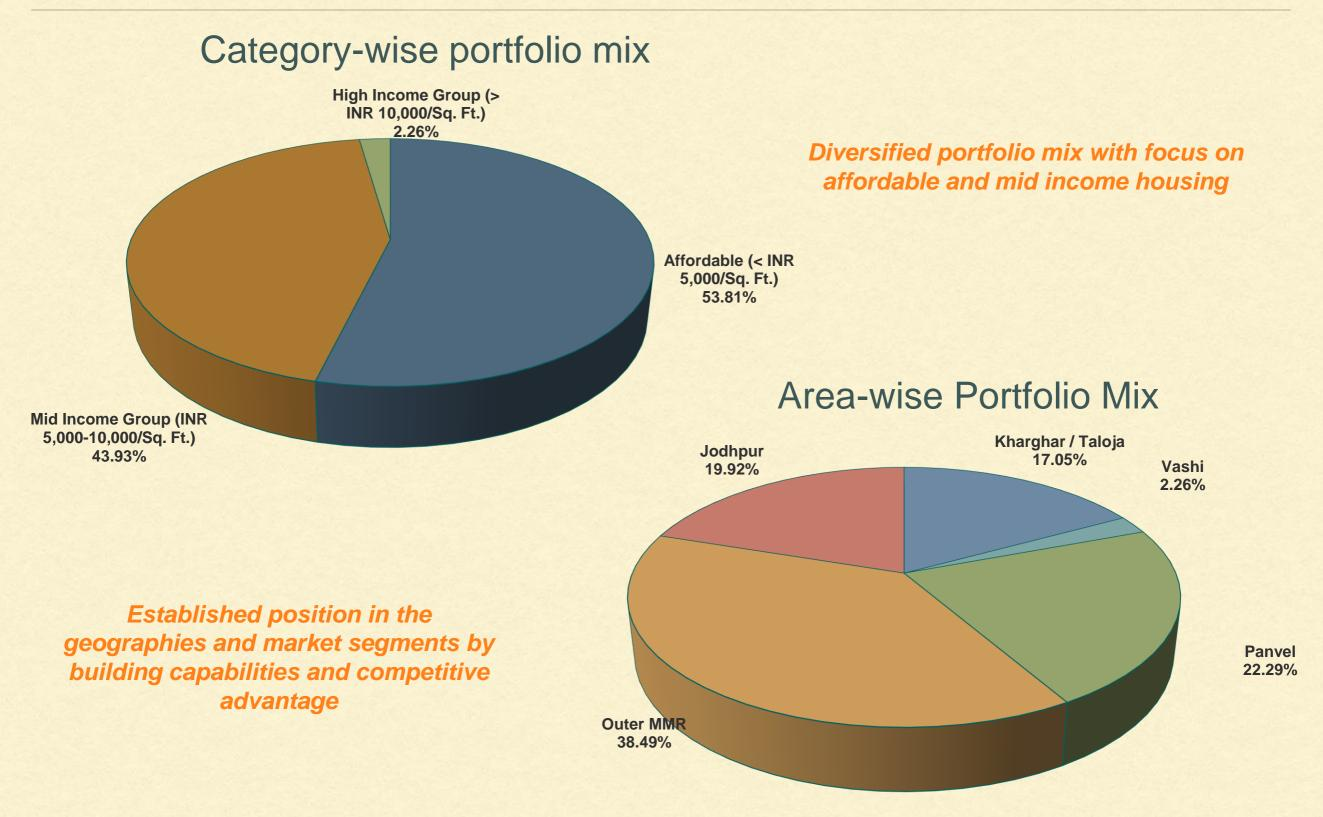
## **SNAPSHOT**

## Total Estimated Receivables of ~INR 7,662 Cr

Completed Projects	Ongoing Projects	Forthcoming Projects
<ul> <li>97% sales booking achieved for the completed projects</li> <li>Estimated receivables: INR 78 Cr</li> </ul>	<ul> <li>~4.97 mn Sft area under development for the ongoing projects</li> <li>55% of area already sold</li> <li>Revenue yet to be recognized from sold area: INR 822 Cr</li> <li>Receivables from sold area: INR 626 Cr</li> <li>Total Estimated receivables from ongoing projects: INR 2,396 Cr</li> </ul>	<ul> <li>Development Potential of ~9.89 mn Sft in pipeline for coming years</li> <li>Total estimated revenue potential from forthcoming projects: INR 5,188 Cr</li> </ul>

Above figures are based on Management Estimates which are subject to change

# **PORTFOLIO MIX**



# **COMPLETED & ONGOING PROJECTS**

MMR Projects	Location	Total units (No.)	Units Booked (No.)	Balance Inventory in Units (No.)	Total Saleable Area (Sft)	Area Booked (Sft)	Balance Inventory in Area (Sft)	Economic Interest of ASL
			Completed Proj	ects				
Total	MMR	3530	3460	70	25,34,751	24,88,045	46,706	~80%
			<b>Ongoing Proje</b>	cts				
Aarohi	Shilphata	51	36	15	72,381	52,382	19,999	1009
Aloki	Karjat	248	138	110	161,149	90,676	70,473	609
Aalishan	Kharghar	811	441	370	1,001,130	5,34,529	466,601	60%
Aspire	Panvel	1,555	5 1101	454	15,83,819	11,02,112	481,707	609
Anmol Ph 3	Badlapur	119	70	49	84,938	53,894	31,044	60%
Advika	Vashi	327	21	306	4,21,260	35,350	3,85,910	609
5Anaika	Taloja	435	265	170	362,672	2,03,034	1,59,638	60%
Amisha Ph 2	Taloja	134	79	55	75,394	40,858	34,536	60%
Aakarshan	Taloja	439	135	304	266,378	84,507	1,81,871	1009
Aaradhya	Kalyan	44(	166	274	302,524	1,12,461	1,90,063	609
Aayan	Titwala	230	) 5	225	1,58,247	3,441	1,54,806	1009
Total		4,789	2,457	2,332	44,89,892	23,13,244	21,76,648	

Jodhpur Projects	Location	Total units (No.) Boo	Units oked (No.)	Balance Inventory in Units (No.)	Total Saleable Area (Sft)	Area Booked (Sft)	Balance Inventory in Area (Sft)	Economic Interest of ASL
		Com	pleted Proj	ects				
Total	Jodhpur	1,015	933	82	1,277,979	1,173,429	104,550	100%
		Ong	going Proje	cts				
Anchal Ph 1	Jodhpur	532	441	91	478,800	396,900	81,900	100%
Total		532	441	91	478,800	396,900	81,900	

4.97 million Sft Project Portfolio (Ongoing)

# FORTHCOMING PROJECTS

MMR Projects	Location	Total units (No.)	Total Saleable Area (Sft)	Economic Interest of ASL
Amisha	Taloja	274	220,514	60%
Arshiya	Khopoli	1,135	856,669	100%
Aspire	Panvel	1,230	15,36,327	60%
Aakarshan	Taloja	1928	1256240	100%
Aaradhya	Kalyan Annexe	770	606,978	100%
Anmol	Badlapur	261	198,806	60%
Aloki	Karjat	198	152,769	60%
Avanti (New)	Shilphata	I,470	1,175,964	100%
Aayan (New)	Titwala	388	2,19,996	100%
TBD*	Panvel	1,300	1,040,000	60%
TBD* (Plotted)	Chowk	275	6,60,000	100%
Total		9,229	79,24,263	
Jodhpur Projects	Location	Total units (No.)	Total Saleable Area (Sft)	Economic Interest of ASL
Anchal	Dal Bai Circle	1,848	17,38,800	100%
Adita	Pal Gangana Road	72	1,30,730	100%
Ashray	Dal Bai Circle	162	91,653	100%
Total		2,082	19,61,183	

## ~9.89 million Sft Project Portfolio (Forthcoming)

Note: Area potential is as per management estimates subject to plan approvals from regulatory authorities

# CASH FLOW STATUS & POTENTIAL -ONGOING

MMR Projects	Sale Value of Booked Area (INR Cr)	Amount Received (INR Cr)	Balance Receivables from Booked Area (INR Cr)	Revenue potential of Balance Inventory (INR Cr)	Total Est. Receivables(INR Cr)	Revenue Recognized (INR Cr)	Balance Revenue to be Recognized from Booked Area (INR Cr)	Balance Potential Revenue (INR Cr)	Economic Interest of ASL
			Cor	npleted Proje	cts				
Total	1,048	1,027	21	16	37				~80%
			Or	ngoing Projec	sts				
Aarohi	27	22	5	10	15	17	10	20	100%
Aloki	32	21	11	25	36	13	19	44	60%
Aalishan	416	301	116	397	512	204	213	609	60%
Aspire	694	343	351	337	688	332	362	699	60%
Anmol Ph 3	19	17	2	12	14	14	5	17	60%
Advika	47	13	34	617	651		47	664	60%
5Anaika	93	71	22	77	99	37	57	133	60%
Amisha Ph 2	16	13	3	13	16	10	6	19	60%
Aakarshan	42	9	33	89	122	0	42	131	100%
Aradhya	57	8	49	92	141	-	57	149	100%
Aayan	I in the	0	I	66	67		I. I.	67	100%
Total	1,446	818	628	1,735	2,363	626	820	2,555	
Jodhpur Projects	Sale Value of Booked Area (INR Cr)	Amount Received (INR Cr)	Balance Receivables from Booked Area (INR Cr)	Revenue potential of Balance Inventory (INR Cr)	Total Est. Receivables(IN R Cr)	Revenue Recognized (INR Cr)	Balance Revenue to be Recognized from Booked Area (INR Cr)	Balance Potential Revenue (INR Cr)	Economic Interest of ASL
Completed Projects									
Total	337	328	9	31	40	S. C. S.			100%
Ongoing Projects									
Anchal Ph 1	94	86	8	25	33	91	3	27	100%
Total	94	86	8	25	33	91	3	27	

## Total Est. Receivables – INR 2,474 Cr (Completed & Ongoing)

Above figures are based on Management Estimates which are subject to change

# **CASH FLOW POTENTIAL - FORTHCOMING**

Project	Location	Category	Revenue potential of Balance Inventory (INR Cr)	Economic Interest of ASL
Amisha	Taloja	Affordable	87	60%
Arshiya	Khopoli	Affordable	300	100%
Aspire	Panvel	Mid-Income	1,244	60%
Aakarshan	Taloja	Affordable	653	100%
Aaradhya	Kalyan Annexe	Affordable	303	100%
Anmol	Badlapur	Affordable	80	60%
Aloki	Karjat	Affordable	55	60%
Avanti (New)	Shilphata	Mid-Income	706	100%
Aayan (New)	Titwala	Affordable	94	100%
TBD*	Panvel	Mid-Income	780	60%
TBD* (Plotted)	Chowk	Mid-Income	206	100%
Total			4,508	
Project	Location	Category	Revenue potential of Balance Inventory (INR Cr)	Economic Interest of ASL
Anchal	Dal Bai Circle	Affordable	609	100%
Adita	Pal Gangana Road	Affordable	44	100%
Ashray	Pal Gangana Road	Affordable	28	100%
Total			681	

## Total Est. Receivables – INR 5,188 Cr (Forthcoming)

Above figures are based on Management Estimates which are subject to change

# **GEOGRAPHICAL SPREAD – MMR**

## 16 Projects (MMR)



#	Project Name	Location	Completion Status	Area Sold (%)
1	Arihant Aarohi	Shilphata	74%	73%
2	Arihant Aspire Ph 1	Panvel	66%	74%
3	Arihant Aalishan Ph 1	Kharghar	67%	82%
4	Arihant Aalishan Ph 2	Kharghar	11%	26%
5	Arihant Aloki	Karjat	62%	53%
6	Arihant Anmol Ph 3	Badlapur	75%	63%
7	Arihant Amisha Ph 2	Taloja	65%	54%
8	Arihant 5 Anaika	Taloja	42%	56%
9	Arihant Advika	Vashi	Commenced	9%
10	Arihant Aaradhya	Kalyan Annexe	Commenced	37%
11	Arihant Aakarshan	Taloja	Commenced	47%
12	Arihant Aspire Ph 2	Panvel	Commenced	64%
13	Arihant Avanti	Shilphata		-
14	Arihant Aayan	Titwala	Commenced	2%
15	TBD*	Chowk	-	-
16	TBD*	Panvel	-	-

# **GEOGRAPHICAL SPREAD – JODHPUR**

## 3 Projects (Jodhpur)

#	Project Name	Location	Completion Status	Area Sold (%)
1	Adita	Pal Gangana Road	100%	47%
2	Aanchal	Dali Bai Circle	99%	83%
3	Ashray	Dali Bai Circle	-	-

Jodhpur

Dali Bai Circle

Pal Gangana Road

# <section-header>



## ARIHANT 4ANAIKA (TALOJA)





## ARIHANT AAROHI (SHILPHATA)





## ARIHANT AALISHAN (KHARGHAR)



## ARIHANT ALOKI (KARJAT)





## ARIHANT ANMOL (BADLAPUR)





## ARIHANT ADVIKA (VASHI)



## ARIHANT 5ANAIKA (TALOJA)



## ARIHANT AMISHA (TALOJA)





## ARIHANT AYAN (TITWALA)




## ARIHANT AARADHYA (KALYAN)







## ARIHANT ADITA (JODHPUR)



## ARIHANT ANCHAL (JODHPUR)





# DISCLAIMER

This presentation has been prepared by Arihant Superstructures Limited (the "Company" or "ASL") together with its Subsidiaries (collectively, the "Arihant Group") for general information purposes only, without regard to any specific objectives, suitability, financial situations and needs of any particular person. This presentation does not solicit any action based on the material contained herein. This presentation should not be used as a basis for any investment decision or any contract, or commitment to purchase or subscribe for any securities. Nothing in this presentation and any oral information provided in connection with it shall constitute or deem to constitute an offer or invitation to purchase or subscribe for any securities in any jurisdiction. Nothing in this presentation is intended by the Company to be construed as legal, accounting or tax advice. This presentation has not been approved and will not or may not be reviewed or approved by any statutory or regulatory authority in India or by any stock exchange in India. This presentation does not comply with the disclosure requirements prescribed by the SEBI or any other applicable authority in relation to a public issue of securities on the Indian stock exchanges. This presentation does not purport to be a complete description of the markets conditions or developments referred to in the material.

This presentation contains 'forward-looking statements' – that is, statements related to future, not past, events. In this context, forward-looking statements relating to our expected future business and financial performance and strategies, and often contain words such as 'expects,' 'anticipates,' 'intends,' 'plans,' 'believes,' 'seeks,' or 'will'. Forward-looking statements by their nature address matters that are, to different degrees, uncertain and are dependent on numerous factors including but not limited to Arihant Group's business, Arihant Group's regulatory and competitive environment, macroeconomic conditions, local business environment, government policies etc. These uncertainties may cause our actual future results to be materially different than those expressed in our forward-looking statements. We do not undertake to update our forward-looking statements. We caution you that reliance on any forward-looking statement involves risk and uncertainties, and that, although we believe that the assumption on which our forward-looking statements are based are reasonable, any of those assumptions could prove to be inaccurate and, as a result, the forward-looking statement based on those assumptions could be materially incorrect. The viewers of this presentation are cautioned not to place undue reliance on these forward-looking statements and management estimates.

The views expressed here may contain information only as of its date, derived from publicly available sources that have not been independently verified. The Arihant Group does not undertake to update or revise the information provided herein upon happening of any future event or otherwise. Moreover, both express or implied representation or warranty is made as to, and no reliance should be placed on, the accuracy, completeness, reasonableness or reliability of this information. None of the directors, promoters or employees of the Arihant Group or any of its affiliates, advisors or representatives accepts any responsibility or liability regarding the accuracy or validity of the information provided herein or any loss or damage suffered by anyone due to perusal of this document. Furthermore, no person is authorized to give any information or make any representation which is not contained in, or is inconsistent with, this presentation. Any such extraneous or inconsistent information or representation, if given or made, should not be relied upon as having been authorized by or on behalf of the Arihant Group. Nothing in this presentation shall be relied expressly as a promise or representation of past or future.

This presentation is confidential, being given solely for your information and for your use, and may not be copied, reproduced or redistributed to any other person in any manner. The distribution of this presentation in certain jurisdictions may be restricted by law. Accordingly, any persons in possession of this presentation should inform themselves about and observe any such restrictions.

The information contained in this Presentation is not to be taken as any recommendation made by the Company or any other person to enter into any agreement with regard to any investment. It is recommended that the Investors make their own independent due diligence, assessment of the market and the market position of the Company and appraisal of the risks, benefits and suitability of this Presentation. Furthermore, we recommend that the Investors conduct their own analysis and be solely responsible for forming their own view of the potential future performance of the business of the Company.

This presentation is not intended, and does not, constitute or form part of any offer, invitation or the solicitation of an offer to purchase, otherwise acquire, subscribe for, sell or otherwise dispose of, any securities in Arihant Superstructures Limited or any other invitation or inducement to engage in investment activities, nor shall this presentation (or any part of it) nor the fact of its distribution form the basis of, or be relied on in connection with, any contract or investment decision. This presentation is not a prospectus, a statement in lieu of a prospectus, an offering circular, an advertisement or an offer document under the Companies Act, 2013, as amended, or the rules made thereunder, the Securities and Exchange Board of India (Issue of Capital and Disclosure Requirements) Regulations, 2018, as amended, or any other applicable laws in India.

# Thank you!

For further Information please contact our Investor Relations representatives:

VALOREM ADVISORS

Anuj Sonpal Founder & CEO Valorem Advisors T: +91-22-49039500 E: arihant @valoremadvisors.com