

Date : 9th November, 2021 Ref. : BSE/54/2021-2022.

To, Dept. of Corporate Services, Bombay Stock Exchange Limited, Phiroze Jeejeebhoy Towers, Dalal Street, Mumbai – 400 001. Company Code: 514300 Company ISIN: INE156C01018

To, The Listing Department, National Stock Exchange of India Limited, Exchange Plaza, Bandra Kurla Complex, Bandra (East), Mumbai- 400051. Company Code: PIONEEREMB Company ISIN: INE156C01018

Dear Sir/ Madam,

Sub: Intimation of 'Earnings Conference Call' on Post Results (Q2 FY 22).

Pursuant to Regulation 30 of SEBI (Listing Obligations and Disclosure Requirements) Regulations, 2015, as amended, we would like to inform you that subsequent to the declaration of Unaudited Financial Results for the quarter and half year ended 30th September, 2021, the Company is organizing an 'Earnings Conference Call' on Friday, 12th November, 2021 at 1.30 P.M. (IST).

The details of the conference call and presentation to be made to Analyst/Investors during the conference call, are enclosed herewith.

This is for your information and records.

Thanking you.

Yours faithfully,

For PIONEER EMBROIDERIES LIMITED

(AMI THAKKAR) Company Secretary & Compliance Officer Membership No.: FCS 9196 Encl: As Above

PIONEER EMBROIDERIES LIMITED

Regd. Office: Unit No. 101B. 1st Floor, Abhishek Premises, Plot No. C5-6, Dalia Industrial Estate, Off New Link Road, Andheri (West), Mumbai -400058. Website: www.pelhakoba.com, E-mail:mumbai@pelhakoba.com
 Corporate Office: Unit No 21 to 25, 2nd Floor, Orient House, 3A Udyog Nagar, Off S.V. Road, Goregaon (West), Mumbai – 400 062. Maharashtra (India), Tel: +91-22-4223 2323 Fax: +91-22- 4223 2313.

CIN: L17291MH1991PLC063752



Kirin Advisors

is pleased to invite you for a Conference Call to discuss Q2 FY22 earnings of



Pioneer Embroideries Limited on Friday, 12th November, 2021 at 01.30 PM IST

The Management team will be represented by:

Mr. Harsh Vardhan Bassi – Managing Director

Mr. Saurabh Maheshwari – Executive Director

Mr. Deepak Sipani – Chief Financial Officer

Dial in details

Universal Dial in : +91 22 6280 1239/ +91 22 7115 8140

International Toll Free Numbers

USA : 18667462133 UK : 08081011573 Singapore : 8001012045 Hong Kong : 800964448

Accessible from all carriers Express Join with Diamond Pass No Wait Time

Click here to Express*Join* the Call

Disclaimer - Certain statements that may be made or discussed at the conference call may be forward-looking statements. Such forward-looking statements are subject to certain risks and uncertainties like significant changes in economic environment in India and abroad. Actual results might differ substantially from those expressed or implied. The company and its Management will not be in any way responsible for any action taken based on such statements and discussions.



PIONEER EMBROIDERIES LIMITED

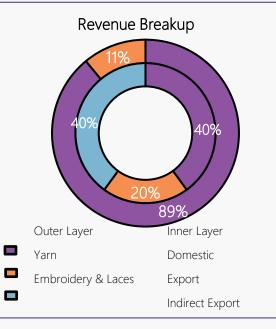
BUSINESS PRESENTATION

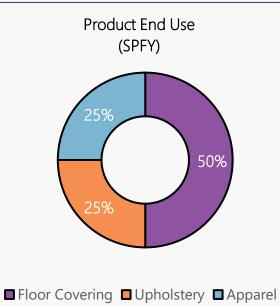
01 Company Overview

Company Overview





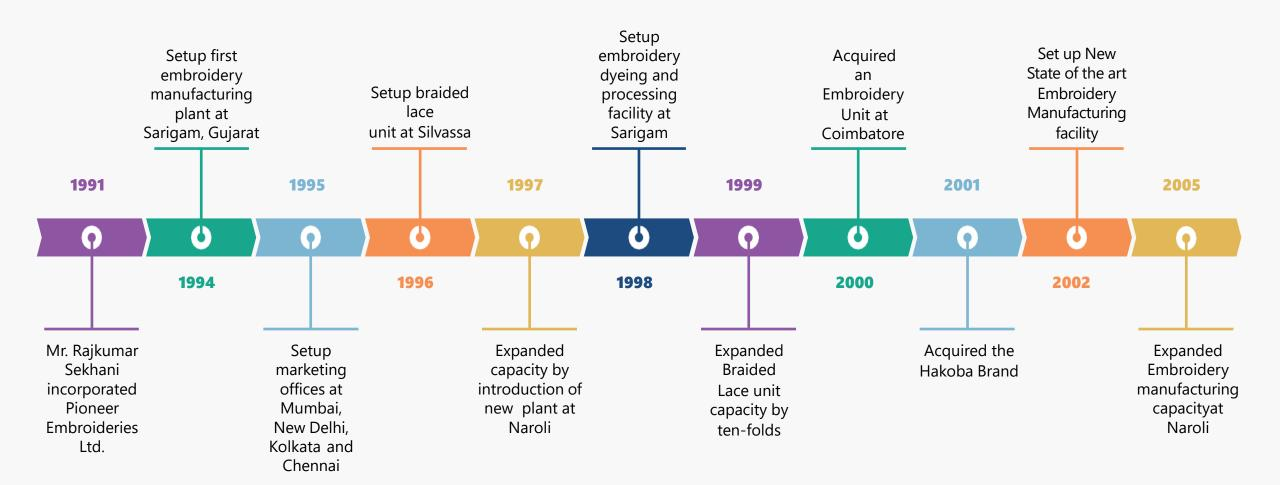




- Established in 1991 by Mr Raj Kumar Sekhani, Pioneer Embroideries Limited is one of India's notable manufacturer and exporter of valueadded Specialty Polyester Filament Yarn (SPFY) and Embroidery & Laces. It has a state-of-the-art manufacturing facility for SPFY at Himanchal Pradesh and three Embroidery & Laces manufacturing facilities at Gujarat, Dadra & Nagar Haveli and Tamil Nadu.
- The Company exports its products across North America, Latin America, Europe, Middle East and Africa
- The Company owns two strong brands, "SILKOLITE" in the SPFY segment and "HAKOBA", a heritage brand, in Retail segment for Embroidered Fabrics, Garments, Salwar Kameez Dupatta (SKDs) & Sarees.
- Pioneer Embroideries has a SPFY capacity of 18,000 MTPA, with current utilizations at optimum levels.
- Collection of around 3,00,000 Embroidery and Laces designs in it's library, with focus on creating new designs on continuous basis
- Along with the expertise in designing and manufacturing process, the company also has a well-established marketing and distribution network in both the SPFY and Embroidery and Laces segment.

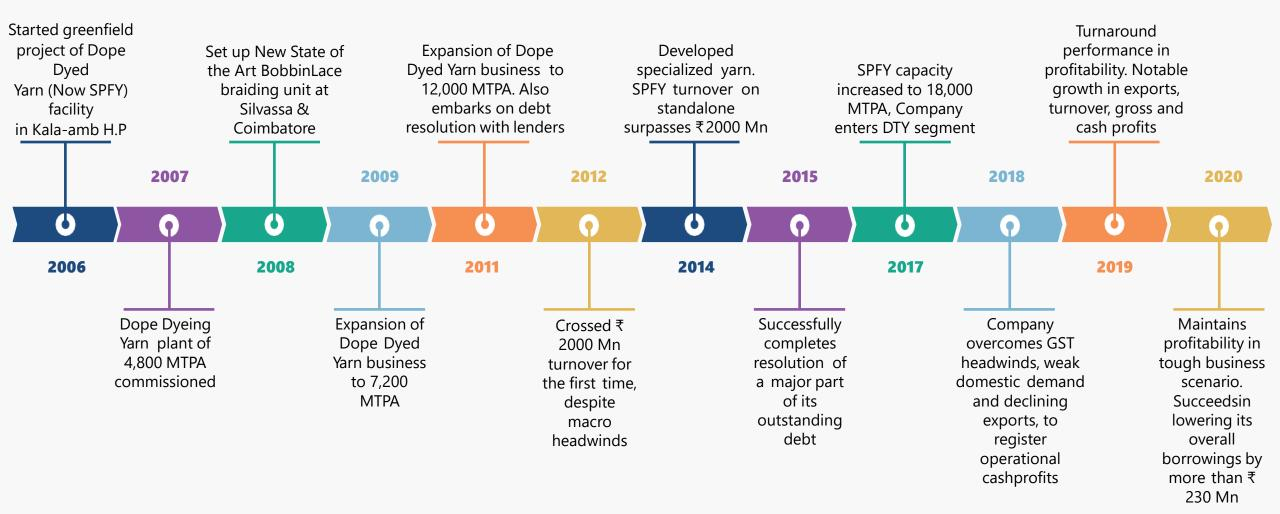
Journey So Far





Journey So Far Cont..





Management Team





Mr. Raj Kumar Sekhani – 62 Chairman

Promoter-Director & Chairman, Mr Sekhani is a first generation entrepreneur with a wide experience in embroidery and textiles.

Having been in the business for over three decades, his business acumen and expertise in manufacturing, trading and marketing of overall garment accessories, has been the back bone of the company's success.



Mr. Mr. Harsh Vardhan Bassi – 47 Managing Director

Having started his business career at a young age, Harsh effectively combines his entrepreneurial skills with the experience garnered in various business verticals in textiles.

His key strengths of business development and international marketing has helped the company successfully interact with reputed global players.

Professional Management Team

Mr. K.R.P. Gangadharan (Executive Director)	Mr. Deepak Sipani (CFO)	Mr. Manoj Pillay (Sr VP International Trade – ELD Division)	Mr. DNN Rao (CEO SPFY Division)	Mr. Aarav Sekhani (Vice President Marketing)
Mr. Saurabh Maheshwari (Executive Director)	Mr. Kuntal Pandit (Sr VP Corporate Affairs)	Mr. Sandeep Sharma (President Head Marketing Embroidery)	Mr. B S Kulbhe (Head Marketing SPFY)	Mr. Vishal Sekhani (Vice President Finance & Retail)

Robust Infrastructure















Manufacturing Facilities & Capacity





Kala-Amb, Himachal Pradesh

- State of the art plant makes SPFY, Draw Textured Yarn.
- Latest technology
- Utilization levels more than 95 %
- Capacity: 18,000 MTPA



Sarigam, Gujarat

- Embroidered Laces -Fabric & Guipure, Embroidered material (made on Schiffli machines)
- Braided Laces
 (Bobbin Lace machines)
- Capacity (Emb) : 385 mn stitches
- Capacity (Lace) : 7 mn metres



Coimbatore, Tamil Nadu

- Embroidered fabrics, Allover fabrics and laces (made on Schiffli machines)
- Braided Laces (Bobbin Lace machines)
- These are made on Schiffli machines
- Capacity (Emb) 496 mn stitches
- Capacity (Lace) : 7.14 mn metres
- ✤ GOTS certificated plant

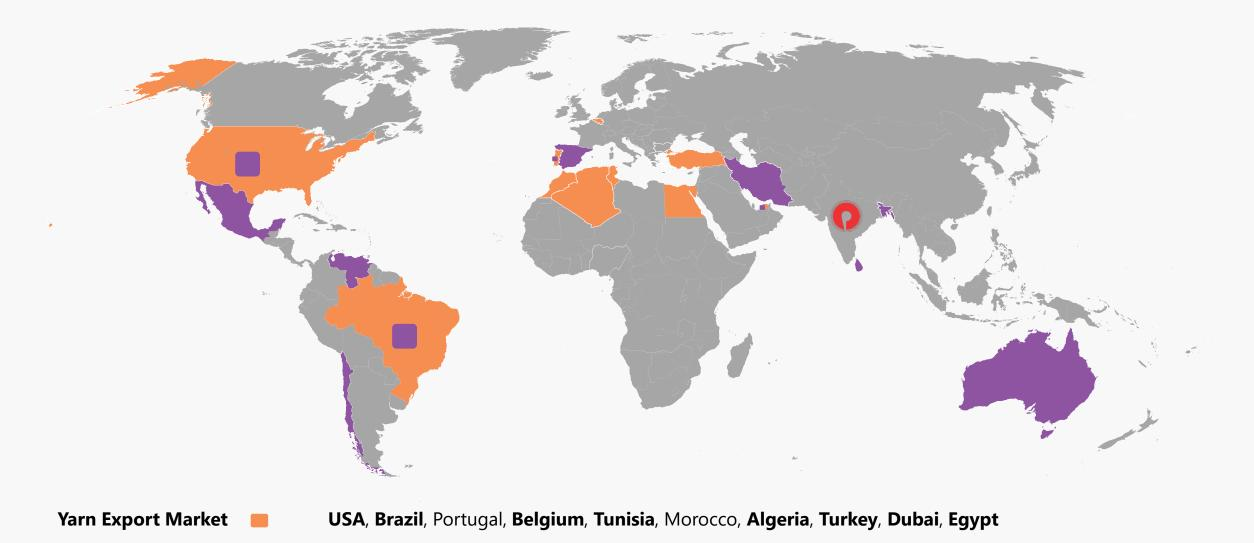


Naroli , Dadra & Nagar Haveli

- Embroidered fabrics, Allover fabrics and laces.
- These are made on Schiffli machines
- Capacity : 830 million stitches
- Base for export orders

Global Sales Market





Embroidery Export Market 🔳 Brazil, Mexico, Dubai, Sri Lanka, Australia, USA, Iran, Spain, Portugal, Chile, Bangladesh, Venezuela

Assurance Of High Quality & Sustainable Future



- The primary focus is on R&D on Inter Fibre replacements, mainly targeting Natural Fibres and replacing Solution Dyed Yarns.
- Every kilogram of yarn consumes 35 litres of precious water to produce solution-dyed yarns. Company's Dope dyed process is totally without water and generates zero effluents, making it a very ECO-FRIENDLY method. So in effect, a saving of 1.9 Million litres of water every day or 4.2 Million barrels per annum is equivalent to almost 260 full-size Olympic swimming pools. PEL's Himanchal Pradesh facility is certified with ISO 14001 (Environmental Management)
- Apart from ISO 9001 and ISO 14001 certifications, PEL's SPFY unit at Himachal Pradesh, and all its major products, are also certified for Oeko Tex standards to certify use of safe chemicals/dyes in the entire manufacturing process of making dyed yarns.
- GOTS is a textile production certification that limits the use of toxic bleaches, dyes and other chemical inputs during the production process of textiles. PEL is having GOTS certified facility at Coimbatore
- Further the company has successfully achieved Global Recycled Standard (GRS) 4.0 label (yarns made from PET bottles to capture sustainability tag) for its entire product range after due inspection and assessment by independent certification agency ONE CERT.
- With an innovative workforce and flexible infrastructure, the target is to have a new commercial product every month, and the focus of R&D is imminent and continuous. This way, it keeps in line with the changing trends and achieves better capacity utilization by taking seasonal changes in its stride.





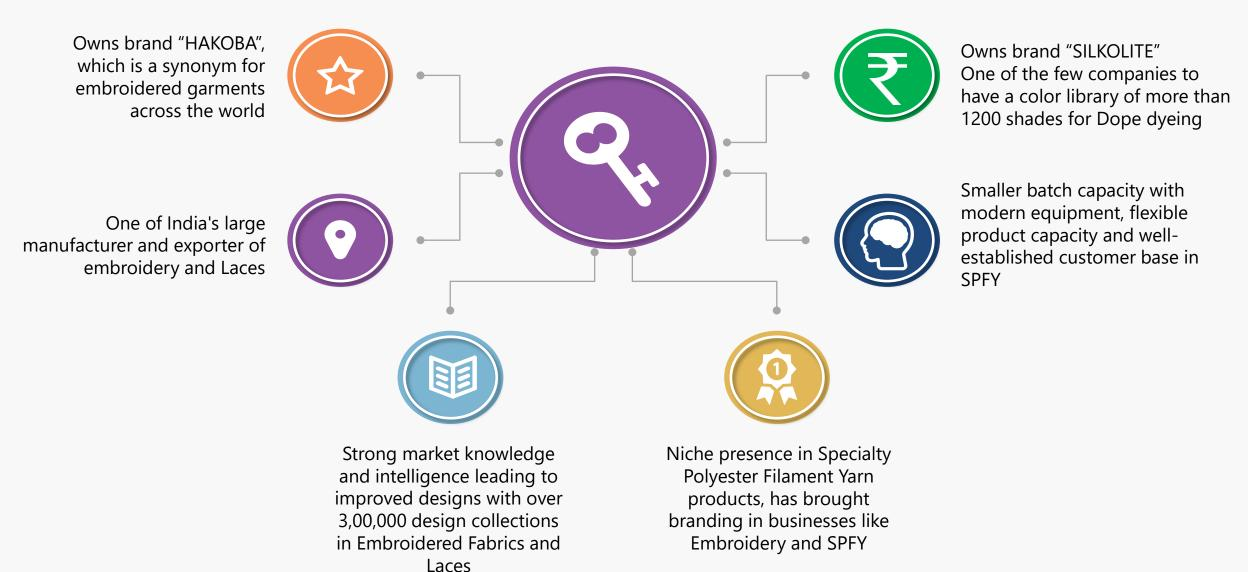






Key Strengths

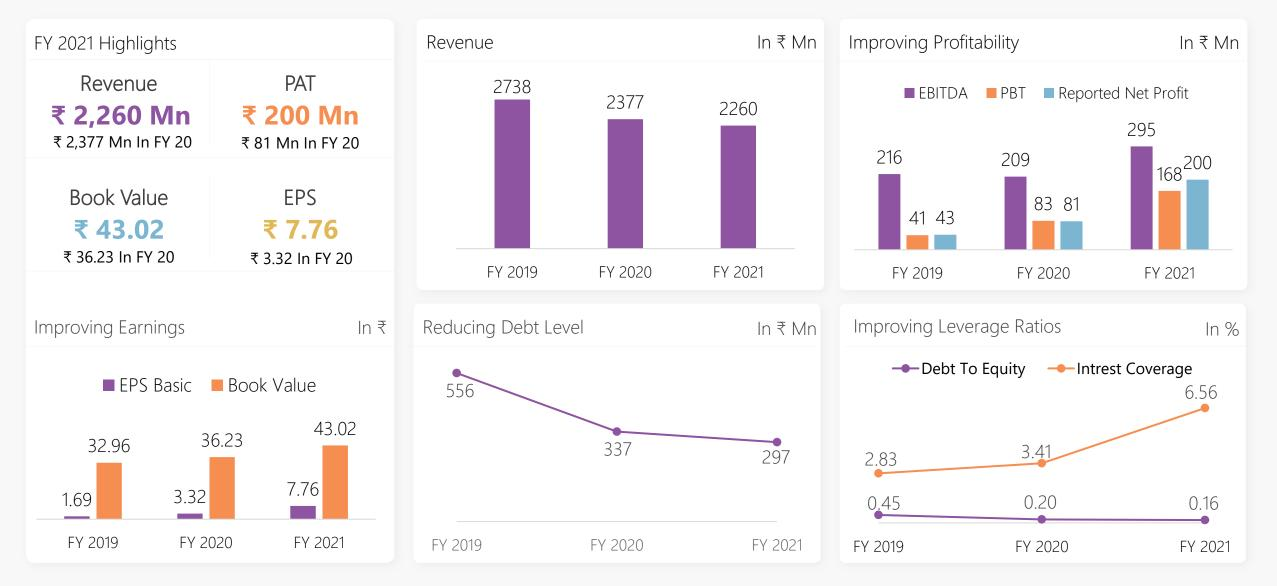




11

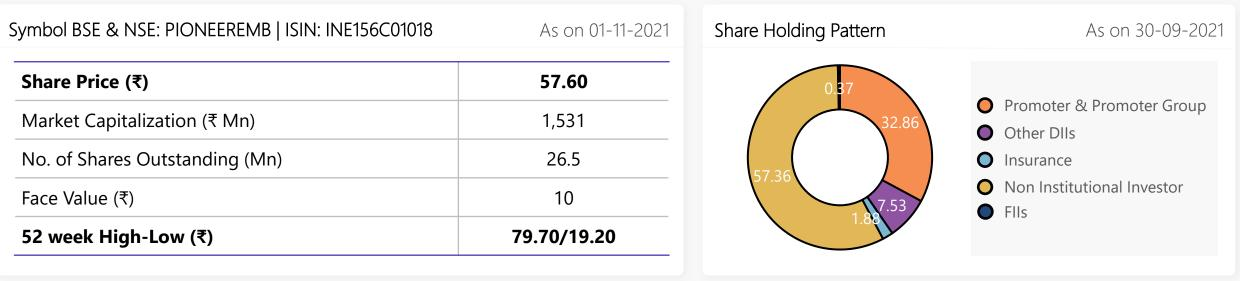
Key Financial Highlights





Stock Data

Source - NSE



Share Performance From 1st January 2019



The pledge of promoter shares is only as security for regular funding facilities with the Company's bankers.



02

Business

Overview

Business Verticals



Retail **Specialty Polyester Filament Yarn** Embroidery Fabrics ✤ Air Texturised Yarns Salwar Kameez Dupatta (SKDs) Carpet Yarns ✤ Sarees Twisted Yarns ✤ Garments Fully Drawn Yarn **PIONEER GROUP** Draw Textured Yarns • Partially Oriented Yarns SILKOLITE hakoba **Embroidery & Laces** Embroidery beyond your imagination Scale to Value.... ✤ Guipure All Over & Laces ✤ Fabric All Over & Laces Braided Laces Fancy Laces

Specialty Polyester Filament Yarn









- PEL setup a Specialty Polyester Filament Yarn (SPFY) manufacturing facility in Kala-amb, Himachal Pradesh in 2007, sensing this niche industry which was in need of supplying a wide range of quality products at user-specific order size.
- PEL's SPFY plant at Kala Amb, Himachal Pradesh, is today one of the most unique (end to end solution) plant in India and probably in the whole of South East Asia.
- PEL is the first company to successfully create a brand "SILKOLITE" in commodity product like yarn, something that more prominent companies failed to achieve.
- In SPFY, the yarn is dyed at the polymer stage and before the extrusion process, the solution of polymer is mixed with pigment and the extruded yarns are coloured with excellent colour fastness.
- The SPFY business has emerged as a profitable venture and a good diversification over the years.
- PEL has managed to garner notable market presence in this vertical with over 1,200 shades and customised order quantities as per customer requirements as low as 500 Kilos which sets PEL apart from the competition.
- The company also have exposure in Technical textiles like Flame Retardants yarns, Recycled yarns, Anti-Microbial yarns, UV Stabilized yarns, Easy Dye-able and other Fancy Yarns which are capable of replacing natural fibres like Cotton, Viscose and Wool.

End Use Of SPFY





SPFY is widely accepted for many applications such as Carpets, Bath Mats, Upholstery Fabrics, Apperals, Curtains, Medical Textile (Anti Microbial), Furnishings, Narrow Fabrics, Knitting, Labels.



2 Carpet Yarns

3 Twisted Yarns

4 Fully Drawn Yarn

5

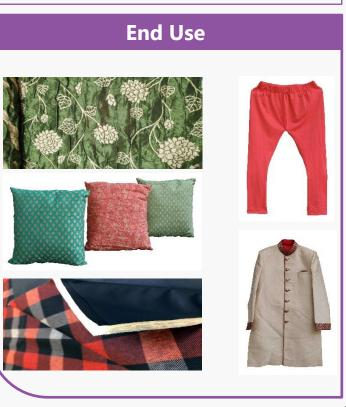
Draw Textured Yarns

Portfolio Of SPFY



- Denier range 50 2500 denier
- Available in solid and mélange colours
- Offers flexibility of developing customer specific shades also
- Used for Weaving, Circular & Flat Knitting
- Highly suitable for upholstery fabrics and carpet applications







Carpet Yarns

2

3 Twisted Yarns

4 Fully Drawn Yarn

5 Draw Textured Yarns


6 Partially Oriented Yarns

Portfolio Of SPFY



- Selected range of colours specifically suitable for the hand tufted or machine woven carpets
- Shade bank of more than 220 options and denier range of 600 12,000 Deniers







Carpet Yarns

2

5

Twisted Yarns

4 Fully Drawn Yarn

Draw Textured Yarns

6 Partially Oriented Yarns

Portfolio Of SPFY



- Denier range 75 600
- Twist range 80 650 TPM
- Autoclave temperature setting for fixation of shrinkage
- Applications : Label weaving, salvage applications, sewing threads, embroidery threads and carpet yarns



End Use





2 Carpet Yarns

3 Twisted Yarns

4 Fully Drawn Yarn

5

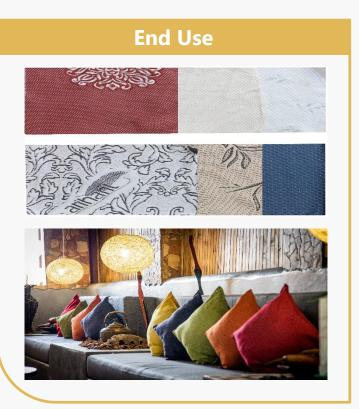
Draw Textured Yarns

Portfolio Of SPFY



- Fully Drawn Yarn is mainly used as weft or weaves in making fabrics.
- Fully Drawn Yarn can be knitted or woven with any other filament yarn to get fabric of different varieties.
- Denier range 50 to 800







2 Carpet Yarns

1

5

3 Twisted Yarns

4 Fully Drawn Yarn


Draw Textured Yarns

Portfolio Of SPFY



- Denier range 150 Denier to 600 Denier.
- ✤ Filament 48 to 576.
- Intermingled : NIM, SIM, LIM, HIM.
- ✤ Available in Solid Colors and Melange Colors.
- Wide range of shades to choose from our own range developed in house.







2 Carpet Yarns

3 Twisted Yarns

4 Fully Drawn Yarn

5


Draw Textured Yarns

6 Partially Oriented Yarns

Portfolio Of SPFY



- Denier Range: 120 denier to 480 denier.
- Filament Range: 36 to 576 both circular and Trilobal.
- Special cross sections for applications like superior moisture, brightness, management and fancy effects.



End Use



Embroidery & Laces





- Presently the company has multiple embroidery and lace manufacturing facilities across the country along with marketing presence at all the major markets including **Delhi NCR**, **Tirupur**, **Chennai**, **Mumbai**, **Kolkata**.
- PEL is one of the very few Inditex (Zara retail) approved embroidery manufacturing facilities in India.
- In pursuance of it's sustainability objectives PEL enjoys GOTS certification for, its Coimbatore manufacturing facilities and has initiated the process to obtain the same for all its other facilities.
- PEL's embroidery products enjoy premium in the market place because of better quality, designing, and capacity.
- The company have a highly talented & skilled design development team, which constantly works towards creating new designs to fulfil the ever evolving expectations in sync with global fashion trends.
- PEL's **Design Library** consisting of over **3,00,000** thousand plus embroidery designs are rooted and inspired by the Indian culture.

Embroidery And Laces Product Description



Embroidery

- The range includes Embroidered Allover Fabrics, Guipure or Chemical allovers, Torchon or Chrochet allovers
- Breath-taking designs with Premium quality makes our products well received among the Patrons
- Extensively used in ladies and children's garments and lingerie to enhance the value of the product in domestic and international markets.

 Bobbin /Torchon/Crochet laces are Geometric designs braided predominantly with cotton yarn to give eye catching patterns.

Lace

- Embroidered lace and Guipure laces are made with different yarn and fabric combination to give intricate embroidery as the finished product.
- Other laces manufactured by Pioneer includes Flat bed laces ,lurex laces and fringe, Motifs.
- Presently Pioneer is the largest manufacturer of laces in the world with a capacity of 14 million meters.

Selected Embroidery And Laces Designs





Hakoba Retail





- *** "HAKOBA"**, a heritage brand since 1961, which expresses the romanticism of the union of the needle and thread through its intricate creations of a wide range of luxury textile products.
- Hakoba, a word that conjures up imagination of apparel ecstasy, has become synonymous with high fashion fabrics and garments with tremendous value to design & creativity
- As part of strengthening its sustainability objectives, Hakoba brand now offers organic textile products manufactured by PEL which holds GOTS certification certifying conformance to organic production materials and methodologies.
- PEL has revamped and relaunched its website <u>hakoba.in</u> with a wide range of premium textile products including organic variety and designs that expand its demographic presence beyond its traditional markets.
- Hakoba has presence on marketplaces like Amazon, etc
- Hakoba retail has expanded its reach by adding private labels under the Hakoba umbrella to add fashion and home furnishing allied products in its inventory.


Products Depiction





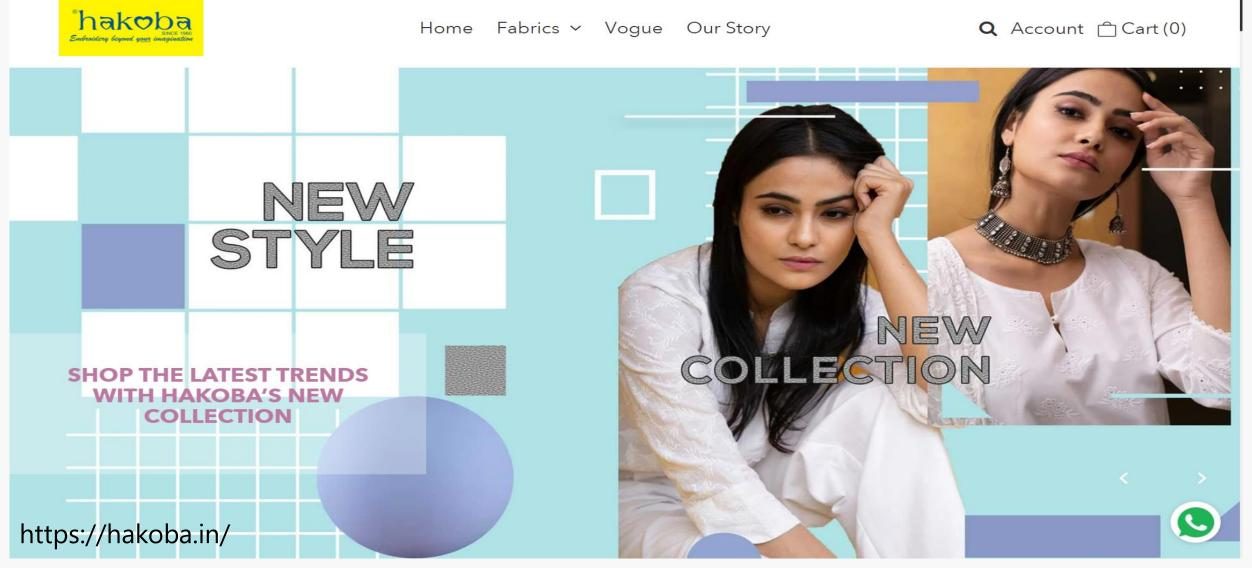
Model Retail Store Format





Hakoba Retail Ecommerce Portal



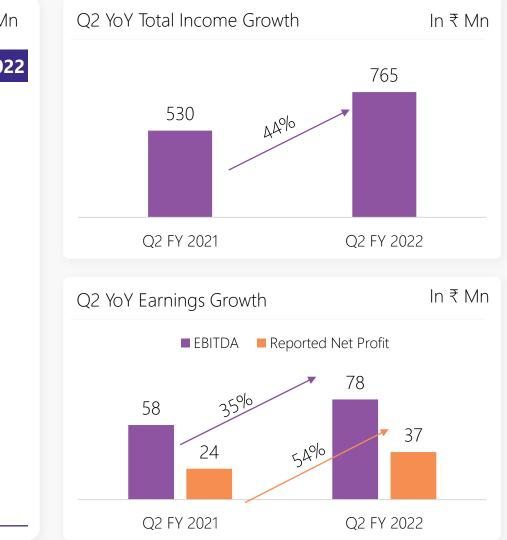


03

Financial Overview

Last 5 Quarters Performance Standalone





In ₹ Mn

Particular	Q2 FY 2021	Q3 FY 2021	Q4 FY 2021	Q1 FY 2022	2 Q2 FY 2022
Revenues	527	692	794	659	763
Other Income	2	3	12	4	2
Total Income	530	695	806	663	765
Raw Material Costs	258	328	445	364	405
Employee Costs	75	82	84	78	91
Other Expenses	138	175	165	152	191
Total Expenditure	472	584	694	594	687
EBITDA	58	111	112	69	78
EBITDAM(%)	10.87	15.95	13.90	10.4	10.2
Finance Costs	12	11	10	7	6
Depreciation	21	20	21	20	20
PBT	24	80	80	42	52
Tax	0	0	-29	11	14
Reported Net Profit	24	80	114	31	37

Balance Sheet Standalone



			In ₹ Mn
Equities & Liabilities	FY 2019	FY 2020	FY 2021
Equity	250	250	266
Reserves	573	654	878
Net Worth	822	904	1,144
Non-current Liabilities			
Long-term Borrowing	201	108	97
Deferred Tax Liabilities	0	0	0
Other Long Terms Liabilities	0	7	4
Long-term Provision	40	46	47
Total Non Current Liabilities	241	161	148
Current Liabilities			
Short-term Borrowings	185	158	116
Trade Payables	302	218	211
Other Current Financial Liabilities	258	155	159
Other Current Liabilities	29	20	13
Short-term Provision	1	2	1
Total Current Liabilities	775	552	500
Total Liabilities	1,838	1,617	1,792

			In ₹ Mn
Assets	FY 2019	FY 2020	FY 2021
Non Current Assets			
Fixed Assets	952	854	800
Non-current Investments	93	93	93
Other Non Current Financial Assets	20	20	20
Deferred Tax Asset	0	0	27
Other Non Current Assets	2	15	72
Total Non Current Assets	1,067	982	1,012
Current Assets			
Inventories	303	341	398
Trade Receivables	275	158	199
Cash & Bank Balance	6	14	62
Other Current Financial Assets	118	78	62
Current Tax Assets (Net)	12	12	10
Other Current Assets	59	32	49
Total Current Assets	771	635	780
Total Assets	1,838	1,617	1,792

Profit & Loss Statement Standalone

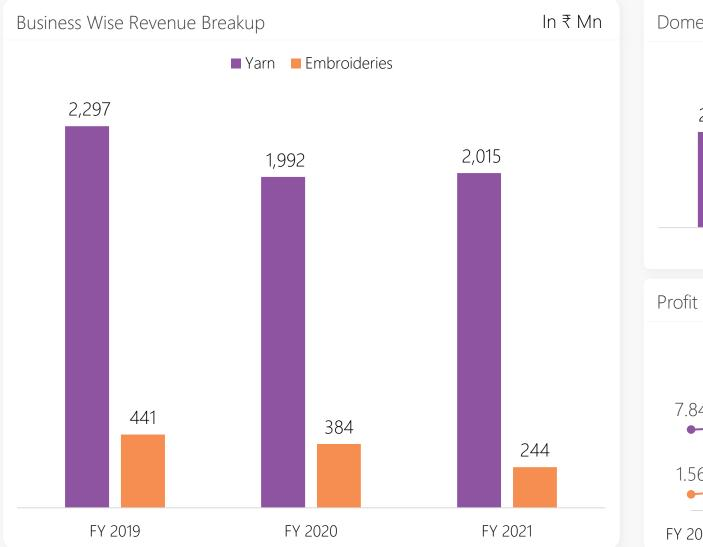


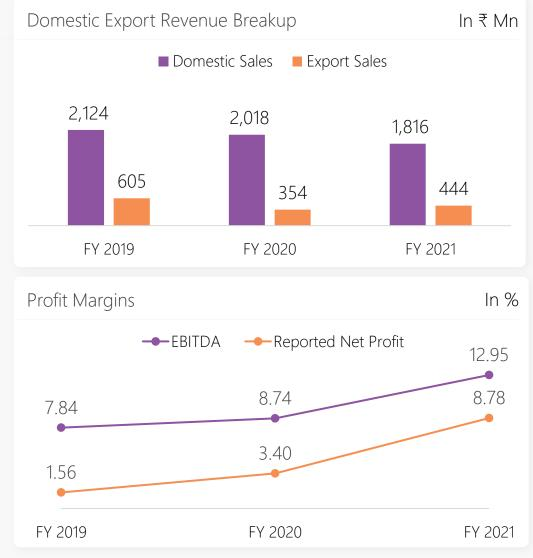
Profit & Loss Statement			In ₹ Mn
Particulars	FY 2019	FY 2020	FY 2021
Net Sales	2,738	2,377	2,260
Other Income	20	18	18
Total Income	2,759	2,395	2,278
Raw Material Costs	1,618	1,331	1143
Employee Cost	340	320	294
Other Expenses	584	535	546
Total Expenditure	2,543	2,186	1,983
EBITDA	216	209	295
EBITDA (%)	7.84	8.74	12.95
Depreciation	87	87	82
EBIT	129	122	213
Interest	77	61	45
PBE&EI&T	52	61	168
Exceptional Items - Income/(Loss) (Net)	-11	22	0
PBT	41	83	168
TAX Expense (Including Deferred Tax)	0	0	-29
Reported Net Profit (after Ext Ord + Min. Int)	43	81	200
Net Profit (%)	1.56	3.40	8.78



Revenue & Profit Insights









Industry Growth Drivers – Textile



Most cost competitive Textile manufacture base

Most efficient Spinning sector in the World

Second biggest exporter of textile & apparel

Growing Domestic & Global demand

Challenges of growth in neighboring competing countries driving the Indian textile Industry

India has an edge over other major competitors in Asia in respect of cost of production

Industry Growth Drivers

Indian Textile Industry Overview



- India is the world's second largest producer of textiles and garments.
- Rising per capita income, favourable demographics and a shift in preference to branded products will boost demand.
- The domestic textile and apparel market is estimated at US\$ 106 billion in FY20 and has increased at a CAGR of 10% since FY06.
- Demand is expected to rise at a 12% CAGR to reach US\$ 220 billion by 2025-26.
- Exports of merchandise were US\$ 24.82 billion in October 2020, as compared with US\$ 26.23 billion in October 2019.
- The textile industry has around 45 million of workers employed in textiles sector, including 3.5 million handloom workers all over the country.
- Favorable trade policies and superior quality to drive textile exports.
- India's textile and apparel export stood at US\$ 37.00 billion in FY19 and is expected to increase to US\$ 70.00 billion by FY26 from US\$ 36.00 billion in FY20.
- Cloth production in FY19 stood at 71.05 billion square meters and 67.77 billion square meters in FY20

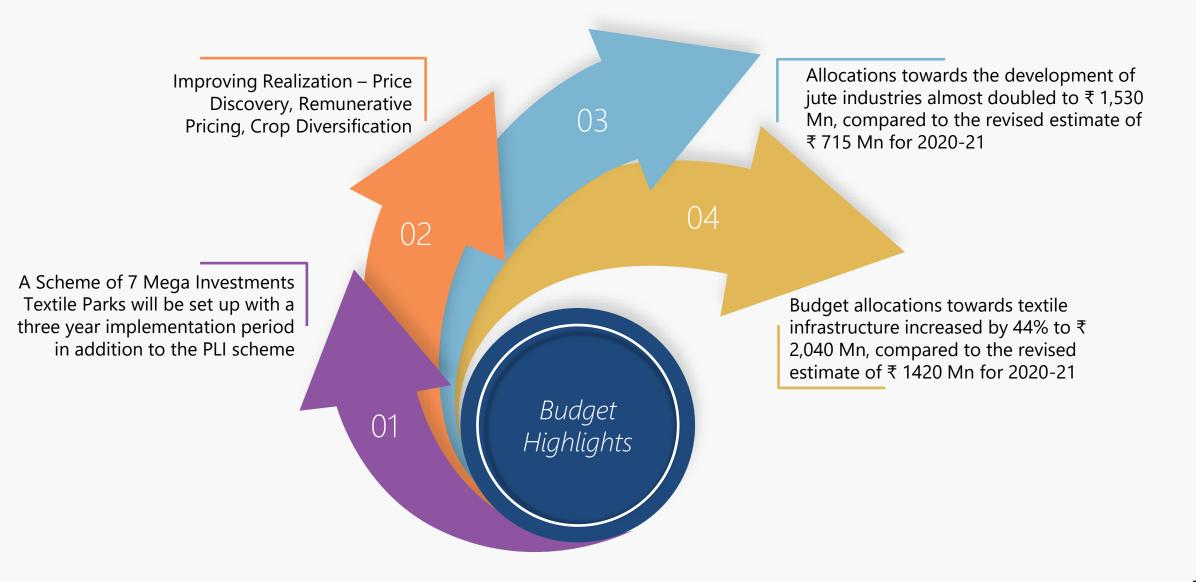
Notes: E - Estimate, F - Forecast, P - Provisional CAGR up to FY21, P - Provisional, * - till November 2019 **Source:** Ministry of Textiles, Make in India, Technopak, Annual Report on Indian textile and Apparel industry- Wazir Advisors

Textile and apparel industry in India (US\$ billion)



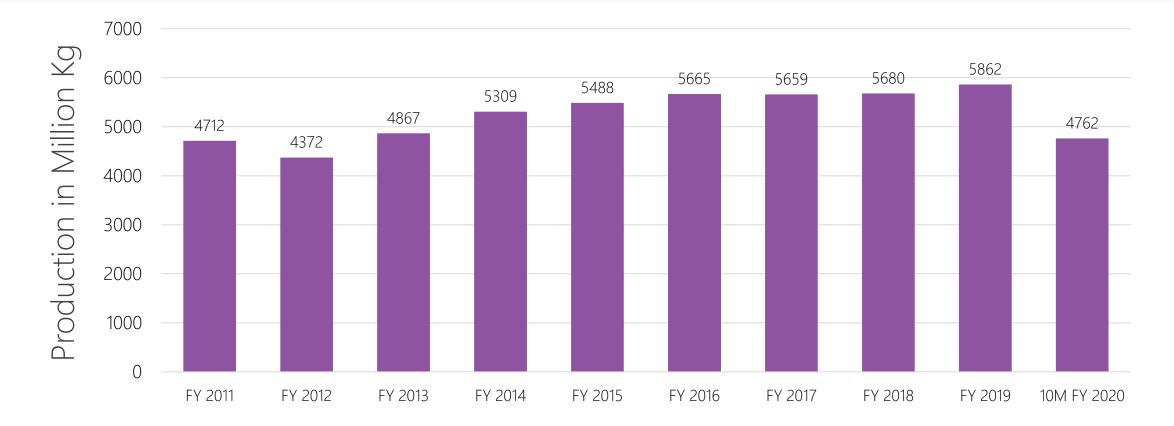
FY22 Union Budget Textile Announcements





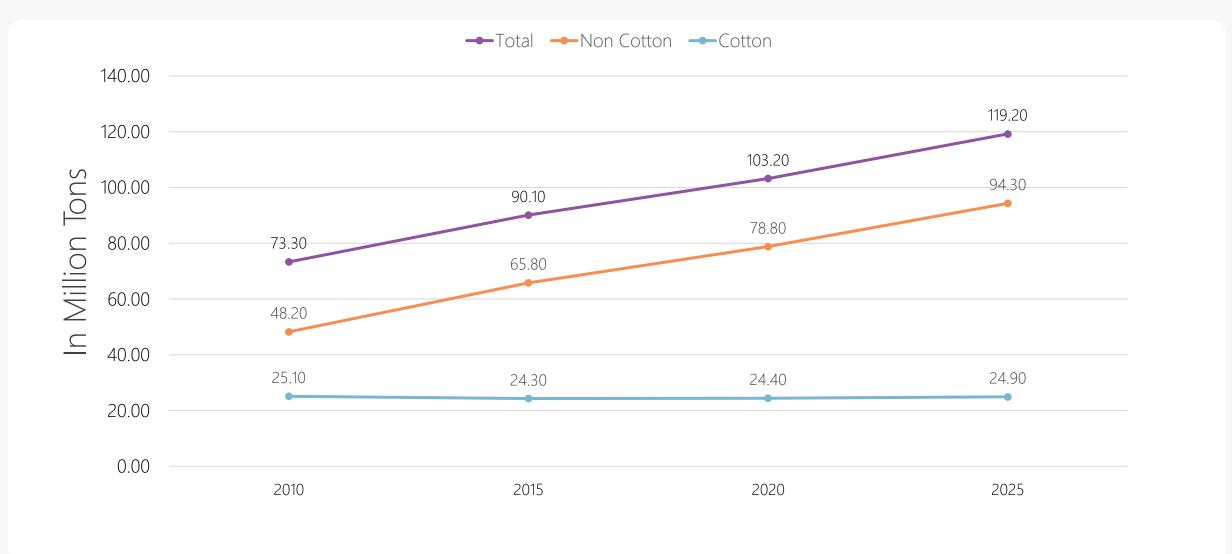
Production Of Total Yarn In India From FY 2011 To 2020





Production of yarn is on continuously rise due to demand from its user industry. In FY19 it touch over 5 billion Kg while till January 2020, it was as high as 4.7 billion kgs.


Global End-use Demand For Textile Fibres 2010-25





Government Initiatives





- Government has created PLI scheme for textile industry to create global champions in MMF apparel and Technical Textiles by providing incentive from 3 per cent to 15 per cent on stipulated incremental turnover for five years
- Defense Research and Development Organisation is helping the Indian textile industry to produce yarns and eliminate dependence on import of Chinese and other foreign clothing for military uniforms.
- In October 2020, the Cabinet Committee on Economic Affairs approved mandatory packaging of 100% food grains and 20% sugar in jute bags. Under the Jute Packaging Materials (Compulsory Use in Packing Commodities) Act, 1987, the government is required to consider and provide for the compulsory use of jute packaging materials for supply.
- Government launched production linked incentive scheme to provide incentives for manufacture and export of specific textile products made of man-made fibre.
- On September 2, 2020, the Union Cabinet approved signing an MOU between textile committee, India and M/s Nissenken Quality Evaluation Centre, Japan, for improving quality and testing Indian textiles and clothing for the Japanese market.
- The Directorate General of Foreign Trade has revised rates for incentives under the Merchandise Exports from India Scheme (MEIS) for two subsectors of Textiles Industry - readymade garments and made-ups - from 2% to 4%.
- ◆ The Government of India has taken several measures including Amended Technology Up-gradation Fund Scheme (A-TUFS), enable investment worth ₹ 950 Bn (US\$ 14.17 Bn) by 2022.

Embroidery Industry Overview



- It is difficult to find the origin of embroidery in India, the origin of cross-stitch (a popular embroidery practice) can be identified as long ago as in the 7th century.
- There are different embroideries popular in different parts of India. Kantha, Kathi, Phulkari, Chikankari, Aribharat, Laces, Crochet Lace, Guipure (Chemical Lace) are some of popular embroideries in India.

- Aound 60% of the market is unorganised and catered by small regional players and balance 40% is of organized players.
- Pioneer Embroideries is the leading player in the segment while the other players are Sahiba, Dicitex Decor, Dicitex Furnishing, Alok Industries, MangalCotton, PC Jain & Sons, KG Embroidery Mills

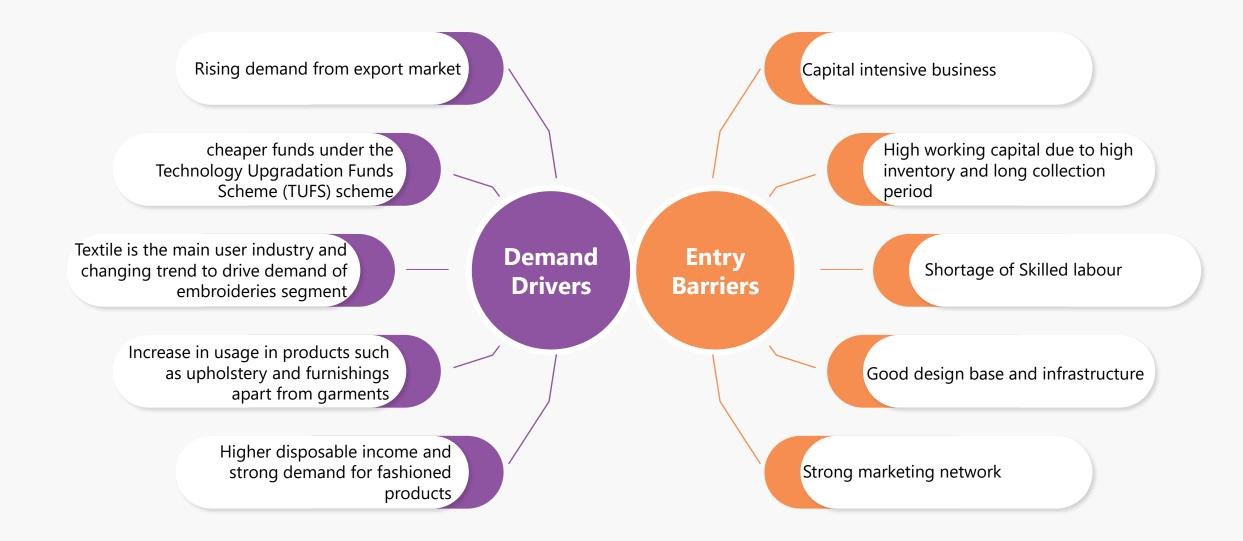


- The product's domestic demand comes from garment exporters like the Texport Group, Morrajee Gokuldas, Sriranga & company, Choudhary garments, Silk Appeal, Buying houses, domestic garment manufacturers etc.
- The share of the unorganized sector is decreasing continuously, with costs differential coming down.

- Garment manufacturers themselves are becoming more organized, and with average size of orders increasing, quality and timely deliveries are becoming crucial.
- The organized sector players are expected to grow at a rate faster than the industry, thus further eating into the present share of the unorganized players.

Demand Drivers & Entry Barriers In Embroidery Industry





Safe Harbor Statement



This presentation and the accompanying slides (the "Presentation"), which have been prepared by Pioneer Embroideries Limited ('PEL/Pioneer,' the "Company") solely for information purposes and do not constitute any offer, recommendation or invitation to purchase or subscribe for any securities, and shall not form the basis or be relied on in connection with any contract or binding commitment what so ever. No offering of securities of the Company will be made except by means of a statutory offering document containing detailed information about the Company.

This Presentation has been prepared by the Company based on information and data which the Company considers reliable, but the Company makes no representation or warranty, express or implied, whatsoever, and no reliance shall be placed on, the truth, accuracy, completeness, fairness and reasonableness of the contents of this Presentation. This Presentation may not be all inclusive and may not contain all of the information that you may consider material. Any liability in respect of the contents of, or any omission from, this Presentation is expressly excluded.

Certain matters discussed in this Presentation may contain statements regarding the Company's market opportunity and business prospects that are individually and collectively forward-looking statements. Such forward-looking statements are not guarantee of future performance and are subject to known and unknown risks, uncertainties and assumptions that are difficult to predict.

These risks and uncertainties include, but are not limited to, the performance of the Indian economy and of the economies of various international markets, the performance of the industry in India and world-wide, competition, the company's ability to successfully implement its strategy, the Company's future levels of growth and expansion, technological implementation, changes and advancements, changes in revenue, income or cash flows, the Company's market preferences and its exposure to market risks, as well as other risks.

The Company's actual results, levels of activity, performance or achievements could differ materially and adversely from results expressed in or implied by this Presentation. The Company assumes no obligation to update any forward-looking information contained in this Presentation. Any forward-looking statements and projections made by third parties included in this Presentation are not adopted by the Company and the Company is not responsible for such third party statements and projections.

Thank You

For Further Details Please Contact



Unit No.101B, 1st Floor, Abishek Premises, Plot No. C5-6, Dalai Industrial Estate, Off. New Link Road, Andheri (West), Mumbai, Maharashtra, 400058 Phone: +91 22 6699 7888, 4223 2323 E-mail: <u>mumbai@pelhakoba.com</u> Web: <u>www.pelhakoba.com</u>

Pioneer Embroideries Limited



Kirin Advisors Pvt. Ltd. 103-A, Bal Ganesh Tower CHS, Dada Patil wadi, Thane West – 400 602, India Phone: +91 22 4100 2455 E-mail: vastupal@kirinadvisors.com Web: www.kirinadvisors.com