



PENNAR INDUSTRIES LIMITED

Q1 FY20 RESULT PRESENTATION

June 2019



Disclaimer



This presentation and the accompanying slides (the "Presentation") have been prepared by Pennar Industries Limited ("Pennar" or the "Company") solely for information purposes and do not constitute an offer to sell or, recommendation or solicitation of an offer to subscribe for or purchase any securities and nothing contained herein shall form the basis of any contract or commitment whatsoever.

The information contained in this Presentation should be considered in the context of the circumstances prevailing at the time and has not been, and will not be, updated to reflect material developments which may occur after the date of the Presentation. The information set out herein may be subject to updating, completion, revision, verification and amendment and such information may change materially. This presentation is based on the economic, regulatory, market and other conditions as in effect on the date hereof. It should be understood that subsequent developments may affect the information contained in this presentation, which neither the Company nor its affiliates, advisors or representatives are under an obligation to update, revise or affirm.

You acknowledge and agree that the Company and/or its affiliated companies and/or their respective employees and/or agents have no responsibility or liability (express or implied) whatsoever and howsoever arising (including, without limitation for any claim, proceedings, action, suits, losses, expenses, damages or costs) which may be brought against or suffered by any person as a result of acting in reliance upon the whole or any part of the contents of this Presentation and neither the Company, its affiliated companies nor their respective employees or agents accepts any liability for any error, omission or misstatement, negligent or otherwise, in this Presentation and any liability in respect of the Presentation or any inaccuracy therein or omission therefrom which might otherwise arise is hereby expressly disclaimed.

Certain statements contained in this Presentation may be statements of the Company's beliefs, plans and expectations about the future and other forward looking statements that are based on management's current expectations or beliefs as well as a number of assumptions about the Company's operations and factors beyond the Company's control or third party sources and involve known and unknown risks and uncertainties that could cause actual results to differ materially from those contemplated by the relevant forward looking statements. Forward looking statements contained in this Presentation regarding past trends or activities should not be taken as a representation that such trends or activities will continue in the future. There is no obligation to update or revise any forward looking statements, whether as a result of new information, future events or otherwise. You should not place undue reliance on forward looking statements, which speak only as of the date of this Presentation.

Discussion Summary

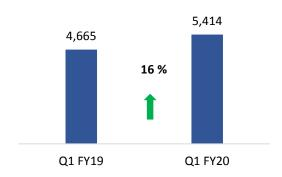
- Results Update
- Company Overview

Q1 FY20: Key Highlights



In Rs Mn









Q1 FY20: Key Business Updates



Engineering Products

- Supply of critical structural railway components (coaches, wagons, other parts) generated gross revenues of Rs 990 Mn in Q1 FY20. There are total 33 existing customers with major customers like Integral Coach Factory, Modern Coach Factory, Texmaco Rail & Engineering Ltd.
- Supply of critical industrial components (Automobile & White Goods sector) generated gross revenues of Rs 368.3 Mn. New orders received from ACE, Modern Age, Endurance, VRV Cryogenic Tanks. Repeat orders from Bailey, Tecumseh USA, Ashok Leyland.
- Supply of precision tubes generated gross revenues of Rs.680 Mn, adding new customers / new geography and getting into Non Auto sector
- Supply of other fabricated products like ESP electrodes, building materials, special grade CRSS, solar MMS etc. generated revenues of Rs 1900 Mn
- Robust momentum in new orders across all product segments from existing as well as new customers

Q1 FY20: Key Business Updates



Engineering Solutions

- Pre-engineered buildings generated gross revenues of Rs 1745 Mn,
- Solar MMS generated gross revenues of Rs 170 Mn in Q1 FY20
- Engineering Services generated Rs 60 Mn, in Q1 FY20
- Robust order book at Rs 5540 Mn as on 31st June 2019
- New customers added FABS India, Wipro, Indian Corporation, Cyient Technologies, Wipro, Bharti Infra Pvt Ltd,

Janamukhi Trading Co, Whitehouse India.

Q1 FY20: Consolidated Profit & Loss Statement



| Particulars (Rs. in Mn) | Q1 FY20 | Q1 FY19 | YoY% | FY19 | FY18 |
|--|---------|---------|--------|--------|--------|
| Revenue From Operations (Net of Taxes) | 5,378 | 4,622 | 16.4% | 21,331 | 17,681 |
| Other Income | 35 | 43 | -17.1% | 267 | 159 |
| Total Income | 5,414 | 4,665 | 16.0% | 21,599 | 17,840 |
| COGS | 3,164 | 2,746 | 15.2% | 13,155 | 10,776 |
| Gross Profit | 2,249 | 1,919 | 17.2% | 8,443 | 7,063 |
| Gross Margin % | 41.5% | 41.1% | 41 bps | 39.1% | 39.6% |
| Employee Expenses | 422 | 385 | 9.5% | 1,529 | 1,228 |
| Other Expenses | 1,276 | 1,078 | 18.4% | 4,915 | 3,618 |
| EBITDA | 552 | 456 | 21.0% | 1,999 | 2,218 |
| EBITDA Margin % | 10.2% | 9.8% | 42 bps | 9.3% | 12.4% |
| Depreciation | 95 | 63 | 49.8% | 279 | 293 |
| Finance Cost | 199 | 159 | 25.4% | 752 | 674 |
| Exceptional Items | - | - | - | 0 | 130 |
| РВТ | 257 | 234 | 10.1% | 968 | 1,381 |
| Taxes | 91 | 90 | 1.7% | 302 | 476 |
| PAT Before MI | 166.1 | 143.9 | 15.4% | 667 | 905 |
| PAT Margin % | 3.09% | 3.11% | 20 bps | 3.1% | 5.1% |

Discussion Summary

- Quarterly Results Update
- Company Overview

Diversified Engineering Company With End-To-End Capabilities



Wide Spectrum of Engineered Products & Customised Turnkey Engineering Solutions Across Diverse Industries

Strong Pedigree & Engineering Excellence 35+ Years of Experience 1,500+ Engineered Products 1,000+ Customers Across Industries 8
Manufacturing
Plants

2,500+ Employee Base

Engineered Products *

Engineering Solutions **

Extensive Product & Service Offerings

- Wide range of customised engineering products catering to diverse sectors
- · Strong designing & manufacturing capabilities

- Leading player in Pre-Engineered Buildings, Solar EPC,
 Designing & Engineering Services with presence in USA
- Water Treatment Solutions (EPC + O&M), Water Treatment Chemicals & Fuel Additives

Exposure to High Growth Sectors

Automobiles

Construction & Infrastructure

General Engineering

White Goods

Railways

Solar

Prominent
Clientele From
Diverse Sectors















LARSEN & TOUBRO

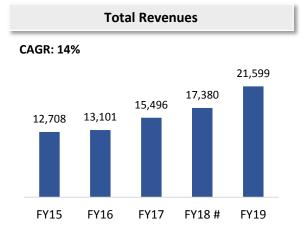


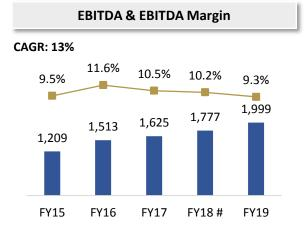
Strong Track Record: Consistent Growth & Improving Profitability

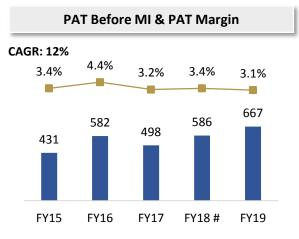


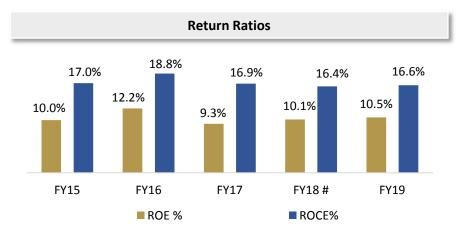


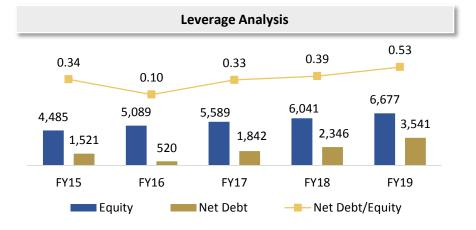












Robust Manufacturing Facilities & Pan India Sales Network





| Location | Products |
|-------------------------------|--|
| Patancheru, Andhra Pradesh | Press Components, Profiles, ESP / Building Products, Sheet Piles / Solar, Railway Components, CRSS, Fabrication |
| Chennai, Tamil Nadu | Coaches, Auto Profiles, Components / Hydraulics, Building Products |
| Isnapur, Andhra Pradesh | CRSS, ERW / CDW Tubes, Profiles, Solar |
| Velchal, Telangana | Strip Galvanizing, Hot Dip Galvanizing |
| Tarapur, Maharashtra | Solar, Building Products, Auto Profiles, ESP |
| Sadashivpet, Telangana | Pre-Engineered Building Systems |
| Mallapur, Hyderabad | Fuel Additives, Water Treatment Chemicals & Solutions |

Experienced Leadership & Management Team





Nrupender Rao Executive Chairman



Aditya N. Rao Vice Chairman & Managing Director



P. V. Rao Joint Managing Director



K. ChakravarthyBusiness head,
Enviro



Dayasagar Rao Operations



Y Narasimha Rao Business Head, Steel Products



M. Bhoopal Reddy
Business Head,
Tubes



Shiva Kumar K Business Head, Industrial Components

Board of Directors – Strong Corporate Governance



13



Nrupender Rao Executive Chairman



Aditya N. Rao Vice Chairman, **Managing Director**



P. V. Rao Joint Managing Director



K Lavanya Kumar **Executive Director**

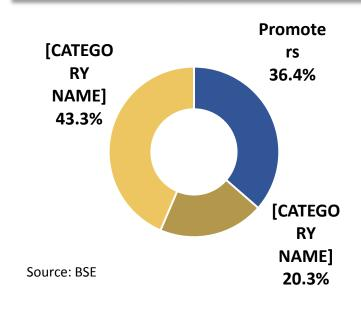
| | Name | Designation | Description |
|----|--------------------------|------------------------------------|---|
| | Eric James Brown | Non-Executive Director | President and CEO of Pennar Global, Inc. 30+ years of experience |
| V. | Vishal Sood | Non-Executive Director | Managing Director at SAIF partners Earlier worked with Kotak, SSKI and SBI Capital Markets |
| | Chandrasekhar Sripada | Non-Executive Independent Director | 40+ years corporate career in HRM across Public, Private and Multi-National Companies MBA, MA & PhD |
| | C Parthasarathy | Non-Executive Independent Director | One of the founders of Karvy Group and responsible for building Karvy as one of India's truly integrated financial services organizations He has been actively associated with various professional bodies in senior capacities over the last decade |
| | B Kamalaker Rao | Non-Executive Independent Director | Serving as Director on Boards of several Government and Public Sector Undertakings Distinguished member of the AP Legislative Council and a Senior Spokesperson for his political party |
| | Manish Sabharwal | Non-Executive Independent Director | Member of the Prime Ministers Council on Skill Development and has served on the Planning Commission steering committee on labour and employment for the Eleventh five year plan (2007-12) He is a member of the CII core group on labour reforms |
| | Varun Chawla | Non-Executive Independent Director | 9+ years of Investment Banking experience He was one of the founders of myguesthouse.com, acquired by Make My Trip. |
| | Bharati Jacob | Non-Executive Independent Director | Extensive experience in venture investing, marketing and financial services. Masters degrees from The Wharton School of University Pennsylvania and XLRI Jamshedpur |

Independent Directors

Shareholding Structure



Shareholding Pattern – June 2019



Key Shareholders – June 2019

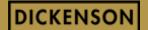
| Saif India IV FI Holdings Limited | 10.09% |
|---------------------------------------|--------|
| Franklin India Smaller Companies Fund | 7.22% |
| Ashmore India Opportunities Fund | 1.35% |



Thanking You



Sunil Kuram
Vice President
Email ID: sunil.kuram@pennarindia.com



Manasi Bodas / Mehul Mehta

IR Consultant

Contact No: 9819289131 / 9820280325

Email ID: manasi.bodas@dickensonworld.com mehul.mehta@dickensonworld.com