


SAKSOFT LIMITED



info@saksoft.com | www.saksoft.com



Safe Harbor



This presentation and the accompanying slides (the "Presentation"), which have been prepared by **Saksoft Limited** (the "Company"), have been prepared solely for information purposes and do not constitute any offer, recommendation or invitation to purchase or subscribe for any securities, and shall not form the basis or be relied on in connection with any contract or binding commitment what so ever. No offering of securities of the Company will be made except by means of a statutory offering document containing detailed information about the Company.

This Presentation has been prepared by the Company based on information and data which the Company considers reliable, but the Company makes no representation or warranty, express or implied, whatsoever, and no reliance shall be placed on, the truth, accuracy, completeness, fairness and reasonableness of the contents of this Presentation. This Presentation may not be all inclusive and may not contain all of the information that you may consider material. Any liability in respect of the contents of, or any omission from, this Presentation is expressly excluded

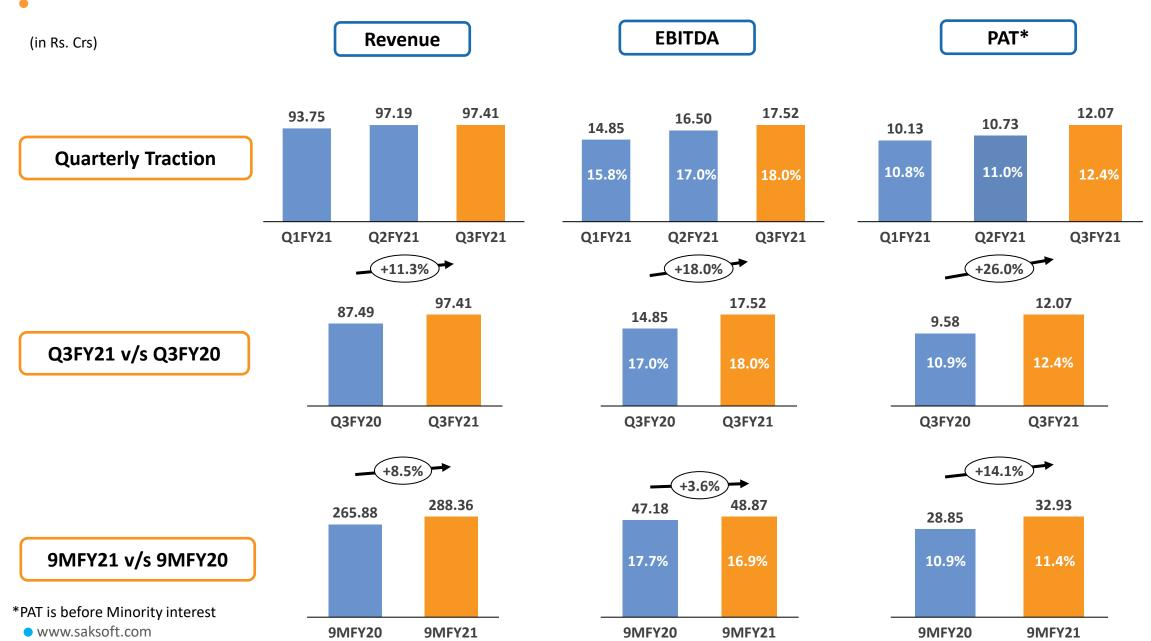
Certain matters discussed in this Presentation may contain statements regarding the Company's market opportunity and business prospects that are individually and collectively forward-looking statements. Such forward-looking statements are not guarantees of future performance and are subject to known and unknown risks, uncertainties and assumptions that are difficult to predict. These risks and uncertainties include, but are not limited to, the performance of the Indian economy and of the economies of various international markets, the performance of the industry in India and world-wide, competition, the company's ability to successfully implement its strategy, the Company's future levels of growth and expansion, technological implementation, changes and advancements, changes in revenue, income or cash flows, the Company's market preferences and its exposure to market risks, as well as other risks. The Company's actual results, levels of activity, performance or achievements could differ materially and adversely from results expressed in or implied by this Presentation. The Company assumes no obligation to update any forward-looking information contained in this Presentation. Any forward-looking statements and projections made by third parties included in this Presentation are not adopted by the Company and the Company is not responsible for such third party statements and projections.



Q3 & 9MFY21 Financial Highlights

Continued Growth Momentum





4

Highlights for Q3 & 9MFY21



Revenue

- ✓ Q3FY21 Revenue at Rs. 97.41 Crs v/s Rs. 87.49 Crs in Q3FY20, a growth of 11.3% on YoY basis and 0.2% on QoQ basis
- ✓ 9MFY21 Revenue at Rs. 288.36 Crs v/s Rs. 265.88 Crs in 9MFY20, a growth of 8.5%
- ✓ During 9MFY21, the company added 2 customers in USD 0.5m to USD 1m segment

EBITDA

- ✓ Q3FY21 EBITDA at Rs. 17.52 Crs v/s Rs. 14.85 Crs in Q3FY20, growth of 18% on YoY basis and 6.2% on QoQ basis
- ✓ Q3FY21 EBIDTA margins at 18.0% v/s 17.0% in Q3FY20 and 17.0% in Q2FY21.
- ✓ 9MFY21 EBITDA at Rs. 48.87 Crs v/s Rs. 47.18 Crs in 9MFY20
- ✓ The Company has been able to improve the margins on the back of strengthening of niche capabilities in selected industry verticals

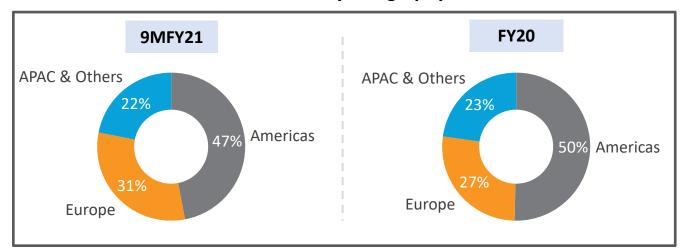
PAT (Before Minority Interest)

- ✓ Q3FY21 PAT (before minority) at Rs. 12.07 Crs v/s Rs. 9.58 Crs in Q3FY20, a growth of 26% on YoY basis and 12.5% on QoQ basis
- ✓ 9MFY21 PAT (before minority) at Rs. 32.93 Crs v/s Rs. 28.85 Crs in 9MFY20, a growth of 14.1%
- ✓ Decrease in finance cost led to further improvement in net profitability

Operating & Customer Metrics

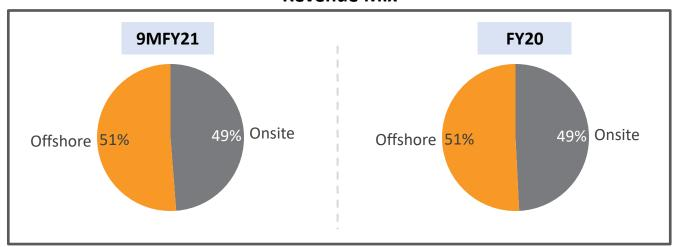


Revenue by Geography



CUSTOMER METRICS	9MFY21	FY20			
(a) No of clients/customers per Million Dollar**					
Revenue more than 1 Million Dollar	6	6			
Revenue more than 0.5 Million Dollar	9	7			
(b) Client's Contribution to Revenue					
Revenue from Top 5	48%	47%			
Revenue from Top 10	57%	55%			
Revenue from Top 20	67%	64%			

Revenue Mix

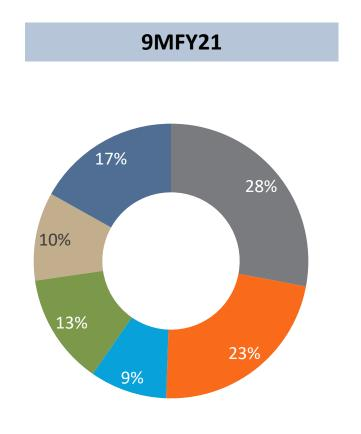


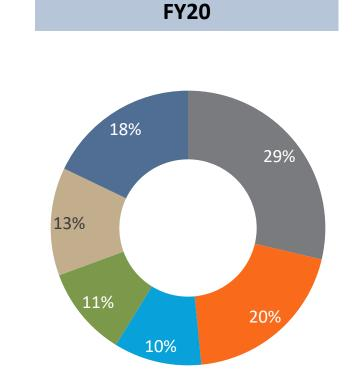
HEADCOUNT METRICS	9MFY21	FY20			
(a) Headcount & Utilization					
Total Employee Count	1,217	1,258			
Technical	1,078	1,121			
Support	139	137			
(b) Utilization-IT Services					
Excluding trainees	82%	83%			

^{**} The numbers are based on the Annualized figures

Revenue By Verticals









Q3 & 9MFY21 Income Statement



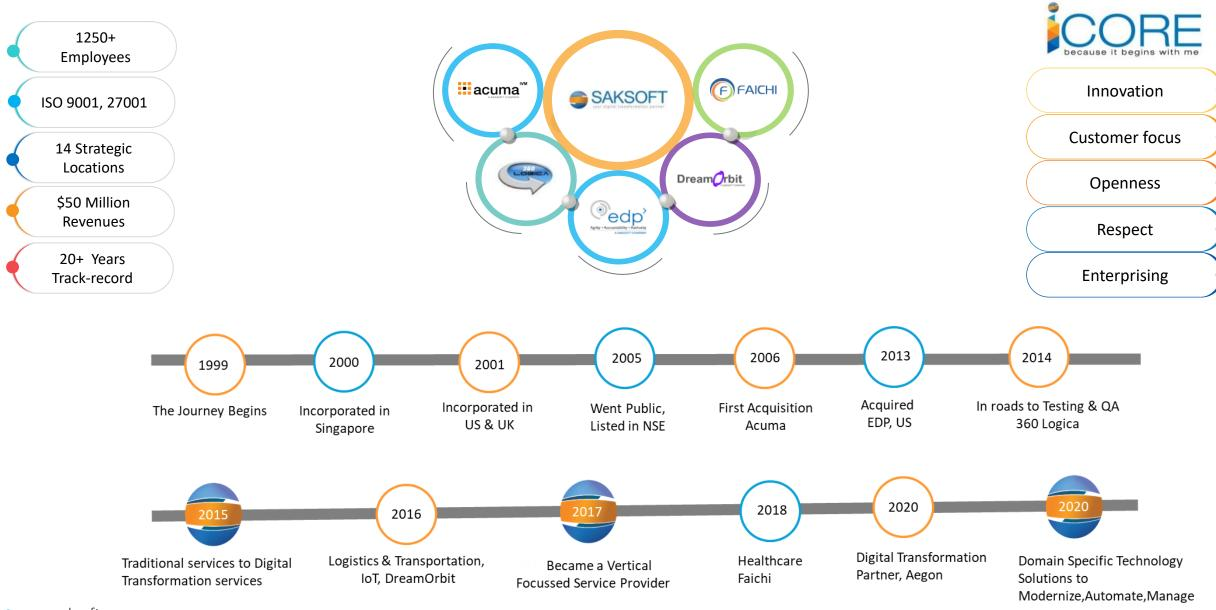
Particulars (in Rs. Crs)	Q3FY21	Q3FY20	Y-o-Y (%)	Q2FY21	Q-o-Q (%)	9MFY21	9MFY20	Y-o-Y (%)
Total Revenue	97.41	87.49	11.3%	97.19	0.2%	288.36	265.88	8.5%
Employee Expenses	45.67	45.07		46.26		137.13	135.26	
Support/ Third Party charges	27.86	20.54		27.68		84.08	63.82	
Other Expenses	6.36	7.03		6.75		18.28	19.62	
EBITDA	17.52	14.85	18.0%	16.50	6.2%	48.87	47.18	3.6%
EBITDA(%)	18.0%	17.0%	101 bps	17.0%	101 bps	16.9%	17.7%	(80) bps
Other Income	0.26	0.66		0.14		1.42	1.78	
Depreciation	1.62	1.81		1.73		5.08	5.49	
EBIT	16.16	13.70	18.0%	14.91	8.4%	45.21	43.47	4.0%
EBIT(%)	16.6%	15.7%	93 bps	15.3%	125 bps	15.7%	16.3%	(67) bps
Finance Cost	0.78	1.23		0.89		2.66	3.95	
Profit Before Tax	15.38	12.47	23.3%	14.02	9.7%	42.55	39.52	7.7%
Tax	3.31	2.89		3.29		9.62	10.67	
Profit After Tax*	12.07	9.58	26.0%	10.73	12.5%	32.93	28.85	14.1%
Profit After Tax*(%)	12.4%	10.9%	144 bps	11.0%	135 bps	11.4%	10.9%	57 bps
EPS	12.13	9.60		10.79		33.11	28.78	



About Saksoft

Saksoft Group





What do we offer?





Powered by Digital Intelligence Framework



Agile / Waterfall / Hybrid Delivery Models



Value Innovation Programs



Center of Excellence

Application Services

Application Development | AI & Automation (RPA) | Mobile Application Development | Internet of Things (IoT)

Information Management Services

Enterprise Data Strategy | BI & Analytics | Big Data
Data Science & Predictive Modeling

Testing Services

IoT | Performance | Functional | SOA Independent Testing | Testing CoE

Managed Infrastructure Services

Managed Services | Cloud Enablement & Management | IT Helpdesk | Network & Security

Cost & Operations Efficiency



Value Chain Optimization



Faster Time to Market



Training & Support



Digital Transformation Partner for FinTech, Retail, Transport & Logistics and Telecom industries, healthcare as well as, Government & Public Sector Organizations

Our Focus Verticals



			Our Ma	ajor SIX Vert	tical Focus			
	Fintech	Transportation & Logistics) He	althcare	Public Sec	ctor Retail e	eCommerce	Telecom
SAKSOFT Dream hit	 Mobile Cash Disbursement Solution API Integration Mobile/Web Development Big data analytics Credit Scoring, Fraud prevention & Risk Assessment, Anticipate / handle disruptions etc. 	 Freight Managemen Software Warehouse Management Supply Chain Management 	 Imagi Integ moni wears HL7/I provi 	integration ing analytics rated health toring via	 Smart cities - I learning & fact recognition frou data feeds Predictive Ana BI to provide & healthcare, decrime rates, and improve citize People identities management 	(Micro om IoT Custor Tracking ecrease and en's life (Micro Custor Tracking Pecrease Tracking Pecrease Tracking Trackin	o Influencer) d mer 360 • A mer Journey ng merce Portal	harePoint levelopment advanced analytics to educe customer hurn Oracle Support Testing CoE
Digital Transformation Services	Analytics Solutions	·	chnology Training	Application Services	Cloud Services	Testing Services	Managed Services	Professional Services

Saksoft's Fintech Solutions



- Customer Profiling / Segmentation
- Cross-Selling / Upselling
- Single Customer View Dashboards
- Financial CreditManagement
- Forensic Analytics
- Realtime Monitoring
- Fraud Analytics

ADVANCED ANALYTICS

- Native Mobile / Web application development
- Robotics ProcessAutomation
- Loyalty Management Solutions
- APIs & Microservices

APPS

- Cloud Consulting,Migration & deployment
- L1/L2 Support

INFRASTRUCTURE

Testing CoE

TESTING

Fintech Solutions – Case Study



- Built a cardless cash system enabling consumers, businesses and governments to instantly deliver cash to Recipients via their mobile device
- Creating a Loyalty Management Solutions for the institution
- Ensuring Security through rigorous performance and security testing.
- Designed & initiated Cloud Optimization involving Database & Application migration from MySQL to AWS Aurora
 Database
- Migration of customer's entire infrastructure to Amazon Cloud Services

Saksoft's Logistics & Transportation Solutions



- Freight Management Software
- Robotics Process Automation
- Shipment dispatch & Tracking
- Supply Chain Management
- Virtual warehouse management
- Stevedore Applications
- 3PL Management

FREIGHT MANAGEMENT

- IoT Solutions
- Vehicle Dispatch
- Tracking & Geofencing
- Drive/ VehicleManagement
- Theft prevention
- Legal Compliance
- Berth Reservation systems

FLEET MANAGEMENT

- Logistics dashboard
- Chatbots
- API & EDI Integration

ADVANCED ANALYTICS

Transport & Logistics Solutions – Case Study



- Digital Transformation Solution including order booking (via dedicated portal on cloud), shipment tracking (via IoT Solution), real-time carrier status (via Mobility Solution), generating invoice (via collaboration tools), to predict peak load time (via Machine Learning)
- Creating a cement vessel berth reservation system (CVRS) & stevedore application for the port
- Designed IoT based Fleet Management software with features like Unit Information, Vehicle Tracking, Maintenance were built.
 Server based event processing engine was built to capture GPS as well as many other vehicle operational parameters like speed, engine on-off etc.
- Development of freight management software that automates operations right from order request to delivery, therefore increasing performance and reducing overall OPEX
- Order Tracking using UiPath RPA
- IoT Application for monitoring of machines, remote access using custom protocols, CRM module to manage problems and incidents along with a chat system, mobile application, reporting and statistics.
- Creating a virtual warehouse for real-time workforce monitoring & asset tracking

Healthcare Solutions Overview



- PMS and Ancillary application development
- Chronic Care Management
- Patient Portals
- Secure Messaging

PRODUCT DEVELOPMENT

- EHR, EMR Integration using HL7, XML, JSON-FHIR
- Radiology Integration using DICOM
- Legacy system data migration and consolidation

EDI & DATA MIGRATION

- Population Health Management
- Creating CMS reports like CQM, PQRS, HEDIS etc.
- P4P and value based reports
- Data warehousing

CLINICAL ANALYTICS

- Patient Engagement tools
- Tele-Health Application
- Remote monitoring tools
- Robotics ProcessAutomation
- IoT & Mobility

MHEALTH & REMOTE CARE

Regulation-HIPAA

Messaging Standard- HL7, DICOM

Vocabulary-LOINC, SNOMEDCT

Health Care Solutions - Case Studies



- Designed a secure mobile platform that provides consumers with the necessary tools for aggregating, organizing and sharing their medical health records. Built a framework for downloading data from the Electronic Medical Records using FHIR.
- Development of Analytics Platform for PHM and transition to Value-Based Care using Advanced Population health management (Prediction and Machine Learning), Post discharge patient communication (Artificial Intelligence) and Value Based Care Analytics (Performance and Regulatory reporting)
- Designed data warehouse & implemented SAP BO. Due to customized analytics and reporting, now the client is able to respond faster during emergencies.
- SAP SuccessFactors implementation for a hospital chain.
- Oracle data warehouse for a Pharmaceutical company.
- Patient After visit summary (AVS) using bots. This helped in improving patient engagement. The visit is documented and available anytime to patient as well as provider.

Public Sector Solutions Overview



- Predictive Analytics tool to reduce crimes rates
- Identity Management solutions to check identity & for granting visas
- Identifying Potential Fraud
- Efficiently managing Ports

Smart cities using IoT

Public Healthcare Solutions

County Housing Solutions

Predictive analytics for citizen care

Improve Student retention

G2G/G2B

G2C

Public Sector Solutions - Case Studies



- Digital Transformation project to use data from multiple sources. We were able to identify a customer journey (cradle to grave) & service user journey.
- Providing assistance with the SAP Predictive Analytics tool for modelling and predictive visualisation to understand the movements of the organized crime groups
- Patient data was collected from around the UK from numerous NHS Trusts, Primary Heath Care Trusts and local Heath
 Authorities. The data was used to identify early signs and trends of bowl cancer.
- Worked with the university to identify patterns and trends that cause students to drop out causing a drop in funding
 to the university. We helped identify interventions required to ensure students do not drop out and maintain their
 attendance
- Created Berth Reservation System and helping the port to improve efficiency

Retail & Ecommerce Solutions Overview



- Customer 360 degree (Single view)
- Tracking & improving conversion through
 Predictive Analytics
- BI to Al Journey crafting
- Achieving desired outcomes through prescriptive analytics
- Data Integration,
 Management,
 Governance

ADVANCED ANALYTICS

- Al Fashion Assistant
- Smart Contract using blockchain
- Social Connect
- Drupal / WooCommerce
- Testing CoE

APPS

- Sales / InventoryForecasting
- Sentiment analysis
- Beacons to improve customer experience
- Cloud Migration
- Infrastructure support
- Omnichannel experience

- Traceable shipments
- Automated order fulfilment
- Maximum asset utilization
- Behaviour based inventory optimisation
- Supply chain optimization

STOREFRONT SOLUTIONS

LOGISTICS SOLUTIONS

Retail & E-commerce Solutions - Case Studies



- Created customer360 dashboard (using Hadoop, R & tableau) which will help them to profile a customer, forecast their sales and help in conversion rates
- Leveraged Big Data and improved their average order value by 53% through personalized marketing.
- Building and managing their B2B and B2C ecommerce stores. Currently the stores are for US and UK. We also built their backend system to manage orders and inventory. Faviana wants to go fully ecommerce by 2020
- Building and supporting their ASP.Net Storefront based ecommerce portal.
- Migrated their legacy portal to a new Magento 2.0 platform and supports their engineering needs for the portal
- Provides product engineering services to Trader Interactive in the areas of web development. It also has a dedicated QA team for third part testing.

Dedicated QA Testing team for Target

Awards





Awarded for its Excellence in **Industry Application** B2B category at Big Data & Analytics Summit 2017

Gartner

Competitive Landscape: Data and **Analytics Service Providers Report**

ANALYTICS & INSIGHTS SUMMIT

Awarded for its best practices in data ware housing at Big Data & Analytics Summit 2016

siliconindia

Company of the year 2015 for IM Consulting by Silicon India

Deloitte. **Technology Fast50**

Deloitte Technology Fast 50



Winner of Red Herring's Top 100 Asia award 2014

B2B Excellence

Data and Analytics

Data ware housing

Company of the year

Deloitte Fast 50

Red Herring's Top 100

Jun 2017

Jun 2017

Jan 2017

Jun 2016

Aug 2015

Nov 2014

Jul 2014

Jul 2017

Jul 2016

Nov 2015

Jul 2015

Sep 2014

IoT Testing

Internet of Things (IoT) Testing Market - Global Forecast to 2021 Report

Deloitte Fast 500™

Deloitte Technology Fast 500™ Asia Pacific 2016, a ranking of the 500 fastest growing technology companies in Asia Pacific

Rising Star

Rising Star for Size & Growth in Employee and Revenue by the International Association of Outsourcing Professionals® (IAOP®)

BI and Analytics

Market Guide for BI and Analytics **Service Providers**

Deloitte Fast 50

Deloitte Technology Fast 50

Grant Thornton's

Grant Thornton's 'The UK's top Indian companies' List

MARKETSANDMARKETS

Deloitte. Technology Fast 500"



Gartner

Deloitte. **Technology Fast50**

Grant Thornton



Management Team

Board of Directors





Aditya Krishna CMD – Saksoft

Aditya Krishna, the Founder, Chairman and the Managing Director of the Saksoft Group, spearheads Saksoft's growth across domains and geographies. He brings with him over 30 years of experience in the banking and financial services industry.

After a long career with Chase Manhattan Bank in New York and later with Citibank, New York, he relocated to India in 1990 as part of a four-member team to establish Citibank's credit card business in the country and was also instrumental in developing the in-house software to run credit card operations. Aditya founded Saksoft in 1999 and drives the business development efforts.



Ajit Thomas, Independent Director & Chairman - Audit Committe

Ajit Thomas is the Chairman of A.V. Thomas Group of Companies, an Agri Business Enterprise founded in 1925, with interests in plantations, tea retail, spice processing, natural extracts, and leather goods.



Ganesh Chella, Independent Director

Ganesh Chella is an alumnus of XLRI, Jamshedpur and a founder of Totus HR School, an institution that strives to make HR functions in organizations more aligned and effective by promoting the professional development of its HR practitioners.



Malini Thadani, Independent Director

Malini advises corporates and not-for-profit Boards to design and operationalise the effective integration of sustainability, communications and investor relations into their strategic vision, to future-proof their organisations.



VVR Babu, Independent Director & Chairman-Nomination & Remuneration Committee

Mr. Babu has Master of Science, Applied Mathematics and Operations Research from National Institute of Technology Warangal, Master of Philosophy, Computer Science from Central University of Hyderabad, Executive Development Program, Business Administration and Management from Harvard Business School.



Kanika Krishna, Non-Executive Director

Kanika Krishna has an MBA in Financial Management from Pace University, New York, USA. Prior to this she has completed the Master's program in International Business from the Manchester Business School, UK. She is also an alumnus of Stella Maris College, Chennai where she completed her Bachelor of commerce degree.



Transformation Drivers at Saksoft

Transformation Drivers





Aditya Krishna
Chairman & Managing Director

Over 25 years of experience in Banking & Financial Sector. Part of a 4 member team to establish Citibank's Credit Card business and developing in-house software to run credit card operations in the country. He was also on the board of Ing Vysya Bank as an independent director.

Dhiraj ManglaExecutive Vice President

Over 18 years of experience in IT industry and has been successful in delivering a large portfolio of projects. He has extensive experience working with clients across multiple sectors and in different geographies



Niraj Kumar Ganeriwal
Chief Financial Officer

Chartered Accountant with over 15 years of experience. Has also worked with in the pharma industry, as Finance Controller and has gained expertise in varied fields of finance and was responsible for corporate planning and strategy.





Gopakumar Kavunkal SVP & Global Head - IM

Over 2 decades of experience in global outsourcing business including Sales, Strategic Business & Technology Planning, Global Sourcing, Contract Negotiations & Business Process Transformation. Held leadership roles at Quadrant 4 and Mascon Global both in India and abroad.



Bhaskar Narayanan VP – APAC Sales

Over 18 years of experience in Business Development, Account Management and Operations Management. He has worked across various roles in the Engineering, and IT Services industries. A key member of the marketing team helping Saksoft move into the next phase as a digital transformation partner.

Transformation Drivers





Sanchit Jain CEO – DreamOrbit

Bachelor's degree in Electronics and Communication Engineering from the Indian Institute of Technology, Roorkee. Before co-founding DreamOrbit, Sanchit worked with Tata Consultancy Services, Aditi Technologies and CircleSource.

Jonathan Eeley

Chief Commercial Officer, Acuma

A BI specialist who has consistently delivered strategic solutions to customers in the UK. With skills in almost all products and platforms in the Business Intelligence area, Jonathan has also architected acusend, Saksoft's Information Distribution Platform.



Soumya Shashi

Head - Testing Services

Posses more than 13+ years of IT experience and leadership roles across Delivery Management, Programme Engagement and Account Management





Swaraj Dash

Vice President, Sales- US geography

Swaraj Dash heads the US Solution Sales at Saksoft. Swaraj has 16+ years of Sales and Business Development experience in markets like — USA, UK and Benelux region. Prior to joining Saksoft, Swaraj worked at Cognizant and Virtusa in both US and Europe in a Sales and Business Development capacity.



Avantika Krishna Accounts Director

Avantika has over 10 years of experience in Business Development, Account Management and Human Resources Management. She holds a Master degree in HR from Kings College, London & MBA (Marketing & Management) from Fordham University, New York.



Creating value through acquisitions

History of Acquisitions



Saksoft acquired companies with Complementary Expertise, helping Scale Capabilities Faster, Widening the Competence

Portfolio and Strengthening our Corporate Brand.

Company Acquired	Geography / Niche Area	Rationale
acuma a saksoft company	UK Public Sector	IM focused company. Renowned name in the Public Sector.
350 LOGICA	Noida Testing Focused	Independent Testing Company. Possesses ready-made frameworks and accelerators for target industry verticals with in-house state-of-the-art mobile device lab.
Dream <i>⊘</i> rbit	Bangalore Blockchain, IoT & Logistics Focused	Specialized in IoT, adding enhanced capability in the application development space. Strong presence in the Transportation and Logistics industry, adding a new vertical to the group. Target market continues to be the US.
FAICH A SAASOCT OO MISAAY	Pune Healthcare & Drupal	A healthcare solutions provider in the US. The healthcare sector is fast growing with technologies getting more advanced when coupled with Analytics. The Company has readymade frameworks and accelerators for the healthcare industry.

String of Pearls Strategy

Building Capabilities

Digital Focused Companies

Small Companies with Growth Potential

Our DreamOrbit Acquisition



Artificial Intelligence

We create chatbots for customers, which are Alenabled and communicate through machine language.

Blockchain Technology

This revolutionary concept is essentially a ledger on which one may participate to write but not edit. This enables individuals to create records that cannot be tampered. Saksoft leverages Blockchain technology to promote clarity along the order-to-delivery process for the Logistics industry.

Internet of Things

The network of physical devices, vehicles, home appliances and other items are embedded with electronics, software, sensors, actuators and connectivity, which enables the exchange of data

Robotics Process Automation

A visit to a travel aggregator site provides hotel rates, ticket prices and room availability, among others, gathered from multiple websites. This robotic process automation allows data collection from different websites and corresponding presentation with the click of a mouse.

Cloud

We work with Amazon Web Services and MS Azure and leading Cloud providers to develop and deploy Cloud-based software that is flexible and secure. The solutions consume less space and bandwidth coupled with high data integrity.

Why DreamOrbit

Saksoft acquired DreamOrbit in December 2016. DreamOrbit was included in the Deloitte Technology Fast 50 list since 2014. The acquired company had grown to a critical mass (~US\$5 million) within a few years and needed to double its growth rate. Saksoft provided the acquired company with management bandwidth, larger on-field sales force and financial support. Saksoft quadruped the dedicated US sales team for DreamOrbit, winning new accounts; its sales teams in London and Singapore helped DreamOrbit bag accounts in these uncharted territories.

Key Highlights

Our recent acquisition Dream Orbit focuses on a product engineering company that develops software solutions. We act as the front-end to understand customer needs and our solutions extend across the value chain: from development and deployment to providing support and maintenance. The acquisition has enabled us build IoT capabilities in the logistics sector and provide innovative solutions for customers.

Our Faichi Acquisition



Why Faichi

Faichi Solutions LLC, a Healthcare-focused start-up providing outsourced product engineering, open source development and Drupal development consulting services, was founded in 2011 in Sunnyvale, California. Effective January 2018, Faichi Solutions LLC became a subsidiary of Saksoft. Within a few years of commencing operations, Faichi Solutions specialized in the development and integration of enterprise products and web applications. The Company's competence is reflected in that it released 40 products and 70 web cum mobile apps in collaboration with customers. Its primary competence in healthcare technologies encompasses the value chain - from service providers to life science organizations. Its accelerator and healthcare solutions empower customers in expediting innovative product development. Faichi offers a wide array of healthcare technology services including product development, integration, meaningful use compliance, BI/analytics, chronic care management and consumer health.

Key Highlights

Healthcare is a significant industry in the US and the country's per capita healthcare spending of around US\$10,724 is the highest in the world. The sector is emerging as an increasingly attractive space from the perspective of technological services and product engineering. Saksoft's acquisition of Faichi will widen its US footprint, leveraging the acquired company's deep understanding of the American healthcare ecosystem (patients, service providers and hospitals).

Case Study

FHIR

Designed a secure mobile platform that provides consumers with the necessary tools for aggregating, organizing and sharing their medical health records. Built a framework for downloading data from the Electronic Medical Records using FHIR.

Telehealth

For a healthcare provider, Faichi designed a workflow between the Insurance & healthcare platforms. Leveraging MIRTH Connect developed RESTful API's on the telehealth platform.

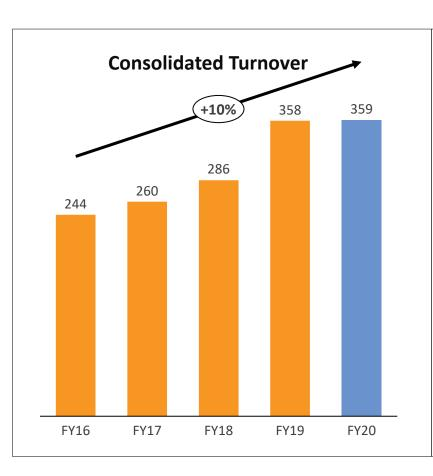


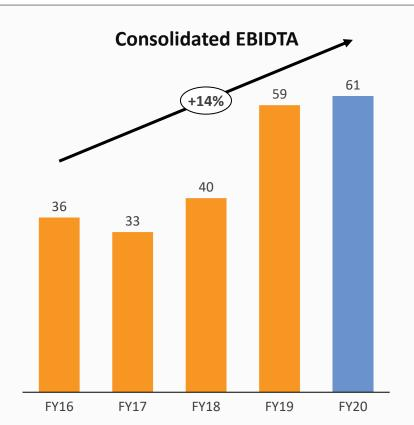
Historical Financial Highlights

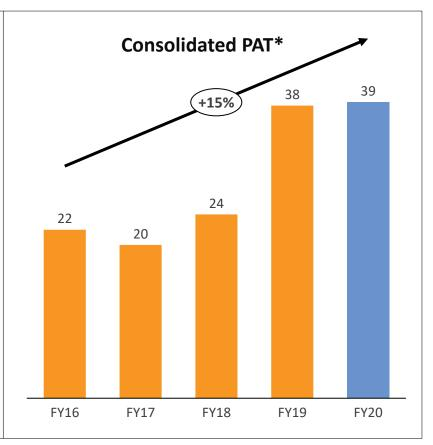
Historical Trend



(in Rs. Crores)







Historical Consolidated Income Statement



Particulars (in Rs. Crs)	FY16	FY17	FY18	FY19	FY20
Total Revenue	243.73	259.50	285.87	358.05	358.78
Employee Expenses	112.38	120.75	135.41	165.42	181.42
Support/ Third Party charges	60.14	70.38	75.26	91.41	89.89
Other Expenses	35.02	35.46	35.60	42.06	26.44
EBITDA	36.19	32.91	39.60	59.16	61.03
EBITDA(%)	14.8%	12.7%	13.9%	16.5%	17.0%
Other Income	2.16	1.93	2.30	2.18	3.89
Depreciation	1.02	1.31	2.87	4.27	7.27
EBIT	37.33	33.53	39.03	57.07	57.65
EBIT(%)	15.3%	12.9%	13.7%	15.9%	16.1%
Finance Cost	4.32	4.65	5.21	4.80	5.14
Profit Before Tax	33.01	28.88	33.82	52.27	52.51
Tax	11.23	8.79	9.41	14.06	13.86
Profit After Tax*	21.77	20.09	24.41	38.21	38.65
Profit After Tax(%)	8.9%	7.7%	8.5%	10.7%	10.8%
EPS	18.82	17.30	21.98	36.66	38.67

Consolidated Balance Sheet



Particulars (in Rs. Crs.)	Mar-20	Mar-19	Mar-18
Assets			
Non-current assets	156.36	145.76	152.88
Property, Plant and Equipment	8.5	2.14	2.60
Goodwill on consolidation	140.3	137.06	142.11
Other Intangible assets	2.17	2.93	4.64
Financial Assets	: : : : :		
(i) Loans	0.00	0.00	0.03
(ii) Others	2.5	2.02	2.39
Deferred Tax Assets (Net)	2.89	1.56	1.09
Other Non-Current Assets	0.00	0.05	0.02
Current assets	147.00	132.74	110.02
Financial Assets			
(i) Investments	5.51	-	-
(ii) Trade receivables	67.52	64.95	58.43
(iii) Cash and cash equivalents	42.93	40.06	30.02
(iv) Loans	0.14	0.06	0.20
(v) Other Financial Assets	12.00	6.49	7.46
Current Tax Assets (Net)	1.88	1.38	0.23
Other Current Assets	17.02	19.80	13.68
TOTAL - ASSETS	303.36	278.49	262.90

Particulars (in Rs. Crs.)	Mar-20	Mar-19	Mar-18
Equity & Liabilities			
Equity	206.18	175.33	148.02
Equity Share capital	9.94	9.94	9.94
Other equity	196.24	165.39	138.08
Non-controlling interest	0.00	4.82	6.10
LIABILITIES			
Non-current liabilities	33.55	35.28	46.78
Financial Liabilities			
(i) Borrowings	24.69	31.60	38.05
(ii) Other Financial Liabilities	3.85	0.69	6.09
Provisions	5.01	2.99	2.64
Current liabilities	63.63	63.06	62.00
Financial Liabilities			
(i) Borrowings	0.85	7.39	4.42
(ii) Trade Payables	22.95	24.32	28.63
(iii) Other Financial Liabilities	8.70	3.91	7.63
Other Current Liabilities	29.53	26.17	20.32
Provisions	1.60	1.27	1.00
TOTAL - EQUITY AND LIABILITIES	303.36	278.49	262.90

Key Ratios



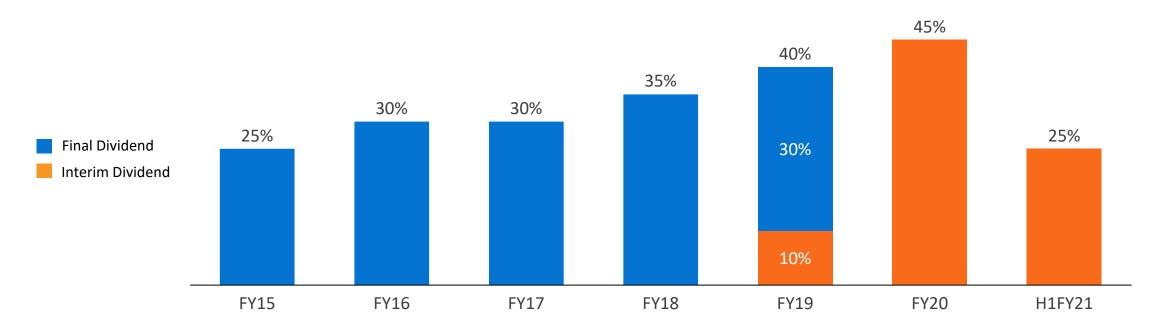


Debt : Equity Ratio (x)



Sharing Profits...Consistently





Particulars (in Rs)	FY15	FY16	FY17	FY18	FY19	FY20	H1FY21
Consolidated Book Value / Share	106.84	124.08	119.56	148.87	176.35	207.37	231.02
Consolidated Earnings / Share	17.12	18.82	17.30	21.98	36.66	38.67	20.98
Dividend / Share	2.50	3.00	3.00	3.50	4.00	4.50	2.50



Strategy for growth

Our Focused Strategy for Growth



Focus on Emerging sectors



Addressing the sweep of digitisation to help clients enhance operational efficiency

Inch-wide and miledeep strategy



Addressing target markets with services that differentiate from competition and emerging as one of the fastest-growing and most profitable across our verticals

Being Nimble



We are a mid-tier company with few decision making layers, enhancing our agility



Building A Strong Team

By building high performance teams focused on sustainable growth

Consolidating Front-End



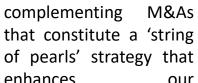
Consolidating marketing front-end to reach more clients, accounts, trades and systems with the objective to squeeze growth from our platforms at minimal costs



String of Pearls' strategy

in

business



Engage

enhances our competence immediately following

acquisition without corresponding gestation

Value over volume



Address unoccupied territories represented by projects with higher profitability

Conversation with the Technology Drivers at Saksoft







TRANSPORATION & LOGISTICS



RETAIL/ECOMMERCE



HEALTHCARE



TELECOM



PUBLIC SECTOR



We developed a solution called 'Card-less ATM withdrawal', which allows someone to transfer a sum of money by generating a four-digit PIN and the other party to withdraw the same amount without using an ATM card

We are working with more than 35 premier American Logistics companies. With over 8 years of experience and strengthening our understanding of freight and fleet management, the sector is growing at a fast clip of 20% + annually

We have bagged prestigious clients, including a large US outdoor equipment e-tailer engaged in the sale of mountaineering and sports gear in addition to a high-fashion e-commerce player

Via Faichi, we are working on a project called 'Create Aware', where we provide wearable devices in exchange for collecting health statistics that are transmitted to our servers that represents adequate round-the-clock data to medical practitioners and R&D labs in treating specific conditions or develop new therapies

One of our key customers in this space is based out of the Europe. Saksoft has been its largest independent vendor for ten years, strengthening their business and revenues

We are working with Central Governments, County and Health department in the UK. By enabling a digital transformation programs, we are improving citizen's life. Through predictive analytics we are reducing crime rates.

Contact us



Company:



CIN: L72200TN1999PLC054429

Mr. Niraj Kumar Ganeriwal
Chief Financial Officer

niraj.ganeriwal@saksoft.com

Ms. Swetaleen Tripathy +91 9840024120 swetaleen.t@saksoft.com

www.saksoft.com

Investor Relations Advisors:



CIN: U74140MH2010PTC204285

Ms. Ami Parekh / Mr. Shogun Jain

ami.parekh@sgapl.net / shogun.jain@sgapl.net +91 80824 66052 / +91 77383 77756

www.sgapl.net



www.saksoft.com | info@saksoft.com