

एक नवरत्न कम्पनी

A Navratna Company

पंजीकृत कार्यालय : इंजीनियर्स इंडिया भवन, 1, भीकाएजी कामा प्लेस, नई दिल्ली-110 066 भारत Regd. Office: Engineers India Bhawan, 1, Bhikaiji Cama Place, New Delhi-110 066 INDIA

ईमेल/e-mail: company.secretary@eil.co.in, दूरभाष /Phone: 011-26762855/2580

कंपनी सचिवालय/ COMPANY SECRETARIAT

सं.सचिव/No. Secy/906/9/10

04.08.2023

The BSE Limited	The National Stock Exchange of India Limited
Phiroze Jeejeebhoy Towers	Exchange Plaza, 5th Floor
Dalal Street, Fort	Bandra Kurla Complex
Mumbai - 400 023	Bandra (East), Mumbai-400051
Scrip Code-532178	Symbol-ENGINERSIN

विषय: संशोधित निवेशक प्रस्तुति: तिमाही परिणाम Q1-FY 2023-24 पर हाइलाइट्स

Sub: Revised Investor Presentation: Highlights on Quarterly Results Q1-FY 2023-24

प्रिय महोदय/महोदया, Dear Sir/Madam,

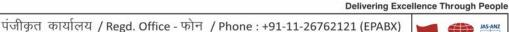
This is with reference to our letter dated 02.08.2023 regarding submission of Investor Presentation on Quarterly Results Q1 FY 2023-24. In this regard, please find attached herewith revised Investor Presentation on Quarterly Results Q1 FY 2023-24 for the purpose of dissemination of information widely to the members.

धन्यवाद/Thanking you,

भवदीय/Very truly yours,

नरेंद्र कुमार/Narendra Kumar अनुपालन अधिकारी/Compliance officer

संलग्नक: यथोक्त/Encl: As above













Engineers India Limited



Investor Relations

1st Quarter Results: FY 23-24



Contents



Page # **Quarterly Financial Performance** 3 **Quarterly Business Secured and Order Book Annual Performance Summary**





Quarterly Financial Performance



Q1 FY23-24 Performance Summary - Standalone



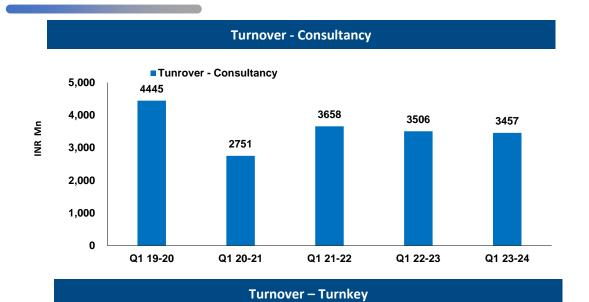
Standalone

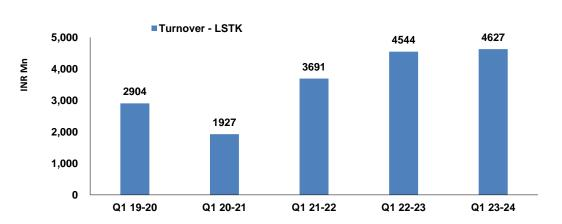
Rs Mn

TURNOVER	Q1 23-24	Q1 22-23	Q2 22-23	Q3 22-23	Q4 22-23
Consultancy – Domestic	2973.30	2,768.90	2,773.07	3,035.12	3,234.67
Consultancy – Overseas	483.39	737.00	682.90	467.40	480.09
Consultancy Total	3456.69	3,505.90	3,455.97	3,502.52	3,714.76
Turnkey	4626.72	4,543.90	4,364.16	4,803.66	4,946.73
Consultancy + Turnkey	8083.41	8,049.80	7,820.13	8,306.18	8,661.49
Other Income	926.17	272.42	668.74	257.27	492.74
Total Income	9009.58	8,322.22	8,488.87	8,563.45	9,154.23
SEGMENT PROFIT	Q1 23-24	Q1 22-23	Q2 22-23	Q3 22-23	Q4 22-23
Consultancy	885.00	604.64	670.14	689.83	1,866.25
Turnkey	94.56	91.64	136.44	90.70	202.34
Total	979.56	696.27	806.58	780.53	2,068.59

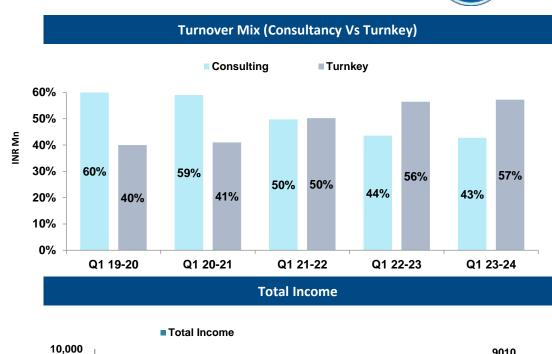
Q1 FY23-24 Quarterly Performance - Standalone

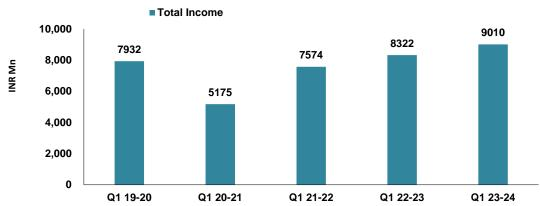






Note: All figures are on standalone basis

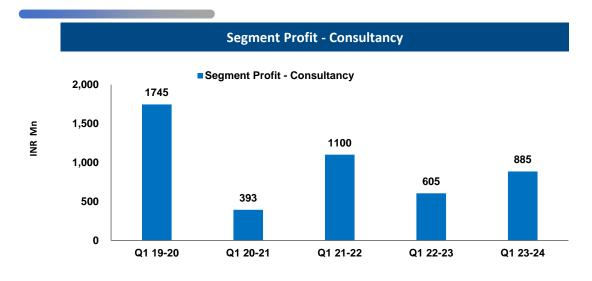


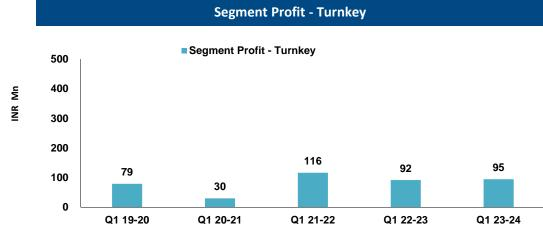


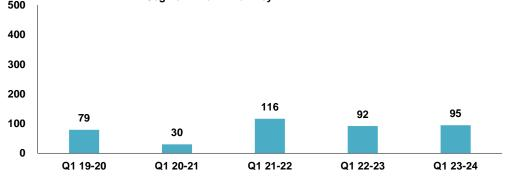
Delivering Excellence Through People

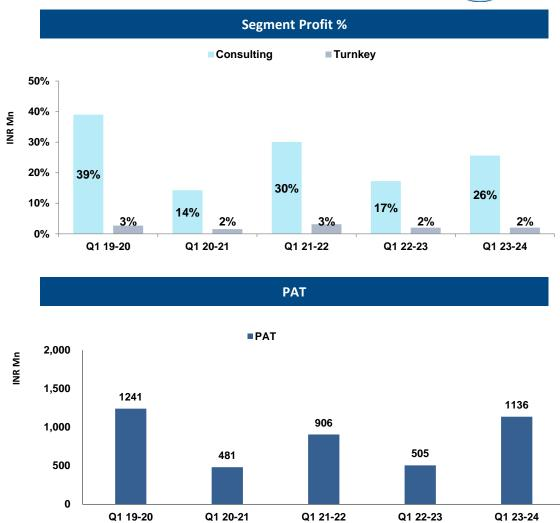
Q1 FY23-24 Quarterly Performance - Standalone





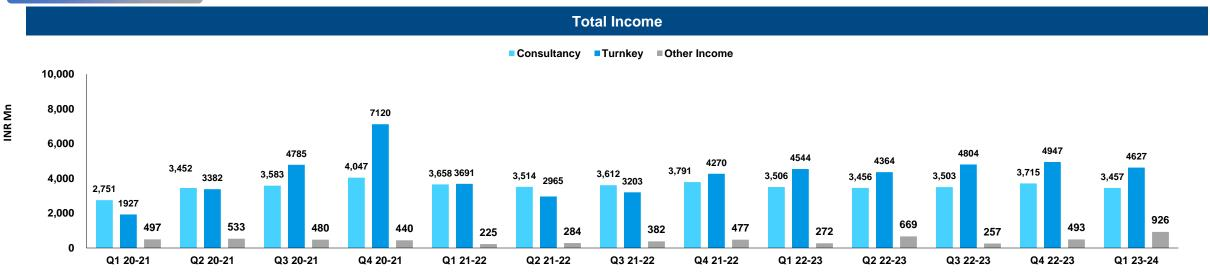




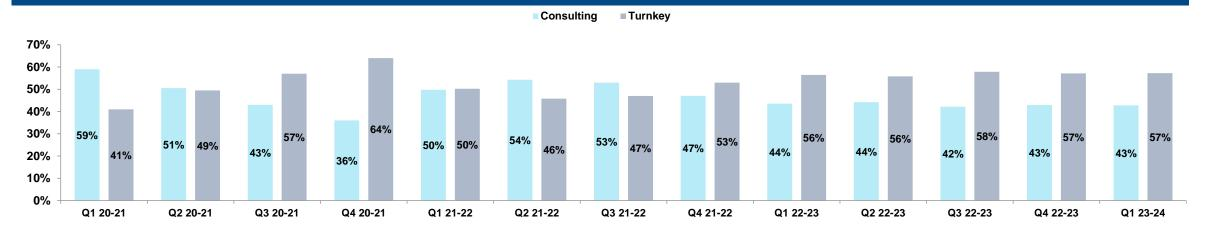


Quarterly Performance Track Record - Standalone



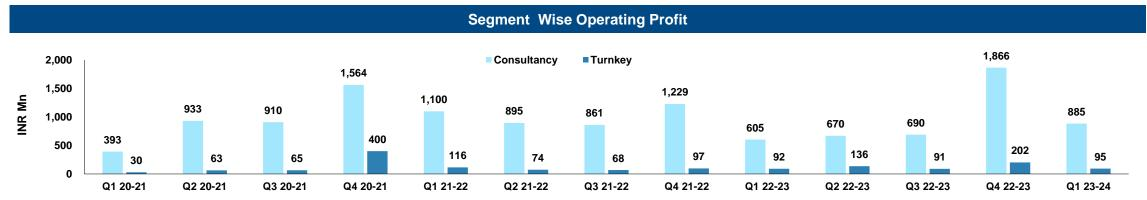


Revenue Mix (Consultancy Vs Turnkey)

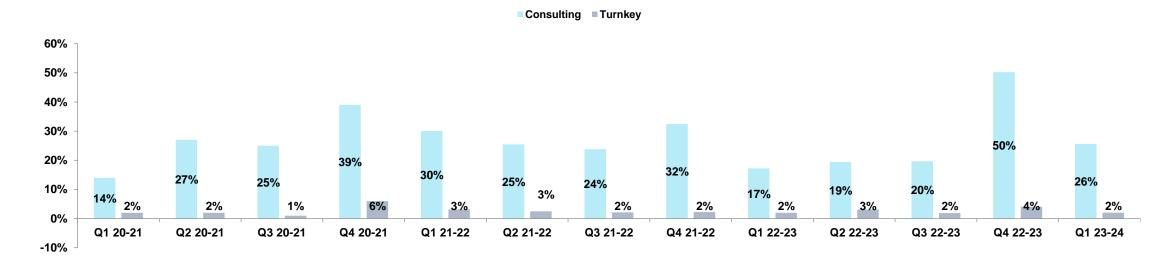


Quarterly Performance Track Record – Standalone





Segment Wise Profit %







Quarterly Business Secured and Order Book

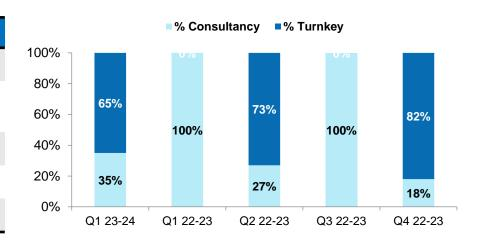


Quarterly Business Secured and Order Book – Standalone



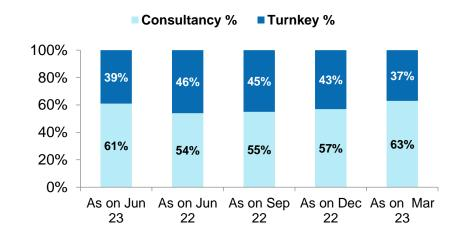
Rs Mn

Business Secured	Q1 23-24	Q1 22-23	Q2 22-23	Q3 22-23	Q4 22-23
Consultancy (domestic)	1,452	2,201	817	2,261	1,198
Consultancy (overseas)	2,987	49	94	110	5,885
Consultancy Total	4,439	2,250	911	2,371	7,083
Turnkey	8,213	0	2,494	-67	32,036
Total Business secured	12,652	2,250	3,405	2,304	39,119



Rs Mn

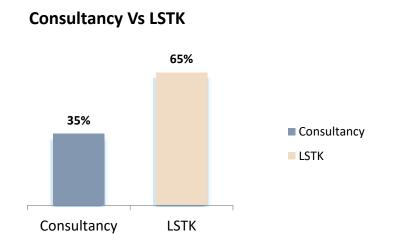
Order Book	As on Jun 23	As on Jun 22	As on Sep 22	As on Dec 22	As on Mar 23
Consultancy	49,792	47,935	45,994	45,046	48296
Turnkey	31,233	40,403	38,319	33,610	28650
Total Order Book	81,025	88,338	84,313	78,656	76946**
Consultancy %	61%	54%	55%	57%	63%
Turnkey %	39%	46%	45%	43%	37%

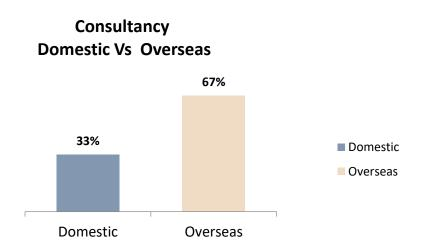


^{**}The total order Book Status as on 31-Mar-2023 is Rs. 90790 Million, considering the impact of Go-ahead letters.

Quarterly Business Secured Break up – Standalone





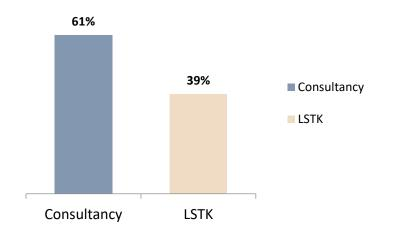


Most of the orders have been secured in the Hydrocarbon sector

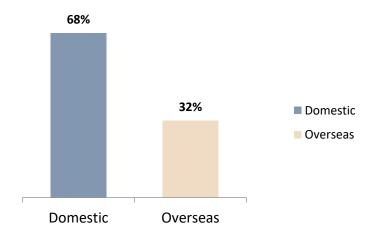
Quarterly Order Book Break up – Standalone



Consultancy Vs LSTK



Consultancy Domestic Vs Overseas



Note : Data on standalone basis

Q1 FY22-23 : Salient Orders Secured



Service Type	Project scope	Client	Contract Value (Rs. Million)	Award Date	Completion Date
Domestic					
Consultancy	Consultancy Services for New DRI (Direct Reduced Iron) - 2 Plant at Angul	Jindal Steel and Power (JSPL)	155	April 2023	December 2024
Consultancy	EPCM Services for 50 KTA ISO-Propyl Alcohol (IPA) Plant at Usar	GAIL India Ltd.	319	April 2023	April 2025
Consultancy	Independent Engineer for Development, Construction and Operation of Greenfield International Airport at Bhogapuram, Vizianagaram District, Andhra Pradesh	AP Airport Development Corporation	193	April 2023	April 2026
Consultancy	PMC Services for Haryana Horticulture Marketing (Change Order)	Haryana Intl. Horticultural Marketing Corp. (HIHMC)	151	May 2023	May 2025
LSTK-OBE	Upgrading of The Institute of Petroleum Safety, Health and Environment Management (IPSHEM) to World-Class Facility" at Goa, on EPC reimbursable basis	Oil and Natural Gas Corporation (ONGC)	3255	April 2023	June 2024
Overseas					
Consultancy	CED FWA T.2 : Brown Field EWRs - PMRs for LZ and DAS, UAE (under Framework Agreement) (PMRs - Plant Modification Requests) (EWRs - Engineering Work Requests)	ADNOC Offshore	315	April 2023	February 2024
Consultancy	EPCM Services for Green-field 4000 TPD Urea and 2300 TPD Ammonia Complex in Nigeria (Change Order)	Stanch Fertilizer FZE	1610	May 2023	December 2026
Consultancy	FEED for SARB Produced Water treatment value, UAE (under Framework Agreement)	ADNOC Offshore	129	May 2023	May 2024
Consultancy	PMC Services for EPC-1(LNG Storage) & EPC-3 (Utilities & BOP) Packages of LNG Terminal, Nigeria	Padah LNG	349	June 2023	June 2026





Annual Performance Summary



Annual Performance Summary – Standalone



Rs Mn

TURNOVER	2022-23	2021-22	2020-21	2019-20	2018-19
Consultancy	14,179	14,575	13,833	15,653	13,494
Turnkey	18,659	14,129	17,214	16,377	10,949
Consultancy + Turnkey	32,838	28,704	31,047	32,030	24,443
Other Income	1,691	1,367	1,949	2,580	2,251
Total Income	34,529	30,071	32,996	34,611	26,694

SEGMENT PROFITS	2022-23	2021-22	2020-21	2019-20	2018-19
Consultancy	3,831	4,085	3,799	4,989	3,894
Turnkey	521	356	558	655	628
Consultancy %	27%	28%	27%	32%	29%
Turnkey %	3%	3%	3%	4%	6%

PAT	2022-23	2021-22	2020-21	2019-20	2018-19
PAT	3,422	3,444	2,595	4,302	3,701
PAT %	10%	12%	8%	13%	15%

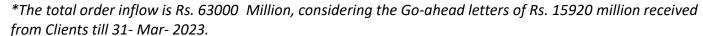
Note: All figures are on standalone basis and rounded off to nearest digit

Business Secured and Order Book – Standalone



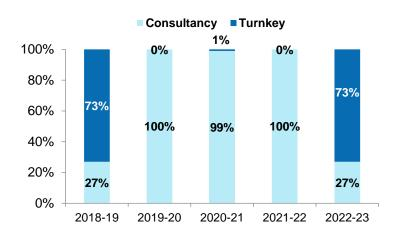
Business Secured	FY 22-23	FY 21-22	FY 20-21	FY 19-20	FY 18-19
Consultancy (domestic)	6,477	16,515	14,550	8,119	14,942
Consultancy (overseas)	6,138	356	1,011	8,053	911
Consultancy Total	12,615	16,871	15,562	16,172	15,853
Turnkey	34,463	0	130	0	43,052
Total Business secured	47,078*	16,871	15,692	16,172	58,905

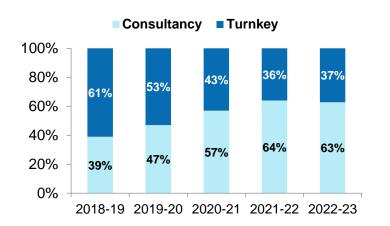
Order Book	March 23	March 22	March 21	March 20	March 19
Consultancy	48296	48,983	45,816	44,561	43,124
Turnkey	28650	27,566	34,003	50,993	68,763
Total Order Book	76946**	76,549	79,819	95,554	1,11,887
Consultancy %	63%	64%	57%	47%	39%
Turnkey %	37%	36%	43%	53%	61%



^{**}The total order Book Status as on 31-Mar-2023 is Rs. 90790 Million, considering the impact of Go-ahead letters.

Note: Data on unconsolidated basis





Capital Investments – as on Q1 FY23-24



Description	Investment 1	Invest	ment 2	Investment 3	Investment 4
Name	Ramagundam Fertilizer	NELP IX : Two U	Jpstream Assets	Minority stake in	LLC-BEO (Bharat
	Project	(CB-ONN-2010 / 8)	CB-ONN-2010 / 11	Numaligarh Refinery Ltd.	Energy Office)
Implemen-ting agency	M/s Ramagundam Fertiliser & Chemical Ltd.	M/s Bharat Petro Resources Ltd. (BPRL)	M/s GAIL India Ltd.	-	-
JV Partners / Share-holding	NFL - 26%; EIL - 26%; FCIL - 11%; GAIL- 14.3%; Telangana Govt - 11%; HTAS Consortium- 11.7%	BPRL – 25%, GAIL – 25%, EIL – 20%, BFIL – 20%, MIEL – 10%	BPRL – 25%, GAIL – 25%, EIL – 20%, BFIL – 15%, MIEL – 15%	EIL stake 4.37%	Equal participation of 20% by OIL, OVL, GAIL, IOCL & EIL
State / Country	Telengana	Gujarat	Gujarat	Assam	Moscow, Russia
Size / Capacity / Area	<u>Urea:</u> 3850 MTPD <u>Ammonia:</u> 2200 MTPD	Exploration Acreage 42 Sq. Km.	Exploration Acreage 131 Sq. Km.	3 MMTPA Refinery (Currently undergoing expansion to 9 MMTPA)	-
Approximate project cost/ investment at start	Rs. 6388 Crore	Rs. 300 Crore / USD 50 Million (During Bidding Stage)		-	USD 500,000/-
Total Equity Investment by EIL	Rs. 491 Crores			Rs 700 crores (approx)	USD 100,000/-

Disclaimer



This presentation report is for distribution only under such circumstances as may be permitted by applicable law. It is published solely for information purposes, it does not constitute an advertisement and is not to be construed as a solicitation or an offer to buy or sell any securities or related financial instruments in any jurisdiction. No representation or warranty, either express or implied, is provided in relation to the accuracy, completeness or reliability of the information contained herein, except with respect to information concerning EIL's past performance, its subsidiaries and affiliates, nor is it intended to be a complete statement or summary of the future proposals, strategies and projections referred to in the report. EIL does not undertake that investors will obtain profits, nor will it share with investors any investment profits nor accept any liability for any investment losses. Investments involve risks and investors should exercise prudence in making their investment decisions. The report should not be regarded by recipients as a substitute for the exercise of their own judgment. Past performance is not necessarily a guide to future performance. The value of any investment or income may go down as well as up and you may not get back the full amount invested. Any opinions expressed in this report are subject to change without notice and may differ or be contrary to opinions expressed by other business groups of EIL as a result of using different assumptions and criteria.

This presentation report may contain certain "forward-looking statements". These forward-looking statements generally can be identified by words or phrases such as "aim", "anticipate", "believe", "expect", "estimate", "intend", "objective", "plan", "project", "shall", "will", "will continue", "will pursue" or other words or phrases of similar import. Similarly, statements that describe our strategies, objectives, plans or goals are also forward-looking statements. All forward-looking statements are subject to risks, uncertainties and assumptions about us that could cause actual results to differ materially from those contemplated by the relevant statement. These forward looking statements are based on our current plans and expectations. Actual results may differ materially from those suggested by the forward-looking statements due to risks or uncertainties associated with our expectations with respect to, but not limited to, regulatory changes pertaining to the industries in which we have our businesses and our ability to respond to them, our ability to successfully implement our strategy, our growth and expansion, technological changes, our exposure to market risks, general economic and political conditions which have an impact on our business activities or investments, the monetary and fiscal policies of India, inflation, deflation, unanticipated turbulence in interest rates, foreign exchange rates, equity prices or other rates or prices, the performance of the financial markets in India and globally, changes in Indian laws, regulations and taxes and changes in competition in our industry etc.

EIL reserves the right to alter, modify or otherwise change the presentation without notifying any person of such changes or revision. Neither the author or EIL shall be liable for any direct or indirect damages that may arise due to any act or omission on the part of the user due to any reliance placed or guidance taken from this presentation report. Further, EIL is under no obligation to update or keep current the information contained herein.

The disclosures contained in this presentation report produced by EIL shall be governed by and construed in accordance with laws of India. EIL specifically prohibits the redistribution of this material in whole or in part without the written permission of EIL and EIL accepts no liability whatsoever for the actions of third parties in this respect. Images may depict objects or elements which are protected by third party copyright, trademarks and other intellectual property rights. All rights reserved.

