

Date: 07-12-2022

To, The Manager Listing Department **BSE Limited** Phiroze Jeejeebhoy Towers Dalal Street, Mumbai- 400001 <u>Scrip Code: 542669</u>

To, The Manager Listing Department **The Calcutta Stock Exchange Limited** Lyons Range, Kolkata – 700 001 <u>Scrip Code: 12141- CSE</u>

Dear Sir / Madam,

Subject: <u>Submission of Investor Presentation – December 2022</u>

Dear Sir/Madam

With reference to above captioned subject, please find attached herewith Investor Presentation – December 2022.

The same has also been uploaded on the website of the Company at www.bmwil.co.in

We request you to kindly take the same on record.

Yours faithfully, For **BMW INDUSTRIES LIMITED**

Vikram Kapur Company Secretary Membership No.: A9812




BMW Industries Limited

TRUST | CONSISTENCY | STABILITY

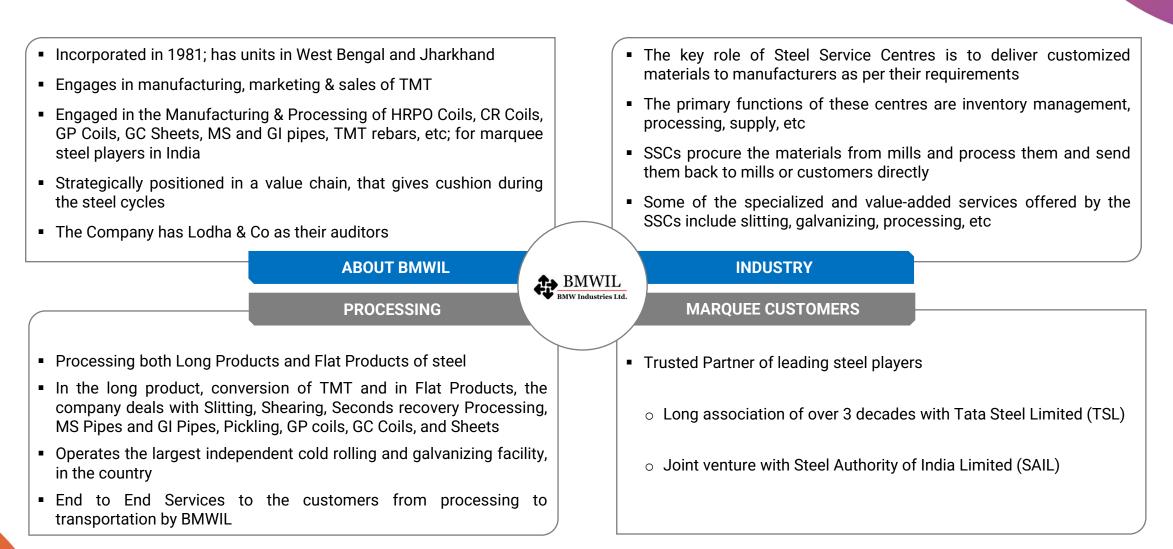
INVESTOR PRESENTATION | DECEMBER 2022

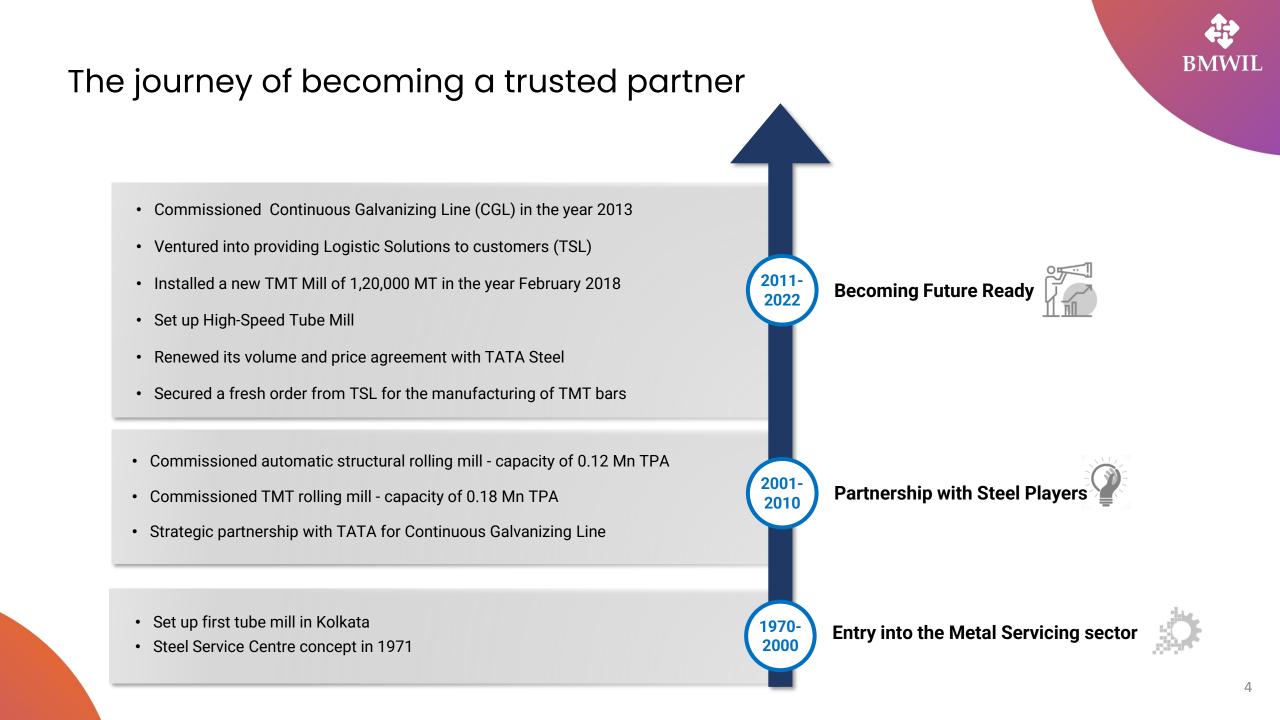
<u>Contents</u>

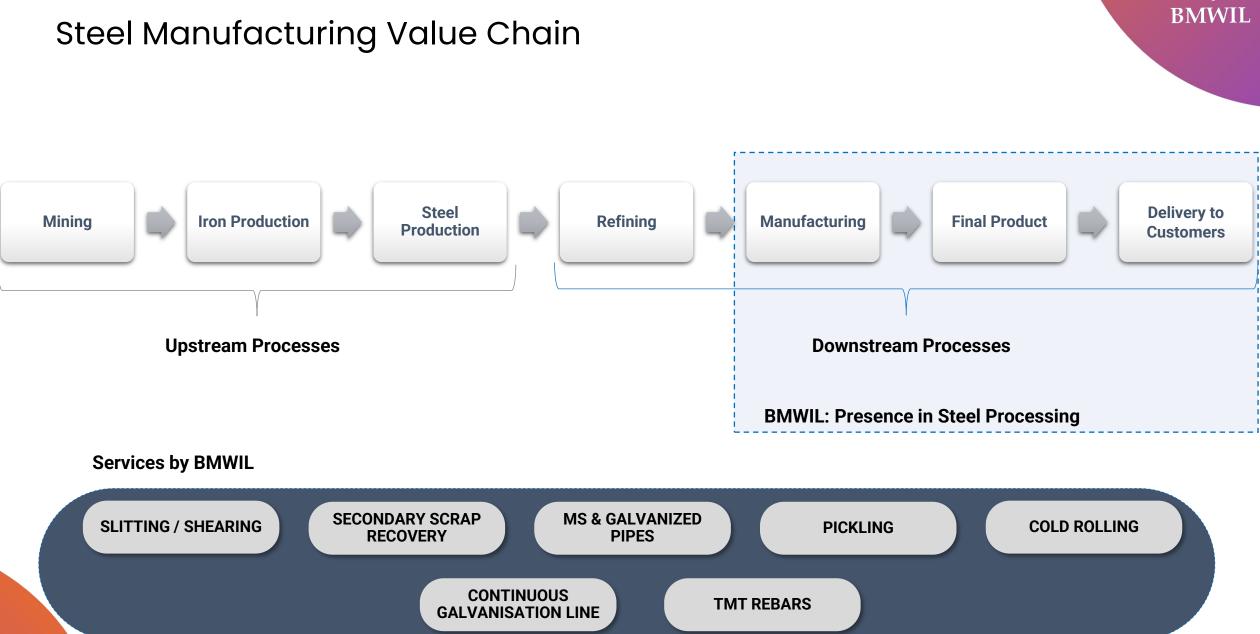
Page No.	Particulars	
3	About BMW Industries	
8	Capacities & Process	
17	Business and Positioning	
24	Growth Drivers	
30	<u>Financials</u>	



BMWIL – One of the listed Steel Manufacturing & Processing players in India







Key Managerial personnel



Mr. Ram Gopal Bansal, Chairman & WTD

Founder Member having more than 40 years of experience in the steel industry. His untiring effort and business acumen have made BMWIL successful



Mr. Harsh Bansal, Managing Director

MBA from Harvard Business School. Experience of over years. Responsible for handling day-to-day operations of the company along with handling business development and finance-related activities



Mr. Vivek Bansal, Managing Director

Bcom from Calcutta university with experience of over 19 years years. Acquired valuable management knowledge from world-renowned institutes. Driving Tube, GP, and TMT business with his practical approach and business acumen



Mr. Abhishek Agarwal, Chief Financial Officer

Qualified Chartered Accounted with experience of more than a decade with the Company. Responsible for the financial activities of the company

EXPERIENCED BOARD

Ms. Monica Chand, Non-Executive Independent Director

Rich experience of over 11 years in Marketing and Administration

Mr. Sunil Kumar Parik, Non-Executive Independent Director

A Qualified CA with over 4 decades of professional experience

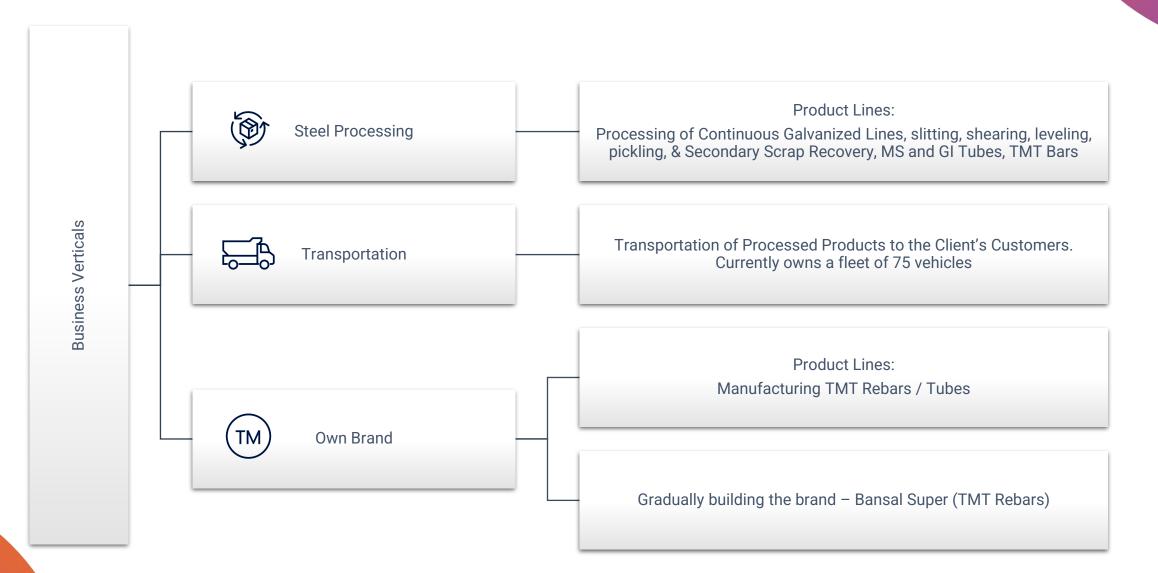
Mr. Rampriya Sharan,

Non-Executive Independent Director

Retired Senior Income Tax bureaucrat with experience of over 4 decades

BMWII

Business Verticals



BMWIL





Capacities & Process

Current Capacity at Glance

Manufacturing Capacity						
Units	Products					
Manifit, Jamshedpur	Slitting & Shearing- 4,50,000 TPA					
Adityapur, Jamshedpur	Secondary Scrap Recovery - 60,000 TPA					
Adityapur, Jamshedpur (Nippon Cryo Pvt Ltd) (100% step down subsidiary)	Galvanised Corrugated Sheets – 1,50,000 TPA					
Adityapur, Jamshedpur	M.S. Black Pipe- 48,000 TPA					
(BMW Iron and Steel Industries Ltd) (100% Step Down Subsidiary)	Galvanized Pipe – 60,000 TPA					
Gamharia, Jamshedpur	HR PO Coils – 4,00,000 TPA Cold Rolling Mill – 2,20,000 TPA Continuous Galvanization – 2,00,000 MTPA					
Argori, Howrah	Slitting – 1,22,000 TPA Rolling Mill (TMT)- 3,30,000 TPA M. S. Black Pipe – 96,000 TPA* *(IN CWIP, Machine Installed, Trial Run Pending)					
Ghusuri, Howrah	M.S. Black Pipe- 40,000 TPA					



Manufacturing Facilities - Jamshedpur

Facility - Gamharia	Capacity
HR PO Coils	4,00,000 TPA
Cold Rolling Mill	2,20,000 TPA
Continuous Galvanization	2,00,000 TPA

Facility - Adityapur	Capacity
MS Black Pipe	48,000 TPA
Galvanized Pipe	60,000 TPA
Secondary Scrap Recovery	60,000 TPA
Galvanised Corrugated Sheets	1,50,000 TPA

Facility - Manifit	Capacity
Slitting & Shearing	4,50,000 TPA







BMWIL







Manufacturing Facilities - Kolkata

Facility - Argori	Capacity		
Slitting	1,22,000 TPA		
Rolling Mill (TMT)	3,30,000 TPA		
MS Black Pipe (CWIP)	96,000 MTPA		





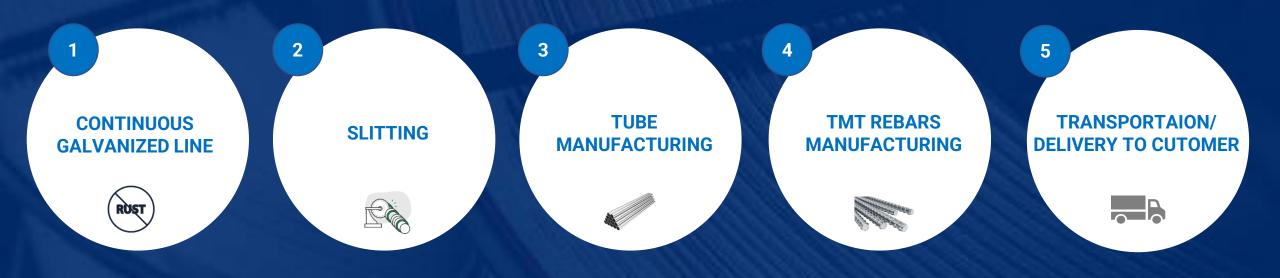
2 Total Number of Plants in Kolkata

Facility - Ghusuri	Capacity
MS Black Pipe	40,000 TPA





Key Process/Services Delivered



Continuous Galvanized Line (CGL)

- Known as CGL#3 Complex in Gamharia, Jamshedpur
- State of Art Continuous Galvanizing Line with a capacity of 2,00,000 TPA
- The Project has been commissioned in December 2013
- Currently, the entire line is committed to TATA Steel for manufacturing of 'TATA Shaktee'

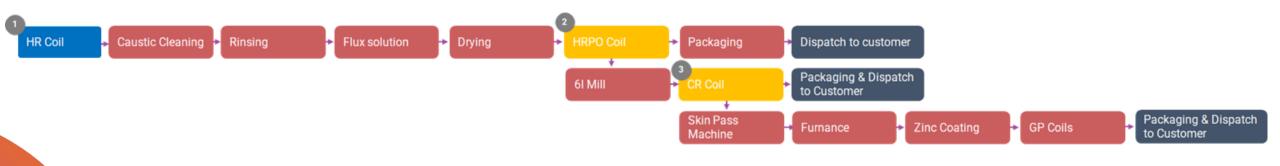




BMWIL

HRPO Coils | FHCR Coils | Galvanized Hard/Soft Coil | Corrugated Sheet


Process - Continuous Galvanizing Line



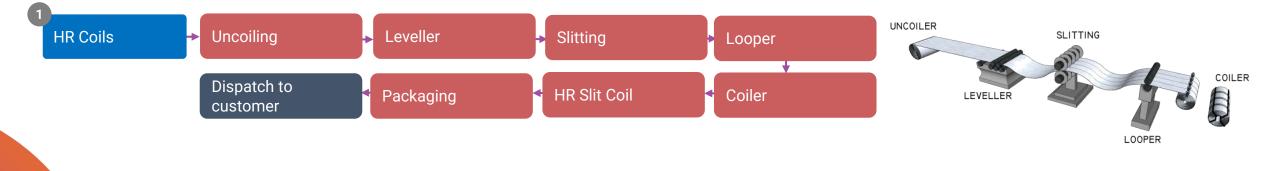
Slitting of HR Coils

Roll slitting is a shearing operation that cuts a large roll of material into narrower rolls

- BMWIL has its slitting facilities at Jamshedpur (Manifit, Jamshedpur and Argori, Howrah)
- The total capacity stands at 5,72,000 tonnes per annum
- Major customer for the process is TATA Steel
- The slitted coils are further utilized for the manufacturing of tubes by customers

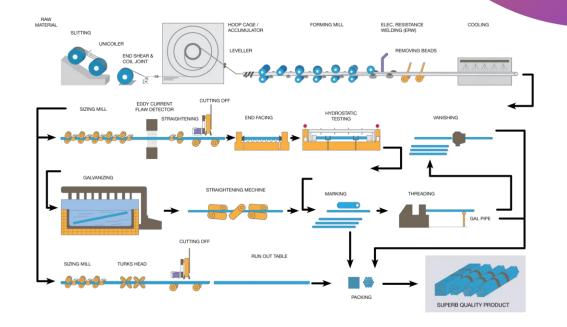


Slitting Process

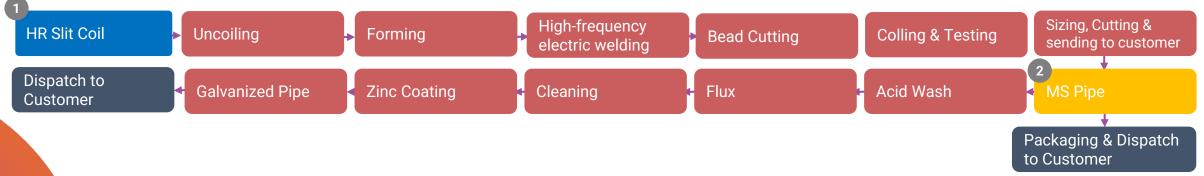


Tube manufacturing and Galvanizing services

- BMWIL has its M.S. Pipe manufacturing facility at Ghusuri, Howrah, and Adityapur, Jamshedpur. Besides this have an MS Pipe capacity at Argori, for which a trial run is pending. Have GI Pipe facility at Jamshedpur.
- Operational Pipe Capacity of 1,48,000 TPA
- MS Pipes are manufactured from the slitted coil and are used for agriculture and irrigation purposes
- Galvanised Pipes are manufactured from MS Pipe are used for plumbing works.



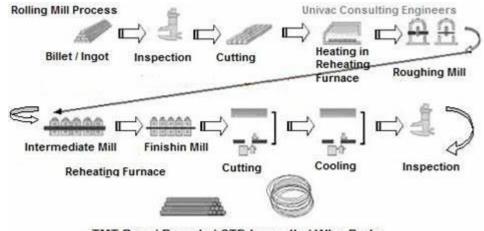
Tube Manufacturing & Galvanizing Process



BMWIL

TMT bars manufacturing Services

- TMT processing facility of 3,30,000 MT tonnes per annum
- Secured long term orders of 3,00,000 MT per annum from TATA steel



TMT Bars / Rounds / CTD bar coils / Wire Rods



TMT Bars manufacturing Process

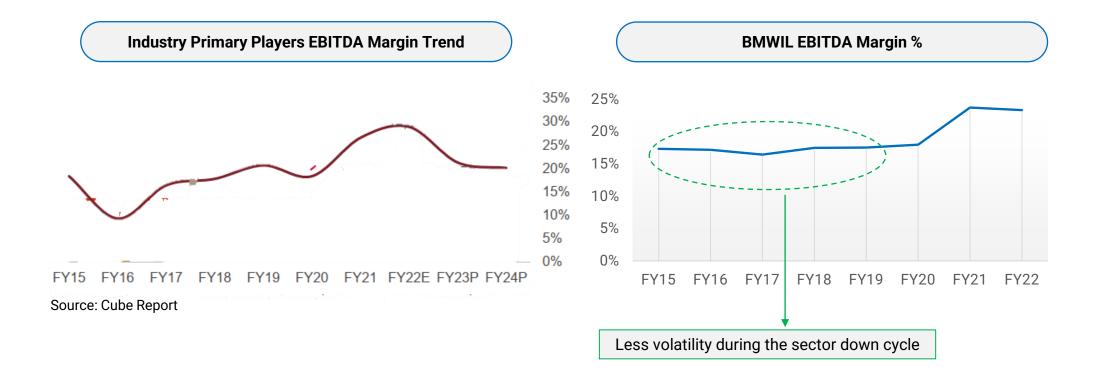




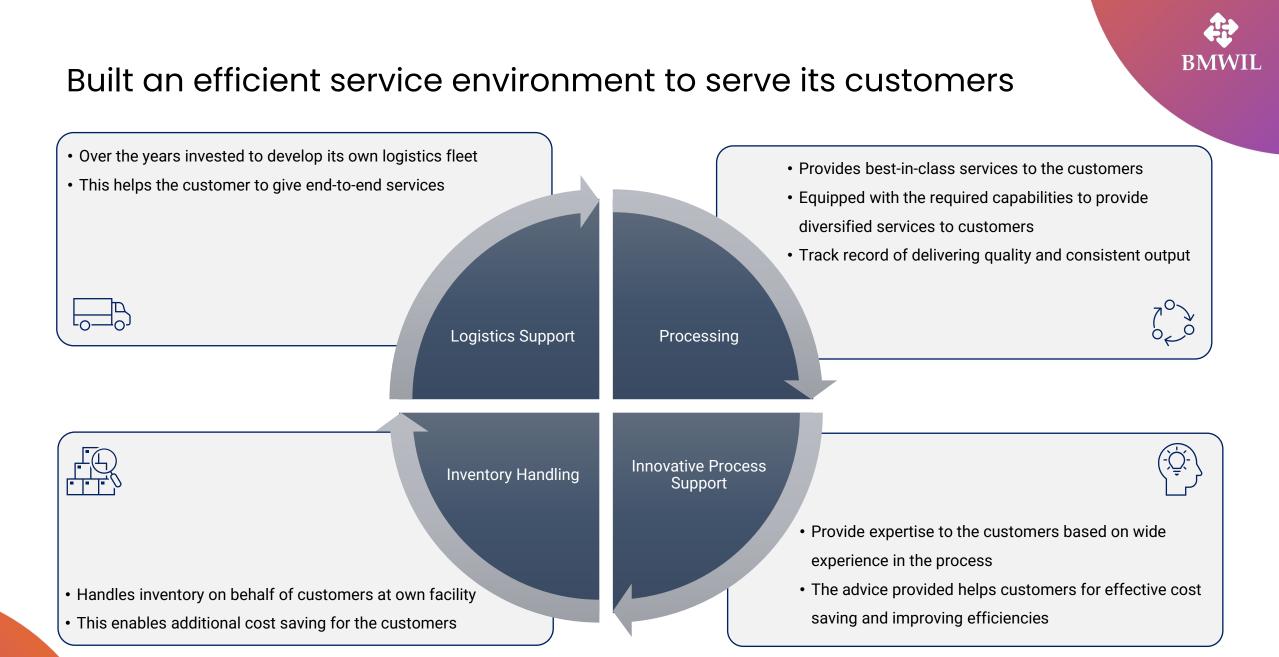
Business and Positioning

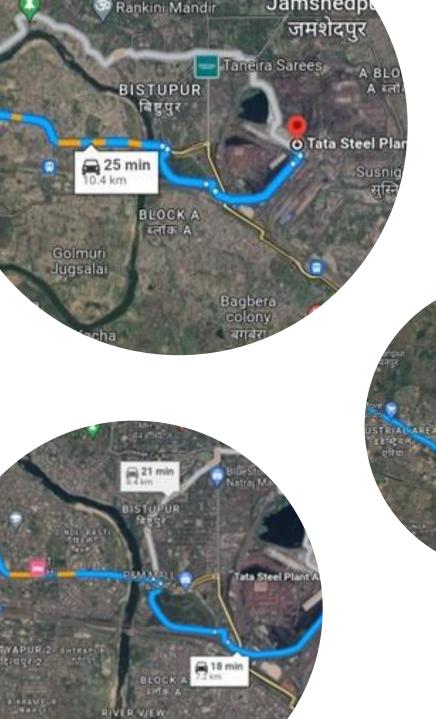
BMWIL

Unique position in value chain of steel industry



BWMIL's nature of business is such that prevents the business from major volatility of the industry cycle and enables it to generate consistent cash flows







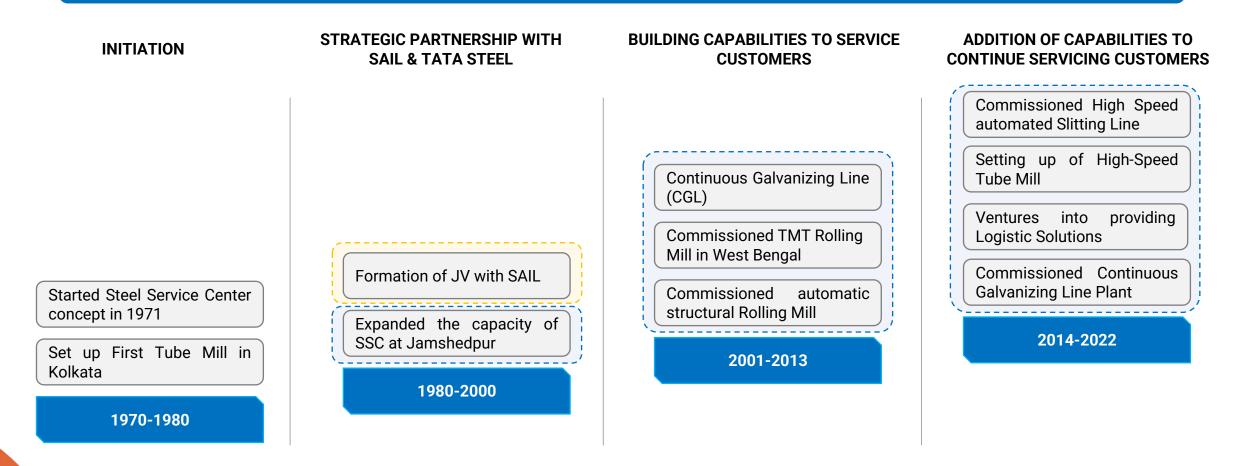
Strategically Located to Serve the Customers

- Strategically Located close to the raw material availability
- Raw materials are readily available, allowing for significant cost savings

BMWIL

 Because the plant is close to raw materials, only finished goods are transferred to clients in diverse regions, resulting in significant transportation cost savings for customers. Established Strong Relationship with customers (1/2)

ESTABLISHED CLIENT RELATIONSHIPS OF +30 YEARS WITH MARQUEE STEEL MANUFACTURING PLAYERS



CONTINUOUS EFFORTS TOWARD IMPLEMENTING SAFETY MEASURES IN THE FACILITIES

BMWIL

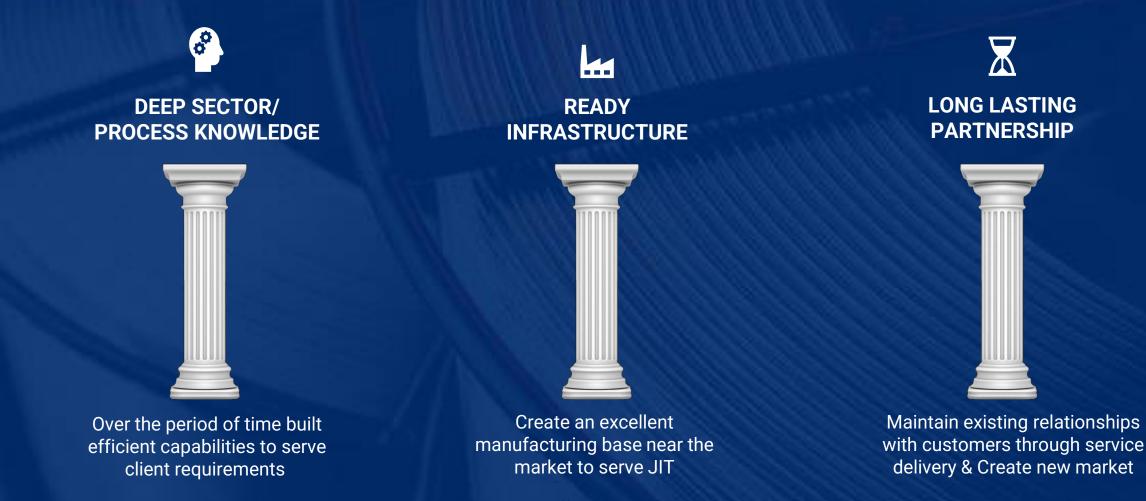
BMWIL

Established Strong Relationship with Key Customers (2/2)

30+ Years of Association	Long association of over 3 decades with Tata Steel Limited (TSL) and during this journey, has set up many processing/manufacturing facilities for TSL	Conversion Income (₹ crores)
Dedicated Continous Galvanization Line	One of its unique and strategic decision was to set up the conversion of Hot Rolled Coils to Galvanised Corrugated (GC) sheets through a continuous galvanizing line. The process involves protective zinc alloy coating to steel, to prevent rusting	385 387 387 328 328 336 346 355
		FY17 FY18 FY19 FY20 FY21 FY22
Capital Expenditure of ₹ 400 crores	A major conversion agent of TSL for the roofing product CGL3 Plant at Jamshedpur plant has been set up to serve TSL's demand for GP/GC sheets with a capital investment of around Rs. 400 crores in 2014	Conversion Income % Total Revenue 82% 83%
Processing of flagship brand	Converts all the Hot Rolled (HR) materials supplied by Tata Steel limited into Galvanised Corrugated (GC) sheets which are sold under their flagship brand 'TATA Shaktee'	63% 42% 41% 47% FY17 FY18 FY19 FY20 FY21 FY22

BMWIL's Business Proposition

Aspire to become a leading outsourced manufacturing solution in the steel industry

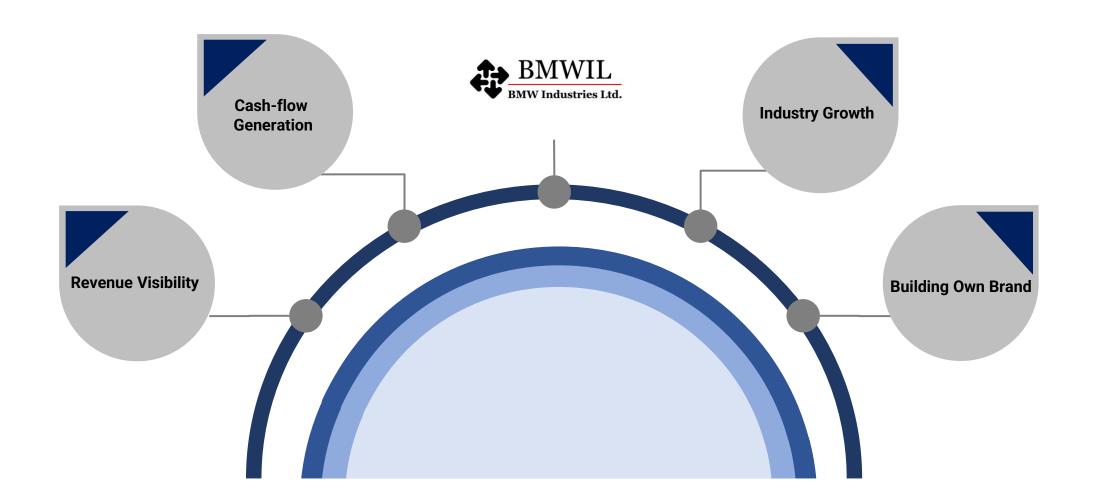






Growth Drivers

Growth Drivers



Revenue Visibility

Agreement for conversion of GP/GC sheets through the continuous galvanizing line, renewed in till 2024

Expected Revenue of Rs. 2,000 crores over the entire contracted period of 5 years*

Key Entry Barriers:

CAPITAL REQUIREMENT	GEOGRAPHICAL ADVANTAGE	RELATIONSHIP	COMPETITIVE COST OF PRODUCTION
Invested Rs. 400 cr to start this line, the current CAPEX required to set up a similar plant is ~Rs. 1,000 crores	Facility is ~5 km in the vicinity of the TSL Plant and additionally BMWIL also provides logistics services to deliver to customers	Has a relationship of +30 years with TSL. Consistency and product quality is maintained at BMWIL facility	Has acquired skills over years that allow it to produce at a highly competitive cost while maintaining consistent quality compared to peers
Agreement to manufacture ~3,00,	000 MTPA TMT Rebars up to 2025		of Rs. 250 crores over the entire f 3 years with PV on Key Consumables
Key Entry Barriers:			

The facility is dedicated to TSL to manufacture products edge main the facility is dedicated to TSL to manufacture products of

QUALITY

Able to serve its customers with high-quality products of constant quality due to its cuttingedge manufacturing facilities and deep focus on process and people.

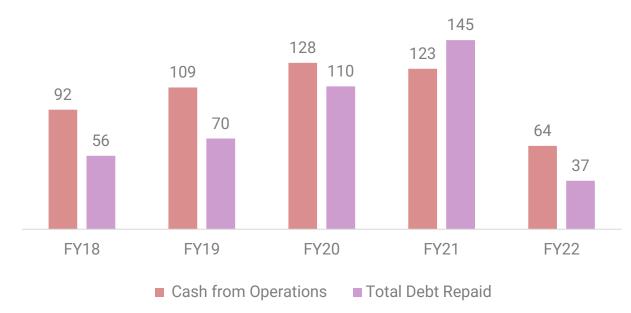
END TO END SERVICES

Provides 360 degree services from manufacturing/ processing to transportation services

TRUSTED PLAYER

BMV

Strong Cashflow Generation



Cashflow Movement

- Invested Rs. 400 crores in 2014 for Continuous Galvanized Line
- Debt Repaid ~Rs. 300 crores over 6+ years (Debt was at Rs. 538 crores as on FY15)
- No Major CAPEX under planning, utilization of underlined capex
- Currently, ~50% Cashflow generated is diverted towards Debt Repayment, the maximum debt to be repaid by FY24

BMV

BMWIL Future Plans to build an own brand Asset Light Model **Establish Brand Value Distribution in Place** and Growing The current Facility of TMT Engaged The distribution network is Rebars is under-utilized. Goldratt as advisors strong & already in place BMWIL cautiously spending Conversion agreement for own on building a reputed brand brand is on place **BANSAL** SUPER 500D EQ-CR TMT REBAR

Harnessing Green Energy

Green Energy to contribute to environmental safety and fulfill the commitment toward its stakeholders.



Green energy protecting against long-term power cost increases

Invest ~Rs. 22 crores for the installation of 4 MW roof-top solar energy panels at NH-6 in Kolkata

Panels - likely to be installed by May 2023 with a payback of around 4 years

Expected to reduce electricity costs drastically from the current Rs.10 per unit to as low as Rs.1 per unit, resulting in substantial cost savings of ~Rs. 4 crores on a yearly basis

BM





Financials

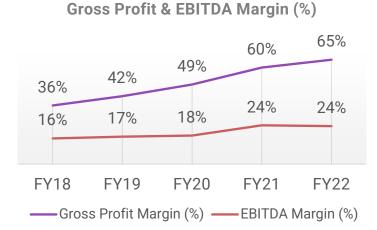
MINIMUM IN IN IN IN IN

Key Financial Highlights (Consolidated) (1/2)

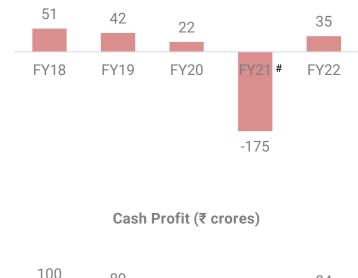
Total Revenue* (₹ crores) 948 829 615 425 420 **FY18 FY19** FY20 **FY21** FY22 **Revenue Mix (%)** 3% 10% 5% 13% 8% 4% 329 44% 829 839 63 **FY18** FY19 **FY20** FY21 **FY22** Conversion Income Sale of Products Transportation & Others

EBITDA (excl Other Income) (₹ crores)





Profit After Tax (₹ crores)



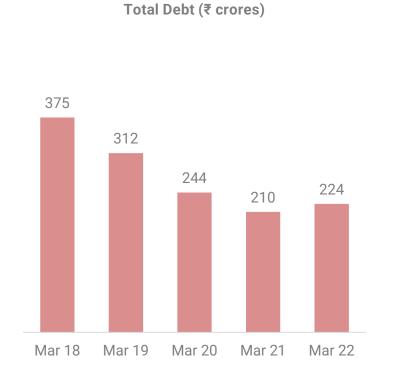


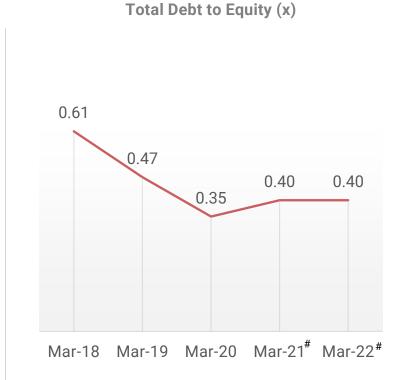
*Revenue is declining largely because the company is reducing its share of low-margin products & concentrating on high-margin segments

Exceptional Loss: Exceptional Items include Rs. 199.07 crores pertaining to an estimated shortfall in the value of inventories, Investments, trade, and other receivables. Further loss of Rs. 39.52 crores arising on discard of property, plant, and equipment including on account of natural calamities

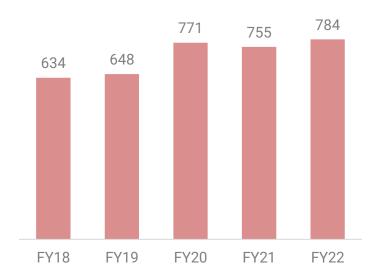
BMWIL

Key Financial Highlights (Consolidated) (2/2)









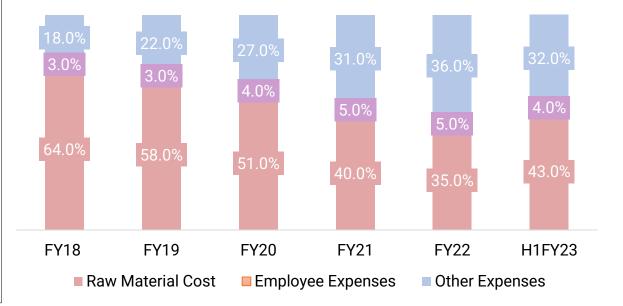
BMWIL

P&L Highlights (1/2)

Consolidated (Rs. Crores)	FY18	FY19	FY20	FY21	FY22	H1FY23
Revenue from operations	948	829	615	398	447	285
YoY Change (%)		-13%	-26%	-35%	12%	32%
Raw Material Cost	604	480	312	160	158	123
Gross Profit	345	348	303	238	289	163
Gross Profit Margin (%)	36%	42%	49%	60%	65%	57%
YoY Change (%)		1%	-13%	-22%	22%	12%
Employee Expenses	24	27	27	20	22	11
Other Expenses	169	181	167	122	162	92
EBITDA	151	141	109	95	105	60
EBITDA Margin (%)	16%	17%	18%	24%	24%	21%
YoY Change (%)		-7%	-23%	-12%	10%	3%
Other income	16	27	16	10	13	4
Depreciation	48	47	47	53	49	25
EBIT	119	121	77	53	69	39
EBIT Margin (%)	13%	15%	13%	13%	15%	14%
YoY Change (%)		2%	-36%	-32%	31%	7%
Financial Charges	47	56	46	29	23	12
PBT	72	65	32	23	46	27
YoY Change (%)		-10%	-50%	-27%	95%	8%
Exceptional Item	0	0	0	-239	0	0
Тах	21	23	10	-40	11	6
Tax Rate	29%	35%	31%	NA	24%	22%
РАТ	51	42	22	-175	35	21
PAT Margin (%)	5%	5%	4%	NA	8%	7%
YoY Change (%)	-	-19%	-47%	NA	NA	-1%

P&L Highlights (2/2)

Common Size	FY18	FY19	FY20	FY21	FY22	H1FY23
Revenue from operations	100%	100%	100%	100%	100%	100%
Raw Material Cost	64%	58%	51%	40%	35%	43%
Gross Profit	36%	42%	49%	60%	65%	57%
Employee Expenses	3%	3%	4%	5%	5%	4%
Other Expenses	18%	22%	27%	31%	36%	32%
EBITDA	16%	17%	18%	24%	24%	21%
Other income	2%	3%	3%	3%	3%	2%
Depreciation	5%	6%	8%	13%	11%	9%
EBIT	13%	15%	13%	13%	15%	14%
Financial Charges	5%	7%	7%	7%	5%	4%
PBT	8%	8%	5%	6%	10%	9%
PAT	5%	5%	4%	-44%	8%	7%



Balance Sheet Highlights (Consolidated)

Assets (Rs. Mn)	Sep-22	Mar-22	Mar-21
Assets			
Non-current Assets			
Property, Plant and Equipment	426.3	432.2	450.1
Capital Work-in-progress	35.5	35.3	37.5
Intangible Assets	0.0	0.0	0.0
Financial Assets	0.0	0.0	0.0
Investments	14.7	14.7	22.1
Other Financial Assets	9.8	9.7	9.0
Deferred Tax Assets (Net)	6.8	6.4	4.8
Other Non-current assets	87.1	73.4	75.4
Total Non-current Assets	580.3	571.9	599.0
Current Assets			
Inventories	135.6	139.0	120.3
Financial Assets	0.0	0.0	0.0
Trade receivables	110.0	110.2	102.8
Cash and cash equivalents	2.1	0.9	0.6
Other Bank balances	5.4	5.4	5.3
Loans	43.3	31.2	18.1
Others	0.7	0.5	0.5
Other current assets	44.3	44.6	50.7
Total Current Assets	341.3	331.9	298.3
Assets Classified as held for sale	3.1	3.1	3.1
Total Assets	924.6	906.8	900.3

Liabilities (Rs. Mn)	Sep-22	Mar-22	Mar-21
Equity			
Equity Share Capital	22.5	22.5	22.5
Other Equity	551.5	530.6	496.5
Non-controlling interest	1.3	1.2	1.0
Total Equity	575.4	554.3	520.0
Non-current Liabilities			
Financial Liabilities			
Borrowings	84.1	81.5	101.4
Lease Liability	17.7	16.9	16.1
Other Financial Liabilities	17.8	17.1	15.4
Provisions	2.6	2.4	1.8
Deferred Tax Liabilities (Net)	27.6	21.7	10.3
Other Non-Current Liabilities	2.6	3.5	5.5
Total Non-current Liabilities	152.4	143.2	150.5
Current liabilities			
Financial Liabilities			
Borrowings	147.2	157.5	161.0
Lease Liability	0.6	0.6	0.4
Operational Suppliers Credit	10.4	17.4	0.0
Trade Payables	19.8	15.5	43.4
Other Financial Liabilities	12.2	11.1	18.2
Other current liabilities	6.5	6.8	5.3
Provisions	0.2	0.2	0.8
Current Tax Liabilities	0.0	0.3	0.7
Total Current liabilities	196.8	209.3	229.8
Total liabilities	349.2	352.5	380.2
Total Equity & Liabilities	924.6	906.8	900.3





BMW Industries Limited

Abhishek Agarwal, CFO investorrelations@bmwil.co.in **Ernst & Young LLP**

Vikash Verma: vikash.verma1@in.ey.com Abhishek Bhatt: abhishek Bhatt:

