

2 August, 2022

BSE Limited
Phiroze Jeejeebjoy Towers
Exchange Plaza, C-1, Block G,
Dalal Street
Bandra Kurla Complex, Bandra (East)
Mumbai 400 001
Mumbai - 400 051
Scrip Code: 543489
Trading Symbol: GATEWAY

Sub: Investor Presentation

Please find attached the Investor Presentation for the quarter ended 30th June, 2022.

Kindly take the information on record.

Thanking You,

Yours faithfully,

For GATEWAY DISTRIPARKS LIMITED (formerly known as Gateway Rail Freight Limited)

ANUJ KALIA

COMPANY SECRETARY

Encl: a/a



Investor Presentation
June 2022

Safe Harbor



This presentation and the accompanying slides (the "Presentation"), which have been prepared by **Gateway Distriparks Limited** (the "Company"), have been prepared solely for information purposes and do not constitute any offer, recommendation or invitation to purchase or subscribe for any securities, and shall not form the basis or be relied on in connection with any contract or binding commitment what so ever. No offering of securities of the Company will be made except by means of a statutory offering document containing detailed information about the Company.

This Presentation has been prepared by the Company based on information and data which the Company considers reliable, but the Company makes no representation or warranty, express or implied, whatsoever, and no reliance shall be placed on, the truth, accuracy, completeness, fairness and reasonableness of the contents of this Presentation. This Presentation may not be all inclusive and may not contain all of the information that you may consider material. Any liability in respect of the contents of, or any omission from, this Presentation is expressly excluded

Certain matters discussed in this Presentation may contain statements regarding the Company's market opportunity and business prospects that are individually and collectively forward-looking statements. Such forward-looking statements are not guarantees of future performance and are subject to known and unknown risks, uncertainties and assumptions that are difficult to predict. These risks and uncertainties include, but are not limited to, the performance of the Indian economy and of the economies of various international markets, the performance of the industry in India and world-wide, competition, the company's ability to successfully implement its strategy, the Company's future levels of growth and expansion, technological implementation, changes and advancements, changes in revenue, income or cash flows, the Company's market preferences and its exposure to market risks, as well as other risks. The Company's actual results, levels of activity, performance or achievements could differ materially and adversely from results expressed in or implied by this Presentation. The Company assumes no obligation to update any forward-looking information contained in this Presentation. Any forward-looking statements and projections made by third parties included in this Presentation are not adopted by the Company and the Company is not responsible for such third party statements and projections.



Business Overview

India's Leading Integrated Intermodal Logistics Company



Services across the value chain of intermodal logistics

Network of 9 ICDs and CFSs, connected to maritime ports across India Strategically located to serve all the major industrial & manufacturing zones of India

Large fleet of trainsets and trailers capable for carrying 20 ft, 40 ft and Reefer containers Large equipment base comprising of reach stackers, empty handlers, hydra cranes, forklifts, and intra transfer vehicles

Reliability in Rail
Freight movement,
facilitated by the DFC,
to drive growth in
container movement
by rail

Railway linked Inland Container Depots (ICD)





ICDs catering to the EXIM business are located at Gurgaon, Faridabad, Ludhiana and Viramgam (near Ahmedabad, Gujarat) with combined installed capacity of 650,000 TEUs & 31 train-sets



Company operates
rail-linked
transportation
services for EXIM
containers between
its four ICDs and the
key ports of JNPT,
Mundra and
Pipavav



A strong early
mover advantage
in ICD business,
catering to northern
markets (market
share of 14% in NCR
and 35% in
Ludhiana)



ICD volumes set to get a major thrust with commissioning of Western DFC due to improved reliability of freight transport by rail and shift in modal share from road to rail




All ICDs have
adequate land bank
to double the
capacity as volumes
scale up - providing
enormous
scalability for longterm growth

Container Freight Stations (CFS)




Company operates **five CFSs with total capacity of 536,000 TEUs** which caters to JNPT and key southern ports of Chennai, Visakhapatnam, Kochi and Krishnapatnam



Offer various services like transportation, storage, bonded & general warehousing, empty handling & storage, refer containers, and other VAS



The important sources of revenue in the CFS business include handling & transport, terminal services, warehousing, and other VAS



Company has been **consolidating its performance** in the CFS segment by
divestment and by letting go of
unprofitable business



Service Offering



Rail Transportation

- Operate 31 rakes of which 21 are owned
- License to operate on Pan India Railways Network
- Regular services between JNPT, Mundra, Pipavav and hinterland ICDs in North India
- Dedicated EXIM Train services
- Reefer container services



Container Freight Services

- Provide all Services of CFS:
 - for handling containers &
 - o for Customs clearance
- RFID enabled Bonded, Domestic and empty container yards
- Container maintenance & repair facilities
- Equipment base: Reach stackers, Empty Handlers, Hydra Cranes, Forklifts, Intra Transfer Vehicles



Warehousing

- General, Bonded and Domestic CT-PAT Compliant warehousing
- Racking facilities available with adequate forklift equipment
- Inventory Management
- Customized solutions like Variable Pressure Clamp Forklifts, Garment on Hangar, Palletizing /unitizing and Shrink Wrapping



Last Mile Transportation

- Provide pickup and delivery to/ from the port and Customer's factory
- GPS enabled tracking: containers tracked through GPS thereby providing the customers transparency through Online Portal
- Owned fleet of over 398 trailers with capacity to carry both 20 & 40 feet containers



Business Flow Chart



Export Business















Port

Factory

Customs Clearance





Port

Rail Transportation



Road Transportation













Factory



- Act as concentration points for long distance cargoes and its unitisation
- Provide secure storage facility at warehouses in CFS/ ICD
- · Transit facility service
- Customs clearance facility available near the centres of production and consumption
- Availability of handling, storage and value added services at same location Including aggregation of cargo for Less than Container Load (LCL)
- Optimisation in transportation and inventory cost
- Acts as a point of service for shipping line to deal with their trade

Need for ICD / CFS

Strategically Located Facilities





ICD Terminals	Land (Acres)	Design Capacity (TEU's)	Installed Capacity (TEU's)
Garhi Harsaru, Gurgaon	90	5,00,000	2,50,000
Sahnewal, Ludhiana	60	3,00,000	1,50,000
Piyala, Faridabad	65	3,00,000	1,50,000
Viramgam, Ahmedabad	40	2,00,000	1,00,000

Rail-ICD's located in the North West region of the country, which contributes to majority of container traffic on west coast

CFS Terminals	Land (Acres)	Installed Capacity (TEU's)
Nava Sheva, Mumbai	35	2,16,000
Chennai	30	1,50,000
Krishnapatnam	48	50,000
Kochi*	6.5	50,000
Visakhapatnam	25	70,000

CFS business located in areas that are prominent hubs for EXIM traffic and account for major part of container movement

Strong Asset Base



Key Metrics

• **ICD Capacity** – 650,000 TEUs p.a.

- **CFS Capacity** 536,000 TEUs p.a.
- Close & Open Total Warehouse Capacity ~1,60,000 sq. mt.
- Reefer Plug Points 500
- Employee Strength ~590

Equipment Bank

- **Train Sets** 31 (21 owned)
- Tractor Trailers 531
- Reach Stackers 50
- Hydra Cranes 9

Train Sets



Tractor Trailers



Reach Stackers



Forklifts



Hydra Cranes



Capex Plans



 Capex of Rs. 250 crore over the next two years

 GDL plans to invest in Rail linked satellite terminals in North India

• Satellite terminals will enable aggregation of cargo through its flagship terminal Garhi Harsaru



Company plans to setup 2 terminals in next two years

> Have plans to increase high capacity / high speed rail fleet to 40 plus trains

Future Ready



Healthy Balance Sheet

> Stronger asset base, with large cash reserves and Net Debt:EBITDA ratio of 0.86 (on TTM basis)



DFC Benefits

> Commissioning of Rewari-Palanpur stretch could benefit customers by operation of longer, heavier and faster train services which will improve operational efficiency



Strategically Located Asset Base

- > Company's long-term strategy for Rail business involves organic & inorganic growth
- > Help increase containerization of cargo in India
- > Improving Capacity Utilization



New Capex

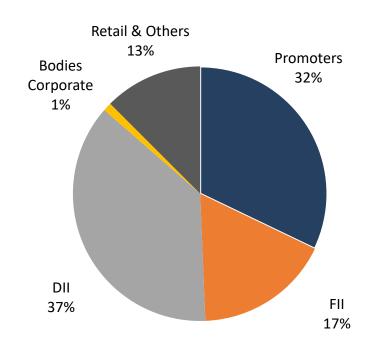
- > Plans to add 2 satellite terminals in northern region over next few years to improve reach and market share
- > Capex plan of ~Rs. 250 crs
 - 2 new locations
- Increase capacity in existing locations
- Equipments
- Warehouses in existing locations

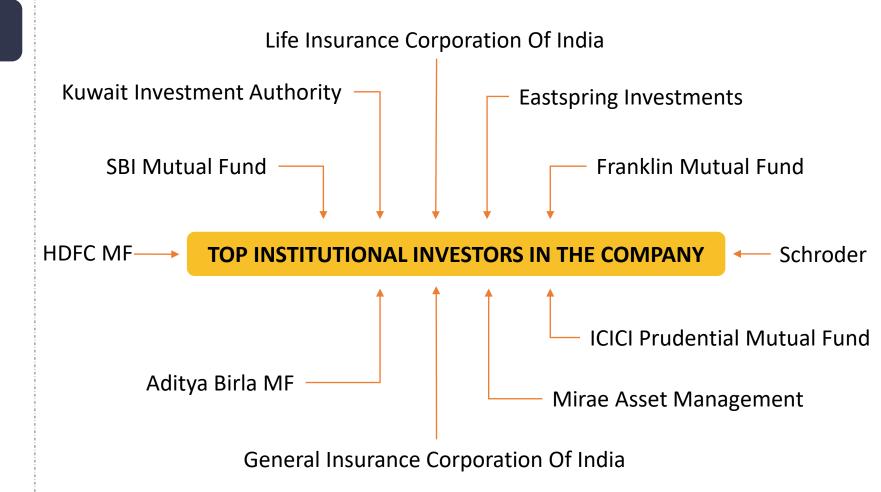


Shareholding Information



Shareholding Pattern June 2022





Promoter Group





Mr. Prem Kishan Dass Gupta Chairman And Managing Director



Mr. Ishaan Gupta
Joint Managing Director



Mr. Samvid Gupta Joint Managing Director

Board of Directors





Mr. Prem Kishan Dass Gupta Chairman And Managing Director



Mr. Ishaan Gupta
Joint Managing Director



Mr. Samvid Gupta Joint Managing Director



Mr. Anil Aggarwal Independent Director



Mr. Arun Kumar Gupta Independent Director



Ms. Vanita Yadav Independent Director

Snowman Logistics Limited - An associate company



01

Snowman Logistics Limited, an associate company of GDL (40.25% stake), is the largest integrated temperature-controlled logistics service provider in India.

02

Snowman has a nationwide network of temperature controlled warehouses, and a large fleet of refrigerated vehicles. It also operates dedicated warehouses for large e-commerce companies.

03

Snowman provides chain management for pharma, vaccines, e-commerce, quick service restaurants, seafood, poultry, dairy, batteries, industrial products, and it continues to expand in new locations.

04

For more information, <u>click Here</u> to visit the company's website or <u>click Here</u> to access the company's investor presentation






Railway Business – At an Inflection Point











Viramgam Terminal



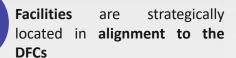








Renewed Focus



footprint Strong across Northwest India with state-ofthe-art 4 intermodal terminals with superior infrastructure and technology

Facilities built on owned land banks with scope for further expansion at existing locations

Operates regular container train services to the Nhava Sheva, Mundra & Pipavav ports

All major shipping lines these operate from terminals

Strategically located at the Garhi Harsaru and also the



Largest Private Player

With a fleet of 31 train sets and 531 owned road trailers at its terminals, GDL is the Largest Private Player in Container Rail Segment

Bought stake from Blackstone in March 2019, thereby renewing its focus on the Railway business

confluence of double-stack route of its flagship hub at **Mundra & Pipavav ports**

Rail Linked ICD Infrastructure



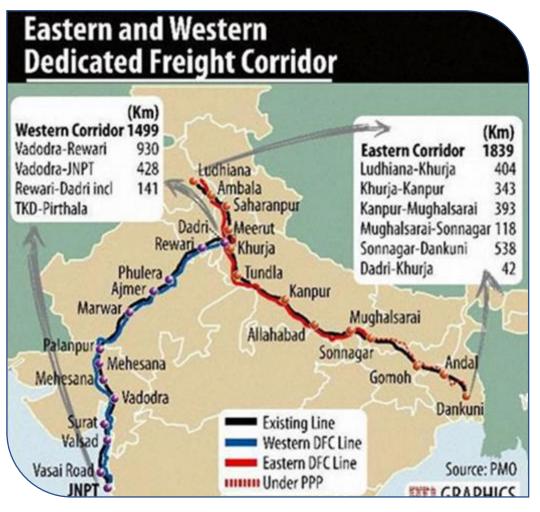
	Garhi Harsaru, Gurugram	Piyala, Faridabad	Sahnewal, Ludhiana	Viramgam, Ahmedabad
Land (Acres)	90	65	60	40
Installed Capacity (TEU's)	2,50,000	1,50,000	1,50,000	1,00,000
Design Capacity (TEU's)	5,00,000	3,00,000	3,00,000	2,00,000
Warehouse Capacity (in Sq. mtr.)	21,500	14,370	4,500	2,400
Bonded Warehouse	Yes	Yes	Yes	Yes
Reefer Points	Yes	Yes	Yes	Yes
Train Services	Daily Service to Mundra and Pipavav Alternate Day Service to Nhava Sheva			-
Coverage	North India Hub; NCR, Haryana, Uttarakhand, Uttar Pradesh particularly Gurgaon, Manesar, Bhiwadi, Bawal, Dharuhera industrial areas	Delhi Agra Industrial belt including Faridabad, Palwal, NOIDA, Greater Noida	Punjab, Haryana, Jammu & Kashmir, Himachal Pradesh, Chandigarh, Uttrakhand and Uttar Pradesh	Second Hub in western part closer to the Port locations
Market Share	~13	~13%		-

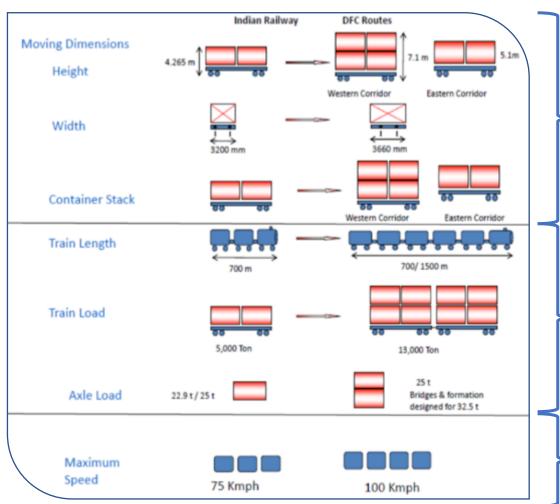
Revenue Streams Rail Freight **Terminal Handling Storage charges** 3 **Road Freight** 4



Western Dedicated Freight Corridors (DFC) – A Game Changer







Operational & Cost efficiencies

Shift from Road transportation to Rail transportation

Transit
Assurance

Dedicated Freight Corridors (DFC) – A Game Changer



Game Changer

The commissioning of Dedicated Freight Corridors (DFC) will entirely change the dynamics of the Container Rail Business



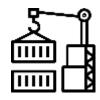
Increase in Average Speed

DFCs will result in higher asset turnaround due to a two times increase in the average speed



Increase in Volumes

Rail freight volumes will increase considerably due to double-stacking of containers



Benefits

Operational efficiency will improve due to the abovementioned factors thereby benefiting the customers



DFC to boost Rail led ICDs





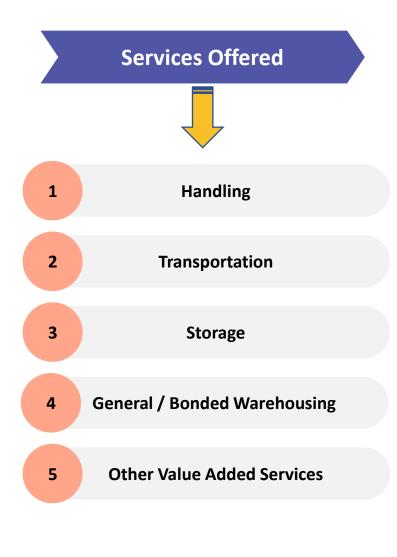
- Rewari Madar (Ajmer) route
 inaugurated on 7th January 2021
- Once Madar (Ajmer) Palanpur route is under operational trials. This should increase productivity of operators by 10%
- Once the entire western DFC route get operational, it will lead to improvement in turnaround time and efficiency of operations



Container Freight Station (CFS) – Robust Infrastructure



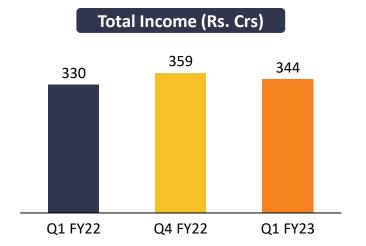
	Nava Sheva, Mumbai	Chennai	Vishakhapatnam	Kochi	Krishnapatnam
Area	 Plot area of ~1,41,700 sqmt; Paved area: 87,000 sqmt; Covered warehouse area: 43,000 sqmt 	 Paved area: 6,00,000 sqft Covered warehouse area: 70,000 sqft 	60,000 sqmt • Open yard for	~26,300 sqmt • Covered area of	 Land area ~93,000 acres Paved area 2,15,600 sqft
Capacity (TEU's)	216,000	1,50,000	70,000	50,000	50,000
Warehouse Capacity (in Sq. mtr.)	~43,000	6,500	3,000	1,000	~4,600
Bonded Warehouse	Yes	Yes	No	No	Yes
Reefer Points	Yes	Yes	Yes	Yes	Yes

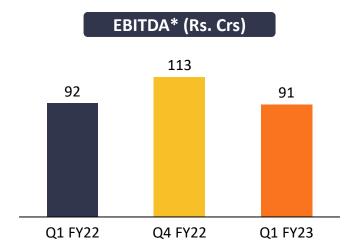


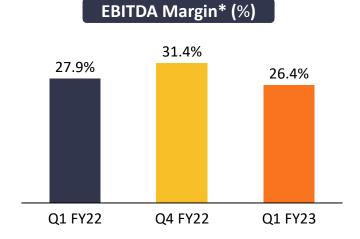


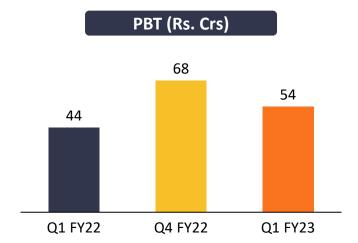
Financial highlights - Quarter

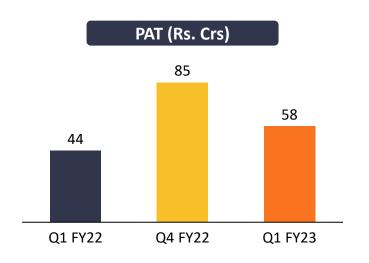


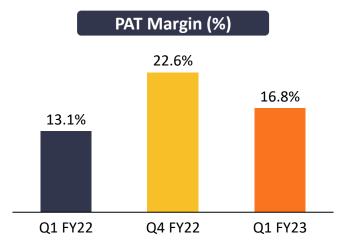






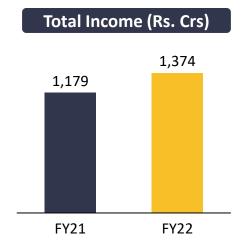


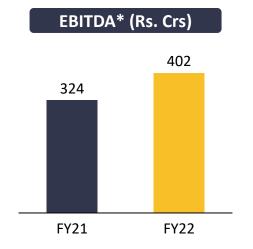


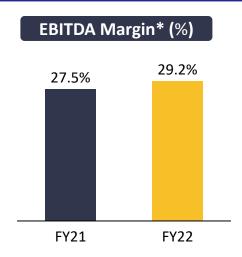


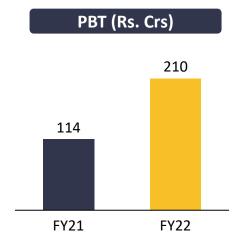
Financial highlights – FY22

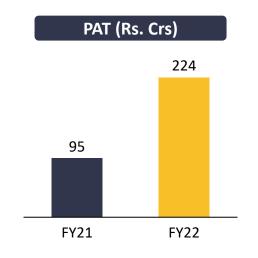


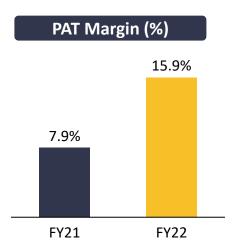












Quarterly Profit & Loss Statement



Particulars (Rs. Crs)	Q1 FY23	Q1 FY22	Y-o-Y	Q4 FY22	Q-o-Q
Revenue from Operations	343.8	329.6	4%	359.1	-4%
Other Income	3.5	2.7		18.0	
Total Income	347.2	332.2	5%	377.0	-8%
Operating Expenses	214.1	203.3		218.2	
Employee Expenses	16.8	15.8		19.8	
Other Expenses	25.5	21.4		26.1	
EBITDA	90.9	91.8	-1%	112.9	-20%
EBITDA Margin (%)	26.4%	27.9%	-142 bps	31.4%	-500 bps
Depreciation	25.5	32.5		28.9	
EBIT	65.4	59.3	10%	84.0	
Finance Cost	11.8	16.0		16.2	
Share of Profit/ (Loss) from Associate or JV	0.8	0.3		0.0	
Profit before Tax	54.3	43.6	25%	67.8	-20%
Profit before Tax Margin (%)	15.6%	13.1%	252 bps	18.0%	-233 bps
Tax	-4.1	0.0		-17.4	
Profit After Tax	58.5	43.6	34%	85.2	-31%
PAT Margin (%)	16.8%	13.1%	372 bps	22.6%	-577 bps
EPS (in Rs.)	1.17	0.87		1.70	

Profit & Loss Statement



Particulars (Rs. Crs)	FY22	FY21	Y-o-Y
Revenue from Operations	1,373.7	1,179.3	16%
Other Income	33.2	11.3	
Total Income	1,406.8	1,190.7	18%
Operating Expenses	843.3	710.2	
Employee Expenses	65.8	67.6	
Other Expenses	96.0	88.6	
EBITDA	401.7	324.3	24%
EBITDA Margin (%)	29.2%	27.5%	174 bps
Depreciation	127.7	131.4	
EBIT	274.0	192.9	42%
Finance Cost	64.7	79.5	
Share of Profit/ (Loss) from Associate or JV	0.8	0.1	
Profit before Tax	210.1	113.5	85%
Profit before Tax Margin (%)	14.9%	9.5%	541 bps
Tax	-13.7	19.0	
Profit After Tax	223.8	94.5	137%
PAT Margin (%)	15.9%	7.9%	797 bps
EPS (in Rs.)	4.48	1.89	

Balance Sheet



ASSETS (Rs. Crs)	31-Mar-22	31-Mar-21
NON-CURRENT ASSETS	2,105.3	2,135.5
Property, Plant and Equipment	1,346.7	1,358.6
Capital Work In-Progress	10.1	29.1
Right to use assets	124.6	165.5
Intangible Assets	318.5	321.0
Equity Investment in associate	141.1	140.3
Financial Assets		
Investments	0.0	0.0
Others	25.1	22.0
Deferred Tax Assets (net)	83.4	53.2
Income tax assets (net)	29.9	21.4
Non-Current Assets	25.9	24.4
CURRENT ASSETS	329.2	266.5
Contract Assets	4.4	5.0
Financial Assets		
Investments	0.0	0.0
Trade receivables	118.5	130.0
Cash and cash equivalents	189.7	91.7
Bank balances other than Cash	0.7	21.3
Other Financial Assets	3.7	4.9
Other Current Assets	12.3	13.7
Asset classified as held for sale	0.0	0.0
TOTAL ASSETS	2,434.6	2,402.0

EQUITY AND LIABILITIES (Rs. Crs)	31-Mar-22	31-Mar-21
EQUITY	1,646.6	1,484.6
Equity Share capital	499.6	499.6
Other equity	1,137.1	975.2
Non-Controlling Interests	9.8	9.8
NON-CURRENT LIABILITIES	456.2	587.3
Financial Liabilities		
Borrowings	338.9	448.8
Lease Liability	98.0	117.2
Provisions	1.3	1.3
Employee Benefit Obligation	9.6	12.4
Government Grants (EPCG)	1.4	2.4
Deferred tax liabilities (Net)	7.0	5.2
CURRENT LIABILITIES	331.8	330.1
Contract Liabilities	8.2	10.7
Financial Liabilities		
Borrowings	164.2	115.7
Trade Payables	94.2	96.5
Lease Liability	18.4	36.3
Other Financial Liabilities	3.6	21.0
Employee Benefit Obligation	23.9	22.6
Government Grants (EPCG)	1.0	1.2
Other Current Liabilities	15.7	14.1
Income Tax Liability (net)	2.6	12.2
TOTAL EQUITY & LIABILITIES	2434.6	2,402.0

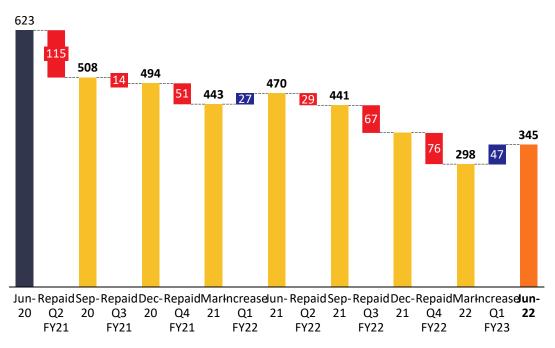
Deleveraging Balance Sheet

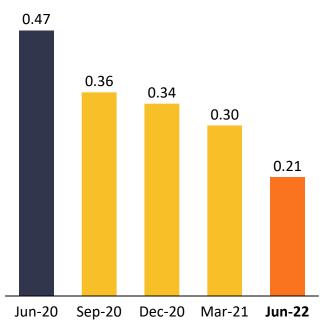


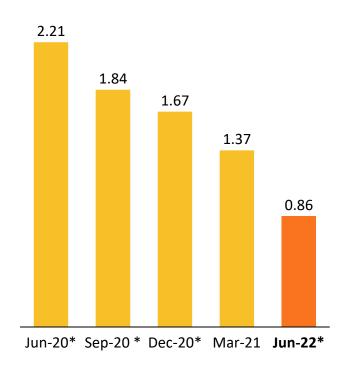


Net Debt: Equity (X)

Net Debt: EBITDA (X)



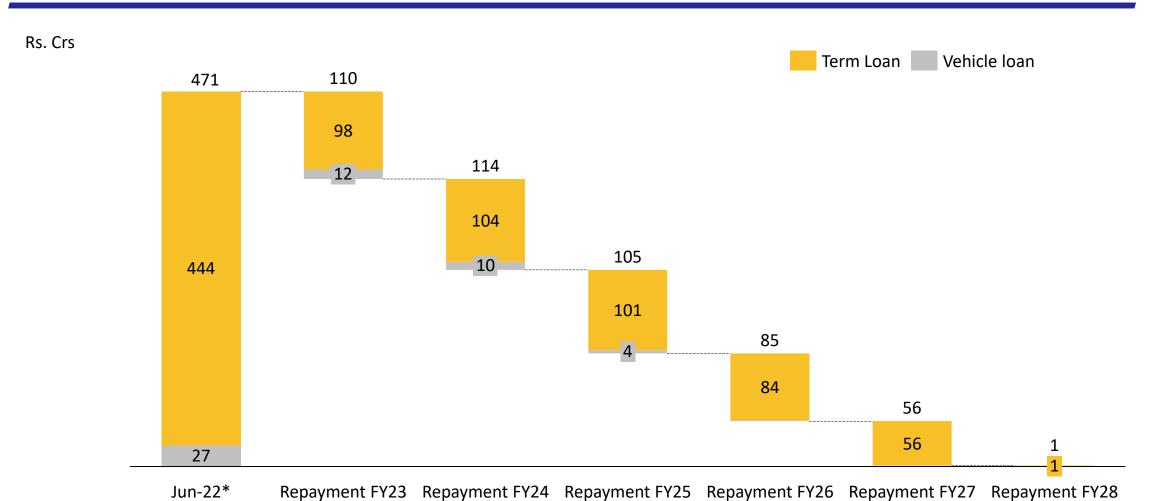




^{* -} EBITDA calculated on TTM basis

Gross Debt Payment Schedule





^{* -} Excluding Cash Credit and Others

Note: Company has fully redeemed NCD of Rs. 280 crore on 28th March 2022



For further information, please contact



$SGA \underline{\hbox{Strategic Growth Advisors}}$

Company:	Investor Relations Advisors :
Gateway Distriparks Limited CIN - U60231MH2005PLC344764	Strategic Growth Advisors Pvt. Ltd. CIN - U74140MH2010PTC204285
Mr. Sandeep Kumar Shaw sandeep.shaw@gatewaydistriparks.com	Mr. Jigar Kavaiya / Mr. Parin Narichania jigar.kavaiya@sgapl.net / parin.n@sgapl.net +91 9920602034 / +91 9930025733
www.gatewaydistriparks.com	www.sgapl.net