K.P.R. MILL LIMITED

Corporate Office: 1st Floor Srivari Shrimat, 1045, Avinashi Road, Coimbatore - 641018. India ©: 0422-2207777 Fax: 0422-2207778

28.04.2022

The Listing Department BSE Limited 1st Floor, Rotunda Buildings, PhirozeJeejeebhoy Towers, Mumbai - 400 001. The Listing Department
National Stock Exchange of India Ltd
Exchange Plaza, Plot: C/1, G Block,
Bandra-Kurla Complex, Bandra (E),
Mumbai - 400 051.

SCRIP CODE: 532889

SYMBOL: KPRMILL

Dear Sir.

Sub: Investor Presentation for the Quarter / year ended 31.03.2022

Ref: Disclosure of Material Events

Pursuant to Regulation 30(6) of the Securities and Exchange Board of India (Listing Obligations and Disclosure Requirements) Regulations, 2015 the Investor Presentation for the Quarter / year ended 31st March, 2022 is uploaded in our Company website www.kprmilllimited.com and being filed with the exchanges.

This is for your kind information and dissemination.

Thanking you,

Yours faithfully

For K.P.R. Mill Limited

Kandasw Digitally signed by Kandaswamy P Date: 2022.04.28 10:30:35 +05'30'

P. Kandaswamy
Company Secretary

Encl: As above



Safe Harbor



This presentation and the accompanying slides (the "Presentation"), which have been prepared by KPR Mill Limited (the "Company"), have been prepared solely for information purposes and do not constitute any offer, recommendation or invitation to purchase or subscribe for any securities, and shall not form the basis or be relied on in connection with any contract or binding commitment whatsoever. No offering of securities of the Company will be made except by means of a statutory offering document containing detailed information about the Company.

This Presentation has been prepared by the Company based on information and data which the Company considers reliable, but the Company makes no representation or warranty, express or implied, whatsoever, and no reliance shall be placed on, the truth, accuracy, completeness, fairness and reasonableness of the contents of this Presentation. This Presentation may not be all inclusive and may not contain all of the information that you may consider material. Any liability in respect of the contents of, or any omission from, this Presentation is expressly excluded.

Certain matters discussed in this Presentation may contain statements regarding the Company's market opportunity and business prospects that are individually and collectively forward-looking statements. Such forward-looking statements are not guarantees of future performance and are subject to known and unknown risks, uncertainties and assumptions that are difficult to predict. These risks and uncertainties include, but are not limited to, the performance of the Indian economy and of the economies of various international markets, the performance of the textile industry in India and world-wide, competition, the company's ability to successfully implement its strategy, the Company's future levels of growth and expansion, technological implementation, changes and advancements, changes in revenue, income or cash flows, the Company's market preferences and its exposure to market risks, as well as other risks. The Company's actual results, levels of activity, performance or achievements could differ materially and adversely from results expressed in or implied by this Presentation. The Company assumes no obligation to update any forward-looking information contained in this Presentation. Any forward-looking statements and projections made by third parties included in this Presentation are not adopted by the Company and the Company is not responsible for such third party statements and projections.

Manufacturing Facilities



Sathyamangalam Karumathampatti Neelambur Arasur Tamil Nadu Tirupur Thekkalur Chengapalli, Tirupur Perundurai Tirunelveli, Tenkasi, Theni & Coimbatore Bijapur & Afsalpur, Karnataka

Spinning Spinning, Compact, P.C, Melange, **Color Melange and Knitting** Spinning, Knitting and Vortex-Viscose yarn Spinning, Knitting & Garmenting Garmenting Garmenting, **Printing & Embroidery** Garmenting **Processing & Fabric Printing** Windmills

Co-gen cum Sugar and Ethanol

Yarn: 1,00,000 MT Viscose Yarn: 4,000MT Fabric: 40,000 MT **Garments: 157 million Garments Processing:** 25,000 MT **Fabric Printing:** 7500 MT Windmills: 61.92 MW

An Overview



- One of the largest vertically integrated textile player with presence across the entire value chain from "fibre to fashion"
- Best quality cotton 'Shankar 6' used as the raw material for consistent quality
- Strategic investment in Wind Power Projects & Co-gen plant for captive consumption
- Marquee relationships with more than 1,200 regular domestic clients for yarn and fabric and around 60 Countries for garments
- Trendsetting welfare policies including higher education facilities for employees & various CSR activities
- An exemplary and massive ETP in its Processing Unit to treat 5 Million litres a day
- Quality initiatives and consistent technology up-gradation secured several International Accreditations
- With 115 million Knitted Garments capacity, KPR has become one of the largest Apparel Manufacturers in India. Established New Garment facility with a capacity to produce 42 Million knitted garments per annum, ramping up is in progress.
- Expansion of Sugar, Co-gen and Ethanol production capacity with 10,000 TCD, 50 MW and 230 KLPD
- Eco-friendly Processing facility and sophisticated high resolution printing facility
- Retail segment 'FASO' 100% Organic Cotton Men's innerwear Sportswear and Athleisure
- To enlarge export activities established a Company at Singapore

Presence across the textile value chain



- One of the largest yarn manufacturers in India
- Entire yarn capacity upgraded to value added yarn(Compact, Melange, Color Melange, PC, Slub, Grindle & Vortex yarn)
- 29% captively consumed to manufacture value added Products
- Revenue contributes 37% to total sales

Fabric

- Revenue contributes 6% to total sales
- Around 61% captively consumed to manufacture value added products.
- Major Buyers Knitted
 Apparel Export Manufacturers

- One of the largest Knitted garment manufacturer
- Revenue contributes 40% to total sales
- Exporting to over 60 Countries
- Key export markets Europe, Australia & USA.
- Retail segment : FASO' 100%
 Organic Cotton Men's wear

Knitted Garments

Yarn

Key competitive advantages



Strong Fundamentals

- Rich exposure in textile and apparel Industry
- Consistent better performer even during tough times and growth driven entity
- Dividend track record since listing

Largest vertically Integrated Apparel Manufacturer strategically located

- Assuring superior quality products meeting market requirement
- On time delivery An essential factor for market reputation
- Facilities located within a 50 KM radius of Tirupur, the largest apparel manufacturing cluster in Asia
- Proximity to buyers helps to reduce the material handling costs and facilitates immediate feedback
- Utilize the key technical personnel across all plant sites

Strategic Investment in Green Power

- Ability to maintain power cost through investment in Green Power
- 61.92 MW Wind Power & 40 MW Co-Gen
- Green power availability throughout the year

Competitive cost

- Low power cost through captive green power
- Minimal finance cost through prudent financial planning

Key competitive advantages Contd...



Rejoiced Workforce

- Feel at home accommodation and amenities including Higher Education, Vocational training, yoga, meditation, library, sports, swimming pool, etc.
- The trendsetting welfare factors crowned by Five Star Certification & Higher Education facilities at KPR distinguishes it from Peer Group with higher efficiency level and lower attrition rate facilitating enhanced Productivity at optimized Operating cost
- During Covid-19, KPR employees stayed back acknowledging KPR's parental care, though the industry faced return of migrant employees to home town

Strong client base

- More than 1,200 Customers for yarn & fabric
- Leading International Brands
- Exporting to over 60 Countries

Growth Initiatives

- Converted conventional yarn capacity to value added yarn, carrying premium prices
- Expanded garment capacity to 115 million garments per annum Making KPR a largest Knitted garment manufacturer in India. Established new garment facility with 42 million knitted garments capacity per annum, ramping up is in progress.
- Expansion of Sugar, Co-gen and Ethanol production capacity with 10,000 TCD, 50 MW and 230 KLPD .
- Eco-friendly Processing facility and sophisticated high resolution printing facility
- Company at Singapore-To enlarge Export business
- Retail segment 'FASO' 100% Organic Cotton Men's innerwear, Sportswear and Athleisure

Key Growth drivers of Indian Textile Industry



INDUSTRY GROWTH DRIVERS

- Most cost competitive Textile manufacture base
- Largest Cotton base Number one in World
- Most efficient Spinning sector in the World
- Growing Domestic & Global demand
- Challenges of growth in neighboring competing countries driving the Indian textile Industry
- India has an edge over other major competitors in Asia in respect of raw materials.
- FTAs concluded with UAE & Australia and on going negotiations with EU & UK will pane way for further growth

COMPANY SPECIFIC GROWTH DRIVERS

- Consistent Modernization & Capacity Expansion –enhanced realization
- Value Added Yarn Compact, Melange, PC, Colour Melange, Slub, Grindle and Vortex Yarn

 Volume Driven Growth
- A largest Knitted garment manufacturer with 115 mn garment capacity.
 Established new garment facility of 42 mn garments per annum, ramping up is in progress.
- Expansion of sugar, Co-gen and Ethanol production capacity with 10,000 TCD, 50 MW and 230 KLPD.
- Eco-friendly Processing facility and sophisticated high resolution printing facility.
- Self sufficiency in power generation
- Increased focus on exports
 - Enhanced garment production
 - Penetrate into newer markets for garments & yarn
 - Impressive response from existing clients, new buyers and new market
- Company at Singapore-To enlarge Export business
- Retail segment 'FASO' 100% organic Cotton Men's wear.

Evolution



- ❖ 1984 Maiden business at Coimbatore, India
- ❖ 1989 Knitted garment export at Tirupur.
- ❖ 1995 First spinning unit at Sathyamangalam with 6,000 spindles. Increased to 30,240 spindles by 1999

- 2001 Spinning mill at Karumathampatti with 30,240 spindles; Knitting facility & Wind mill for captive use
- 2003 Spinning unit at Neelambur with 50,784 spindles; Knitting facility & Wind mill
- 2005 At Arasur 1,00,800 spindles; Knitting facility, Garment Unit and Wind Mills

- ❖ 2006 Private Equity participation by leading US Corporate 'Brandot Investments' & Two others - \$ 25 Mn
- ❖ 2007 IPO at a premium. Shares Listed at Bombay & National Stock Exchanges, India
- ❖ 2008 Fabric Processing Unit at SIPCOT, Perundurai 9,000 MT per annum with trendsetter Effluent Treatment Plant

2006-2009

2000-2005

Evolution Contd...



- ❖ 2010 Exclusive value added Compact Spinning unit of 1,03,680 spindles at Karumathampatti & Wind Mills
- ❖ 2011 Modernization & expansion of 21,216 spindles at Sathyamangalam

- ❖ 2012 Another Value added product **Melange** yarn. 16,608 spindles at Karumathampatti.
- 2012 Co-gen cum Sugar Plant at Karnataka - 30 MW & 5000 TCD capacity

- 2014 Expanded Garment capacity at Arasur by 10 Mn garments,
- 2015 New green field Garment capacity at Thekkalur with 12 Mn garments

2014-15

2012-13

Evolution Contd...



- ❖ 2016 Established New green field garment facility of 36 Mn garments at Thekkalur
- 2017 Established new Ecofriendly Processing capacity with Advanced Technology – 9000 MT. Established Sophisticated high resolution printing division – 7500 MT

- 2018 Established 10 Million Garment manufacturing unit at Mekelle, Ethiopia
- 2019 Increased Processing capacity by 4000 MT
- ❖ 2019 Brown field garment expansion by 10 Mn garments in existing facilities

- ❖ 2019 Set up 130 KLPD Ethanol Plant along with 10 MW Co-gen power
- ❖ 2019 –Retail segment : 'FASO' 100% Organic Cotton Men's inner wear Sports wear and Athleisure
- 2019 To enlarge export activities in Asia, established a Wholly owned Subsidiary Company at Singapore

2019-20

2018-19

Evolution Contd...



- ❖ 2020 Knitting facility of 13000 MT at karumathampatti
- ❖ 2020 Vortex Viscose Yarn capacity of 4000 MT at Neelambur
- 2021 Processing unit modernization - Capacity increase 3000 TPA

- ❖ 2021 New garment facility of 42 Million garments at Chengapalli, Tirupur
- ❖ 2021 New 10,000 TCD Sugar Facility 50 MW Co-Gen and 230 KLPD Ethanol

2021-22

Key Highlights of FY 2022



- FY22 PAT up by 63.38% YoY to ₹841.84 Crores from ₹515.26 Crores
- FY22 PBT up by 65.71% YoY to ₹ 1,141.52 Crores from ₹ 688.86 Crores
- FY22 EBITDA up by 50.38% YoY to ₹ 1,305.93 Crores from ₹ 868.40 Crores
- FY22 Revenue up by 37.67% YoY to ₹ 4,909.70 Crores from ₹ 3,566.26 Crores
- FY22 Garments Production up by 30.44% YoY to 124.10 Mn Garments compared to 95.14 Mn Garments





Consolidated P&L



₹ Crore	Q4 FY22	Q4FY21	YoY %	FY2022	FY2021	YoY
Revenue	1461.33	1128.77	29.5%	4909.70	3566.26	37.7%
Raw Material	857.43	644.58		2685.74	1962.93	
Employee Expenses	111.01	101.71		445.45	393.68	
Other Expenses	145.38	103.21		472.58	341.25	
EBITDA	347.51	279.27	24.4%	1305.93	868.40	50.4%
EBITDA Margin	23.8%	24.7%		26.6%	24.3%	
Interest & Finance Charges	5.68	7.78		23.29	32.84	
Depreciation	36.36	33.32		141.12	146.70	
PBT	305.47	238.17		1141.52	688.86	
Tax	85.69	52.01		299.68	173.60	
PAT	219.78	186.16	18.1%	841.84	515.26	63.4%
PAT Margin	15.0%	16.5%		17.1%	14.4%	

Self sufficiency in Power with 102 MW Green Power portfolio



Strategic Investment in Wind Power Project 61.92 MW

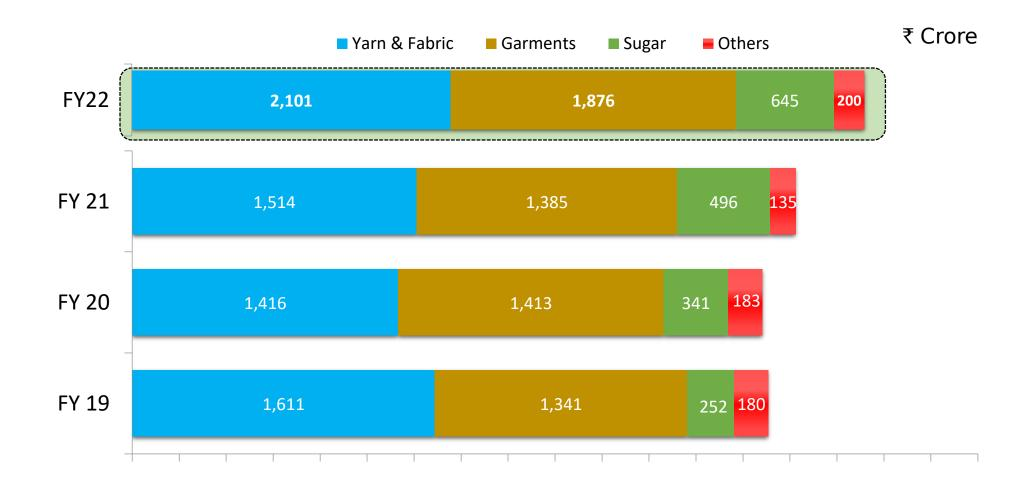
- One of the largest Captive power generators in Textile Industry
- Invested in eco-friendly Wind Mills at Tirunelveli, Tenkasi, Theni & Coimbatore Districts in Tamil Nadu, India
- Total Wind Power Capacity 61.92 MW
- 60% of Textile power requirement met through wind power

Investments in Co-Gen Power Project 90 MW

- Invested in 90 MW Co-Gen Power Project
- With Co-gen Power, KPR attained self sufficiency in meeting its substantial power requirement throughout the year

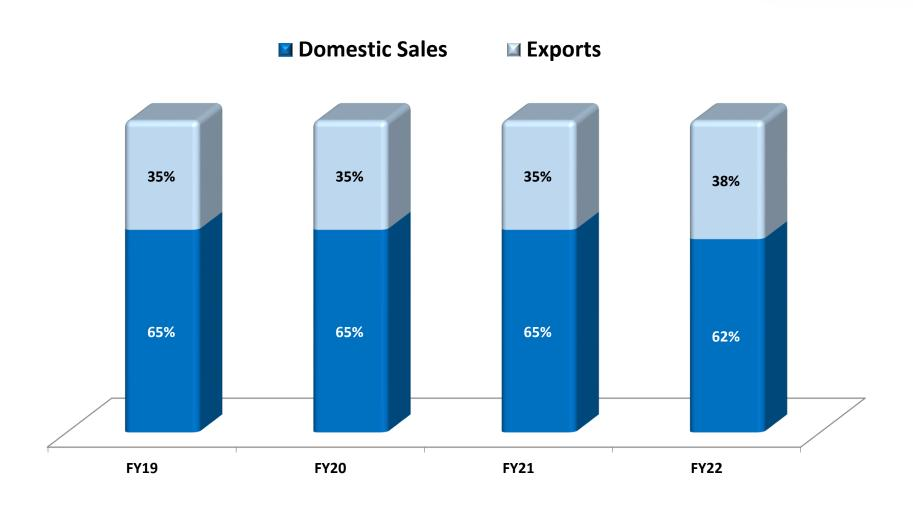
Segment Wise Revenue contribution





Geographical Split

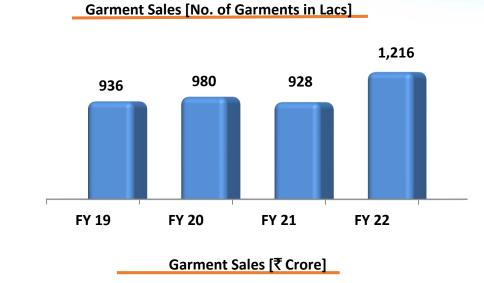


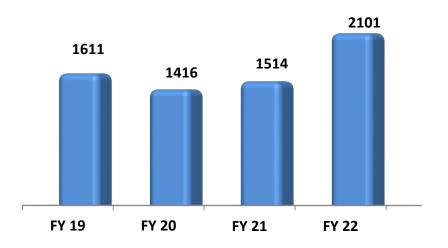


Historical Performance

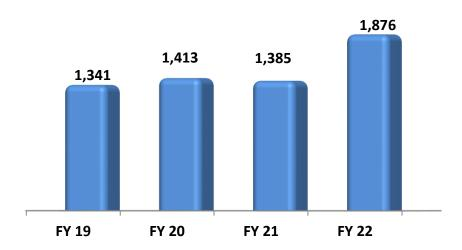








Yarn & Fabric Sales [₹ Crore]



Profit distributed to Share Holders



Particulars	FY 18	FY19	FY20	FY21	FY22
Profit After Tax - ₹ Crores	290.38	334.87	376.68	515.26	841.84
- Buyback - ₹ Crores	108.13	263.31			220.76
- Dividend - ₹ Crores	6.54	6.54	36.27	30.96	5.16
- Dividend %	15	15	90	90	15





For further information, please contact:

Company:

KPR Mill Limited
CIN - L17111TZ2003PLC010518
Mr. PL Murugappan, CFO
murugappan@kprmill.com

www.kprmilllimited.com