#### **GARMENT MANTRA LIFESTYLE LIMITED**

#### (Formerly Known as Junction Fabrics and Apparels Limited) (CIN: L18101TZ2011PLC017586)

Date: 28.07.2020

To

BSE Limited
PhirozeJeejeebhoy Towers,
Dalal Street, Mumbai – 400001

BSE Scrip Code: 539216

Dear Sir/Madam,

Sub: Investor Presentation and Synopsis of financial results for the year ended 31.03.2020

We are herewith attaching the presentation made to investors and the synopsis of financial results considered in the board meeting of directors held today through video conferencing.

Kindly take the same on your records

Thanking you,

Yours faithfully,

For Garment Mantra Lifestyle Limited

Registered & Admin Office: No.15, Murthy's Plaza, KariaGounder Street, Khaderpet, Tirupur – 641 601. Factory: Shed No: 40, Nethaji Apparel Park, Eettiveerampalayam, New Tirupur – 641 666.



#### **EARNING SYNOPSIS for FY2019-20:**

**❖ PAT: INR 23.25 Mn (robust jump of 123.54% on y-o-y basis)** 

Revenues: INR 936.15 Mn (growth of 11.29% on y-o-y basis)

EBITDA: INR 52.76 Mn (substantial jump of 68.3% on y-o-y basis)

- ❖ EBITDA and PAT margins stood at 5.64% and 2.48% respectively (marked improvement of 191 bps and 124 bps respectively)
- \* EPS for the year stands at INR 8.64
- \* Efforts to improve the cost efficiency by way of effective sourcing techniques and better product mix led to sharp improvement in performance

**Tirupur, July 28, 2020:** Garment Mantra Lifestyle Ltd (Erstwhile Junction Fabrics & Apparels Ltd) (BSE Code: 539216), is a company focused on fulfilling the fashion and lifestyle aspirations of Mass Indian Population, today announced its financial results for the second half of the year and the full year ended on March 31, 2020.

#### Haly-yearly Performance:

The company has recorded revenue of INR 531.70 Mn in H2FY2020 as against INR 441.78 Mn for the same period last year. EBIDTA stood at INR 31.69 Mn (substantial jump of 90.79% on y-o-y basis) with margins of 5.96% versus 3.76% on y-on-y basis. Profit after tax (PAT) registered an impressive growth of 340.05% to INR 11.38 Mn in H2FY20 from INR 2.59 Mn. in H2FY19.

#### Full year – FY2019-20 Performance:

For the full year ended FY2019-20, the company has registered revenue growth of 11.29% to INR 936.15. With thrust on improving profitability, the company's sustained efforts on effective sourcing techniques and better product mix led to sharp improvement in EBIDTA and PAT Margins. EBIDTA jumped by 68.30% to INR 52.76 and PAT surged by 123.54% to INR 23.25.



Commenting on the FY2020 performance, Mr. Prem Aggarwal, Chairman & Managing Director, "We at Garment Mantra are very pleased with our performance for this fiscal year. Our sincere efforts have led to significant improvement in our financial results especially in terms of improved profitability. We constantly endeavor to keep our costs under check and try to offer great value to our customers. We are at beginning stage of the cycle and exploring various other opportunities to grow the Company. We keep on updating our designs and products to fulfil the fashion and lifestyle aspirations of Mass Indian Population. With rich experience in the Textile Industry, we have always taken efforts to remain ahead of its competition"

#### Key Developments during the year:

FY 2020 has been a **quite commendable year** for the Company as it has managed to grow their operations with **marked improvement in profitability**. The Company has shown quick adaptability to market needs by starting production of Face Masks & Cotton PPE kits to protect and fight against the prevailing pandemic – Covid-19. Moreover, the Company has adopted innovative methods for sourcing of fabrics meeting the right quality, latest fashion trend and competitive price in the domestic market. This strategy has given substantial impetus to both trading and garment business of the company – thereby Maintaining an Edge over its Peers. Garment Mantra is likely to be a Niche Player into the Textile Sector with aim to be Household Name for Branded Garments

Rs Million	H2FY2020	H2FY2019	% YoY	FY2020	FY2019	% YoY
Total Revenue	531.70	441.78	20.35%	936.15	841.19	11.29%
EBITDA	31.69	16.61	90.79%	52.76	31.35	68.30%
EBITDA Margin						
(%)	5.96%	3.76%		5.64%	3.73%	
PAT	11.38	2.59	340.05%	23.25	10.40	123.54%
PAT Margin (%)	2.14%	0.59%		2.48%	1.24%	
EPS	4.23	0.96		8.64	3.86	



#### About Garment Mantra Lifestyle Ltd

Garment Mantra Lifestyle Limited (Erstwhile Junction Fabrics & Apparels Ltd) is a BSE SME-listed company (BSE Code: 539216). Garment Mantra is a company focused on fulfilling the fashion and lifestyle aspirations of Mass Indian Population. The promoters of the company have extensive experience in the Textile Industry for over 3 decades. Garment Mantra is engaged in the business of garment manufacturing and selling of both Knitted Fabrics as well as Knitted Garments. Its manufacturing facilities are situated in Tirupur "Knit City of India". The company has vast and diverse range of the active wear, outer wear, lounge wear for the Kids, Ladies and Men. The company manufactures only its in-house brands, which are as follows:

\_











The company's complete range consist about 5000 products / SKUs and are mainly targeted to mass customers, which constitute around 70% of domestic population. The company's products are available pan-India through a vast network of wholesalers and distributors. The company is focused on basic products that remain in fashion for long period of time and does not carry outdation of fashion risk. The company lays emphasis on affordable cost of product without compromising on the quality of the product.

For more details, please visit <a href="http://garmentmantra.com/">http://garmentmantra.com/</a>



## **Garment Mantra Lifestyle Ltd**

**Investor Presentation** 

July 2020



### **Company Overview**



- Incorporated in the year 2011 as a private limited company, Garment Mantra Lifestyle Ltd (Erstwhile Junction Fabrics & Apparels Ltd) is a company focussed on fulfilling the fashion and lifestyle aspirations of Mass Indian Population.
- The Promoters have extensive experience in the Textile Industry for over 3 decades.
- It is an entrepreneur and professionally driven organization engaged in the business of garment manufacturing and selling of both **Knitted Fabrics** as well as **Knitted Garments**.
- It came out with a **Public Issue** in the year **2015 on BSE-SME platform**.
- The company has garmenting facilities spread over 26000+ sq. feet area at **Tirupur popularly known as 'Knit City'.**
- The company offers large bouquet of garment products across age groups and segments kids wear, mens wear and womens wear.
- Over the years, the company has built robust portfolio of 5000+ SKUs ranging across age groups, segments and sizes.

### **Key Highlights**



#### Strategic Location of Garmenting Unit

- Garmenting unit is spread over 26000+ sq. feet at Nethaji Apparels Park at Tirupur, Tamil Nadu
- Tirupur is also known as "Knitwear Capital' of India, accounting for around 90% of India's cotton knitwear exports

#### Integrated entire Textile Value Chain

- Garment Mantra controls the entire textile value chain from supplying yarn to the mills for Knitting, Dyeing, Printing, Compacting factories
- Exclusive facilities contracted for each process ensure company with supply of consistent quality fabrics / garments with effective control on costs as well

### Wide Product Portfolio catering to Masses

- Garment Mantra has designed over 5000+ SKUs ranging across ages, segments kids wear, mens wear, womens wear, boys and girls wear and sizes
- In-house innovative design skills has helped the company in developing vast variety of SKUs and stay ahead of competition
- Variety of fabrics knitted, blended, 100% polyester, 100% cotton, 100% knitted cotton, non-allergenic natural fibre, eco-friendly

#### Adaptive Business Strategy

- Garment Mantra has adopted Innovative Strategies to stay ahead of the competition sourcing of surplus fabrics of international quality to give it cost competitiveness
- Recently it has started Manufacturing of very affordable Face Masks & Cotton PPE Kits to cope up with the demand arising from prevailing pandemic – Covid-19.

#### **Experienced Management Team**

- Managed by a team of highly experienced and senior management team with exposure in Textile Industry
- Dynamic leadership of the Management has been instrumental in the growth strategy and future plans of Garment Mantra

#### **Strong Management Team**



#### Mr. Prem Aggarwal Chairman & Managing Director

- Instrumental in driving the company strategy.
- 25+ years of experience in the Textile Industry.
- Skill to understand and handle major functions of the company.

#### Mr. Ramasubramaniam Senthilrajagopal Independent Non Executive Director

- Holds a Degree of Chartered Accountant from Institute of Chartered Accountant of India.
- 15+ years of experience in practice in the field of Audit and Taxation.

#### Mrs. Shikha Aggarwal Whole-Time Director

- Holds a bachelor degree in Arts.
- 15+ years of experience in the Garment Industry.
- Looks after the Domestic Sales & Marketing.

#### Mr. Subramanian Thirumurugan Independent Non Executive Director

- Holds a Degree in Engineering.
- 18+ years of experience in the IT field.

#### **Ms. Ashmita Agarwal** Director

- Holds a bachelor degree in Commerce.
- Having experience in Product designing and packaging designing.
- Assists in the designing process of fabrics manufacturing.

#### Mr. Sankaranarayanan Muthuramakrishnan Independent Non Executive Director

- Holds degree of Bachelor of General Laws from University of Madras.
- Qualified advocate from bar Council of Tamil Nadu.
- 30+ years of experience in legal and other related matters.

#### GARMENT **Organizational Structure Board Of Directors Whole Time** Managing Director **Director Chief Financial** Production Sales & Quality Company Officer Secretary Manager Marketing Manager Admin Secretarial & Corporate affairs **Accounts Head**

### **Facilities at Tirupur**









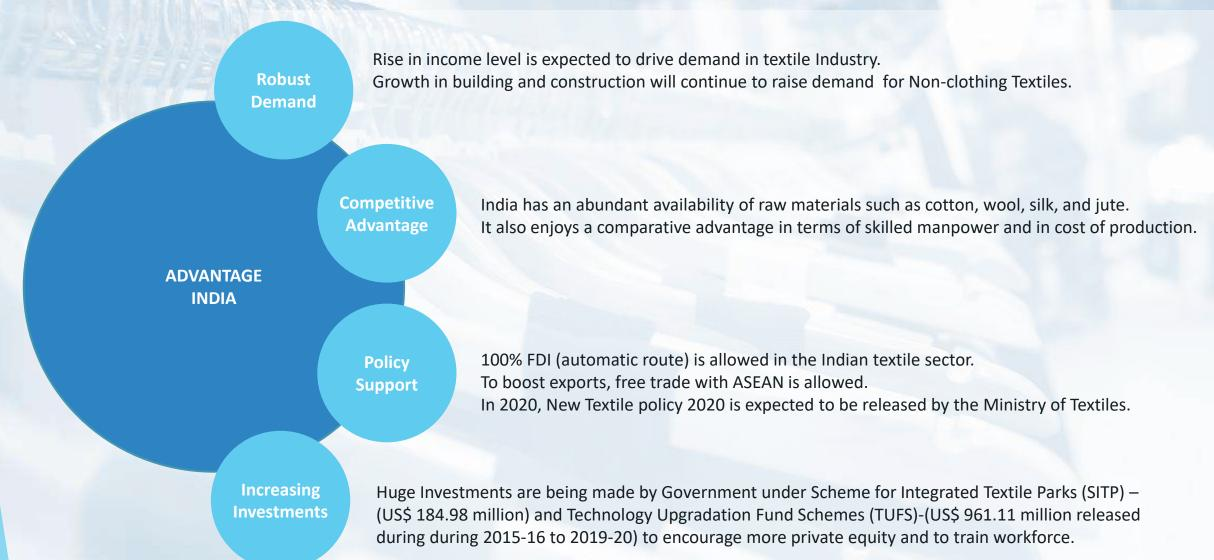
Factory Address: Shed No 40, Nethaji Apparel Park, Eettiveerampalayam, New Tirupur – 641 666.





### **Indian Textile industry**





### India - Knitting the future



India is among the world's largest producers of Textiles and Apparel.

The domestic textiles and apparel industry contributes 2.3% to India's GDP and accounts for 13% of industrial production, and 12% of the country's export earnings.

The textiles and apparel industry in India is the second-largest employer in the country providing employment to 45 million people. It is expected that this number will increase to 55 million by 2020.

- FDI in the textiles and apparel industry has reached up to \$3.1 bn during 2018-19
- Exports in the textiles and apparel industry are expected to reach \$300 bn
   by 2024-25 resulting in a tripling of Indian market share from 5% to 15%

	28% 2.30%		12%	45 mn	
	Expected sector	Share in India's	Textile exports share in	Employment	
١	CAGR (2019-2021)	GDP	overall exports	generated	



Largest producer of cotton & jute in the world



Second largest producer of polyester, silk and fibre in the world



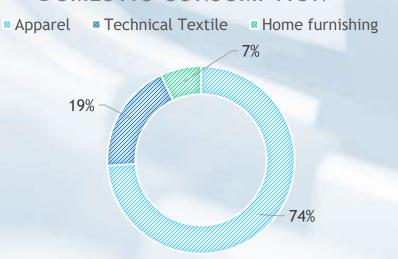
Second largest employment provider in India after agriculture

#### **Industry Scenario**



- Textile & garments industry in India is expected to reach \$ 223 bn by 2021 from \$ 137 bn in 2016.
- The textiles and apparel industry in India has strengths across the entire value chain from fiber, yarn, fabric to apparel.
- It is highly diversified with a wide range of segments ranging from products of traditional handloom, handicrafts, wool and silk products to the organized textile industry.
- The organized textile industry is characterized by the use of capital-intensive technology for mass production of textile products and includes spinning, weaving, processing, and apparel manufacturing.
- The domestic textiles and apparel industry stood at \$140 bn in 2018 (including handicrafts) of which \$100 bn was domestically consumed while the remaining portion worth \$40 bn was exported to the world market.

#### DOMESTIC CONSUMPTION



#### **Growth Drivers**

- Abundance of raw material
- Presence of entire value chains
- Competitive manufacturing costs
- Availability of skilled manpower
- Large and growing domestic market
- Rising per capita income, higher disposable incomes and preferences for brands
- Organized retail landscape & e-Commerce
- Increased focus on technical textiles due to growth of end-user industries such as automotive, healthcare, infrastructure and oil and petroleum

### **Changes In Global Consumption Pattern**





- The global apparel market size is expected to reach US\$
   2.6 trillion in 2025 growing by a projected rate of 4%.
- EU, USA & China are the world's largest apparel markets with a combined share of approximately 54%.
- The growth in Key markets is almost stagnant in volume terms.
- The largest growth is likely to come from China & India due to their growing domestic demand coupled with increasing spending power of people.
- China will become the biggest apparel market, while India will be the second most attractive apparel market by 2025.

### **Changes In Global Consumption Pattern**



#### **Disruptions**

#### **Global Economy**

- Volatility & Uncertainty
- Global interconnectedness and competition
- Growth shift from West to South And to East
- Disruptive Technologies with accelerated adoption

#### **Consumer Shifts**

- Connected and in control
- Seamlessly move Omni channel during shopping journey
- Expecting zero friction
- Sharing peer-to-peer: information, reviews, opinions
- Expecting it all: convenience, quality, values orientation, newness and price

#### **The Fashion System**

- Digitization across the value chain, with refined cost structure
- Accelerated industry pace
- Brands experimenting with direct-toconsumer
- Brick-and-mortar traffic in decline reinventing the store
- Proliferation of data, providing business opportunities & challenges in control and security

#### **Global Opportunities for Indian Textiles & Apparel Sector**

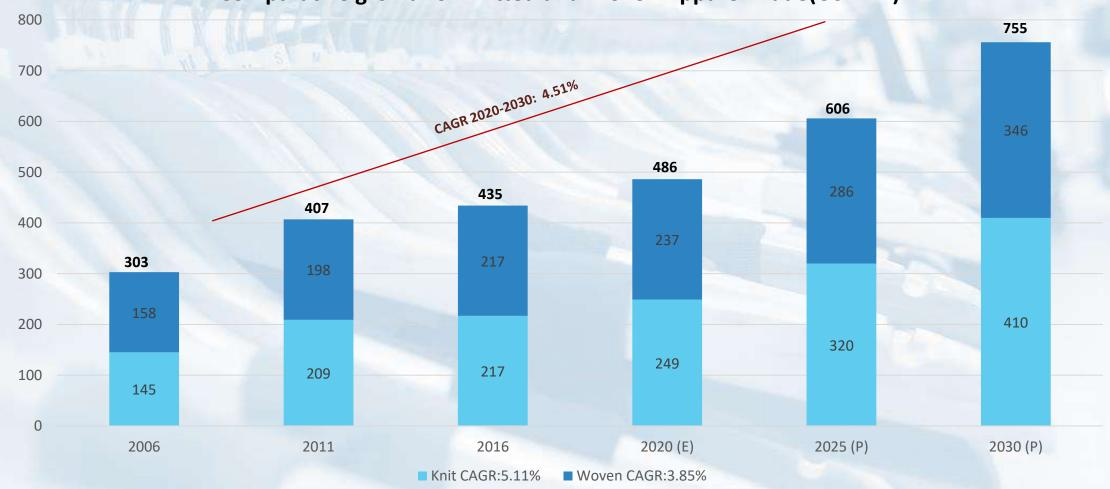




#### **Global Opportunities for Indian Textiles & Apparel Sector**







### **Opportunities In India's Domestic Market**



<b>Demand</b>
Factor

Continued rise of 'Corporatized Retail'

Rising income and purchasing power

Growing aspirations and appetite to experiment

**Evolving E-tail market** 

Global brands going beyond metros

Growing young population and share of working women

### Supply Factor

Rapid real estate and infrastructure development

Proliferation of International brands providing plethora of options

Emergence of new categories

Expansion plans of existing players

Development of supply chain improving efficiency

R&D, Innovation and new product development



# Garment Mantra - Facilities and Product Range

### Tirupur – popularly known as 'Knit City'



- Tiruppur is popularly know by few of the nicknames Knit Wear Capital of India, Textile City, Dollar City, Cotton City, Baniyan City, Knit City, etc., accounting for 90% of India's cotton knitwear export and provides employment to around 400,000 workers.
- It has spurred up the textile industry in India for the past three decades. It contributes to a huge amount of foreign exchange in India.
- Special Industrial Parks have been developed to support the textile industry. Nethaji Apparel Park, Thirupur Export Knitwear
   Industrial Complex, SIDCO Industrial Estate and J. S. Apparel Park are a few that are operational.
- Nethaji Apparel Park which was established in 1992 and has 189 sheds built over a 4200 square feet area has 53 companies manufacturing knitwear for exports. It presently provides employment to 15,000 people and generates export revenue of Rs.
   15 billion from the apparels produced in it.
- Some of the world's largest retailers including C&A, Nike, Walmart, Primark, Adidas, Switcher, Polo Ralph Lauren, Diesel,
   Tommy Hilfiger, M&S, FILA, H&M, Reebok import textiles and clothing from Tiruppur.
- The City also has locational advantage in terms of the climatic conditions, which gives fabrics manufactured in the city a natural advantage especially for the drying process against machine dried fabrics

#### Robust Infrastructure - Across Textile Chain



- Garment Mantra controls the entire textile value chain from supplying yarn to the mills for Knitting, Dyeing, Printing, Compacting factories
- Exclusive facilities contracted for each process ensure company with supply of consistent quality fabrics / garments with effective control on Costs

#### **GARMENT MANTRA**

#### **Knitting**



The Company produces various qualities of circular knitted fabrics right from 100gsm to 400gsm by utilizing the latest & advanced technology machines.

#### **Dyeing**



Ultra modern soft flow machines are used for fabric dyeing.

#### **Garment Stitching**



The company has 50 sewing machines to sew quality garments. The production capacity is about 1,00,000 pcs per month.

#### **Printing**



All over print on knitted fabric using multi colour rotary printing machine Stormac for reactive, pigment and discharge prints.

#### **Embroidery**



The company has computerized multi head embroidery machines. Hand embroidery designs with sequence work, beads.

Stone fixing, rhinestones,

heat transfer photo & flock prints.

#### **Vast & Diverse Product Portfolio**



#### **Salient Features of Products:**

- All Sizes Garments
- Knitted Fabrics
- Attractive Design
- Blended fabrics i.e. Cotton –
   Polyester as well as Polyester cotton
- 100% polyester fabrics
- 100% Cotton Knitted Fabrics
- Non-allergenic natural Fibre
- Eco-friendly Products

MENS WEAR	WOMENS WEAR	KIDS WEAR
Polo T-Shirts	Leggings	Boys T-Shirts
Round Neck T-Shirts	Girls Leggings	Kids
Sweatshirts	Nightwears	Shorts & 3/4th
Nightwear	Yoga wear	Girls Sleepwear
	Shrugs & Jackets	
	T-Shirts	

### **Product Portfolio**

GARMENT H >

The company has its own in-house brands:









### **Product Portfolio**





### **Product Portfolio**





### **Distinguished Fabric Sourcing Strategy**



- Rich Experience in the Textile Industry, the company has always taken efforts to remain ahead of its competition
- Fabric remains an integral part for success of any garment / apparel player – the company has adopted innovative methods for sourcing of fabrics meeting the right quality, latest fashion trend and competitive price in the domestic market.
- The company has started sourcing of surplus fabrics from manufacturers of leading international brands like Zara, H&M, etc and from international & domestic market for trading of fabrics and also making its own garments.
- Cost competitiveness surplus fabrics are cost effective as compared to earlier traditional sourcing – giving it a pricing advantage of ~10-15%

Strategy has given substantial impetus to both trading and garment business of the company — thereby Maintaining an Edge over its Peers







### **Quick Adaptability to Market Needs**

Started Manufacturing of Face Masks & Cotton PPE Kits

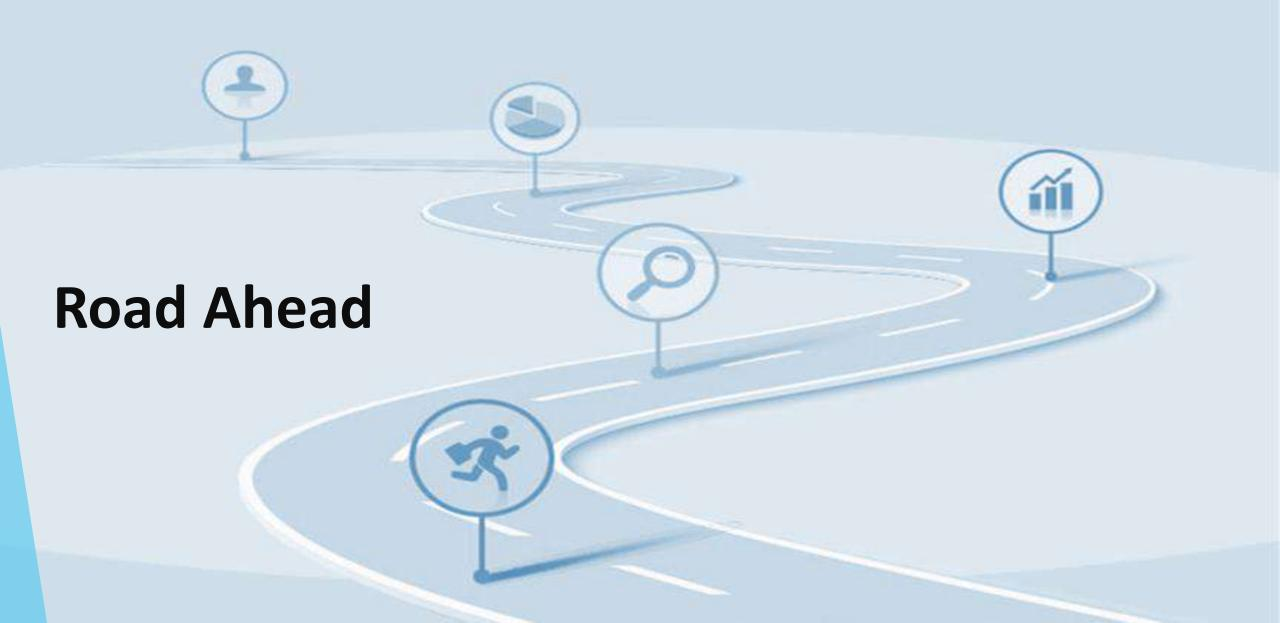
- The company has demonstrated its versatility in adopting to changing dynamics of business and launching new products.
- Amidst the prevailing pandemic Covid-19, realizing the need to meet the needs of the Mass Population and as its commitment to serve the society, the company started production of Face Masks
   & Cotton PPE kits to protect and fight against the deadly virus.
- By virtue of its experience in the textile industry, the company innovated an affordable and sustainable solution for manufacturing of masks, which are prepared by cotton knitted fabrics, making it reusable, washable and high sweat absorbing.
- The company intends to make the product available across every household in our country











### **Way Forward**



- Innovative Strategy right from sourcing of fabrics, designing skills, production process, cost competitiveness is likely to position
   'Garment Mantra' as one of the preferred Knitted Garment Brand in the country
- Fabric Trading business is likely to get an impetus as the company increases its sourcing of surplus fabrics from the domestic & international markets
- Medical Textiles Face Masks & Cotton PPE kits likely to be one of the key growth driver, as the segment gets adopted as normal lifestyle product to fight not only Covid-19, but any other potential virus in future

Garment Mantra is likely to be a Niche Player into the Textile Sector with aim to be Household Name for Branded Garments



# Committed to give back to Society as part of its CSR commitment



Business should not only be responsible morally to the stakeholders but also to the society, environment and towards a sustainable planet at large.

"It takes 20 years to build a reputation and only 5 minutes to ruin it."

-(Warren Buffet)

Following their footsteps we have taken a lot of initiatives for the betterment of our Society and as a token of love to the future generation.

#### **Love Towards Mother Nature**

GARMENT H >

- As a part of its commitment towards climate change initiatives, company has planted 8.5 lakhs of trees as a part of "VANATHUKKUL TIRUPPUR". The main objective of company to spend CSR funds in this project to create green cover area by plantation.
- For this activities, company has donated a water tank tractor along with funds for the maintenance of the tractor and driver expenses.











### **Towards our Society**



- Always supporting the enhancement of the quality of life, education and health, Garment Mantra affirm their commitment to the welfare of community by encouraging students with School fees as well as Scholarships And by providing Medical help to elderly and needy people.
- Moreover, the company has organized blood donation camps with the aid of Indian Medical Association and Rotary









#### **Achievements:**



Our Management Team has brought back Laurels and made us and the Company proud.

#### Naming a few:

Mr. Prem Aggarwal

Mrs. Shikha Aggarwal

Mrs. Ashmitha Aggarwal

Mrs. Tanvi

:Abdul Kalam Award for Best Entrepreneur

: Abdul Kalam Best Service Award

: Youngest Succesful Business Women Award

: Motivational Awards in Yoga





### **H2FY2020** Performance

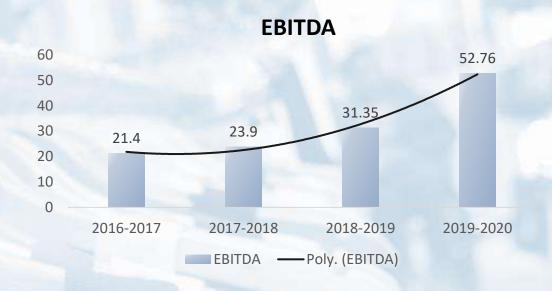


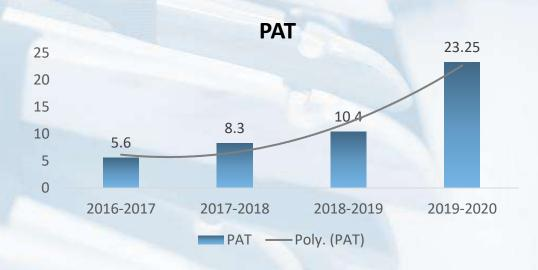
Rs. In Mn	H2FY2020	H2FY2019	YOY%	FY2020	FY2019	YOY%
Total Revenue	531.70	441.78	20.35%	936.15	841.19	11.29%
Raw Material Cost	460.96	399.95	15.25%	802.80	737.09	8.91%
Employee Benefits Expense	2.55	1.34	90.66%	11.71	8.01	46.18%
Other Expense	36.49	23.88	52.84%	68.89	64.75	6.40%
EBITDA	31.69	16.61	90.79%	52.76	31.35	68.30%
EBITDA Margin (%)	5.96%	3.76%		5.64%	3.73%	
Depreciation And Amortization	1.44	1.09	32.44%	2.47	2.06	19.83%
Finance Cost	9.11	8.30	9.73%	17.28	14.25	21.25%
Profit Before Tax	21.15	7.23	192.61%	33.01	15.04	119.51%
Тах	9.77	4.64		9.77	4.64	
Profit After Tax	11.38	2.59	340.05%	23.25	10.40	123.54%
PAT Margin (%)	2.14%	0.59%		2.48%	1.24%	
Basic EPS (Rs)	4.23	0.96		8.64	3.86	
Diluted EPS (Rs)	4.23	0.96		8.64	3.86	

### **Improving Scales of Operations**





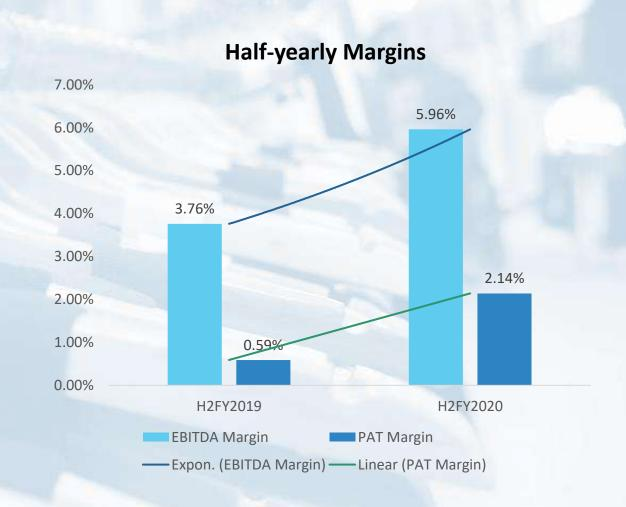




### **EBITDA and PAT Margins**







### **Balance Sheet**



Rs. In Mn	2016-2017	2017-2018	2018-2019	2019-2020
Share Capital	26.92	26.92	26.92	26.92
Reserves & Surplus	23.69	31.94	42.34	65.59
Money received against share warrants				84.21
Networth	50.61	58.87	69.26	176.73
Long Term Borrowings	24.47	17.35	44.12	26.80
Deferred Tax Liabilities	0.91	0.64	0.54	0.27
Non Current Liabilities	25.38	18.00	44.66	27.08
Short Term Borrowings	88.28	120.59	121.65	137.94
Trade Payables	67.91	105.06	54.90	122.83
Other Current Liabilities	4.34	3.05	10.13	17.29
Short Term Provisions	4.11	6.42	6.75	13.49
Current Liabilities	164.65	235.12	193.42	291.55
Total Liabilities	240.64	311.98	307.35	495.35

Rs. In Mn	2016-2017	2017-2018	2018-2019	2019-2020
Net Block	21.42	21.24	21.57	33.21
Capital Work-In-Progress	0.00	0.00	0.00	0.00
Non-Current Investment	3.51	3.51	3.51	3.51
Long-Term Loans And Advances	4.15	2.63	4.92	4.89
Other Non-Current Assets	3.79	2.08	0.98	0.06
Non Current Assets	32.87	29.46	30.97	41.66
Inventories	93.15	196.67	175.66	257.39
Trade Receivables	109.97	72.16	88.27	180.45
Cash and Cash Equivalents	1.70	0.57	0.96	3.85
Short Term Loans And Advances	2.95	4.78	4.59	3.07
Other Current Assets	0.00	8.34	6.88	8.92
Current Assets	207.77	282.52	276.37	453.68
Total Assets	240.64	311.98	307.35	495.35

#### **Return Ratios**





### **Debt/Equity Ratios**







#### Safe Harbour



This Presentation has been prepared by the Company based on information and data which the Company considers reliable, but the Company makes no representation or warranty, whatsoever, and no reliance shall be placed on, the truth, accuracy, completeness, fairness and reasonableness of the contents of the Presentation. This Presentation may not be all inclusive and may not contain all the information that you may consider material. Any liability in respect of the contents of, or any omission from, this Presentation is expressly excluded.

Certain matters discussed in this Presentation may contain statements regarding the Company's market opportunity and business prospects that are individually and collectively forward-looking statements. Such forward-looking statements are not guarantees of future performance and are subject to known and unknown risks, uncertainties and assumptions that are difficult to predict. These risks and uncertainties include, but are not limited to, the performance of the Indian economy and of the economies of various international markets, the performance of the industry in India and world-wide, competition, the company's ability to successfully implement its strategy, the Company's future levels of growth and expansion, technological implementation, changes and advancements, changes in revenue, income or cash flows, the Company's market preferences and its exposure to market risks, as well as other risks. The Company's actual results, levels of activity, performance or achievements could differ materially and adversely from results expressed in or implied by this Presentation. The Company assumes no obligation to update any forward-looking information contained in this Presentation.



### **Thank You**

For Further Information - contact:



Maithili Thakker Cell No.: + 91 97250 26676 research@bluestonefidelis.in