

a **revolution** in accuracy... driven by perfection!!



KRANTI INDUSTRIES LIMITED

Date: November 17, 2022

To, The Manager, BSE Limited Phiroze Jeejeebhoy Towers Dalal Street, Fort Mumbai- 400001

Script Code: 542459 Script Symbol: KRANTI

Subject: INVESTOR PRESENTATION-Q2 FY2023.

Dear Sir/Madam,

Pursuant to Regulation 30 of the SEBI (Listing Obligation and Disclosure Requirements) Regulations, 2015, we would like to submit the Investor Presentation of Kranti Industries Limited for the 2nd Quarter and Half year ended on 30th September, 2022 of the company.

The Investor Presentation is also uploaded and available on our company website: <u>www.krantiindustries.com</u>

You are requested to kindly take the same on record please.

Thank you.

Yours' sincerely, For **KRANTI INDUSTRIES LIMITED**

BHAVESH SUBHASH SELARKA (COMPANY SECRETARY & COMPLIANCE OFFICER) MEMBERSHIP NO.: A42734

Enclosed: as above.





A Revolution in Accuracy... Driven by Perfection!!

INVESTOR PRESENTATION – Q2 FY2023







BOARD OF DIRECTORS & SENIOR MANAGEMENT

TIME LINE

MANUFACTURING FACILITIES

FINANCIAL HIGHLIGHTS

PRODUCT CATEGORIES & SEGMENTAL REVENUE

AWARDS & ACCOLADES

CLIENTELE

KEY INVESTMENT HIGHLIGHTS

FINANCIAL HIGHLIGHTS



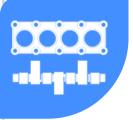
29

STOCK INFORMATION





This information may contain certain forward-looking statements/details in the current scenario, which is extremely dynamic and increasingly fraught with risks and uncertainties.



Actual results, performances, achievements or sequence of events may be materially different from the views expressed herein. Investors / shareholders / public are hence cautioned not to place undue reliance on these statements/details, and are advised to conduct their own investigation and analysis of the information contained or referred to in this section before taking any action with regard to their own specific objectives.



Further, the discussion following here in reflects the perceptions on major issues as on date and the opinions expressed here are subject to change without notice. The Company undertakes no obligation to publicly update or revise any of the opinions or forward-looking statements expressed in this section, consequent to new information, future events or otherwise.





We are a multi-product and advanced auto component manufacturer, driven by new products and technology. We have "State of Art" Machine Shop. We are an endto-end solutions provider offering precision machined castings for Transmission, axles, chassis, engines and other parts for Automotive Industry.

Slowly and steadily, the company's concrete endeavors drove it to be a distinct precision machined component supplier offering Oil Engine & Tractor Components, and serving industries including Construction, Electric Vehicle, etc. Today, the Company has pulled in world renowned machining centers like Multi Axis Machining Centers, CNC Turning, Vertical Turret Lathes, Horizontal Machining Centers and Vertical Machining Centers.

With over 40 years of experience in precision machining, currently KRANTI has successfully placed the cornerstones of three units across Pune and a joint venture at Rajkot. Starting as a small machining unit, the Company has expanded its horizons to around 7,000 Sq. Mtrs. backed by state-of art infrastructure. The Company stands tall in being a single source supplier to most of the world-renowned OEMs in its respective industries.

Key Highlights 4 Decades of Experience in Manufacturing **78** + Hi-Tech Production Plants in India (Including Group Companies) **Production Machines** Setting up of New manufacturing 275 +plant by Q3 FY 2023 Employees Stock Listed on mainboard of Real time data BSE

monitoring system

1981-1999	2000-2008	2011-2016	2018-2021
 1981 Started Operation with 1 Center Lathe Machine by Late Mr. Subhash Vora 1989 Expanded operations to 500 sq.ft. area in Pune 1993 Expanded Operations to 2500 sq.ft. in Pirangut, Pune 1999 Installed 1st CNC Turning Lathe 	2000 Certified with QS 9000 Certification 2001 Installed 1 st VMC & 5-Axis Machine 2003 Expanded Operations to 40,000 sq.ft. in Pirangut, Pune 2004 Installed 1 st Horizontal Machining Centre 2008 Expanded customer Base beyond Pune	2011 June - Sad Demise of Founder Mr. Jubhash Vora Nov - Inaugurated Unit in Pirangut with 5 New Machines 2013 Acquisition of Wonder Precision Pvt. ttd. 2016 Installed Automation Machining Line for Differential Case	2019 Incorporated KRANTI SFCI Pvt Ltd,. As a JV with RGK group and commenced operation at Rajkot Stock listed on BSE- SME through IPO Acquired Land at Pirangut for Furthe Expansion Installed HMC with Linear Pallet Pool System 2021 Migrated to Main Board of BSE Ltd





Gross Block for H1 2023 was at INR 854 Mn

Net Worth for H1 2023 was at INR 240 Mn

In H1 2023, Revenue grew by 9% on YoY

In H1 2023, EBITDA grew by 38% on YoY

In H1 2023, EBITDA margins expanded by 300 bps on YoY

In H1 2023, Net Profit margins expanded by **20 bps** on YoY

AWARDS & ACCOLADES









Insights success The Most Admirable Business In Pune 2019



Best Employer – 2021 By World HRD Congress



Performance Appreciation Award - By Oerlikon - 2018



Begin up Excellence Awards Best Company of the Year – 2018



Certified by Leaders Globe The most Renowned Brands in 2020



Machinist Super Shopfloor SME Winner - 2021 - By Times Group



Leading SME's of India – 2018 By Dun & Bradstreet



Manufacturing Excellence Award 2022 by Global Edition of Asia Business Leadership Awards 2022



The Machinist Super Shopfloor Awards 2022 Excellence in Digital Manufacturing-SME Category

KEY INVESTMENT HIGHLIGHTS

KRANTI

Investing "Ahead of Time" in technologically advanced machines and systems thereby continuously enhancing capabilities. \square Well diversified product portfolio with marquee clientele. Long – Term association with the major auto OEM's to ensure smooth and cohesive business operations.

A Company with more than 04 decades of experience in manufacturing, lead by 2nd generation

Strategic placement of Manufacturing plants in Pune – A major Engineering HUB in India

A dynamic and experienced Board and Top management with diverse expertise, makes a decision making process robust.

Late Shri. Subhash K. Vora

(1955-2011)



Work Hard with Honesty & Commitment, Growth will follows...

KRANTI, a small machining unit was established by Late Mr. Subhash Vorain 1981 at a small place with one primary Lathe machine to do job work activity for other industrial units. The Company was setup with a vision to revolutionized the definition of accuracy in automobile industry. It was a small and single step towards an ambitious dream. Late Mr. Vora was a visionary, an entrepreneur to the core and a deadly hard worker.

Within a short span of time Late Mr. Vora expanded the activities, acquired latest machining platforms and moved the operations at a modern factory set up at Pirangut Industrial Estate. Simultaneously with the tangible expansion, the name KRANTI was getting acceptance and preference from world industrial leaders. They preferred KRANTI because of value based business practices, precision, sticking up to the commitments and cost benefit.

BOARD OF DIRECTORS





Mr. Sachin Subhash Vora Chairman & Managing Director



Mr. Sumit Subhash Vora Director - Operations



Mr. Pramod Vinayak Apshankar Non-Executive Independent Director



Mr. Satchidanand Arun Ranade Non-Executive Independent Director



Mrs. Indubala Subhash Vora Non-Executive Director

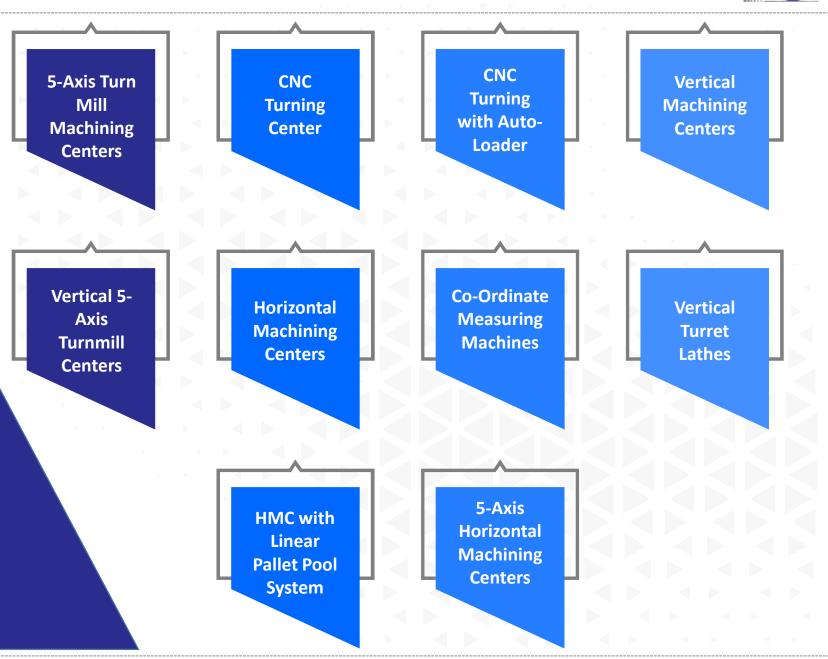


Mr. Prakash Vasantrao Kamat Non-Executive Independent Director

MANUFACTURING FACILITIES



- Production Facility of around 7K sq. mtr. spread in three different Units around Pune, considered as Major Engineering & IT Hub of India.
- A "State of Art Plant" with large varieties of Hi-Tech machines supported by Best-in-Class Inspection Facilities.
- In process of Setting up new manufacturing plant of 3k sq- mtr. To be operational by Q3 of FY- 2023



KRANTI



Product Categories



Differential Housing – 32.3%



Axle Components – 43.5%



Transmission Components – 17.0%



Tractor – 72.3%



EV – 16.5%



Construction Equipment – 7.0%



Automotive – 2.1%



Others – 2.1%

Other Components – 7.2%

DIFFERENTIAL HOUSING



Application : Electric Vehicle Tractor, Construction Equipment, Harvester

Supplying @ 680 / day for Automotive Electric Vehicle Application

Wide Range : Integral, Split Type, 2 Pinion, 4 Pinion varying from 2.2kg to 28 kg 2 Decades Experience in Machining of Differential Hsg.

> Pioneer in India for Machining with 5 Axis machine (Since 2000-01)

> > Current Production of 1500 / day (450K Annually)

DIFFERENTIAL HOUSING





AXLE COMPONENTS






TRANSMISSION COMPONENTS






TRANSMISSION COMPONENTS






AUTOMOTIVE COMPONENTS





OTHER COMPONENTS









FINANCIALS Q2FY23 (STANDALONE)

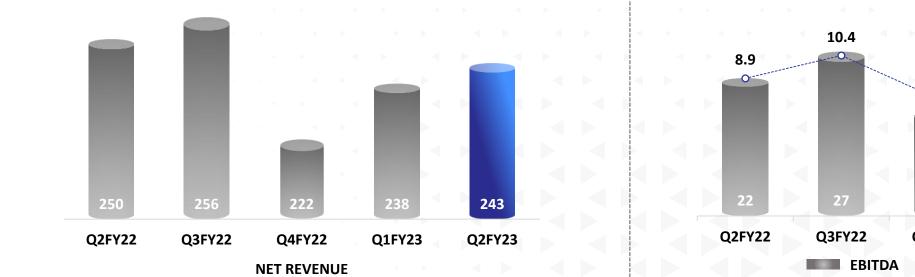


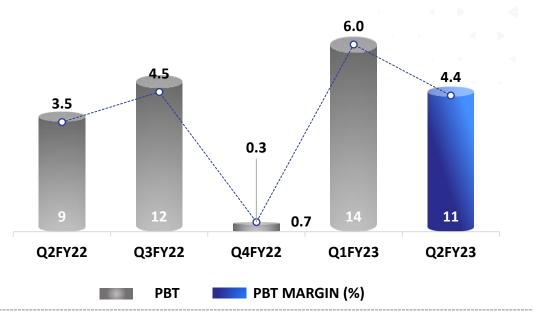
Particulars (Rs. in Mn)	Q2FY23	Q2FY22	Y-o-Y(%)	Q1FY23	Q-o-Q(%)
Total Revenue	243	250	(2.7)	238	2.3
Total Expenditure	217	228	(4.9)	208	4.2
EBITDA	26	22	18.2	30	(10.7)
EBITDA Margin (%)	10.9	8.9	200 bps	12.5	-160 bps
Profit before Tax	11	9	20.9	14	(24.5)
PBT Margin (%)	4.4	3.5	90 bps	6.0	-160 bps
Net Profit	7	9	(26.3)	10	(36.9)
Net Profit Margin (%)	2.7	3.5	-80 bps	4.4	- 170 bps
EPS (Rs)	0.62	0.84	(26.2)	0.98	(36.7)

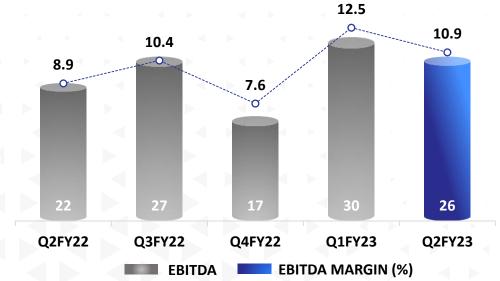
21 Investor Presentation

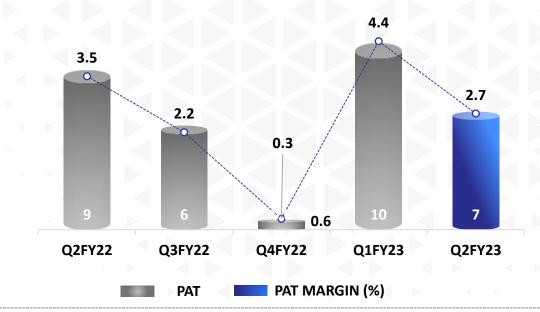
FINANCIALS HIGHLIGHTS











FINANCIALS H1FY22 (STANDALONE)



Particulars (Rs. in Mn)	H1FY23	H1FY22	(Y-o-Y(%)
Total Revenue	481	441	9.0
Total Expenditure	424	399	6.3
EBITDA	57	{ <u>41</u> }	37.8
EBITDA Margin (%)	11.7	9.2	250 bps
Profit before Tax	25	15	69
PBT Margin (%)	5.2	3.3	190 bps
Net Profit	17	15	14.4
Net Profit Margin (%)	3.5	3.3	20 bps
EPS (Rs)	1.6	1.4	15.1

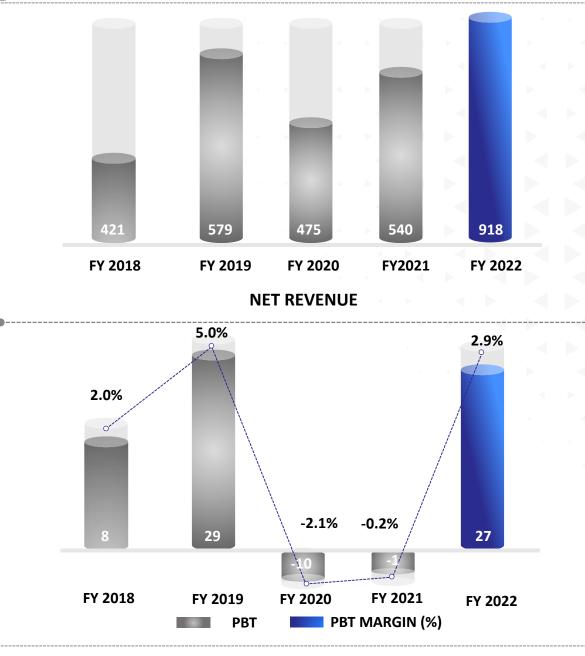
FINANCIALS FY22 (STANDALONE)

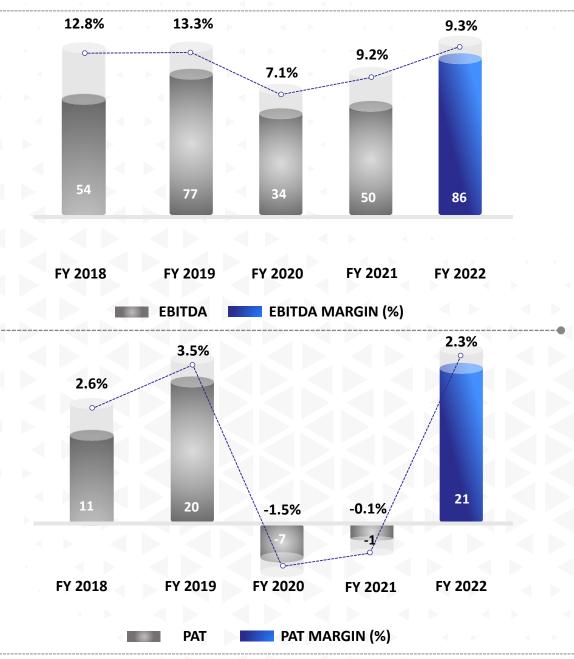


Particulars (Rs. in Mn)	FY 2022	FY 2021	FY 2020	FY 2019	FY 2018
Total Revenue	920	544	478	583	422
Total Expenditure	834	494	444	506	368
EBITDA	86	50	34	77	54
EBITDA Margin (%)	9.3%	9.2%	7.1%	13.3%	12.8%
Profit before Tax	27	-1	-10	29	8
PBT Margin (%)	2.9%	-0.2%	-2.1%	5.0%	2.0%
Net Profit	21	-1	-7	20	11
Net Profit Margin (%)	2.3%	-0.1%	-1.5%	3.5%	2.6%
EPS (Rs)	2.0	-0.1	-0.8	2.3	1.6

24 Investor Presentation

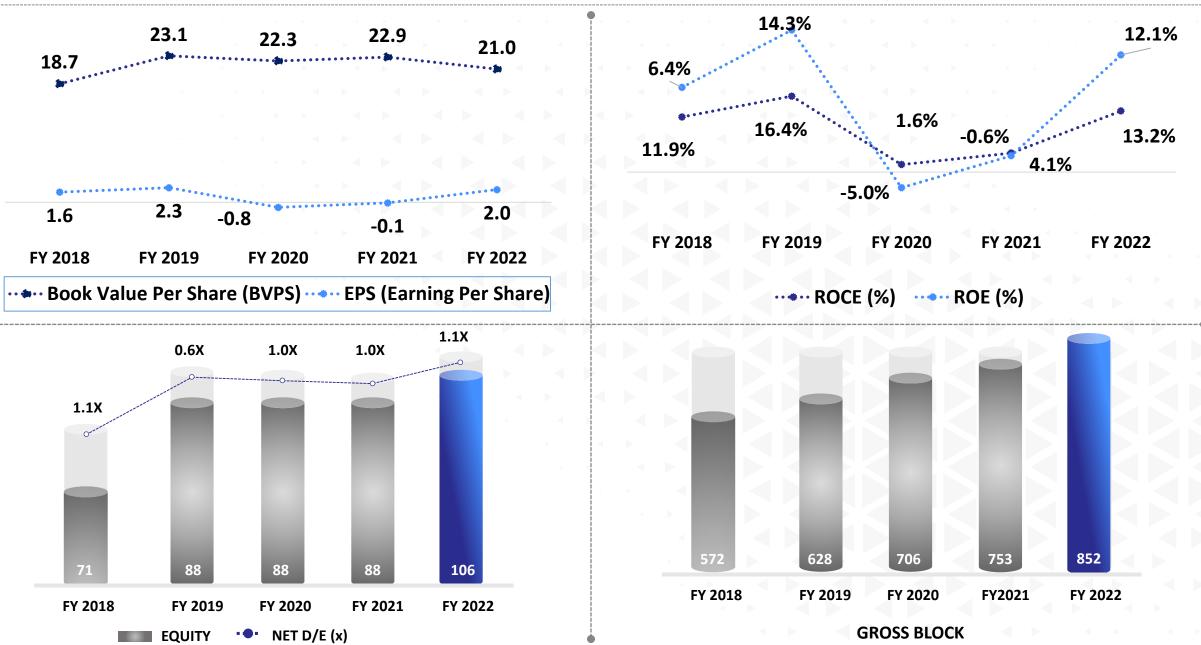
FINANCIALS HIGHLIGHTS





KRANTI GROUP





KRANTI

FINANCIALS STANDALONE FY18-FY22

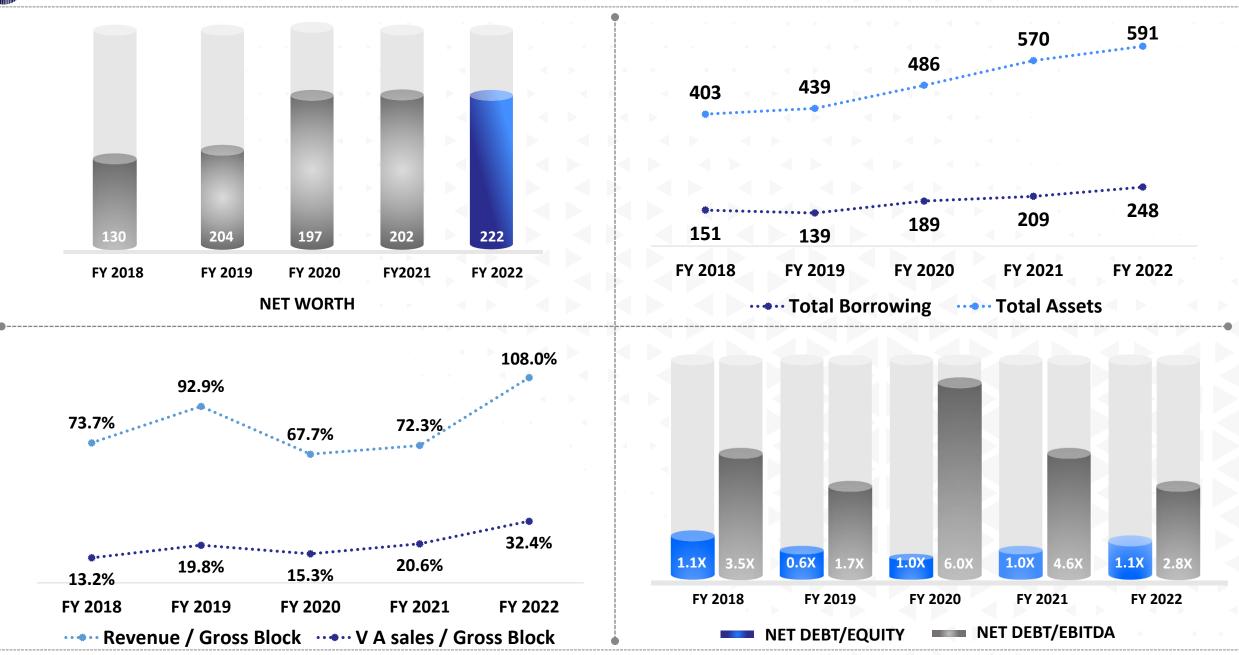
Particulars	FY 2022	FY 2021	FY 2020	FY 2019	FY 2018
Net Worth	222	202	197	204	132
Total Borrowings	248	209	189	139	151
Total Assets	591	570	486	439	403
Net Debt/ Equity	1.1x	1.0x	1.0x	0.6x	1.1x
Net Debt/ EBITDA	2.5 x	4.6x	6.0x	1.7x	3.5x
Gross Block	852	753	706	628	572
Debtors Days	24.2	57.4	26.1	45.3	74.4
Creditors Days	43.2	95.29	66.04	32.3	77.37
Inventory Days	42.4	71.4	70.8	45.5	71.37

27 Investor Presentation



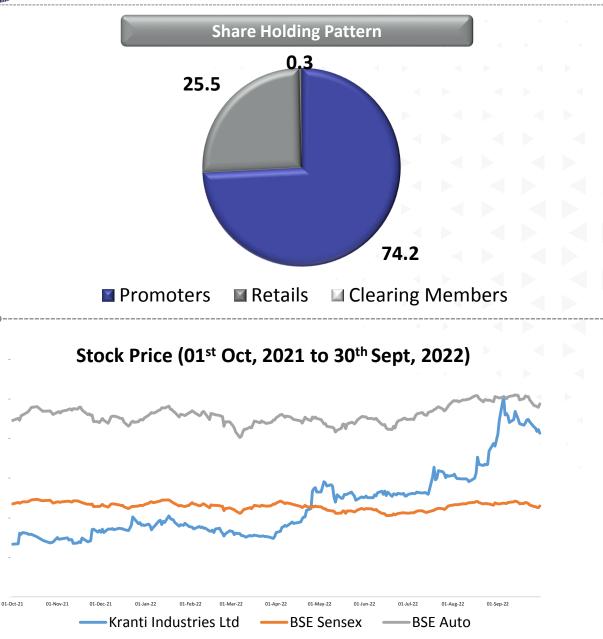
FINANCIALS HIGHLIGHTS





STOCK INFORMATION





Stock Data (as on 30 th September, 2022)	
Market Cap	99.5 Crs
Stock Price	₹94.2
↑↓ 52 Week (High / Low)	₹ 123.7 / 29.5
BSE - Symbol	KRANTI
Free Float (No. of Shares)	27,21,900
💩 Average Daily Volume (3Months) – BSE	27,048

Shareholder's Data (Excluding Promoters)					
Top 5 shareholders	O/s shares	%			
Madhusudhan Gunda	2,03,020	1.92%			
Sunilkumar Agarwal	1,72,800	1.64%			
Yogesh Chaudhary	1,54,857	1.47%			
Bharat Kumar Kankariya (HUF)	1,04,400	0.99%			
Paresh Mehta	90,252	0.85%			



THANK YOU



Mr. Bhavesh Selarka

Contact No : +91 7028271015

E-mail : cs@krantiindustries.com

Add : Gat No. 267/B/1, At Post Pirangut, Tal. Mulshi, Pune – 412115

E EXCHANGE

Mr. Vijay Gyanchandani / Ms. Hazel Rathod

Contact No : +91 96194 38448 / +91 98191 98843

E-mail – vijay@s-ancial.com/ hazel@s-ancial.com

#215, Shiv Shakti Industrial Estate, 2nd Floor, J R Boricha Marg, Lower Parel, Mumbai - 400011