DATAMATICS

October 27, 2021

To,

Corporate Communication Department

BSE Limited

Phiroze Jeejeeboy Towers,

Dalal street, Mumbai - 400 001.

BSE Scrip Code: 532528

Listing Department

National Stock Exchange of India Limited Exchange Plaza, Bandra Kurla Complex,

Bandra (East), Mumbai - 400 051.

Symbol: DATAMATICS

Sub.: Investor Presentation on unaudited Financial Results for Q2 FY22.

Ref.: Regulation 30 (2) of the SEBI (Listing Obligations and Disclosure Requirements) Regulations, 2015.

With reference to the captioned regulation, please find attached presentation on the unaudited Financial Results of the Company for the quarter and half yearly ended September 30, 2021.

The presentation will also be hosted on website of the Company <u>www.datamatics.com</u>.

Kindly take the above on your record.

Thanking you,

For Datamatics Global Services Limited

Divya Kumat EVP, Chief Legal Officer and Company Secretary (FCS: 4611) Encl.: As above.

DATAMATICS



Datamatics Global Services Limited

BSE: 532528 | NSE: DATAMATICS | ISIN: INE365B01017 | CIN: L72200MH1987PLC045205

DISCLAIMER



This presentation and the following discussion may contain "forward looking statements" by Datamatics Global Services ("DGS" or the Company) that are not historical in nature. These forward looking statements, which may include statements relating to future results of operations, financial condition, business prospects, plans and objectives, are based on the current beliefs, assumptions, expectations, estimates, and projections of the management of DGS about the business, industry and markets in which DGS operates.

These statements are not guarantees of future performance, and are subject to known and unknown risks, uncertainties, and other factors, some of which are beyond DGS' control and difficult to predict, that could cause actual results, performance or achievements to differ materially from those in the forward looking statements. Such statements are not, and should not be construed, as a representation as to future performance or achievements of DGS.

In particular, such statements should not be regarded as a projection of future performance of DGS. It should be noted that the actual performance or achievements of DGS may vary significantly from such statements.



- **01** About Datamatics
- Growth Strategy & Investment Rationale
- **03** Financial Performance
- 04 Awards & Recognition





Growth Strategy & Investment Rationale

03 Financial Performance

04 Awards & Recognition

Datamatics At Glance



We build intelligent solutions for data-driven businesses to enhance their productivity and customer experience



Strong Revenue Growth

INR 5,869.8 Mn Revenue H1 FY21 15.4% revenue CAGR for last decade



Key Focus Areas

Digital Transformation Intelligent Automation Automatic Fare Collection (AFC)



Own IP Products

TruCap+, TruBot, iPM, TruBI, TruAI, TruFare



200+ Customers Worldwide Added 33 new clients in Q2FY22



Total Headcount

10,548 Attrition (Annualized) 27%



Healthy Financials

INR 3,412.2 Mn Cash & Cash Equivalents

Our Portfolio



Technology Solutions

- Application Development & Management
- Cloud Services
- Digital Experiences & Consulting
- Robotic Test Automation
- Implementation Services (Enterprise Content Mgmt. & Workflow Solutions)
- Intelligent Process Automation
- Hyperautomation Services

Business Process Management

- Finance & Accounting
- Customer Management
- Banking Process Management
- Insurance Process Management
- Publishing
- Retail /e-Commerce
- BPaaS

TruCap*

TruBot

iPM

A.I.

Big Data & Analytics



- Advanced Analytics & Data Sciences
- Business Intelligence & Data Visualization
- Big Data and Data Lakes
- Enterprise Data Management

TruBI



- Automated Fare Collection
- Internet of Things
- Point of Sale & ATM Solutions
- Self Service Terminals



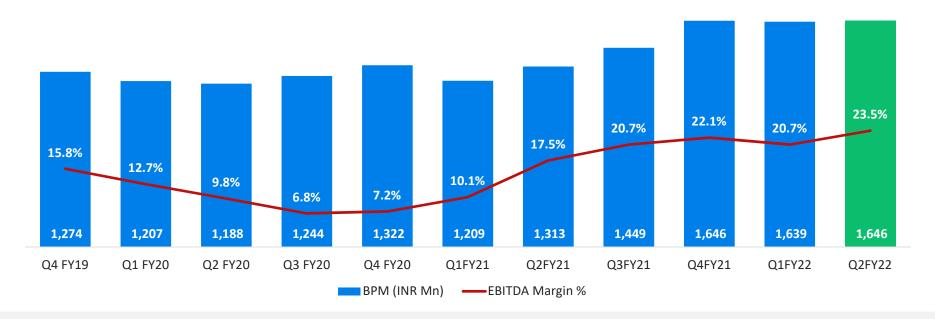




Business Process Management (BPM) (Figures in INR Million)



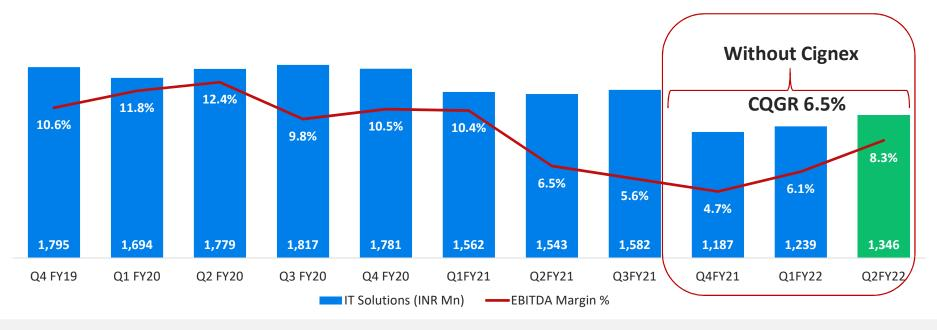
Strong and Consistent Growth in BPM business



- 23.5% EBITDA margin in Q2FY22, up 285 bps
- 55.0% of total revenue contribution
- Grew at 25.4% YoY and 0.5% QoQ in Q2FY22
- Third party service provider in non-voice BPM business
- Global BPM market is expected to total US\$ 254 billion in 2021, a growth of 4.5% from 2020 and is anticipated to grow at 7.6% in 2022 to US\$ 273 billion (Source: Everest Group & Nasscom)

IT Solutions (Figures in INR Million)





- 8.3% EBITDA margin in Q2FY22. Adjusted EBITDA margin of 12.1% without considering investment in products
- 45.0% of total revenue contribution
- IT Solutions growth impacted over last few quarters due to
 - ✓ Cignex divestment which contributed ~14% to total revenue
 - ✓ Due to Covid-19 some of our key clients reduced their IT spends
- Leading Indian company to have highly evolved Automatic Fare Collection (AFC) service offerings
- See significant demand traction for our IT services, especially Cloud, Digital consulting, Automation and AFC
- Worldwide IT spending is forecasted to total US\$ 4.2 trillion in 2021, a growth of 8.6% from 2020 and is anticipated to touch US\$ 4.4 trillion, moderating a growth to 5.3% in 2022 (Source: Gartner July 2021, Spending Forecast Release)

Intelligent Automation Platform (IAP)





Intelligent Automation Platform (IAP)

TruAI

- Datamatics Intelligent Automation Platform combines the capabilities of Datamatics TruBot RPA and TruCap+ IDP products along with AI, ML and NLP models developed by Datamatics Datalabs
- The market for process-agnostic software enabling hyperautomation is forecasted to grow at a CAGR of 18.8% over the period 2020-2025, thereby amounting to over \$46 Billion by end of 2025

Analysts Recognitions

FORRESTER*

TruBot recognized as a "Strong Performer" in The Forrester Wave": Robotic Process Automation, Q1 2021



TruCap* recognized as a "Major Contender and Star Performer" in Everest IDP Peak Matrix 2021

Highly Rated by Customers Globally



4.6 / 5



4.7 / 5



8.1/10

Journey So Far...



1975	Datamatics incorporated
1983	India's 1st offshore development centre for Wang Labs, USA
1989	1 st to develop & export S/W via satellite to Bell Labs

2003	Acquired Saztec USA
2003	Acquired Corpay for Accounts Payable solutions USA
2003	BUPA on boarded as customer
2004	IPO
2006	JV with Cybercom
2007	Launch of iPM & iQ

2016	Opened new delivery centre in USA					
2017	Acquired TechJini, boutique mobile & web technology provider India					
2018	Acquired RJGlobus Solutions, voice & text based customer service provider					
2019	Gartner Peer Insights Customer choice for TruBot					
2020	Launched TruBot 4.0					
2021	Divested stake in Cignex					

1975 - 1990

1991 - 2000

2001 - 2010

2011 - 2015

2016 - Present

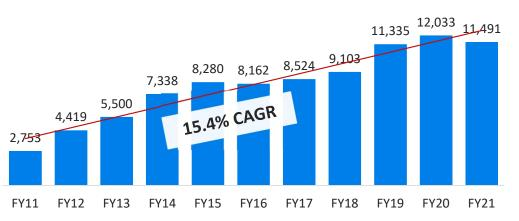
1992	India's 1 st e-publishing co				
1998	1st in India & 2nd in the world to obtain ISO 9002 certification in e-publishing				
1999	Most innovative S/W product awarded by the Prime Minister of India				

2011	Launched DataLabs
2011	Acquired Cignex, open source ECM (USA)
2013	Acquired PMG, publishing service provider (India)
2014	Launched own RPA product – TruBot
2015	Acquired TruBI from MAIA Intelligence (India)

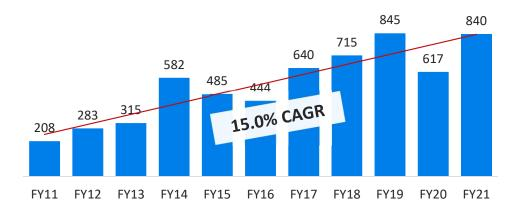
Our Growth Performance (Figures in INR Million)



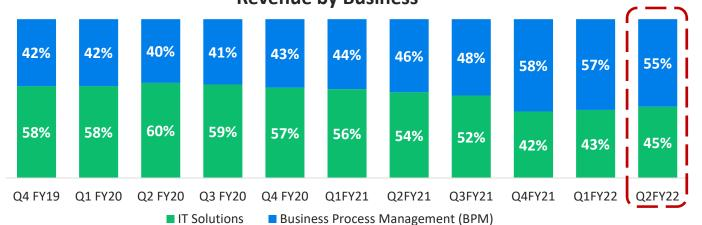




Consolidated PAT



Revenue by Business



 Revenue mix changed from Q4FY21 mainly due to divestment of Cignex



- **01** About Datamatics
- Growth Strategy & Investment Rationale
- **O3** Financial Performance
- 04 Awards & Recognition

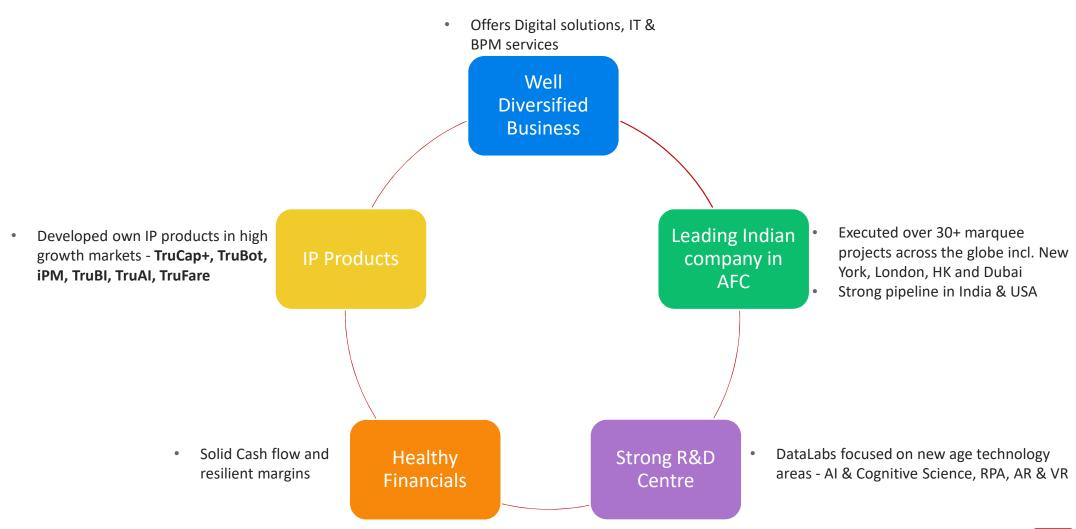
Growth Strategy





Investment Rationale: Business









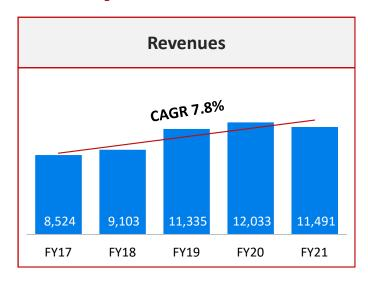
Growth Strategy & Investment Rationale

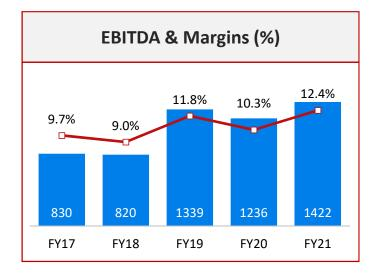
03 Financial Performance

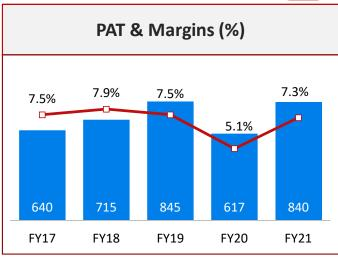
04 Awards & Recognition

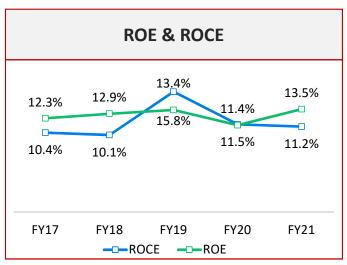
Key Performance Indicators (Figures in INR Million)

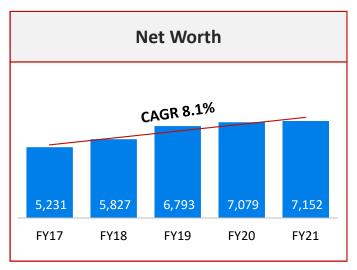


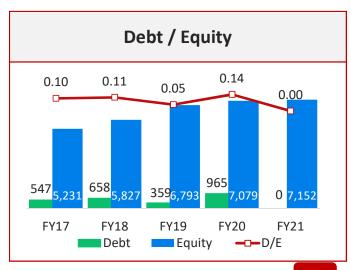












Consolidated Financial Summary – Q2FY22



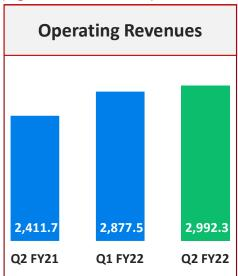
Particulars (in INR Mn)	Q2FY22	Q1FY22	QoQ Growth	Q2FY21	YoY Growth	H1FY22	H1FY21	YoY Growth
Revenue from Operations	2,992.3	2,877.5	4.0%	2,856.2	4.8%	5,869.8	5,627.1	4.3%
Other Income	44.7	40.5	10.6%	10.7	319.1%	85.2	34.6	146.0%
Total Revenue	3,037.0	2,918.0	4.1%	2,866.9	5.9%	5,955.0	5,661.7	5.2%
EBITDA	498.7	414.2	20.4%	329.3	51.4%	912.8	615.0	48.4%
EBITDA Margin (%)	16.7%	14.4%	227bps	11.5%	513bps	15.6%	11.0%	462bps
PBT (Before Exceptional Item)	460.8	231.3	99.3%	367.0	25.6%	827.8	427.0	93.9%
PBT *	460.8	231.3	99.3%	468.7	(1.7%)	929.5	427.0	117.7%
PAT (After non-controlling interest)	353.0	395.9	(10.8%)	154.2	128.9%	748.9	289.3	158.9%
PAT Margin (%)	11.8%	13.8%	(196bps)	5.4%	640bps	12.8%	5.1%	762bps
Basic EPS (INR)	5.99	6.72	(73bps)	2.62	337bps	12.70	4.91	779bps
Diluted EPS (INR)	5.99	6.72	(73bps)	2.62	337bps	12.70	4.91	779bps

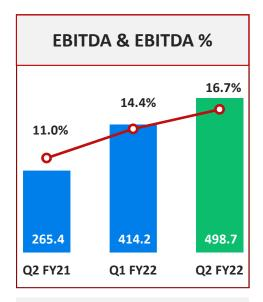
^{*}PBT includes exceptional item on account of one-time exchange gains of INR 101.7 Mn, arising from buy back of equity share capital and redemption of preference share capital held in overseas subsidiaries.

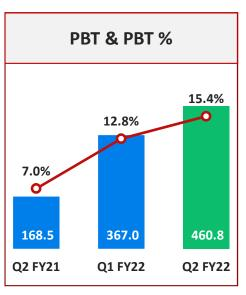
Consolidated Financial Highlights Q2FY22 (Financials excluding Cignex Datamatics divested in Q4FY21)

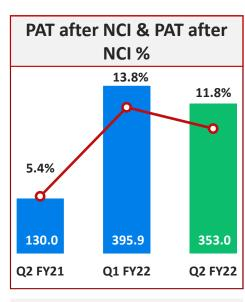



(Figures in INR Million)







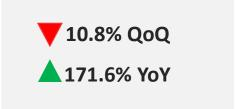








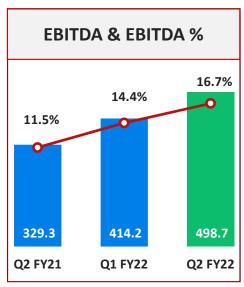


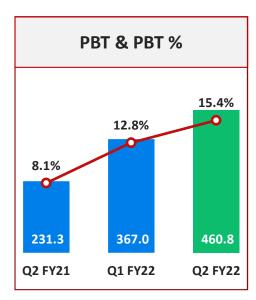


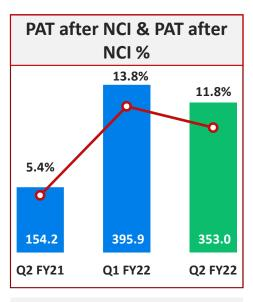
Consolidated Financial Highlights Q2FY22 (Figures in INR Million)



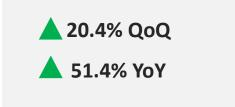


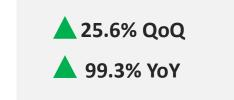


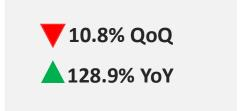






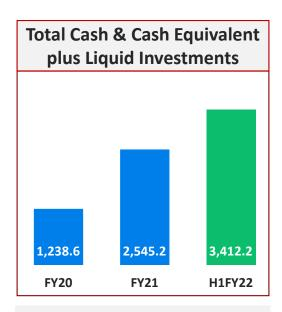


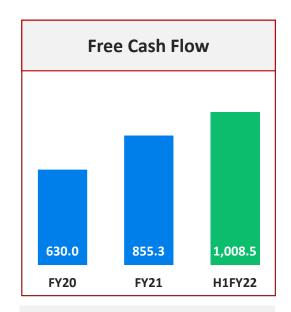


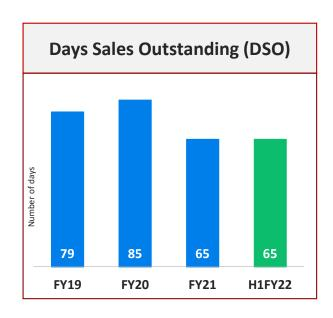


Balance Sheet Metrices - H1FY22 - Consolidated (Figures in INR Million)









Net Cash:

H1FY22: INR 1,165.5 Mn

FY21: INR 991.0 Mn

FY20: INR 983.5Mn

FCF to PAT after NCI:

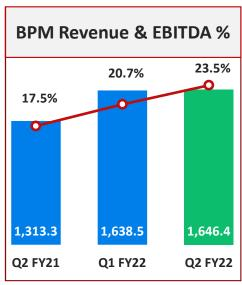
H1FY22: 134.7%


FY21: 107.2%

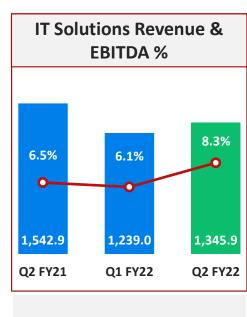
FY20: 98.8%


Revenue Segment Analysis – Q2FY22 (Figures in INR Million)









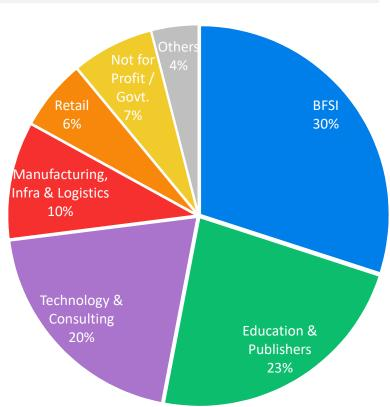


BPM services growth was aided by new logo acquisition, expansion of business from existing customers and continuous effort on cost optimization

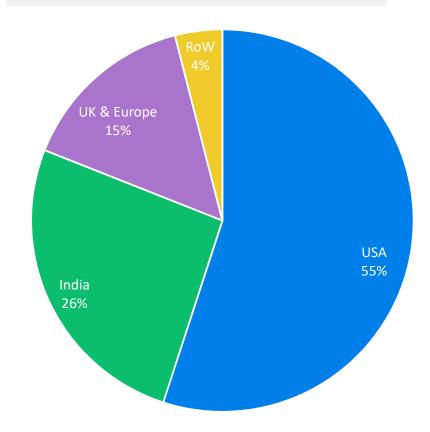
Revenue Segment Analysis – Q2FY22







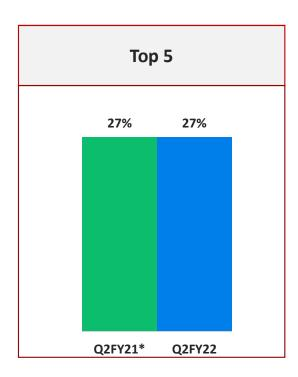
Revenue by Geography

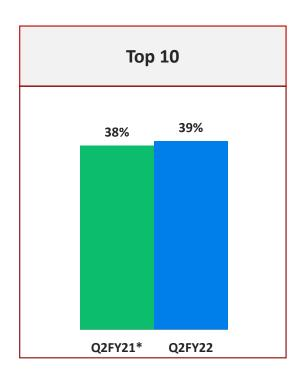


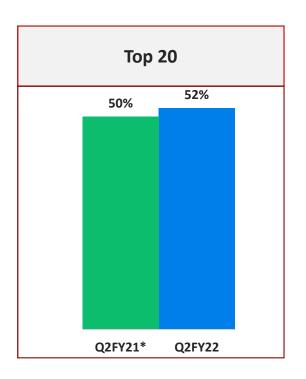
Q2 FY22 – Client Concentration



Client concentration maintained at a comfortable level







^{*} Q2FY21 figures are excluding Cignex

Key Deal Wins



US based tire company for digital transformation of Finance & Accounting processes using Datamatics IDP product TruCap+

US based credit union for digital transformation of account deposits and loan payments processes

Leading international nonprofit organization for managing and modernizing their legacy applications One of the largest mobile tower installation company to digitally transform and manage Shared Services

Expanded relationship with a large bank to manage their entire loans and mortgage processes

An Indian online commodity and derivative exchange to implement AWS cloud

Leading global life insurance company for managing backoffice operations for entire insurance life cycle





Growth Strategy & Investment Rationale

03 Financial Performance

04 Awards & Recognition

Key Analyst Coverage



FORRESTER®

Strong Performer

Forrester Wave for RPA, Q1 2021



Major Contender and Star Performer

Finance and Accounting Outsourcing (FAO)
Services PEAK Matrix – 2021



Major Contender and Star Performer

Robotic Process Automation (RPA) Products PEAK Matrix – 2021



Major Contender and Star Performer

Intelligent Document Processing (IDP) Products PEAK Matrix – 2021

Gartner

Market Guide for F&A Business Process Outsourcing Service Providers 2021



Major Player

IDC MarketScape Asia/Pacific Intelligent Automation Services 2021 Vendor Assessment

Gartner

Market Guide for Artificial Intelligence Service Providers 2021



Major Player

IDC MarketScape: Worldwide Digital Finance and Accounting Business Process Services 2021



Major Contender

Intelligent Process Automation (IPA) Solutions PEAK Matrix – 2021



Aspirants

Customer Experience Management (CXM) Services PEAK Matrix – 2021



Aspirants

Application Transformation Services PEAK Matrix—2021



Technology Leaders

SPARK Matrix™: Robotic Process Automation (RPA), 2021

Recognition: Awards



Datamatics named as 'Leader' in the IAOP 2021 Global Outsourcing 100 List of the world's best outsourcing providers

Datamatics wins IMC Digital Technology Award 2020 for its Digital Workplace solution TruBot won Bronze Stevie Award at the American Business Awards 2021 Datamatics awarded as the Best Service Provider at ICICI Prudential Annual TATVA Award 2021

Datamatics recognized at UN Global Compact Network India Innovative Practices Award "Women at Work" 2020

TruCap+ won People's Choice Stevie Award 2020 for 'Favourite New Products' Datamatics won the CRN Excellence Awards 2020 in the Enterprise Mobility & Virtual Reality category Datamatics won Rail Analysis India Award 2020 & 2019 for Automated Fare Collection technology

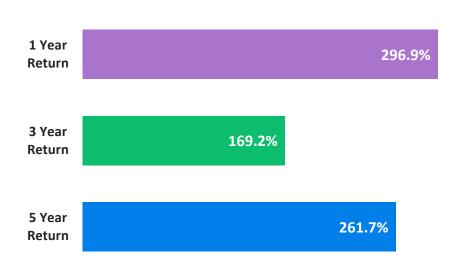
Datamatics awarded as Best
Diversity & Inclusion Award
for Gender Diversity and
Empowerment at Best
Diversity and Inclusion
Practices of Asia Seminar and
Awards 2020

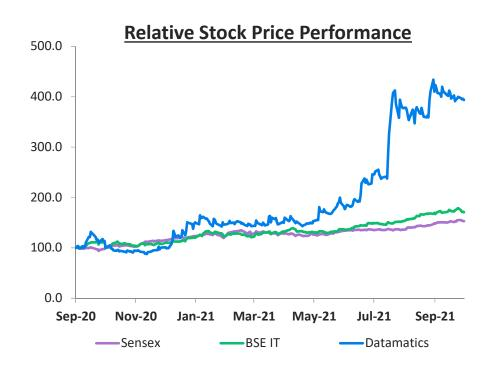
Datamatics won Market Research Society of India (MRSI) Golden Key Award 2020 for 'BMC COVID-19 Helpline Initiative'

Shareholder Value Creation



Total Shareholder Return









Thank You!

For Further Queries Contact:

Mr. Sandeep Mantri

Chief Financial Officer

Diwakar Pingle / Asha Gupta

- ☑ dpingle@christensenir.com
- □ agupta@christensenir.com