



Tourism Finance Corporation of India Ltd.

Q1FY24 INVESTOR PRESENTATION





This presentation has been prepared by **Tourism Finance Corporation of India Limited** (the "Company") solely for your information. By accessing this presentation, you are agreeing to be bound by the trailing restrictions.

This presentation does not constitute or form part of any offer or invitation or inducement to sell or issue, or any solicitation of any offer or recommendation to purchase or subscribe for, any securities of the Company, nor shall it or any part of it or the fact of its distribution form the basis of, or be relied on in connection with, any contract or commitment thereof. In particular, this presentation is not intended to be a prospectus or offer document under the applicable laws of any jurisdiction, including India. No representation or warranty, express or implied, is made as to, and no reliance should be placed on, the fairness, accuracy, completeness or correctness of the information or opinions contained in this presentation. Such information and opinions are in all events not current after the date of this presentation. There is no obligation to update, modify or amend this communication or to otherwise notify the recipient if information, opinion, projection, forecast or estimate set forth herein, changes or subsequently becomes inaccurate.

Certain statements contained in this presentation that are not statements of historical fact constitute "forward-looking statements." You can generally identify forward-looking statements by terminology such as "aim", "anticipate", "believe", "continue", "could", "estimate", "expect", "intend", "may", "objective", "goal", "plan", "potential", "project", "pursue", "shall", "should", "will", "would", or other words or phrases of similar import. These forward-looking statements involve known and unknown risks, uncertainties, assumptions and other factors that may cause the Company's actual results, performance or achievements to be materially different from any future results, performance or achievements expressed or implied by such forward-looking statements or other projections. Important factors that could cause actual results, performance or achievements to differ materially include, among others: (a) our ability to successfully implement our strategy, (b) our growth and expansion plans, (c) changes in regulatory norms applicable to the Company, (d) technological changes, (e) investment income, (f) cash flow projections, and (g) other risks.

This presentation is for general information purposes only, without regard to any specific objectives, financial situations or informational needs of any particular person. The Company may alter, modify or otherwise change in any manner the content of this presentation, without obligation to notify any person of such change or changes.

Quarter1 FY24 – Financial Highlights





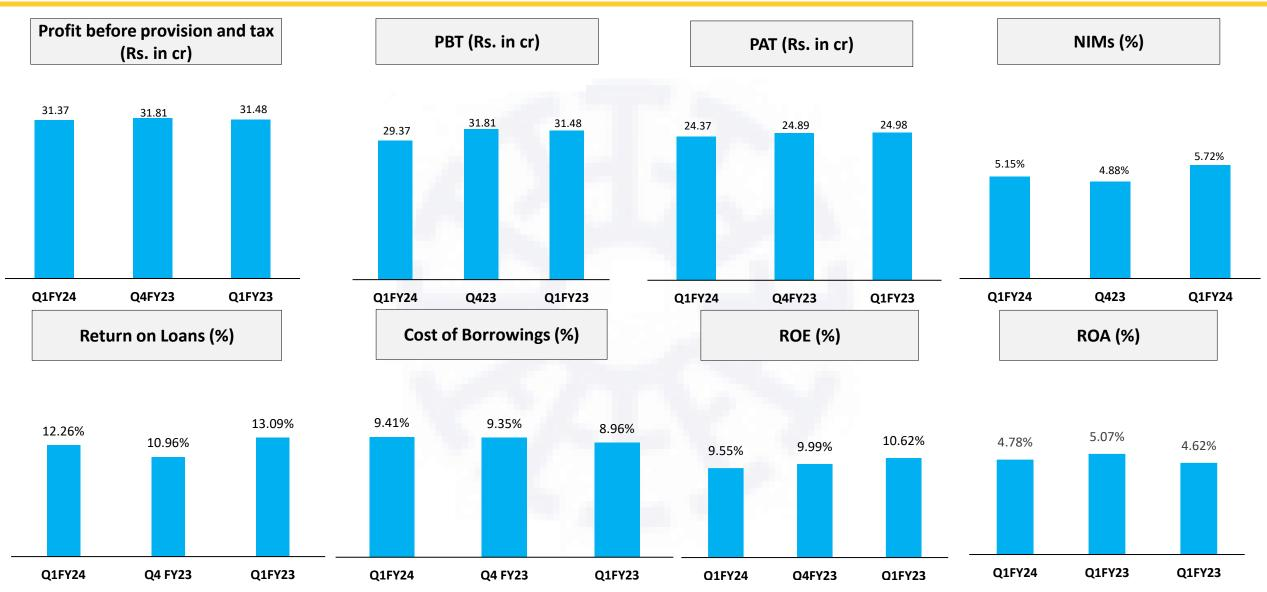
#73% of Loan Book constitutes of MSME Loans

3

Tourism Finance Corporation of India

Quarter1 FY24 – Financial Highlights





Tourism Finance Corporation of India

Profit & Loss Statement – Q1FY24



Particulars (Rs. Crs.)	Q1FY24	Q4FY23	Q1FY23	Q1 FY24-Vs-Q1 FY 23	FY23
Income					
Interest Income	49.24	45.03	56.90		197.20
Interest Expense	22.98	21.10	25.94		90.64
Net Interest Income	26.26	23.93	30.96	-15.18%	106.56
Other Income	9.95	15.16	5.91		34.50
Net Total Income	36.21	39.09	36.87	-1.79%	141.06
Expenditure					
Employee Expenses	2.96	3.30	2.94		11.59
Depreciation and Amortization expense	0.29	0.35	0.43		1.66
Other Expenses	1.59	3.63	2.02		10.33
Total Expenditure	4.84	7.28	5.39	-10.20%	23.58
Pre Provision and pre fair value diminution operating profit	31.37	31.81	31.48	-0.35%	117.48
Provisions and diminution in fair value	2.00		-		8.11
Profit Before Tax	29.37	31.81	31.48	-6.70%	109.37
Тах	5.00	6.92	6.50		21.42
Profit After Tax	24.37	24.89	24.98	-2.44%	87.95
Other Comprehensive Income	-0.01	0.59	-		3.74
Total Comprehensive Income (PAT + OCI)	24.36	25.48	24.98	-2.49%	91.69

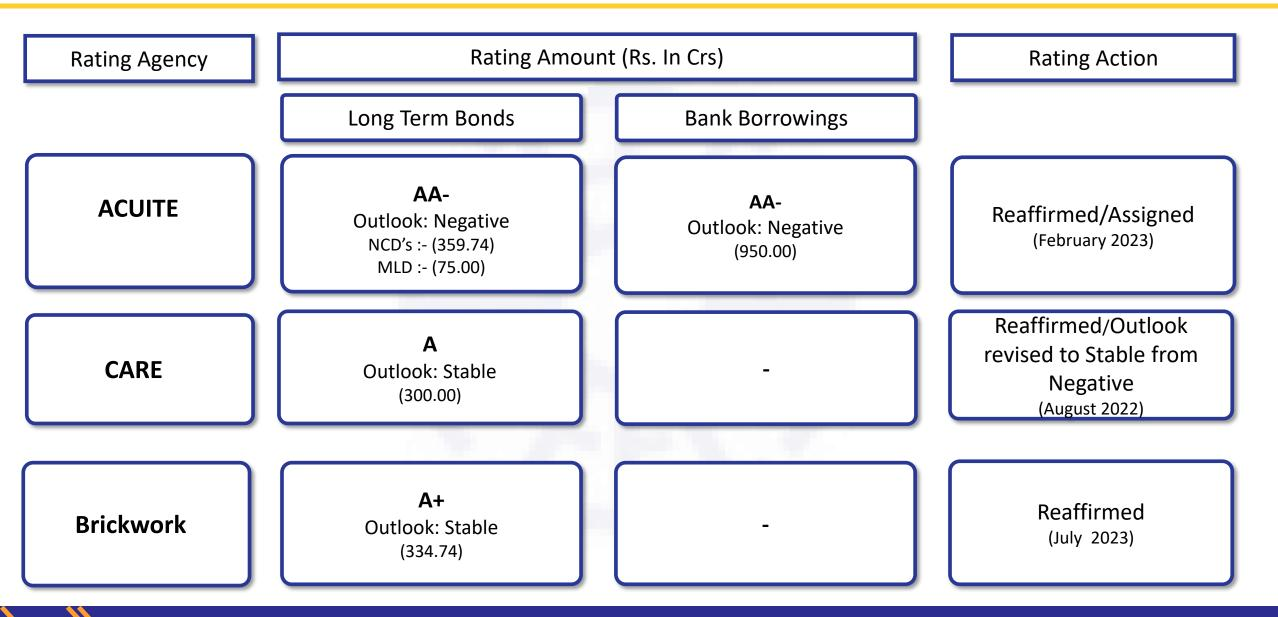
Balance Sheet for Q1FY24



Particulars (Rs. in Cr.)	Jun-23	Mar-23	Jun-22	Particulars (Rs. in Cr.)	Jun-23	Mar-23	Jun-22
Assets				Liabilities			
Financial Assets	1,993.48	1,999.65	2,041.41				
Cash & Cash Equivalents	89.96	60.98	146.76	Financial Liabilities	993.05	1,025.72	1,121.59
Bank balance other than cash & cash equivalents	1.48	1.48	1.76	Trade Payable	-		-
Receivables	0.07	0.12	0.11	Conversed /Unsequenced Dath anti-		272.10	F72 F0
Loans & Advances				Secured/Unsecured Debentures	373.27	373.10	572.59
Gross Loans & Advances	1584.45	1621.48	1591.24	Bank Borrowings	596.26	625.73	502.89
Loan to Employees (Net)	0.18	0.18	0.18	Other financial Liabilities	23.52	26.89	46.11
Less: Unamortised upfront fee	0.86	1.01	2.28	Nen Financial Link likitas	1 70	1.07	1.07
Less: Impairment Loss/ ECL	40.07	38.07	23.26	Non - Financial Liabilities	1.70	1.97	1.97
Net Loans & Advances	1543.70	1582.58	1565.88	Provisions	1.11	1.25	1.61
Investments	340.62	337.57	313.30	Other non-financial liabilities	0.59	0.72	0.36
Other Financial Assets	17.65	16.92	13.60				
Non - Financial Assets	37.25	39.83	38.59	Equity	1,041.29	1,017.10	961.75
Current Tax Assets (Net)	12.94	14.85	12.82	Equity Share Capital	90.37	90.37	90.37
Deferred Tax Assets (Net)	7.77	7.77	7.74	Reserves & Surplus	950.92	926.73	871.38
Property Plant & Equipment and Right to Use Assets	15.06	15.05	16.18				
Intangible Assets under Development and Other	0.15	0.40	0.52	Total Liabilities	2,036.04	2,044.79	2,085.32
Intangible Assets	0.15	0.40	0.52				
Other non-financial assets	1.33	1.76	1.33				
Assets classified as held for sale	5.31	5.31	5.31				
Total Assets	2,036.04	2,044.79	2,085.32				

Credit Rating







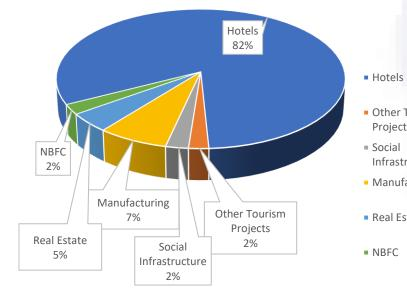


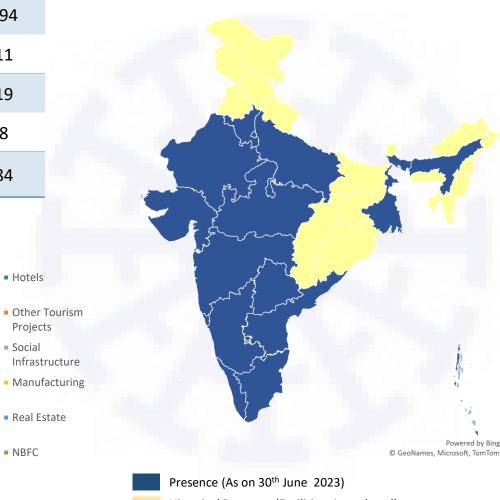
PAN India presence with Track Record of over 30 Years

Multiple Project Sanctions

. XIN.

Particulars	Projects	Rs. Crs.		
Cumulative Sanctioned	939	13294		
Cumulative Disbursement	568	8011		
Cumulative Closed	512	6319		
Cumulative Write-offs	10	108		
Outstanding Projects as on date	46	1584		





PAN India Presence

Historical Presence (F	Facilities since closed)
------------------------	--------------------------

Note: Map not to scale. All data, information, and maps are provided "as is" without warranty or any representation of accuracy, timeliness or completeness

State/Cities	# Projects
Uttar Pradesh	6
Maharashtra	6
Gujarat	5
Rajasthan	4
Madhya Pradesh	3
Haryana	4
Tamil Nadu	3
Karnataka	
Andhra Pradesh	2
Goa	1
West Bengal	2
Delhi	2
Telangana	1
Kerala	2
Andaman & Nicobar	1
Assam	1
Bihar	1
Total	46

Tourism Finance Corporation of India





Track record of Consistent Performance

Financial Performance Summary



Particulars (Rs. in Cr.)	2018-19	2019-20	2020-21	2021-22	2022-23	Q1 FY23-24
	(Audited)	(Audited)	(Audited)	(Audited)	(Audited)	(Reviewed)
Gross Interest Income	210.56	240.23	247.61	247.89	197.20	49.24
Net Interest Income	107.25	119.51	117.50	127.85	106.56	26.26
Profit before tax	113.64	97.45	99.86	107.90	109.37	29.37
Profit after tax	86.25	81.02	80.75	85.32	87.95	24.37
Equity share capital	80.71	80.71	80.71	90.37	90.37	90.37
Reserves and surplus	648.97	665.76	703.73	838.30	926.73	950.92
Tangible Net worth	729.68	746.47	784.44	928.67	1,008.94	1,033.38
Total Borrowings	1,326.64	1,451.24	1,363.60	1,278.74	1,004.73	974.98
Earnings per share(Rs.)	10.69	10.04	10.00	10.01	9.73	2.70
Book Value(Rs.)	90.40	92.48	97.18	102.76	111.64	114.35
Debt: Equity Ratio	1.82:1	1.94:1	1.74:1	1.38:1	0.98:1	0.94:1
CRAR(%)	39.01	39.56	39.87	54.59	62.65	59.67
Gross NPLs	87.14	44.82	69.48	13.54	63.62	84.82
Gross NPLs(%)	5.14	2.50	3.51	0.74	3.92	5.35
Net NPLs	47.62	28.90	56.13	6.77	47.84	65.87
Net NPLs(%)	2.81	1.61	2.84	0.37	2.95	4.16
Loan Book	1,693.82	1,793.54	1,976.64	1,834.35	1,621.48	1,584.45
Return on Loans & Advances(%)	11.81	12.73	12.34	12.60	12.27	12.26
Cost of Borrowings(%)	9.15	9.24	9.05	8.80	9.35	9.41
NIM(%)	5.21	5.51	5.31	5.77	4.97	5.15

Tourism Finance Corporation of India





Eminent Board & Experienced Management Team

Eminent Board of Directors





Dr. S. Ravi Non-Executive Chairman (Non-Independent Director)



Sh. Koppara Sajeeve Thomas Director



Sh. G D Mundra Director



Sh. Bapi Munshi Independent Director



Mrs. Thankom T Mathew Independent Director



Sh. Ashok Kumar Garg Independent Director



Sh. Anoop Bali Whole Time Director & CFO

Key Managerial Personnel...





Mr. Anoop Bali Whole Time Director & CFO

- Masters in Business Administration (Gold Medalist)
- Has over 33 years of experience in Credit appraisal, Monitoring & Recovery, NPA/Stressed Asset Management, Legal Matters, Risk Management, Accounts & Finance, Treasury and Resource Management, Corporate Advisory, etc.
- Has expertise in development of varied hospitality projects, branding and financial structuring.
- Eminent speaker at various tourism forums and has played key role in tourism planning with several State Governments/ Ministry of Tourism, Govt of India.

Experienced Team of Professionals





Mrs. Charu Singh, President

- Has over 2 decades of experience in project finance, appraisals & corporate finance functions with focus on tourism, urban infrastructure & manufacturing sectors
- Joined TFCI in 1997 and has contributed across multiple domains viz. credit appraisals, project monitoring & follow-up, credit risk management, NPA resolution and various consultancy assignments
- Holds an MBA (Finance) degree and is a qualified Cost Accountant (ICMAI). She is also an Certified Associate of Indian Institute of Bankers (CAIIB)



Mr. Debashish Dutta, Senior Vice President

- Has over 16 years of experience across Debt Syndication, Resource Mobilization, Business Development, managing Financial Institutions and Public Relations
- Holds a MBA degree and BE in Computer Technology



Mr. Rajiv Singh, Senior Vice President

- Has over 2 decades of experience with listed companies, public financial institution in Company Secretary functions, Accounts Finance, Resource Mobilisation, Banking operations, Risk Management, Treasury, RBI Compliances etc.
- An associate member of Institute of Company Secretaries of India(ICSI) Institute of Cost Accountants of India(ICMAI) and holds Bachelor of Law Degree(LLB) from Delhi University He is also a Certified Associate of Indian Institute of Bankers (CAIIB)



Mr. Sanjay Ahuja, Senior Vice President and Company Secretary

- Having over 29 years of experience in corporate laws and governance related matters
- Fellow Member of the Institute of Company Secretaries of India, member of Institute of Cost Accountants of India and is a Law Graduate
- Joined TFCI in 1995 and has contributed across multiple domains viz Corporate Laws compliances, Human Resource, Administration, Risk Management, treasury and resource raising etc.

Thank You





Mr. Sanjay Ahuja, Company Secretary

Email id: complianceofficer@tfciltd.com Website : www.tfciltd.com

