


### Leader in Lifestyle Kitchen Products











June 2020

### Safe Harbor

This presentation and the accompanying slides (the "Presentation"), which have been prepared by **Acrysil Limited**. (the "Company"), have been prepared solely for information purposes and do not constitute any offer, recommendation or invitation to purchase or subscribe for any securities, and shall not form the basis or be relied on in connection with any contract or binding commitment whatsoever. No offering of securities of the Company will be made except by means of a statutory offering document containing detailed information about the Company.

This Presentation has been prepared by the Company based on information and data which the Company considers reliable, but the Company makes no representation or warranty, express or implied, whatsoever, and no reliance shall be placed on, the truth, accuracy, completeness, fairness and reasonableness of the contents of this Presentation. This Presentation may not be all inclusive and may not contain all of the information that you may consider material. Any liability in respect of the contents of, or any omission from, this Presentation is expressly excluded.

This presentation contains certain forward looking statements concerning the Company's future business prospects and business profitability, which are subject to a number of risks and uncertainties and the actual results could materially differ from those in such forward looking statements. The risks and uncertainties relating to these statements include, but are not limited to, risks and uncertainties regarding fluctuations in earnings, our ability to manage growth, competition (both domestic and international), economic growth in India and abroad, ability to attract and retain highly skilled professionals, time and cost over runs on contracts, our ability to manage our international operations, government policies and actions regulations, interest and other fiscal costs generally prevailing in the economy. The Company does not undertake to make any announcement in case any of these forward looking statements become materially incorrect in future or update any forward looking statements made from time to time by or on behalf of the Company.













### Record FY20 Performance



Revenue +10%



**EBITDA** 

+15%



PAT

+28%

#### **Comments from Chairman & MD**

"I feel delighted to share the performance of your Company for the financial year 2019-20. The year has been encouraging as your Company registered another commendable performance with impressive top-line growth despite a challenging economy. However, the global pandemic during the last quarter brought with it unprecedented challenges and disruptive changes. At Acrysil, we have witnessed the impact of this situation, but have chosen to focus on the opportunities within these problems.

Your Company recorded its highest turnover of Rs.276 crores as compared to Rs.252 crores last year; registering a growth of 9.8%. EBIDTA increased by 14.7% to Rs. 46 crores as against Rs.40 crores in the last year.

During the year we have introduced new products and new initiatives to further strengthen Carysil brand. Our products are of global standards and have been able to garner mind space of the influencers as well as consumers.

We have built our businesses on solid fundamentals. We believe with strategic product ranges and strong balance sheet & cash position we are confident of emerge stronger from this crisis."

...Mr. Chirag Parekh

### **Key Highlights**

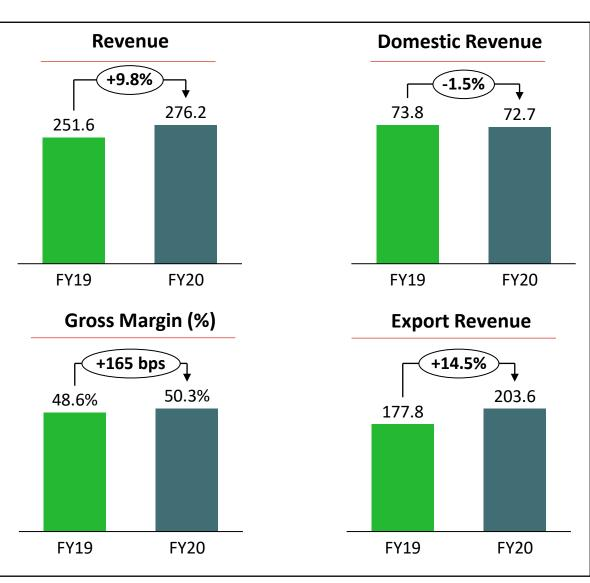
- Company reported highest ever profit of Rs. 23 crores for FY20
- Quartz sinks continue to be significant contributor to the revenues with a share of 73% as on FY20
- Homestyle Product Limited has registered YoY growth of 26% of revenue at GBP 7.13mn for FY20
- Domestic business for FY20 stood at Rs. 73 crores, contributing 26% of the total revenue
- Exports business for FY20 grew at ~15% on YoY basis, contributing
   74% of the total Revenue as on FY20
- Contributions from all products under the basket, has led to a better product mix

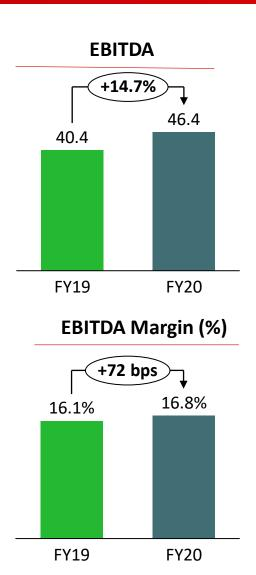


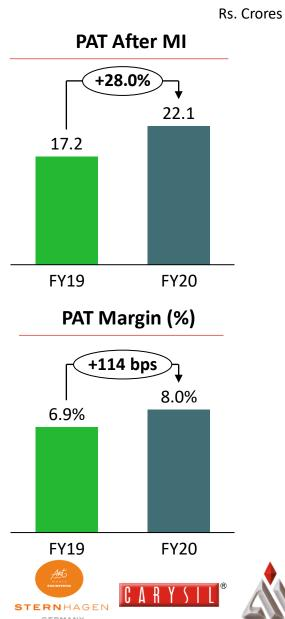




# FY20 Result Highlights

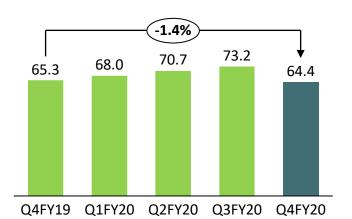




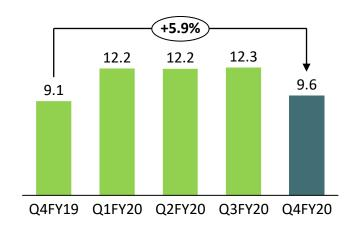


# **Quarterly Performance**

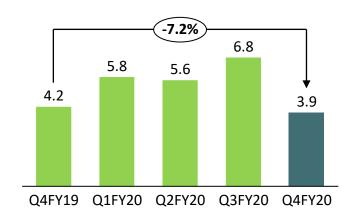
Revenue Rs. Crores



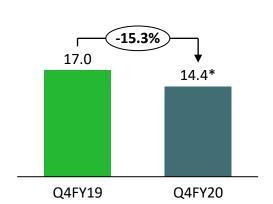
#### **EBITDA**



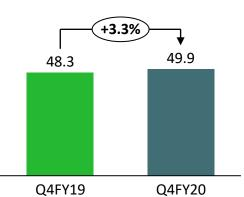
**PAT After MI** 



#### **Domestic Revenue**



**Exports Revenue** 

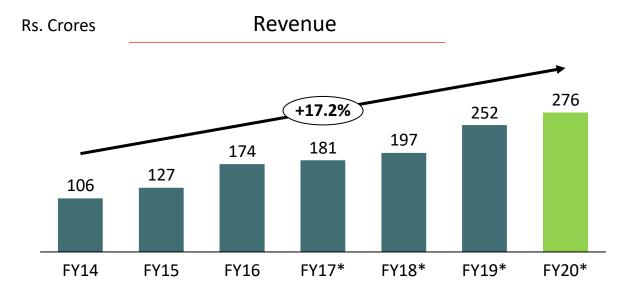


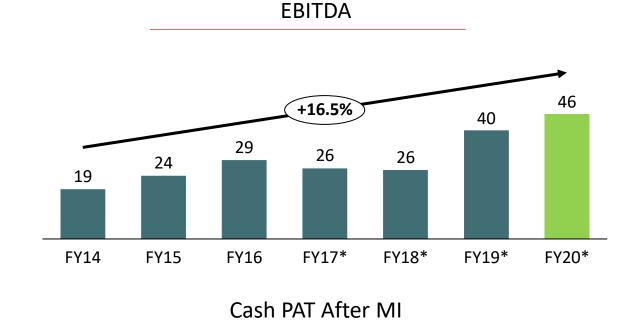


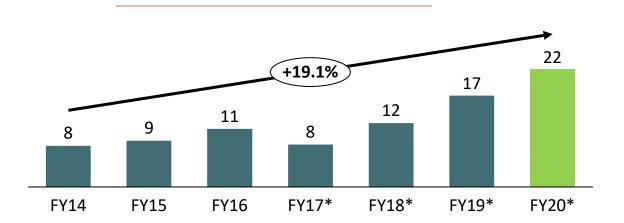




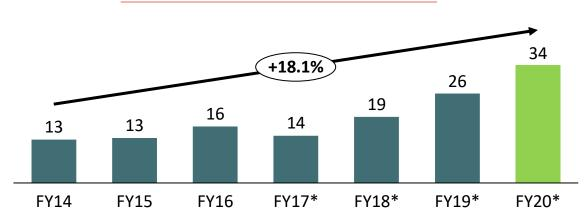
### **Consistent Growth**







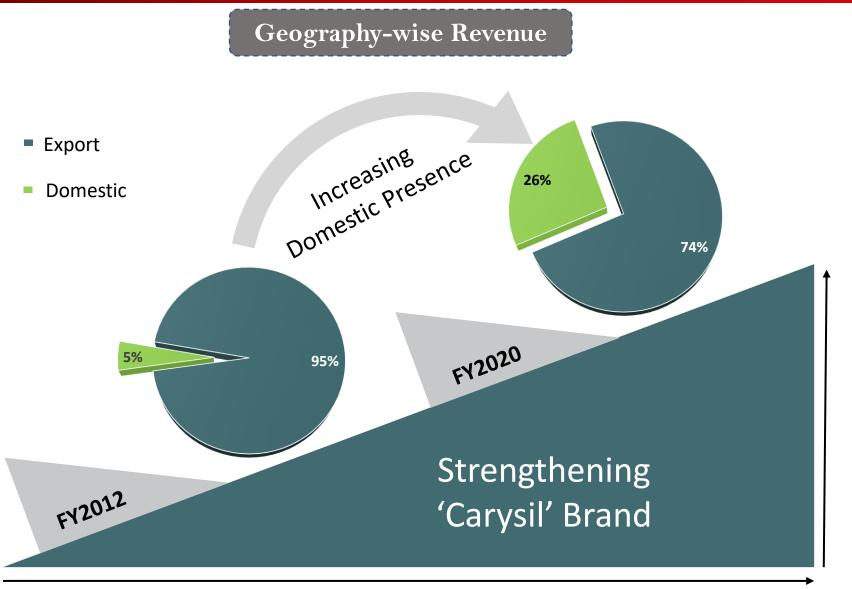
PAT After MI



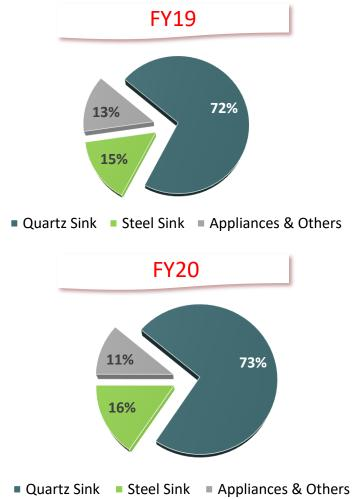




### Revenue Mix



### **Product-wise Revenue**









# Consolidated Profit & Loss

Particulars (Rs. Crs.)	Q4FY20	Q4FY19	Y-o-Y	FY20	FY19	Y-o-Y
Revenue	64.4	65.3	-1.4%	276.2	251.6	9.8%
Raw Material	30.9	32.6		137.4	129.3	
Employee Expenses	5.9	4.7		22.2	18.5	
Other Expenses	18.0	18.9		70.3	63.4	
EBITDA	9.6	9.1	5.9%	46.4	40.4	14.7%
EBITDA Margin (%)	15.0%	13.9%		16.8%	16.1%	
Other Income	1.7	0.8		4.7	2.1	
Foreign Exchange Gains/ Losses	-0.2	0.0		-0.1	1.9	
Depreciation	3.5	2.3		11.9	8.6	
EBIT	8.0	7.6	5.8%	39.3	32.0	22.6%
EBIT Margin (%)	12.5%	11.6%		14.2%	12.7%	
Finance Cost	2.2	1.9		8.8	7.8	
Profit Before Tax	5.9	5.7	3.5%	30.5	24.2	25.9%
Тах	1.4	1.4		7.6	6.7	
Profit After Tax	4.5	4.2	6.8%	22.9	17.5	30.8%
PAT After Tax Margin(%)	7.0%	6.5%		8.3%	6.9%	
MI	0.6	0.1		0.8	0.2	
PAT After MI	3.9	4.2	-6.3%	22.1	17.2	28.0%
PAT After MI Margin(%)	6.1%	6.4%		<i>8.0%</i>	6.9%	







# **Consolidated Balance Sheet**

Assets (Rs. Crs.)	Mar-20	Mar-19
Non-current assets	138.8	126.7
Property Plant & Equipment	97.8	94.2
Right to use of assets	1.4	0.0
Goodwill	23.9	23.5
Intangible Assets	1.7	1.8
Capital Work in Progress	9.1	3.5
Financial Assets		
(i) Others Non-Current Financial Asset	1.5	1.7
Other Non-Current Assets	3.4	2.0
Current Assets	186.0	163.9
Inventories	59.7	53.7
Financial Assets		
(i) Trade receivables	62.3	54.3
(ii) Cash and Cash Equivalents	5.9	5.1
(iii) Bank Balances other than above	13.6	8.8
(iv) Loans	0.1	0.1
(v) Other Current Financial Assets	10.8	9.4
Other Current Assets	12.8	17.2
Current Tax Assets (Net)	20.7	15.2
Total Assets	324.8	290.6

Liabilities (Rs. Crs.)	Mar-20	Mar-19
Total Equity	160.2	136.5
Share capital	5.3	5.2
Other Equity	152.5	127.7
Minority Interest	0.0	2.1
Money received against Share Warrants	2.4	1.6
Non-Current liabilities	16.7	19.5
Financial Liabilities		
(i) Borrowings	13.7	16.6
Deferred Tax liabilities (Net)	2.0	2.5
Provisions	0.6	0.4
Other financial Liabilites	0.5	0.0
Current liabilities	147.9	134.7
Financial Liabilities		
(i) Borrowings	68.4	68.2
(ii) Trade payables	29.0	31.2
(iii) Other Financial Liabilities	21.9	13.9
Other current liabilities	4.5	4.1
Provisions	0.8	0.3
Current Tax Liabilities	23.4	16.9
Total Liabilities	324.8	290.6







# **Consolidated Cash Flow Statement**

Particulars (Rs. Crs.)	Mar-20	Mar-19	
Net Profit For The Year	22.9	17.5	
Adjustments for: Non-Cash Items / Other Investment or Financial Items	29.1	23.0	
Operating profit before working capital changes	51.9	40.5	
Changes in working capital	-14.4	-22.7	
Cash generated from Operations	37.5	17.8	
Direct taxes paid (net of refund)	-7.4	-8.2	
Net Cash from Operating Activities	30.1	9.6	
Net Cash from Investing Activities	-19.5	-17.2	
Net Cash from Financing Activities	-9.9	-4.3	
Net Decrease in Cash and Cash equivalents	0.8	-11.9	
Add: Cash & Cash equivalents at the beginning of the period	5.1	17.0	
Cash & Cash equivalents at the end of the period	5.9	5.1	







### **COVID-19 Business Update**

#### **Business Operations:**

- From April 14, 2020 partially started manufacturing operations to meet export orders backlog
- Currently operating in 3 shifts with capacity utilization at 80%
- We are taking necessary preventive measures like social distancing, temperature testing, providing masks and sanitization facility to all workers etc. to avoid any infection due to COVID-19;
- Most of our labourers are from local villages, so we are not facing any issue of migrant labour
- We have sufficient export order book to scale up production capacity.
- We have sufficient stock of Raw Materials to meet production requirements

### **Demand for its products/ services:**

 Demand in export market is adequate however domestic demand is expected to improve once the situation normalizes

#### **Profitability:**

 Profitability for the Quarter 1 (April 2020 to June 2020) expected to be affected due to lockdown and partial manufacturing capacity utilization. However it is expected to improve from Quarter 2 (July-Sep-20) onwards

### **Supply Chain:**

• We have not observed any major supply chain issues

#### **Liquidity position:**

- We have conserved resources to maintain liquidity position in the company
- Company has Rs. 20 crores as Cash & Cash equivalents as on 31st March 2020
- Company is capable to service all debts as and when due.

The Company has contributed **Rs. 20 lakhs towards PM CARE Fund** for fight against COVID-19







# Safety measure implemented to fight against Covid-19



#### **Work from Home**

- Implemented work from home during the nationwide lockdown
- Post lockdown we have re-started Corporate offices with limited workforce
- Bhavnagar plant is operating in 3 shifts



#### **Sanitization & Social Distancing at workplaces**

- Regular sanitization undertaken at offices & factory for safety of employees
- Workplace area sanitization before every shift and staff bus and car sanitization before every use



#### **Employee Screening & adhering to safety protocols**

• Regular thermal screening of employees at our factory and Mumbai office on daily basis to ensure safety of employees



#### Mask & Sanitization distribution & compulsion

• Compulsion for the use of mask and hand sanitization every 2 hours and following all the protocols and guidelines



#### **Extending support to workforce**

• Distributing Food kit to Acrysil employees, needy and poor people in nearby villages















# Incorporation of a Wholly Owned Subsidiary

- Acrysil has incorporated a Wholly Owned Subsidiary (WOS) namely "ACRYSIL USA Inc" under Business Corporation Law of the State of New York
- It was incorporated on April 30, 2020
- Major purpose is for expansion of our presence in USA. The Subsidiary will help us penetrate deeper in the markets by building a network across America and increase our market share. The Company will be dealing in Kitchen, Bath Products and Tiles







# Strengthening "STERNHAGEN" Brand











"Unveiling the new Rose Gold collection of Premium Sanitary ware and Bath fittings"









# Strengthening "STERNHAGEN" Brand

- Acrysil has signed an agreement with Farah Ali Khan a well-known Jewellery Designer and Indian Gemologist for their brand
   Sternhagen
- Farah Ali Khan has been designing the jewellery for India's top business families and famous Bollywood stars.
- The Company will promote and market the collections designed under the brand "Farah Khan for Sternhagen"
- Sternhagen is a well-known top-of-the-line brand from Germany. Sternhagen is attributed with creating the concept of the first full bathroom suite
- The range of Sternhagen Bathroom Suites was launched way back in FY17. The aim was to produce luxury bathroom interiors, sanitaryware, highlighter tiles, and fittings, which would cater to both domestic and international markets.

"We feel extremely confident that the distribution and resource strength of Acrysil coupled with Farah Ali Khan's distinctive sense of aesthetics and style will make Sternhagen the most preferred brand in the premium category of Bathroom Suites"

















### Numero Uno Position

Only manufacturer in India &
Asia in Quartz Sink

Brands - "CARYSIL" & "STERNHAGEN"

Exports to **55 countries** worldwide

India's **1**<sup>st</sup> state of art Show Room cum Experience Center in Ahmedabad & Mumbai

Certification for

ISO 9001:2008, ISO 14001:2004 OHSAS

18001:2007

PAN India presence ~ +1,500 dealers, 80 Galleries, 82 Distributors

**Exclusive product galleries** for 'Carysil'

Quartz Sink Capacity : **500,000** sinks per annum in FY20

Introducing Composite Tiles, 2<sup>nd</sup>
Manufacturer in world

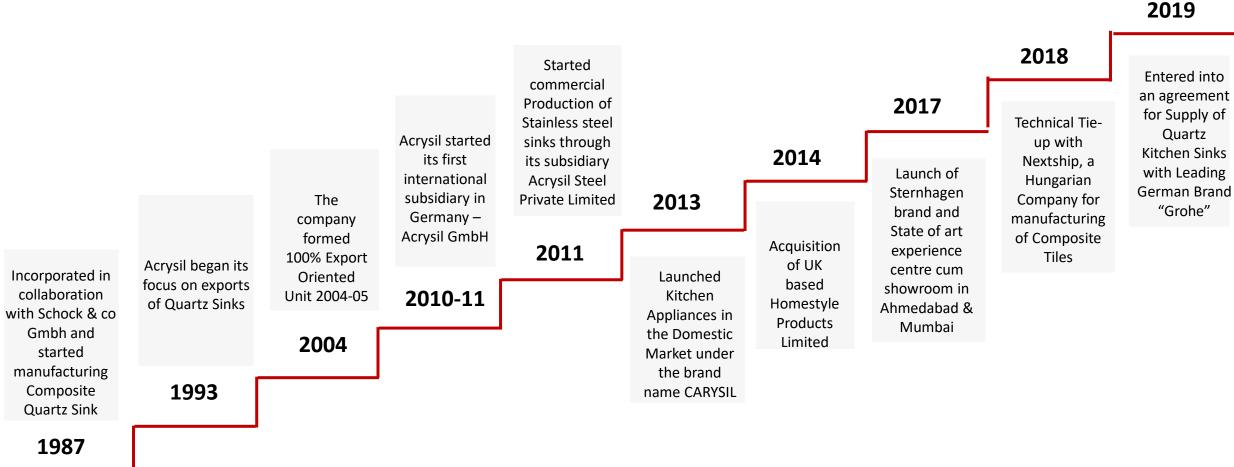






### Acrysil – Over the Years

### Today, Acrysil is India's only indigenous brand of kitchen sinks made of Quartz









### Pillars of Integrated Business

#### **Brand**

 Brand promotion on TV and in print, along with exposure through sponsorship of events like Times Food and MasterChef Australia

Introduced a new top-of-the-line brand titled 'Tek Carysil', featuring kitchen sinks, faucets and appliance that represent a revolution in design, style and quality

Vision is to build global brands

### **Distribution Network Gallery**

- The acquisition of 100% stake in a distribution company: Homestyle Product Limited, in UK which outsources sinks and sells to the top customers
- Vital access to key customers based in markets in Europe and UK
- Current Domestic Market: ~+1,500 Dealers, ~80 Galleries
   & 82 distributors

### **Manufacturing Facilities & Technology**

- Quartz Sinks: 500,000 pa , Stainless Steel: 75,000 pa and Appliances: 7,000 pa
- Enjoy in-house capability extends to manufacturing and assembling chimneys, hobs, hob-tops and food waste disposers
- Technology: Only company in India and Asia and among 4 companies globally to have the technology to manufacture Quartz Sinks



#### **Product Basket**

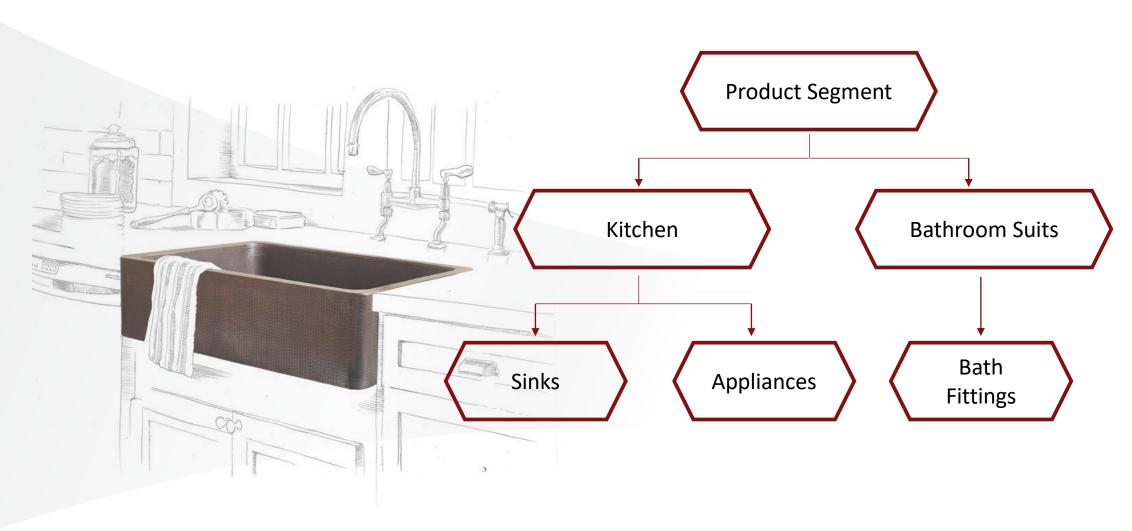
- Offers a wide range of cutting edge technology products to customers based on their needs
- Continue to hold the market's attention with new product categories, new launch events, new technologies, and new models





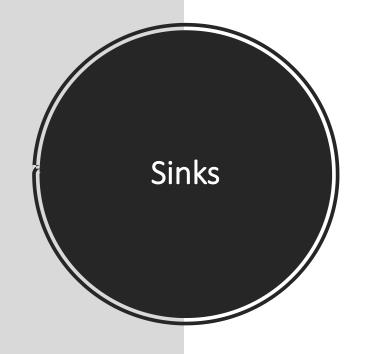



# **Increasing Product Portfolio**













# Only Company to make Quartz Sinks in Asia

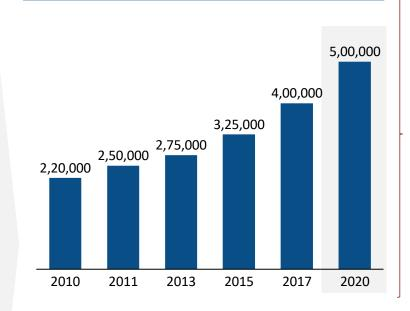
The **only company** in all of Asia and among a few companies worldwide: manufacturing quartz kitchen sinks to **global standards of quality, durability and visual appeal** 

2 plants having a combined capacity of 5,00,000 Quartz kitchen sinks annually

Developed more than **120+ models** to cater to various segments and markets

The brand is available in **more than 1,500 outlets**, and is a preferred choice of builders and Modular Kitchen Studios in the premium segment

### Capacity of Quartz Sinks (per annum)





#### **Huge Market Potential for Quartz Sinks**

Globally there are only 4 players producing Quartz Sinks. 90-95% of the industry makes use of Stainless

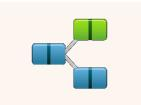
Steel and only 5-10% makes use of Quartz Sinks







### Stainless Steel Sinks – Quadro Sinks the Focus Area



Stainless-Steel Sinks

Contribution: 16% to Consolidated revenue \*



Production Capacity: 75,000 sinks per annum Quadro (Designer) Sinks: 100% Utilization Press Steel Sinks: 70% utilization





Target Market for Quadro (Designer) Sinks: Caters to **high end segment** who are willing to pay a premium for superior quality,
design and finish



**Innovation:** New innovative products like Micro Radius and Square Sinks



**Acquisition of a distribution company** in the UK will help selling in the top customers in that country; boosting exports


















# Kitchen Appliances – Multifold Growth Opportunity



Chimneys



**Dish Washer** 



**Cook Tops** 



Poised to become a significant player in the overall Kitchen Segment:

**Manufacturing and Trading of Appliances** 



**Expansion of Appliances Range** 



Constant Innovation, Research, Development & Design



Edge over **Price**, **Quality** and **Delivery Fronts** 

People are looking to give personality to their kitchens and bathrooms through use of OUR Appliances and

Products



Currently contributing ~7% to the Revenue



**Built in Ovens** 



**Wine Chillers** 



Hoods



**Cooking Range** 



**Micro Wave Owens** 









### Bath Segment – Synergetic Move to Leverage Quartz Technology

#### STERNHAGEN

GERMANY

- Brand owned by Acrysil's Wholly owned Subsidiary in Germany, 'Acrysil GmbH'
- 60+ Showrooms & SIS for displaying the products

### **Branding**

FUNDAMENTALS OF THE BUSINESS Launched its luxury brand Sternhagen via its wholly owned German Subsidiary 'Acrysil GmbH'

### **Product Details**

Sternhagen washbasins are made from Sani-Q, designed by EMAMIDESIGN



#### **Achievements**

Won 52 international awards, among them the Red Dot Award (Best of the Best)

#### Synergy

Synergy in Quartz Sink Technology helped in developing patented high quartz material to take bathroom design to new level





#### **Range of Products**

Premium Sanitary Ware, Fittings, Highlighter Tiles



Developed full bathroom concepts and will shortly launch the whole range of bathroom products, including Fittings, WCs, etc.





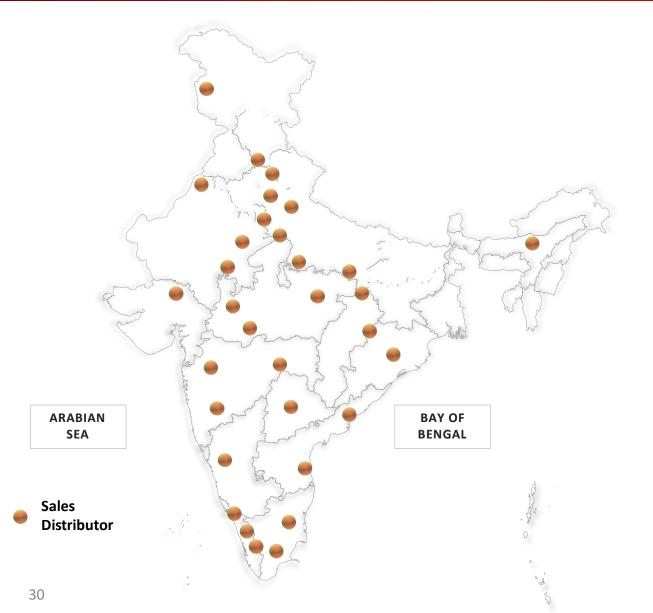


### Products with Global Standards sold in 55 Countries

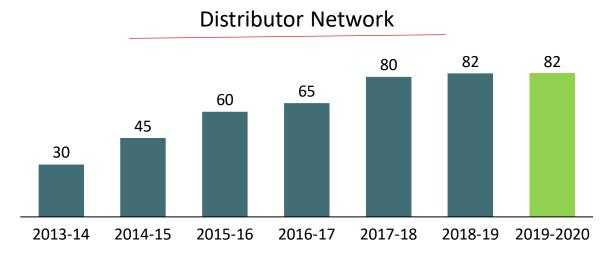
Company presently exports to over 55 countries. Plan to expand further by acquiring new customers and penetrating in new geographies



# Domestic Presence - Strengthening of our Brands













# Moulds an Integral Part of Manufacturing Process

Input

### **Processing**

Output

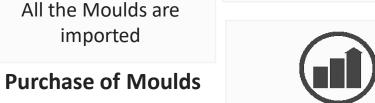
### **Variety of Moulds**



- Has more than 130 moulds
  - 350+ SKU's



Place: Bhavnagar, Gujarat



imported

A Mould can be utilized for 15+ years

**Life of Moulds** 



### **Production Capacity**



500,000 units per annum



Made as per the customer needs

**Made to Order** 





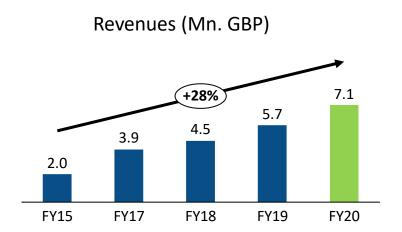


### Presence in UK through Acrysil Products Ltd.

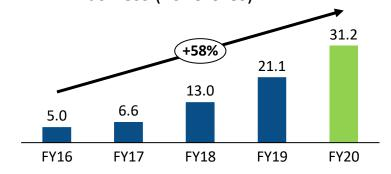
(formerly known as Homestyle Products Ltd.)

Acrysil holds 100% in Homestyle Products through Acrysil UK Limited

The name of Homestyle Products Limited has been changed to Acrysil Products Limited



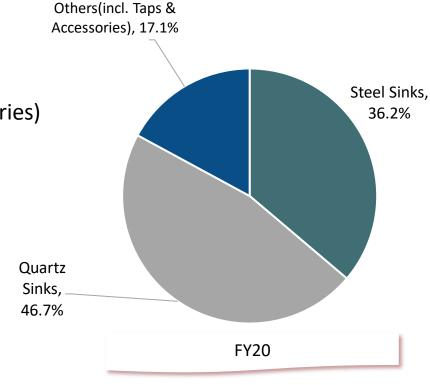
Revenues from Quartz Sink Business (Rs. Crores)



#### **Products sold under Acrysil Products Ltd.**

(formerly known as HomeStyle UK)

- 1. Quartz Sinks
- 2. Steel Sinks
- 3. Others (Incl. Taps & Accessories)









### Our Distribution Model

#### International

# STRATERGIC Acquisition of Homestyle UK Limited

(now known as Acrysil Products Limited - A kitchen products distribution company)

with 100% Stake

Significant Presence in UK

Market

Outsources and sells it to the Top Customers

Key Alliances with partners in USA, Israel, Denmark &Germany

Increase in Market Presence and Visibility

### **Domestic**

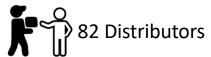
Strong Foothold in India





65 Franchise Shop







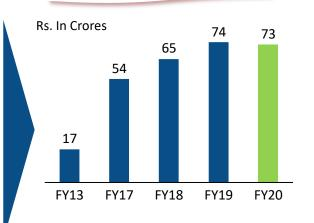
5 Offices

High Demand of **Modular Kitchen** &

Consumer Preference towards adding **Aesthetic Value to the** 

Kitchen

#### **Domestic Revenue**









### Multiple Growth Drivers

# O1 Strong Distribution Network

Strengthen the Distribution network by tie up with Homestyle and plan to add new 100 galleries and 34 more distributor

# O2 Branding & Technology

Focused on capturing the Brand Mindspace of niche Consumers

# O3 Huge Product Range

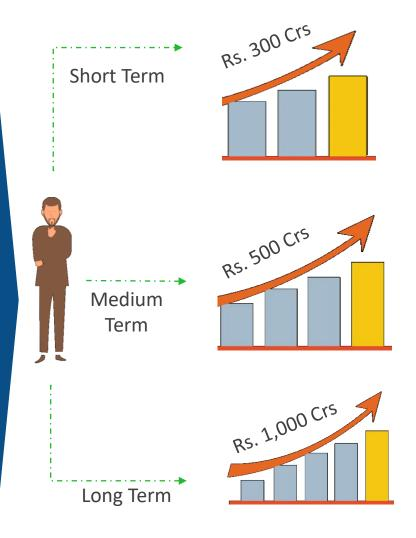
Entry into the kitchen appliances market with innovation, R&D and design capabilities – Aim to become a major player

### 04 Expansion

Currently catering to 50+ countries strive to spread the wings to 70 countries in next three years by exploring the uncatered geographies

# Only Quartz Sink Company

Only company in India and amongst the 4 global players manufacturing Quartz Sinks









### **Board of Directors**



Mr. Chirag A. Parekh

- He holds a BBA Degree from premier 'European University'
- After joining the company in 1993, he successfully steered it to become one of the leading brands increasing the turnover from Rs. 3.5 Crores in 1993 to Rs. 276 crores in 2020
- He heads the company as the managing director since 2008



### Mr. Jagdish R. Naik

- A Chartered Accountant, was a partner of a reputed Accounting firm - M/s S.V. Ghatalia & Associates for more than 9 years . Presently, he advises many companies on corporate matters
- He is a Corporate Advisor to Excel Industries Limited, Transpek
   Silox Industry Limited and Shah Granites Group of Companies



#### Dr. Sonal Ambani

- A Ph.D in business management and an MBA in marketing and finance
- She also holds two patents granted in the US, namely, 'Systems and Method for providing Financial Services to children and teenagers' and 'Purchase management system and electronic receipts'




### Mr. Pradeep Gohil

- A highly qualified professional, has been associated with various organisations.
- He is also associated with the Rotary Club, Bhavnagar
- He has experience in the field of chemical engineering for more than 35 years



Mr. Ajit Sanghvi

- A Chartered Accountant, has extensive experience in financial service industry and stock broking.
- He serves as a director of Sterling Consultancy Services Pvt. Ltd., Hrisal Investment Advisors Pvt. Ltd., MSS Securities Pvt. Ltd. And Harileela Investrade Pvt. Ltd.



#### Mr. Rustam Mulla

- LLB, Advocate and he has been involved in a wide spectrum of legal practice over the last 20 years
- He is a Founding Partner at M/s Desai Desai Carrimjee & Mulla (DDCM)-Advocates & Solicitors, Mumbai
- His core areas of practice: Corporate Law, Property & Realty Laws, Dispute Resolution, arbitration and commercial Litigation





### Awards & Certifications











Award Certificate for Manufacturing Innovation & Design

If Design Award to Sternhagen SaniQ kristall wash basin

FGI's Award for 'Best Exports Performance & Promotion'

IPF Fastest growing Manufacturing Company Award

Certificate for 'Best CSR practices' by Rotary Club

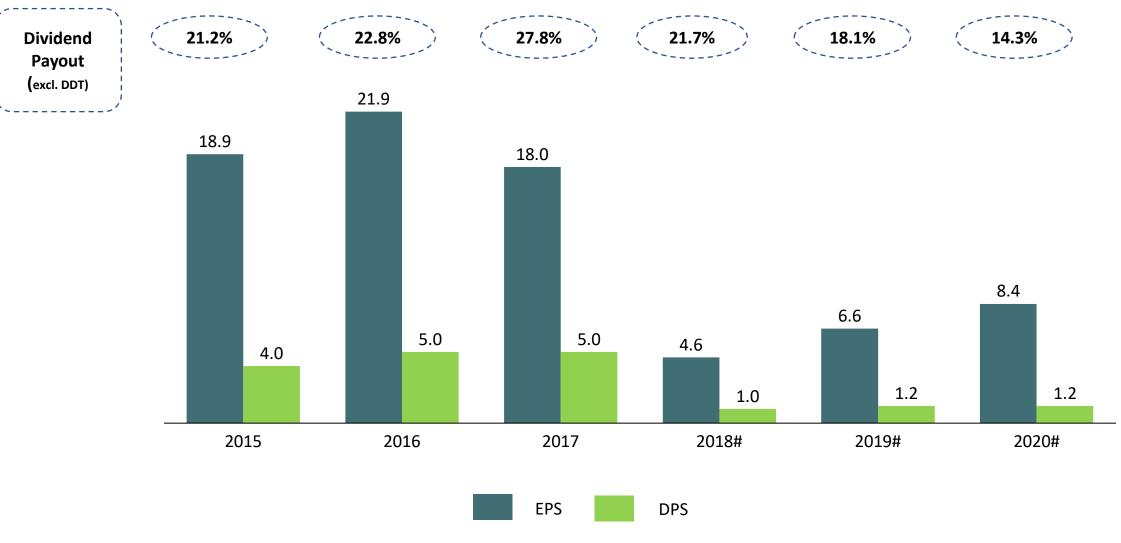
FGI's Award for 'Good Industrial Relations'







# Regular Dividend Payout















# **ACRYSIL LIMITED**

### For further information, please contact

Company:	Investor Relations Advisors :
Acrysil Limited CIN: L26914MH1987PLC042283 Mr. Anand Sharma - CFO cfo@acrysil.com	Strategic Growth Advisors Private Limited CIN: U74140MH2010PTC204285 Ms. Neha Shroff/ Ms. Khushbu Shah neha.shroff@sgapl.net/ khushbu.shah@sgapl.net +91 7738073466/ +91 9820601181
www.acrysilcorporateinfo.com	www.sgapl.net