

(Formerly known as Manvijay Development Co. Ltd.) An ISO 9001 : 2015 Company

Ref: WIML/BSE/IP/NOV-2021

Date: 09th November, 2021

To Corporate Relations Department BSE Limited Phiroze Jeejeebhoy Towers, Dalal Street, Mumbai-400 001.

Scrip Code: 538970

Ref: - Wardwizard Innovations & Mobility Limited (Formerly known as Manvijay Development Company Ltd).

Sub: Investor Presentation

Dear Sir/Madam,

The Investor Presentation made to the Analysis is enclosed "Q2FY22 – Result Highlights-sept2021" Kindly take the same on record and acknowledge the receipt.

Thanking you, For Wardwizard Innovations & Mobility Limited (Formerly known as Manvijay Development Company Ltd)

Jaya Ashok Bhardwaj
Company Secretary and Company

Joya Bland

CIN NO. - L35100MH1982PLC264042

Registered office address - 401,Floor-4,23/25,Dhun Building,Janmabhoomi Marg,Horniman Circle,Fort, Mumbai- 400001(Maharashtra), India

Corporate Office - C-222, GIDC Makarpura Industrial Estate, Vadodara - 390010, Gujarat, India

Email id - compliance@wardwizard.in Website - www.wardwizard.in Tel No. - +91 9727755083

WARDWIZARD INNOVATIONS & MOBILITY LTD



DISCLAIMER



This presentation has been prepared by Wardwizard Innovations & Mobility Ltd (the "Company") solely for information purposes and does not constitute any offer, recommendation or invitation to purchase or subscribe for any securities, and shall not form the basis or be relied on in connection with any contract or binding commitment what so ever. No offering of securities of the Company will be made except by means of a statutory offering document containing detailed information about the Company.

This Presentation has been prepared by the Company based on information and data which the Company considers reliable, but the Company makes no representation or warranty, express or implied, whatsoever, and no reliance shall be placed on, the truth, accuracy, completeness, fairness and reasonableness of the contents of this Presentation. This Presentation may not be all inclusive and may not contain all of the information that you may consider material. Any liability in respect of the contents of, or any omission from, this Presentation is expressly excluded.

Certain matters discussed in this Presentation may contain statements regarding the Company's market opportunity and business prospects that are individually and collectively forward-looking statements. Such forward-looking statements are not guarantees of future performance and are subject to known and unknown risks, uncertainties and assumptions that are difficult to predict. These risks and uncertainties include, but are not limited to, the performance of the Indian economy and of the economies of various international markets, the performance of the industry in India and world-wide, competition, the company's ability to successfully implement its strategy, the Company's future levels of growth and expansion, technological implementation, changes and advancements, changes in revenue, income or cash flows, the Company's market preferences and its exposure to market risks, as well as other risks. The Company's actual results, levels of activity, performance or achievements could differ materially and adversely from results expressed in or implied by this Presentation. The Company assumes no obligation to update any forward-looking information contained in this Presentation. Any forward-looking statements and projections made by third parties included in this Presentation are not adopted by the Company and the Company is not responsible for such third party statements and projections.

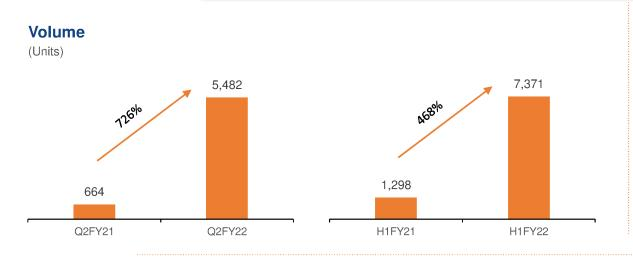


Quarterly Update

Quarterly & Half-Yearly Financial Highlights

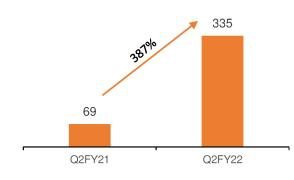


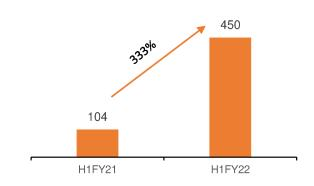




Revenue from Operations

(INR Mn)

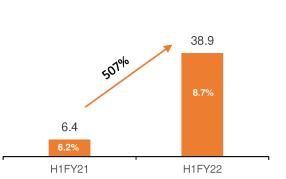




EBITDA / EBITDA Margin

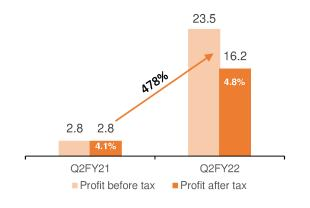
(INR Mn / %)

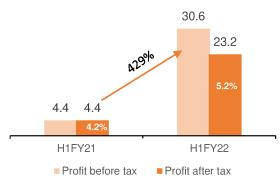




PBT / PAT / PAT Margin

(INR Mn / %)





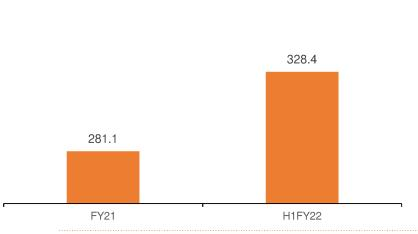
Balance Sheet -Financial Highlights

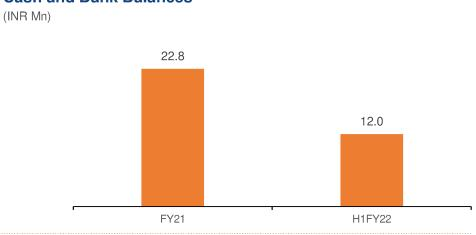
Net Worth
(INR Mn)





Capital Expenditure





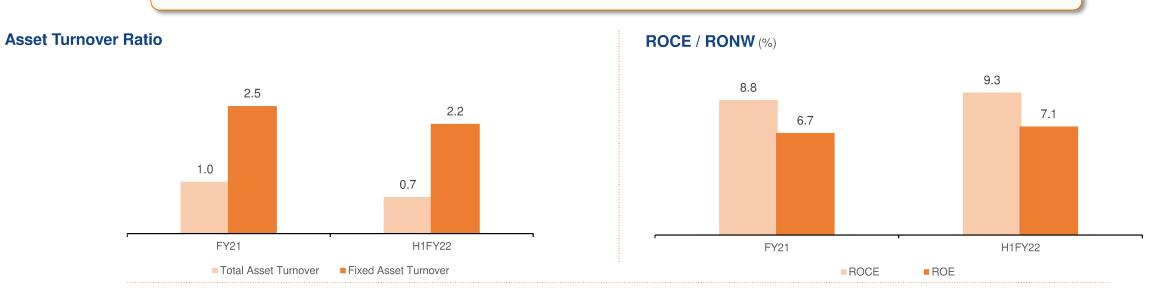
Gross and Net Working Capital (INR Mn) 374.1 188.2 89.4 FY21 H1FY22 Gross Working Capital Net Working Capital

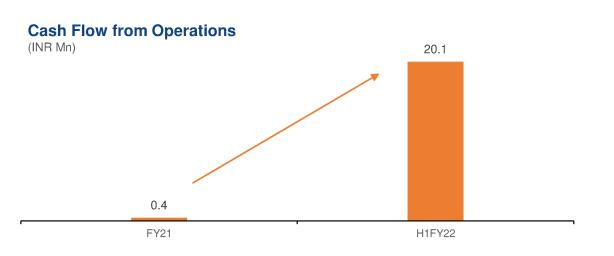


Key Ratios - Financial Highlights



Focus to improve efficiency and overall return profile





P&L Snapshot



Amount in INR mn	Q2 FY22	Q2 FY1	YoY %	H1 FY22	H1 FY21	YoY %	Q1 FY22
Revenue From operations	335	69	387%	450	104	333%	115
Other Income	0.2	0.2	-13%	1	0	294%	1
Total income	335	69	386%	450	104	333%	115
Gross Profit	51	13	306%	81	21	288%	30
% margin	15%	18%		18%	20%		26%
EBITDA	28	4	594%	39	6	507%	11
% margin	8%	6%		9%	6%		10%
PBT	24	3	741%	31	4	596%	7
% margin	7%	4%		7%	4%		6%
PAT	16	3	478%	23	4	429%	7
% margin	5%	4%		5%	4%		6%

Quarterly Highlights



Particulars (Rs mn)	Q2 FY22	Q2F Y21	Y-o-Y	Q1 FY22	H1 FY22	H1 FY21	Y-o-Y
Volume (in No)	5,482.0	664.0	725.6	1,889.0	7,371.0	1,298.0	467.9
ASP (in Rs)	58,721.5	82,195.8	-28.6	51,391.7	56,843.0	42,047.8	35.2
Joy e-bikes (Rs mn)	321.9	54.6	489.8	97.1	419.0	54.6	667.7
Colos	225.0	68.8	207.1	114.0	449.6	103.9	222.6
Sales	335.0	08.8	387.1	114.6	449.6	103.9	332.6
COGS	283.7	56.1	405.5	84.8	368.4	83.0	344.0
% Sales	84.7	81.6	3.8	74.0	81.9	79.8	2.6
Cuesa Duefit	E1 2	12.7	305.7	29.8	81.2	20.0	207.6
Gross Profit	51.3					20.9	287.6
% margins	15.3	18.4	-308 bps	26.0	18.1	20.2	0.0
Total Opex	23.5	8.9	166.0	19.7	43.2	14.8	192.6
% Gross Profit	45.9	69.9		65.9	53.2	70.5	-24.5
EBIDTA	28.0	4.0	593.7	10.9	38.9	6.4	506.7
% margins	8.4	5.9	249 bps	9.5	8.7	6.2	40.2
70 11101 81110	0	0.0		0.0	0.7	0.1	.0
Depreciation	4.5	1.2	261.5	3.8	8.3	2.0	311.4
% EBITDA	16.0	30.7		35.1	21.4	31.5	-32.2
PBT	23.5	2.8	740.8	7.1	30.6	4.4	596.4
rdi	23.3	۷.٥	740.0	/.1	30.0	4.4	330.4
PAT	16.2	2.8	478.4	7.1	23.2	4.4	429.3

- Q2FY22 Clocked a revenues to the tune of Rs 335mn with a volume growth of more than 8x YoY backed by better sales channel utilization thus indicating sanguine adoption of greener mobility by consumers
- Increase in the operating expenses of Rs 23.5mn attributed due to increase in the other expenses mainly ad-promo and sales expenses and rental cost
- EBITDA rose 594% YoY with margins at 8.4% this was on the back of better utilization levels, sales volume mix and operating leverage push
- PAT for the second consecutive quarter has witnessed a remarkable leap of 8x to Rs 16.2mn growing in excess of 478%
- The company is optimistic of closing the fiscal on a stronger note given the onset of the festive, healthy order book, scaling up the distribution network and adoption of automatic assembly lines which will go operational in the month of October 2021

Commenting on the Quarter: From the Management



We highlighted in our previous investor communique that how our efforts are being channelized in the right direction and steering your company towards profitable growth. The quarterly figures reflects it and exhibits execution capabilities of the management in the right direction. Our programme to scale up the distribution channels is gaining traction and are committed to strengthen our footprints in select pockets of growth regions that offer huge opportunities.

In the quest to address the ever growing demand of the EV customers, we have decided to fasten the time to market our product offerings by leveraging the use of technology with automation. This will not only boost our production capacity but will also bring economies of scale to our operations

Our volume growth month on month is just a testimony to our strategy and vision that we have for your company

Yatin Gupte – Chairman and Managing Director



Q2FY22 witnessed a spill over effect in volume from the last quarter and with strong enquires followed by bookings your company was able register voluminous and profitable growth in the quarter.

We expect the festive season to bring cheer with good set of volume growth. New product launches (2-3 new variants) by the end of fiscal, focus of localisation and making in-roads in the south and east markets of India may aid your company in ending the fiscal on a strong note.

Sneha Shouche- Executive Director and CFO

The Way Forward





04

C



Increase Market Share

To Capture a sizeable market Share by 2025E

New 2-w EV launches

New EV offerings at various price points



05

02



Widen geographic footprints

Increase dealer and distributor count and footprints and expanding their business operation Pan-India

Foraying into new segment

Launching 3 new Robust EV models which are high speed mopeds which would increase targeted population across India



06

03

Export Revenues

Target international geographies and attain reasonable sales mix from the export markets by 2024E

Export destination to be mainly African, Middle –east and European countries

Capacity Expansion

Targeting to set up a small assembly plant in Kerala and West Bengal and Ramp up manufacturing facilities

Wardwizards Notable Strengths



