

July 30, 2023

To, Listing Department **BSE Limited** P.J Towers, Dalal Street, Fort, Mumbai – 400 001 To, Listing Department **National Stock Exchange of India Limited** Exchange Plaza, 5th Floor, Plot No. C/1, G Block, Bandra Kurla Complex, Bandra (E), Mumbai – 400 050

Scrip Code: 543614

Symbol: TIPSFILMS

Subject: Submission of Presentation of Analysts/Investors Meeting

Dear Sir/ Madam,

This is further to our letter on the Investor/ Analyst call scheduled on July 31, 2023 at 12:30 p.m. (IST) and pursuant to Regulation 30 of SEBI (Listing Obligations and Disclosure Requirements) Regulations 2015, we enclose herewith a copy of Investor Presentation with respect to Unaudited Financial Results of the Company for the quarter ended June 30, 2023.

The same shall be uploaded on our website https://tipsfilms.in/

Kindly take the same on your record.

Thanking You,

For Tips Films Limited

Vinit K. Bhanushali Company Secretary

Encl: a/a

TIPS FILMS LTD.

TIPS Films Ltd.





Investor Presentation – Q1FY24



This presentation has been prepared by and is the sole responsibility of Tips Films Limited (the "Company"). By accessing this presentation, you are agreeing to be bound by the trailing restrictions.

This presentation does not constitute or form part of any offer or invitation or inducement to sell or issue, or any solicitation of any offer or recommendation to purchase or subscribe for, any securities of the Company, nor shall it or any part of it or the fact of its distribution form the basis of, or be relied on in connection with, any contract or commitment thereof. In particular, this presentation is not intended to be a prospectus or offer document under the applicable laws of any jurisdiction, including India. No representation or warranty, express or implied, is made as to, and no reliance should be placed on, the fairness, accuracy, completeness or correctness of the information or opinions contained in this presentation. Such information and opinions are in all events not current after the date of this presentation. There is no obligation to update, modify or amend this communication or to otherwise notify the recipient if the information, opinion, projection, forecast or estimate set forth herein, changes or subsequently becomes inaccurate.

Certain statements contained in this presentation that are not statements of historical fact constitute "forward-looking statements." You can generally identify forward-looking statements by terminology such as "aim", "anticipate", "believe", "continue", "could", "estimate", "expect", "intend", "may", "objective", "goal", "plan", "potential", "project", "pursue", "shall", "should", "will", "would", or other words or phrases of similar import. These forward-looking statements involve known and unknown risks, uncertainties, assumptions and other factors that may cause the Company's actual results, performance or achievements to be materially different from any future results, performance or achievements expressed or implied by such forward-looking statements or other projections. Important factors that could cause actual results, performance or achievements to differ materially include, among others: (a) our ability to successfully implement our strategy, (b) our growth and expansion plans, (c) changes in regulatory norms applicable to the Company, (d) technological changes, (e) investment income, (f) cash flow projections, and (g) other risks.

This presentation is for general information purposes only, without regard to any specific objectives, financial situations or informational needs of any particular person. The Company may alter, modify or otherwise change in any manner the content of this presentation, without obligation to notify any person of such change or changes.

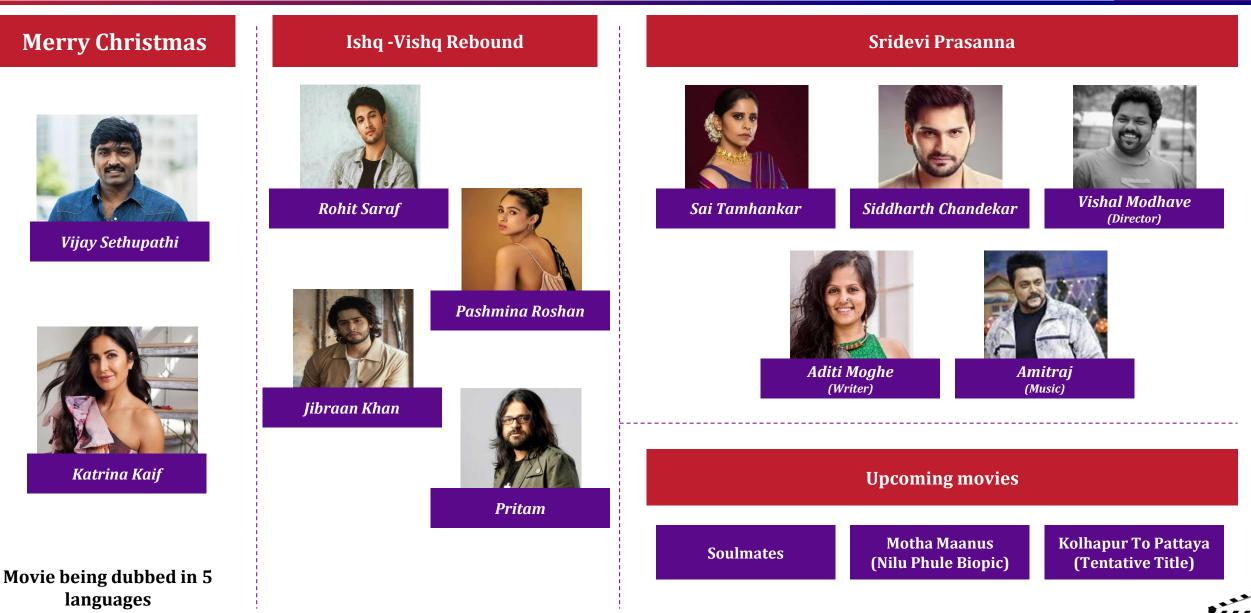


- There were no film releases in Q1FY24, therefore no significant revenue could be booked during the quarter. This quarter's results reflect the impact of fixed costs.
- The film industry is a creative industry which is highly reliant on manpower. Therefore, the production and release of films are both dependent on multiple factors including competition from other movies, availability of cast and crew, shooting locations, release windows, seasonal trends, public holidays and festivals, avoiding clashes with major events, and analyzing trends in box office performance. Therefore, short-term comparisons are fundamentally incorrect.
- Additionally, comparing the performance of different quarters may not be appropriate, as it might involve comparing a blockbuster release from the previous year with a smaller-budget film release in the current quarter. An analytically robust method of comparison would be to do it on an annual basis as that would take into account the vagaries of production as well as releases.
- The limited number of releases which we are doing currently leads to such volatility in quarterly earnings, although there is no change in the earnings outlook for the year.
- As we scale up to releasing 4 to 5 movies per annum over the next 2 years and subsequently to 10 to 12 movies per annum in the subsequent 2 3 years, this volatility will reduce.
- Our team is geared up for 5 to 6 productions per year and we are also building our project pipeline to achieve this target.
- The state of the film industry remains very healthy and the outlook on content demand is positive. Therefore, we are confident of scaling up profitably.

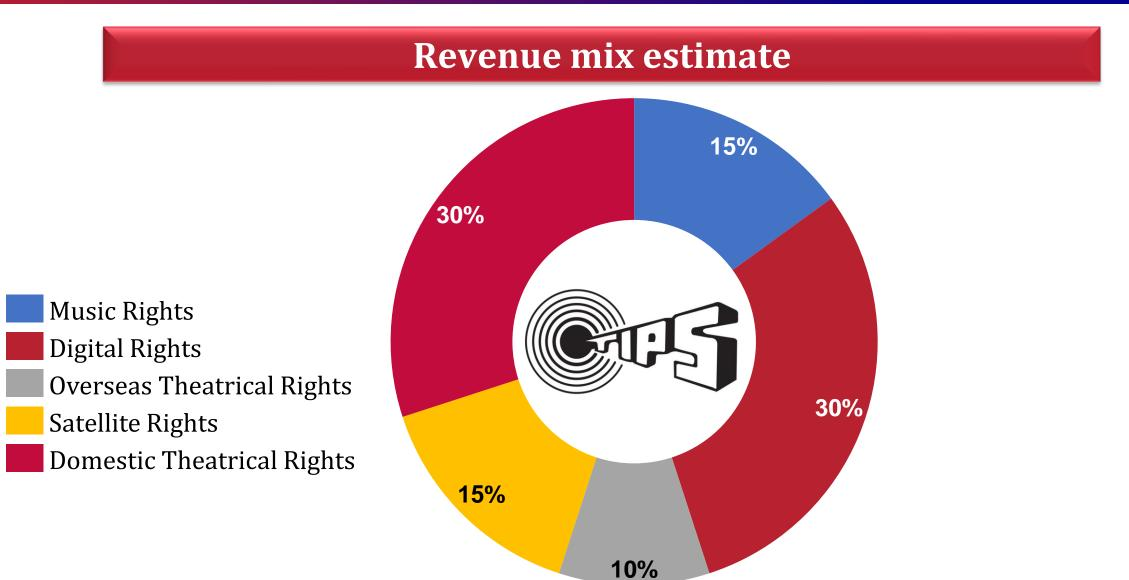
Project Pipeline and Star cast



4









Films Don't Fail... Budgets Do!

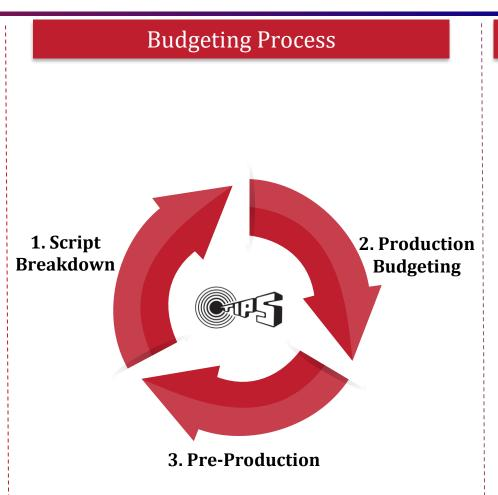


Understanding the monetization potential of a story and pairing it with the right cast and execution team is the essence of successful film making.

Budgeting is effective when a film's revenue potential determines the choice of cast and execution team.

TFL limits risk of loss by producing small and mid budget films.

For large budget films, TFL has developed a partnership model where it partners with actors and other producers on revenue sharing basis and thereby limits risk.



Tips Films Ltd. Accounting Policy

Tips Films Ltd will write off 100% of the cost of the movie within 12 months of release.

Earlier 60% was written off in the first year, and the remaining over 9 years.

TFL's success ratio is over 85%. This is because

we continue to monetize films long after their

Box-Office releases.

We own IPR of around 50 films in perpetuity and

expect this library to generate substantial Free

Cash Flow in the medium term.

Quarterly Financial Performance



Particulars (Rs. in lakhs)	Q1FY24	Q4FY23	Q-o-Q	
Revenue From Operations	66	3,166	-97.9%	
Cost of Production / Distribution	0	2,761		
Employee Benefits Expenses	91	83		
Other Expenses	154	126		
Other Income	33	43		
Depreciation and Amortisation Expense	18	13		
EBIT	-164	226	-172.7%	
Finance Costs	19	72		
РВТ	-183	154	-219.3%	
Tax	0	-118		
РАТ	-183	272	-167.4%	
PAT %	-278.8%	8.6%		
EPS	-4.23	6.28	فعود	

Profit & Loss Statement



Particulars (Rs. in Crs)	FY23	FY22	Ү-о-Ү
Revenue From Operations	61.4	66.8	-8.1%
Cost of Production / Distribution	29.1	55.4	
Employee Benefits Expenses	3.3	3.1	
Other Expenses	5.0	4.9	
Other Income	10.1	6.6	
Depreciation and Amortisation Expense	0.5	0.5	
EBIT	33.6	9.5	254.1%
Finance Costs	1.6	0.0	
PBT	32.0	9.5	237.5%
Tax	7.7	2.5	
РАТ	24.3	7.0	250.0%
PAT %	39.6%	10.4%	
EPS	56.3	16.1	<u>, </u>

Balance Sheet



Equity & Liabilities (₹ in Cr)	Mar'23	Mar'22	Assets (₹ in Cr)	Mar'23	Mar'22
Equity Share Capital	4.3	4.3	Non- Current Assets		·
Other Equity	87.6	63.4	Property, plant and equipment	1.0	1.1
Total Equity	91.9	67.7	Investment Property	11.8	12.1
Loans	5.5	0.0	Other Financial Assets	0.2	0.2
Deferred Tax Liabilities, (net)	2.3	2.6	Other Non-Current Assets	12.3	9.3
Employee Benefit Obligations	0.4	0.3			
Other Non Current Liabilities			Total Non - Current Assets	25.3	22.7
Total Non - Current Liabilities	8.2	2.9	Current Assets		
Financial Liabilities			Financial Assets		
Loans	12.1	0.0	Investments	0.0	0.2
Trade Payables			Trade receivables	21.0	0.0
Total outstanding dues of micro enterprises and small enterprises	0.0	0.0	Cash and cash equivalents	3.1	4.7
Total outstanding dues of creditors other than	9.0	5.3	Bank balances other than (ii) above	5.3	14.3
micro enterprises and small enterprises			Loans	0.0	0.0
Other Financial Liabilities	0.0	9.2	Other Financial Assets	2.6	2.6
Employee benefit Obligations	0.0	0.0	Other Current Assets	79.4	43.4
Current Tax Liabilities (net)	8.0	2.8			
Other Current Liabilities	15.7	0.0	Current Tax Assets (Net)	8.2	0.0
Total Current Liabilities	44.8	17.3	Total Current Assets	119.6	65.2
Total Equity and Liabilities	144.9	87.9	TOTAL ASSETS	144.9	87.9

... 9

Cash Flow Statement



ash Flow Statement (Rs. Crs.)	Mar'23	Mar'22
Cash Flow from Operating Activities		
Profit before Tax	32.1	9.5
Adjustment for Non-Operating Items	2.2	-0.4
Operating Profit before Working Capital Changes	34.3	9.1
Changes in Working Capital	-50.0	1.3
Cash Generated from Operations	-15.7	10.4
Less: Direct Taxes paid	-11.0	0.0
Net Cash from Operating Activities	-26.7	10.4
Cash Flow from Investing Activities	9.1	-14.2
Cash Flow from Financing Activities	16.0	0.0
Net increase/ (decrease) in Cash & Cash equivalent	-1.6	-3.8
Add : Cash and cash equivalents at the beginning of the year / (Demerger Adjustment in FY 2022 Rs. 844.36)	4.7	8.5
Cash and cash equivalents at the end of the year	3.1	4.7

10

Thank You!

SCENE

DATE

PROD.CO.

ECTOR


TAKE

S

FICCI – EY Media & Entertainment Report 2022



CIN: U74940MH2009PTC193028 Email id: <u>investorrelations@tipsfilms.in</u>



<u>Click</u> <u>Here</u>

Investor Relations Advisors:

Orientcapital (a division of Link Intime India Pvt Ltd)



Nikunj Jain: +91 9769060608 nikunj.jain@linkintime.co.in

Amar Yardi: +91 7045121239 amar.yardi@linkintime.co.in