

BALKRISHNA INDUSTRIES LTD

Investor Presentation - June 2020



Safe Harbor

This presentation and the accompanying slides (the "Presentation"), which have been prepared by Balkrishna Industries Limited (the "Company"), have been prepared solely for information purposes and do not constitute any offer, recommendation or invitation to purchase or subscribe for any securities, and shall not form the basis or be relied on in connection with any contract or binding commitment whatsoever. No offering of securities of the Company will be made except by means of a statutory offering document containing detailed information about the Company.

This Presentation has been prepared by the Company based on information and data which the Company considers reliable, but the Company makes no representation or warranty, express or implied, whatsoever, and no reliance shall be placed on, the truth, accuracy, completeness, fairness and reasonableness of the contents of this Presentation. This Presentation may not be all inclusive and may not contain all of the information that you may consider material. Any liability in respect of the contents of, or any omission from, this Presentation is expressly excluded.

Certain matters discussed in this Presentation may contain statements regarding the Company's market opportunity and business prospects that are individually and collectively forward-looking statements. Such forward-looking statements are not guarantees of future performance and are subject to known and unknown risks, uncertainties and assumptions that are difficult to predict. These risks and uncertainties include, but are not limited to, the performance of the Indian economy and of the economies of various international markets, the performance of the tire industry in India and world-wide, competition, the company's ability to successfully implement its strategy, the Company's future levels of growth and expansion, technological implementation, changes and advancements, changes in revenue, income or cash flows, the Company's market preferences and its exposure to market risks, as well as other risks. The Company's actual results, levels of activity, performance or achievements could differ materially and adversely from results expressed in or implied by this Presentation. The Company assumes no obligation to update any forward-looking information contained in this Presentation. Any forward-looking statements and projections made by third parties included in this Presentation are not adopted by the Company and the Company is not responsible for such third party statements and projections.



Our Performance



Sales Volumes

201,760 MT Sales Volume for FY20

57,966 MT Sales Volume for Q4FY20



Revenue

Rs. 4,898 Cr Revenue for FY20

Rs. 1,389 Cr Revenue for Q4FY20



EBITDA

Rs. 1,381 Cr EBITDA in FY20 with margin of 28.2%

Rs. 407 Cr EBITDA in Q4FY20 with margin of 29.3%



PAT

Rs. 945 Cr PAT in FY20

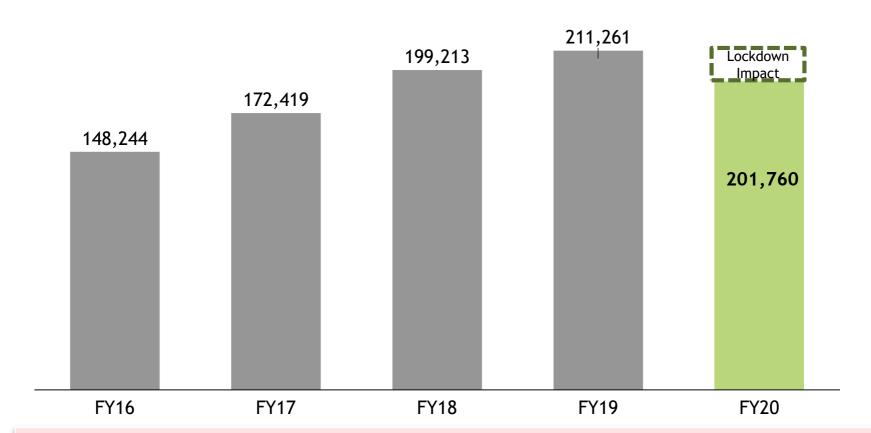
Rs. 257 Cr PAT in Q4FY20

Achieved Highest ever Quarterly sales Volumes in Q4FY20, Inspite of lockdown during the last 7 days of March 2020



Sales Profile

In MT



The shutdown in manufacturing coupled with a complete halt in logistics led in zero sales during the last 7 days of March 2020



Resilient Business Model



Long Term Debt Free



Diversified Product Portfolio, spread across Agriculture, Industrial, Construction and mining tires



Self Reliant in Carbon Black along with Multiple sourcing arrangements for other Raw Materials



Capex ready

BKT has built a resilient business model and is confident to withstand the near term challenges to emerge stronger with a higher global market share



Management Commentary

COVID-19

- During February 2020, we had indicated that we should be able to cross 2,00,000 MT sales volume for FY20. We have crossed this benchmark and have achieved the sales volume of 201,760 MT for FY20. This is despite shutdown of manufacturing operations and dispatches across all our plants from 25th March 2020 due to lockdown on account of
- After resumption of manufacturing activities and dispatches in later part of April 2020, we were gradually able to ramp up our activities and have gradually gained normalcy in our manufacturing activities as well as dispatches to a large extent

If everything remains what it is, as of today, Performance for FY21 should be at similar levels, of what has been achieved during FY20



Operating with increased Safety Measures



Employee Safety

- Encouraging employees to adopt to general principles of social distancing, health and safety of self and society at large
- ✓ Launched interactive sessions for the wellbeing of employees



Liquidity Management

- √ Financial prudence
- ✓ Each Cost Line item reviewed and actioned to optimize cost & resource utilization



Engagement with stakeholders

- Continuous engagement with internal and external stakeholders through online meetings
- ✓ Facilitated Work From Home (WFH) to all employees except blue collar and field force teams



Customer Management

- ✓ Enhancing customer relationships through regular interactions
- ✓ Closely monitoring business impact



Profit & Loss

Darting De Co	Standalone					
Particulars (Rs.Cr)	Q4FY20	Q4FY19	YoY %	FY20	FY19	YoY %
Sales (MT)	57,966	55,388	5%	201,760	211,261	-4%
Revenue from Operations	1,357	1,351		4,782	5,245	
Realized Gain on Foreign Exchange	32	3		115	91	
Total Income	1,389	1,354	3%	4,898	5,335	-8%
Raw Material	519	635		2,078	2,501	
(Increase) / Decrease in Stock	86	25		49	-39	
Employee Expenses	75	59		286	264	
Other Expenses	302	299		1,104	1,179	
EBITDA	407	336		1,381	1,430	
EBITDA Margin	29.3%	24.8%		28.2%	26.8%	
Other Income #	31	24		117	96	
Interest & Finance Charges	2	2		7	10	
Depreciation	98	82		368	333	
Profit Before Tax	339	276		1,123	1,183	
Tax	81	91		178	401	
PAT	257	185	39%	945	782	21%
PAT Margin	18.5%	13.6%		19.3%	14.7%	

[#] Includes Investment Income and Unrealized Gain/(Loss)



Other Income and Net Forex Gain/(Loss)

	Standalone			
Particulars (Rs. Cr)	Q4FY20	Q4FY19	FY20	FY19
Exchange Difference Gain (Realized)	35	16	132	118
Exchange Difference Gain (Un-Realized)	-6	2	-0	10
Others	38	22	117	86
Total Other Income	66	40	249	214

	Standalone			
Particulars (Rs. Cr)	Q4FY20	Q4FY19	FY20	FY19
Foreign Exchange Fluctuation on Sales	32	3	115	91
Foreign Exchange Fluctuation on Others	3	13	17	27
Total Realised Gain/(Loss) – A	35	16	132	118
Foreign Exchange Fluctuation on Non Derivative Items	-6	2	-0	10
Total Unrealized Gain/(Loss) - B	-6	2	-0	10
Net Forex Gain/(Loss) = A + B	29	18	131	128



Balance Sheet

Particulars (Rs. Cr.)	Mar'20	Mar'19
ASSETS		
Non-current assets	4,854	3,994
Property, Plant and Equipment	3,189	2,707
Capital work-in-progress	586	585
Investment Property	86	77
Other Tangible Assets	1	2
Financial Assets		
(i) Investments	712	320
(ii) Other Financial Assets	13	10
Income Tax Assets (Net)	90	96
Other non-current assets	178	197
Current assets	1,877	2,435
Inventories	580	713
Financial Assets		
(i) Investments	351	763
(ii) Trade Receivables	649	568
(iii) Cash and cash equivalents	23	36
(iv) Bank Balances other than (iii) above	22	19
(v) Loans	4	5
(vi) Others	14	57
Other Current Assets	232	273
TOTAL	6,731	6,430

Particulars (Rs. Cr.)	Mar'20	Mar'19
EQUITY AND LIABILITIES		
EQUITY	5,028	4,679
Equity Share Capital	39	39
Other Equity	4,989	4,640
Non-Current Liabilities	476	369
Financial Liabilities		
(i) Borrowings	2	2
(i) Other Financial Liabilities	0	7
Provisions	24	17
Deferred Tax Liabilities (Net)	178	326
Other Non-Current Liabilities	34	16
Current liabilities	1,465	1,382
Financial Liabilities		
(i) Borrowings	859	827
(ii) Trade Payables	361	356
(iii) Other Financial Liabilities	165	56
Other Current Liabilities	75	135
Provisions	4	8
TOTAL	6,731	6,430



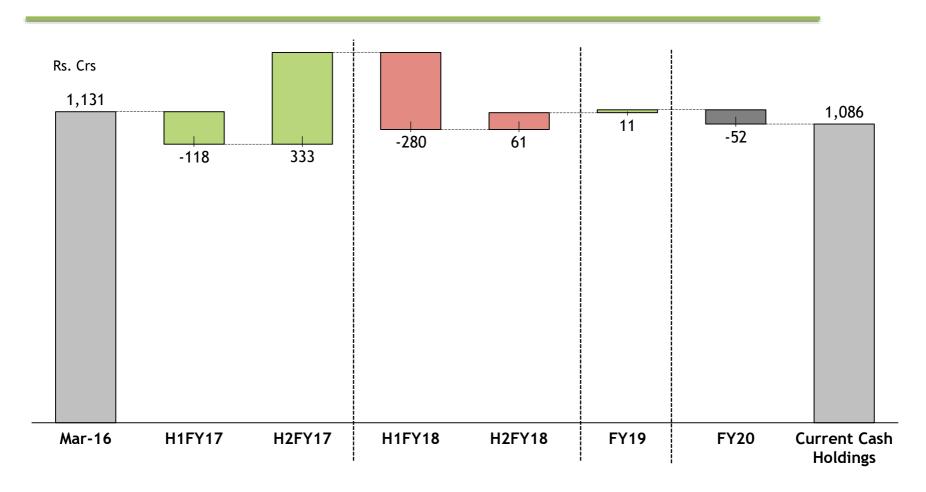
Cash Flow

Particulars (Rs. Cr.)	FY20	FY19
Operating profit before working capital changes	1,402	1,438
Changes in working capital	57	-212
Cash generated from operations	1,459	1,227
Direct taxes paid (net of refund) and others	-295	-414
Net Cash from Operating Activities	1,164	813
Net Cash from Investing Activities	-656	-621
Net Cash from Financing Activities	-521	-173
Net Change in cash and cash equivalents	-13	19

All figures on Standalone basis



Strong Balance Sheet with Zero Long Term Debt



In Current unprecedented times, a Strong Balance Sheet helps substantially reduce any impact

All figures on Standalone basis



BKT 2.0: Continuing the next Phase of Growth

01 03

Carbon Black Plant

Carbon black project is now fully commissioned. Phase 1 of the project was commissioned in Q2FY20.

Phase 2 of the project with capacity of 80,000 MTPA was commissioned on 12th March 2020 well ahead of schedule.

Total capacity now stands at 140,000 MTPA

Replacement of Waluj Plant

New state of the art fully integrated facility at a capex of approximately Rs. 500 crores to replace a very old existing plant to enhance productivity


Capex at Bhuj Plant

Upscaling to large sized All steel radial OTR Tires by investing in new capacity of 5,000 MT p.a. Additionally building Warehouse and Mixing Plant at Bhuj in Gujarat. Total capex of up to Rs. 500 crores

Capex programs of the company are broadly on track, however the completion will depend on the COVID-19 situation which is changing rapidly

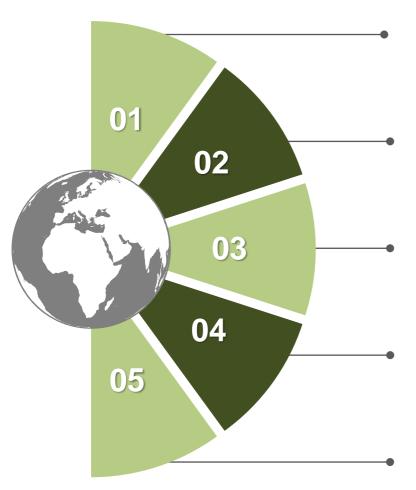


Strategy at BKT





Our Focus Area



Market Reach

Expand reach within existing Sales Channels as well increase footprint within replacement segment and OEMs

Penetrate Americas

Increase share of business in USA markets by increasing supplies from India

Product portfolio expansion

Expand the product portfolio by adding large sized tires and strengthen relationship with Customer base

Indian Markets

Strengthen our distribution channels within Indian Markets

Utilization

Reach 100% utilization levels at Bhuj Plant in the next few years



'Atmanirbhar' BKT - Our Pledge





VOCAL FOR LOCAL







We pledge to fulfil the vision of self-reliance by continuing to manufacture in India for domestic consumption and global markets

Our focus will be on improving our product portfolio, sustaining the consistent product quality and efficient service levels, thus enhancing the brand recognition with end customers

Make in India is going to provide an impetus to the self-reliant India serving the local and global markets thereby, enhancing the Brand equity of Indian Manufacturers



To Serve Global OEMs...







































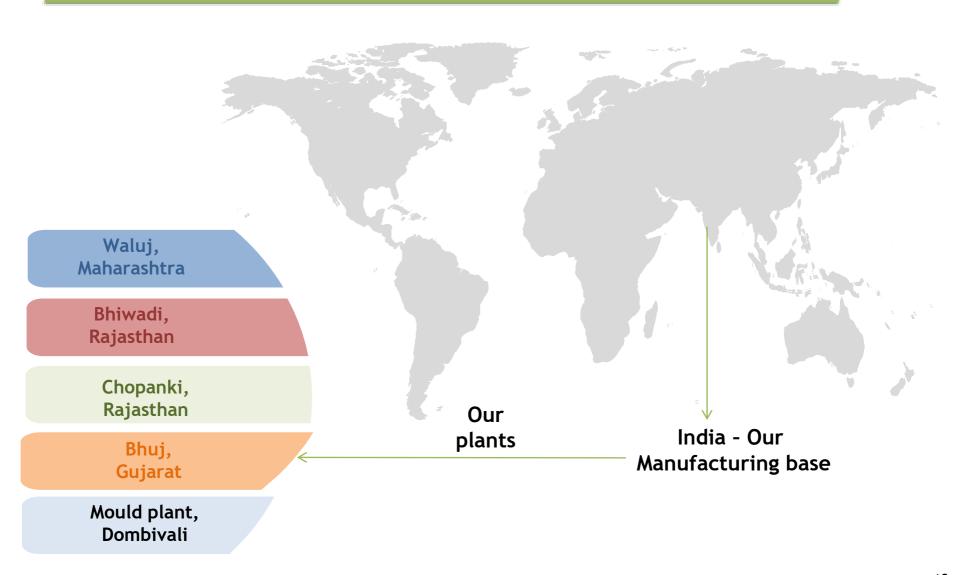








With India Production and Global Sales





BKT - A Strong Indian Brand



Click here for BKT Corporate Video

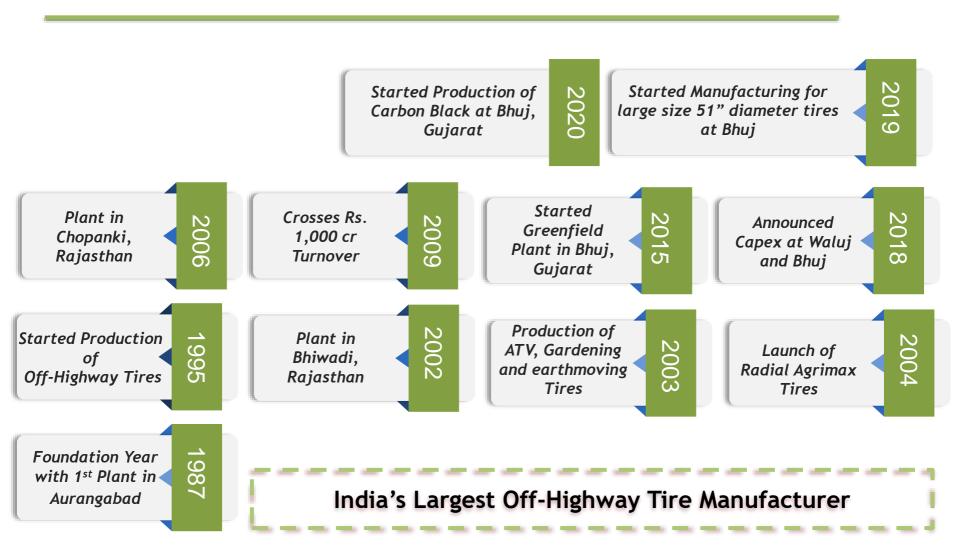


Balkrishna Industries - A Snapshot





Our Strong Evolution





Awards and Accolades





BKT Earthmax SR 45 M has been awarded the best OTR tire at Hevea Awards for the Tyre Industry, 2019 at Motortec Automechanika, Spain

BKT received award from John Deere Enterprise Supply Management for achieving Excellence (Partner Level Performance)



Application of our Tires

Agriculture Tires









Cotton Pick Harvester

Tractor

Vineyard Tractor

Pivot Irrigator

Industrial Tires







Loader

Telehandler

Mobile Crane





Load Haul Dump



Underground Mining



Container Handler



Strengthening BKT Brand: USA



BKT is the Official and Exclusive Tire manufacturer of MONSTER JAM and its fleet of Monster Trucks - Monster Jam is a top sporting event in America



Strengthening BKT Brand: Canada





BKT Continental Cup - Curling: BKT is the Title Sponsor of Continental Cup



Strengthening BKT Brand: Italy, Europe





BKT is the new Title Sponsor for the ITALIAN SERIE 'B' FOOTBALL CHAMPIONSHIP - THE NEWBORN - "SERIE BKT"




Strengthening BKT Brand: Spain, Europe



BKT is the New Official Global Partner for the Spanish Football League "La Liga"



Strengthening BKT Brand: France, Europe





BKT is the New TITLE Sponsor for the FRENCH Football League "COUPE DE LA LIGUE BKT"



Strengthening BKT Brand: Australia





BKT is the Official "OFF-HIGHWAY TIRE PARTNER" for KFC BIG BASH LEAGUE (THE AUSTRALIAN CRICKET LEAGUE)



Strengthening BKT Brand: India



Supporting Kabbadi by becoming the official Tire Partner for 8 marquee

Teams in Pro Kabbadi League



Strengthening BKT Brand: India



OFF-HIGHWAY TIRE PARTNER
FOR THE 'TAMIL NADU
PREMIER LEAGUE' (TNPL) FOR
T-20 CRICKET




Strengthening BKT Brand: Sunny Deol our Brand Ambassador



Popular Bollywood Icon Sunny Deol is the Brand Ambassador of BKT



BKT stands for... Growing Together



CSR Film: BKT supports Society in its bid to fight Covid-19





People are our most valuable asset. #staysafe

For further information, please contact:

Company:

Investor Relations Advisors:



Balkrishna Industries Ltd. CIN - L99999MH1961PLC012185 Mr. B K Bansal, Director - Finance bkbansal@bkt-tires.com

www.bkt-tires.com

SGA Strategic Growth Advisors

Strategic Growth Advisors Pvt. Ltd.
CIN - U74140MH2010PTC204285
Mr. Shogun Jain / Ms. Payal Dave
shogun.jain@sgapl.net / payal.dave@sgapl.net
+91 77383 77756 / +91 98199 16314
www.sgapl.net