

January 24, 2022

 National Stock Exchange of India Ltd. Exchange Plaza, 5th Floor Plot No. C/1, G Block; Bandra (East) Mumbai 400 051
--

Ref: Scrip Code: NSE RADIOCITY/ BSE 540366 (ISIN: INE919101024)

Sub: Intimation to Stock Exchange - Investor Presentation in connection with the Un-audited Financial Results for third quarter / nine months ended December 31, 2021

Dear Sirs,

Pursuant to Regulation 30 of Securities and Exchange Board of India (Listing Obligations and Disclosure Requirements) Regulations, 2015 as amended from time to time, please find enclosed herewith a copy of Investor Presentation in connection with the Un-audited Financial Results for third quarter/ nine months ended December 31, 2021

The aforesaid Investor Presentation will also be uploaded on the website of the Company https://www.radiocity.in/

Kindly take the above on your record.

Yours faithfully For Music Broadcast Limited

Fa

Arpita Kapoor Company Secretary and Compliance officer Membership No. F8842

Encl: a/a









Music Broadcast Limited Investor Presentation



January 2022







This presentation and the accompanying slides (the "Presentation"), which have been prepared by **Music Broadcast Limited** (the "Company"), have been prepared solely for information purposes and do not constitute any offer, recommendation or invitation to purchase or subscribe for any securities, and shall not form the basis or be relied on in connection with any contract or binding commitment what so ever. No offering of securities of the Company will be made except by means of a statutory offering document containing detailed information about the Company.

This Presentation has been prepared by the Company based on information and data which the Company considers reliable, but the Company makes no representation or warranty, express or implied, whatsoever, and no reliance shall be placed on, the truth, accuracy, completeness, fairness and reasonableness of the contents of this Presentation. This Presentation may not be all inclusive and may not contain all of the information that you may consider material. Any liability in respect of the contents of, or any omission from, this Presentation is expressly excluded.

Certain matters discussed in this Presentation may contain statements regarding the Company's market opportunity and business prospects that are individually and collectively forward-looking statements. Such forward-looking statements are not guarantees of future performance and are subject to known and unknown risks, uncertainties and assumptions that are difficult to predict. These risks and uncertainties include, but are not limited to, the performance of the Indian economy and of the economies of various international markets, the performance of the industry in India and world-wide, competition, the company's ability to successfully implement its strategy, the Company's future levels of growth and expansion, technological implementation, changes and advancements, changes in revenue, income or cash flows, the Company's market preferences and its exposure to market risks, as well as other risks. The Company's actual results, levels of activity, performance or achievements could differ materially and adversely from results expressed in or implied by this Presentation. The Company assumes no obligation to update any forward-looking information contained in this Presentation. Any forward-looking statements and projections made by third parties included in this Presentation are not adopted by the Company is not responsible for such third party statements and projections.

Key Highlights – Q3 FY22



Radio City

- Maintains its leadership position at 22%* market share in Q3FY22
- Company has registered a 36% EBIDTA Margin a PAT Margin of 15% in Q3FY22
- 44% of the total clients on the Radio platform advertised on Radio City
- 36% of New clients on Radio platform advertised on Radio City
- Collection of Rs. 113.3 Crores during the nine months, of which collection from Government was Rs. 14.5 Crores
- Cash and Cash Equivalents of Rs. 248 Crores as on December 31st, 2021



FM BOLE TOH

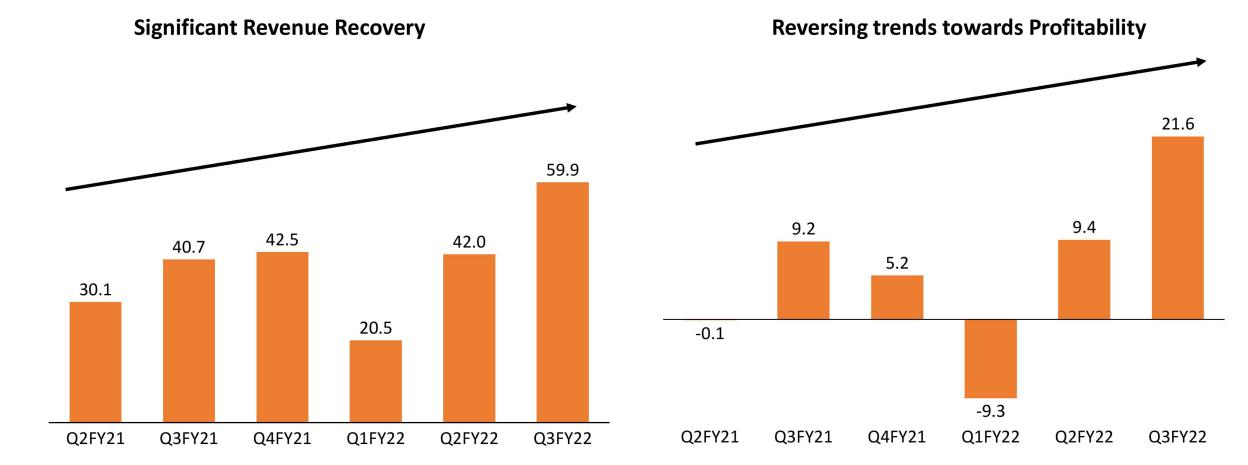
A JAGRAN INITIATIVE

Radio Industry

- YoY 27% growth in volumes for Q3 FY22
- ~3% growth in client count for Q3 FY22 as compared to Q3 FY21
- 4.32K clients advertised on Radio in Q3 of which 2.2k clients used the radio platform for the 1st time

Strong Recovery to continue





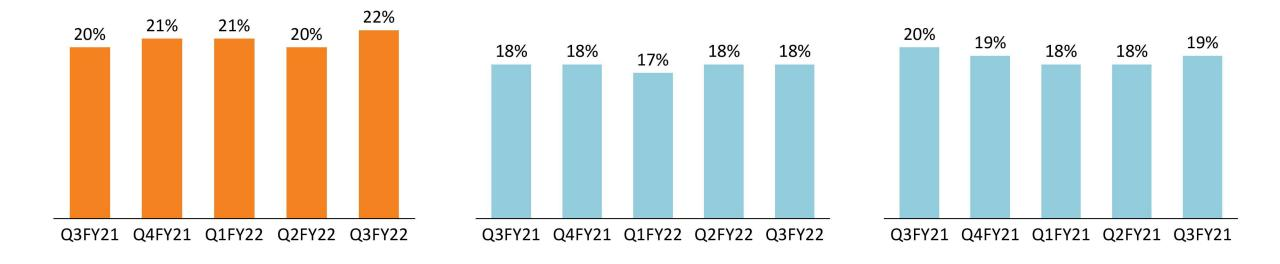
4



Radio City

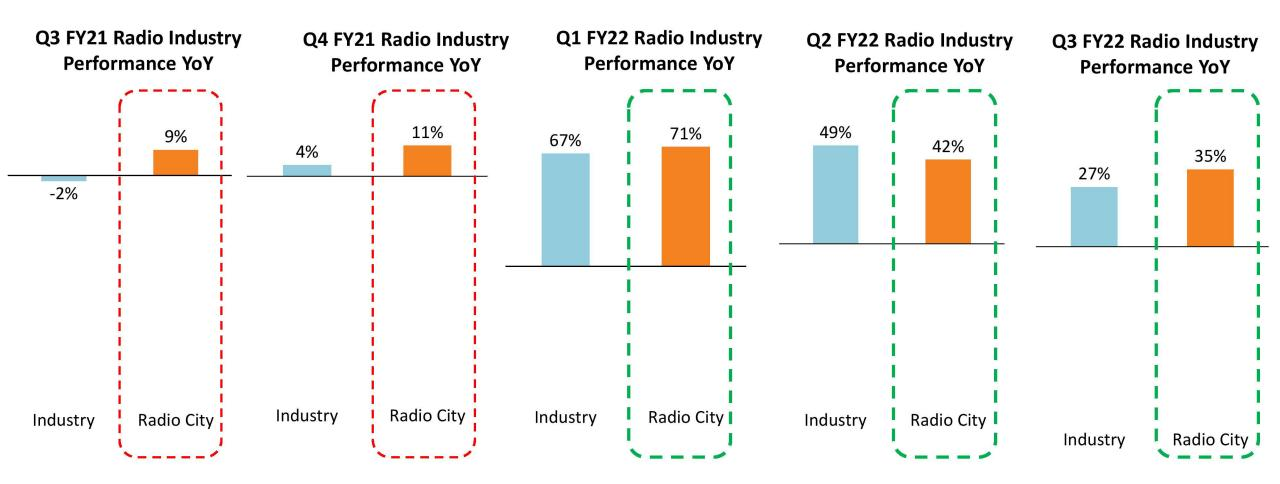


Peer 2



Radio City continues to be at highest Volume Market Share across all operator's main frequencies in Q3 FY22





Initiatives Driving Ad-Volumes

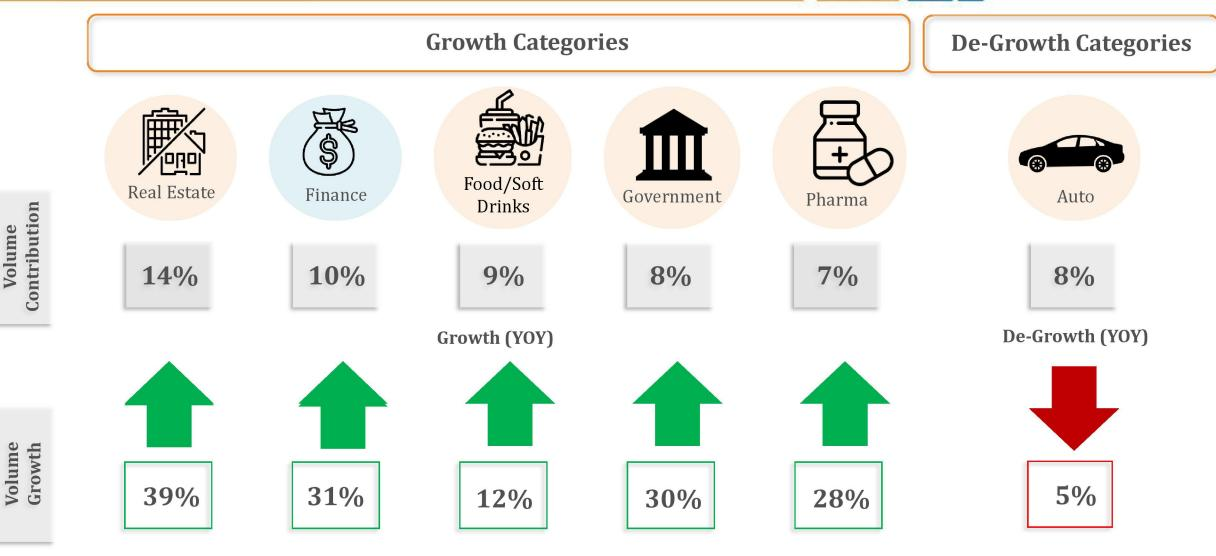




- New Revenue Opportunities contributed Rs. 22.46 crores of revenue for Q3 FY22
- Q3FY22 Digital revenue has grown by 219% over Q3FY21 & 43% over Q2FY22
- 2nd Highest client share in the Industry with 44% in Q3 FY22

Radio Industry – Q3FY22 Category Trend





Radio City Programming & Digital Performance & Initiatives

RAG RAG MEIN Daude City.




High Focus on Digital Integrations

......



Social Media Reach

Digital reach of **134 Mn** through social media apps like Youtube, Facebook, Twitter, Instagram and Web Radio



- Strategic integration of RC initiatives on various Social Media platforms through well know influencers & celebrities.
- All RC initiatives like Dabbewalo ka Dabba Bharo, Ghar se na Niklenge, Concert from Home, AROI Research, Badal Daal Hyderabad, Love Guru, Kaam Wapsi, Mumbai Relaunch, etc. were promoted.

RC brand across all Platforms







For all RC Initiatives






Initiatives in the Quarter





91.1FM Contraction Contractio



<u>Hosabelaku - Bengaluru</u>

In the memory of Puneet rajkumar, we started the campaign called hosabelaku. Late Puneet's brother and superstar Shiva Rajkumar also joined us in the campaign and appealed people eye donation. We got around 4000 + registration, 20000 beneficiaries and same has be share with Shankar eye hospital.



Gaddha Pehelwan-North

Took a step forward to bring about a positive change by tackling the potholes issue with help of listeners and civic bodies. This year activity was executed in Punjab, Haryana, Bihar and Jharkhand market was much appreciated by listeners In Punjab activity was covered by No 1 news channel of Punjab

Ye Crypto Crypto Kya hai-Delhi

There was lot of noise around crypto but in reality people don't have much knowledge about crypto and RC Delhi take it as an opportunity to inform its listeners about Crypto. RJ Ginnie will bring subject experts to Decode Crypto.

Khali Karo - Mumbai

Be it the New Year or any other festival, we all love to buy new things. Be it shoes, clothes, jewellery or furniture items. While we buy new things for us or our household we need to get rid of our old belongings. Many SM influencers shared the campaign with total outreach of 18L

Initiatives in the Quarter











A Radio City initiative to introduce contemporary Rajasthani Music in playlist across Rajasthan and to own up the feeling of regional pride and regional content on Radio.

Total outreach through on-ground, Print Ads and SM platforms – 20L+



Radio City GPL - Gujarat

For the consecutive 11th year we celebrated Navratri with our listeners with safety at their socities across all the Radio City markets, we did the activation across 60 RWAs of Guajrata. We reached out and engagement with 10L+ listeners through this activity.

Ek Kapda Abhiyaan - UP

Radio City's award-winning initiative. Where we urge citizens to donate warm cloths like jackets, blankets etc. and donate the same to the underprivileged ones. Celeb endorsements got us good engagement on the SM platforms reaching out to around 6.5M followers.

RC Joke Studio - Marathi

Radio City took the initiative to for a unique activity in search of Maharashtra's best comedian. The spike was promoted in the leading dailies – Lokmaat and Saakal across 9 RC Markets, reaching out to a readership base of 1 Cr

Profit and Loss Statement



In Rs. Crs	Q3FY22	Q3FY21	ΥοΥ	Q2FY22	QoQ	9MFY22	9MFY21	ΥοΥ
Revenue	<i>59.9</i>	40.7	47%	42.0	42%	122.4	85.1	44%
Other Income	3.9	5.0		4.8		12.5	12.6	
Total Income	63.8	45.7		46.8		135.0	97.8	
Licenses Fees	5.0	4.7		4.7		14.3	13.8	
Employee Expenses	13.5	12.2		12.5		38.8	35.2	
Other Expenses	23.7	19.6		20.2		60.2	50.2	
EBITDA	21.6	9.2	136%	9.4	130%	21.7	-1.4	NA
EBITDA Margin	36.1%	22.6%		22.4%		17.7%	-1.6%	
Depreciation/Amortization	8.2	8.2		8.2		24.6	25.0	
EBIT	13.4	0.9	1340%	1.2	934%	-2.9	-26.4	NA
EBIT Margin	22.4%	2.3%		2.9%		-2.4%	-31.0%	
Finance costs	0.7	0.8		0.7		2.0	2.5	
РВТ	12.8	0.1	NA	0.5	NA	-4.9	-28.9	NA
Тах	3.8	0.0		0.2		-1.3	-8.7	
PAT	9.0	0.1	NA	0.3	NA	-3.6	-20.3	NA
PAT Margin	15.0%	0.2%		0.7%		-3.0%	-20.7%	
Other Comprehensive Income	0.0	0.2		0.0		-0.1	2.1	
Total Comprehensive Income	9.0	0.3	NA	0.3	NA	-3.8	-18.3	NA





CIN: L64200MH1999PLC137729

Mr. Rajiv Shah Email: <u>rajivs@myradiocity.com</u>

www.radiocity.in

 $SGA^{\underline{\operatorname{Strategic}}\ \operatorname{Growth}\ \operatorname{Advisors}}$

CIN: U74140MH2010PTC204285

Mr. Jigar Kavaiya Email : <u>jigar.kavaiya@sgapl.net</u>

www.sgapl.net