

**BUTTERFLY GANDHIMATHI APPLIANCES LIMITED** 

February 3, 2021

General Manager – DCS, Dept. of Corporate Services, BSE Ltd, Floor I, P.J.Towers, Dalal Street, Mumbai – 400 001 Scrip: 517421

Manager, National Stock Exchange of India Ltd Exchange Plaza, Bandra Kurla Complex, Bandra (E), Mumbai – 400 051 Scrip: BUTTERFLY

Dear Sir,

#### Butterfly Gandhimathi Appliances Limited – Result Presentation for The third quarter ended on 31.12.2020

Enclosed please find the Company's Performance/Results presentation for the third quarter ended on 31.12.2020, which may please be uploaded on the website for information of our investors.

Thanking you,

Yours faithfully, For Butterfly Gandhimathi Appliances Limited

when K.S.Rama

K.S.Ramakrishnan Company Secretary & General Manager (Legal)

Regd.Office: 143,Pudupakkam Village,Vandalur - Kelambakkam Road,Kelambakkam - 603 103, Chengalpattu District, Phone: +91-44-47415500 CIN No: L28931TN1986PLC012728, E-mail:gmal@butterflyindia.com web : www.butterflyindia.com

Corporate Office: E-34,II Floor, Rajiv Gandhi Salai, Egattur Village, Navalur - 600 130. Chengalpattu District. Phone: 044 - 49005100/5154, E- mail: butterflyho@butterflyindia.com



## **Butterfly Gandhimathi Appliances Limited**

**Q3 & 9M FY21 Results Presentation** 

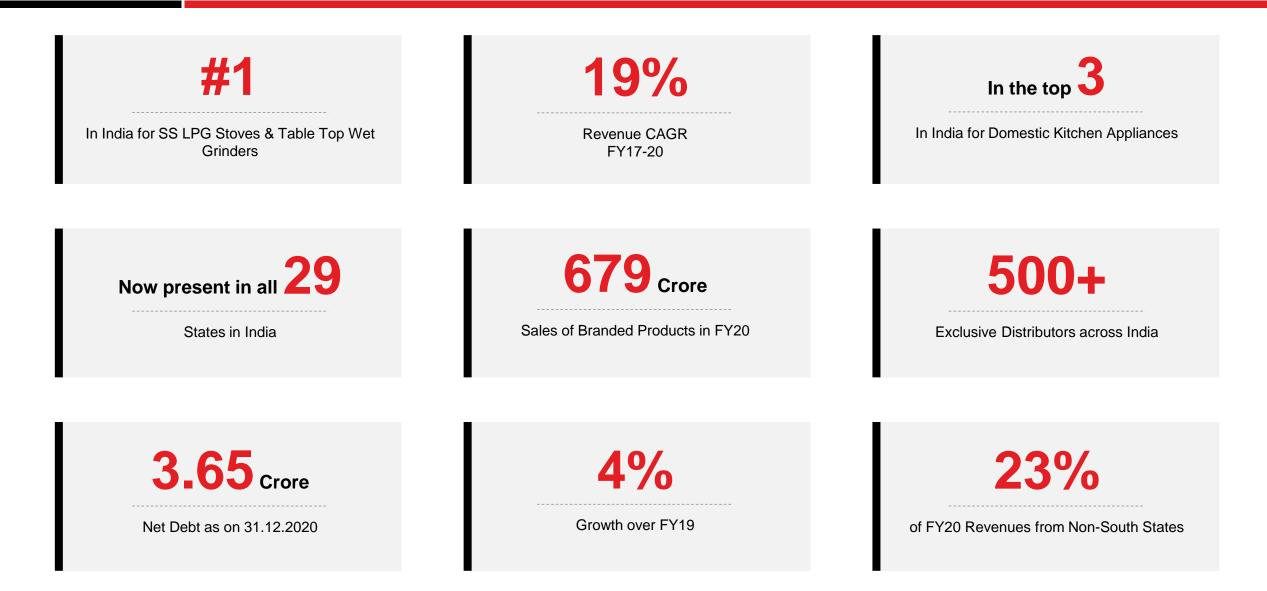




Certain statements in this presentation concerning our future growth prospects are forward looking statements, which involve a number of risks and uncertainties that could cause actual results to differ materially from those in such forward-looking statements. The risks and uncertainties relating to these statements include, but are not limited to, fluctuations in earnings, our ability to manage growth, competitive intensity in our industry of operations including those factors which may affect our cost advantage, wage increases, our ability to attract and retain highly skilled professionals, sufficient availability of raw materials, our ability to successfully complete and integrate potential acquisitions, liability for damages on our contracts to supply products, the success of the companies in which Butterfly Gandhimathi Appliances Ltd has made strategic investments, withdrawal of governmental fiscal incentives, political instability, legal restrictions on raising capital or acquiring companies outside India, and unauthorized use of our intellectual property and general economic conditions affecting our industry. Butterfly Gandhimathi Appliances Ltd may, from time to time, make additional written and oral forward-looking statements, including our reports to shareholders. The Company does not undertake to update any forward-looking statement that may be made from time to time by or on behalf of the company.

## **Company At A Glance**







Quarter Highlights



01

### **Company Overview**





#### **Historical Financial Overview**



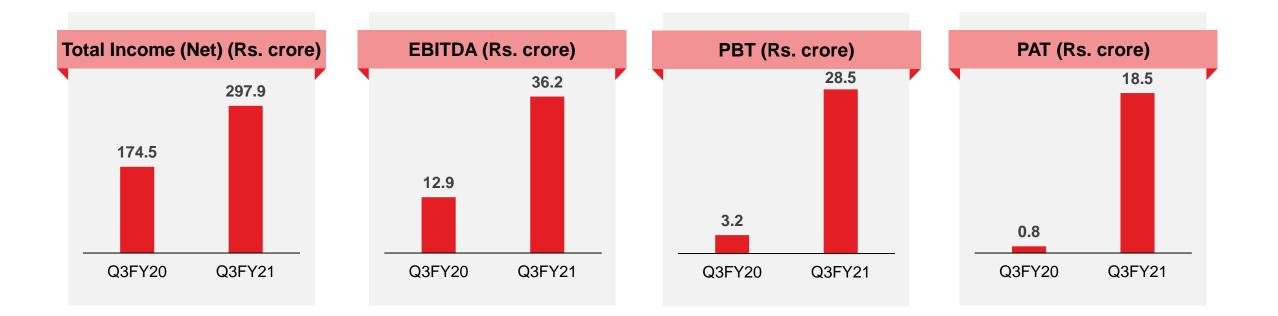
Outlook

# **QUARTER HIGHLIGHTS**

**Butterfly**®

© 2020 Butterfly Gandhimathi Appliances Ltd, All Rights Reserved.

## **Q3 FY21** – Performance Highlights



- Total Income (Net) during Q3 FY21 stood at Rs. 297.90 crore, as against Rs. 174.5 crore in Q3 FY20, a growth of 70.7% YoY
- EBIDTA during Q3 FY21 stood at Rs. 36.2 crore, as against Rs. 12.9 crore in Q3 FY20, a growth of 2.8 times YoY
- PBT increased to Rs. 28.5 crore in Q3 FY21, as against Rs. 3.2 crore in Q3 FY20, a growth of 8.9 times YoY
- PAT increased to Rs. 18.5 crore in Q3 FY21, as against Rs. 0.77 crore in Q3 FY20, a growth of 24 times YoY

Butterfly

## **Q3** - Abridged Profit & Loss Statement

<b>Butterfly</b>	R
------------------	---

Particulars (Rs. crore)	Q3FY20	Q3FY21	
Total Net Revenues (Incl. OI)	174.9	298.3	· · · · · · · · · · · · · · · · · · ·
- Branded Net Revenues	174.5	297.9-	The Branded revenue grew by 70%, across all channels
- Other Income	0.4	0.4	except Gas Dealer Channels.
Material Cost	94.8	173.6	<u></u>
- Cost of Materials Consumed	85.4	110.3	Gross Margin continuously
- Purchases of Stock-in-Trade	24.2	48.2	healthy near 42%, due to
- Changes in Inventories	(14.8)	15.2	Channel-Mix, Product-Mix etc. However, comparing
Gross Profit	80.1	124.6	with previous year is lower
Gross Margin (%)	45.8%	41.8%	due to change in product mix, channel mix and
Employee Expenses	21.1	22.5	increase in raw material
Other Expenses	46.2	65.9	prices
EBITDA	12.8	36.2	
EBITDA Margin (%)	7.3%	12.1%	
Depreciation	3.4	3.8	The Company reported an
Finance Cost	6.3	3.8	increase of 9 times in PBT due to operating leverage
Profit Before Tax	3.1	28.5	and higher top line.



Particulars (Rs. crore)	Q3FY20	Q3FY21	YoY Growth
Kitchen Appliances	133.4	231.0	73.2%
Cooker/Cookware	33.8	58.2	72.2%
Others	7.3	8.7	19.2%
Total	174.5	297.9	70.7%

• The Company has grown across all the product categories.



Particulars (Rs. crores)	Dec-17	Dec-18	Dec-19	Dec-20	
ASSETS					
Non-Current Assets	171.7	172.4	172.0	175.2	
Property, Plant and Equipment	121.3	124.4	132.7	130.0	
Capital Work-in-Progress	3.5	4.0	1.3	3.2	
Other Intangible Assets	42.3	39.5	36.6	33.4	
Financial Assets	0.1	2.9	1.5	6.3	
Others	4.5	1.7	-	2.2	
Current Assets	318.8	328.6	335.8	321.0	
Inventories	130.6	150.7	157.2	130.3	The detailed Analysis on
Trade Receivables	158.4	145.4	157.4	124.9	Debtors / Inventory is given in slide no.14 and 15.
Cash & Cash equivalents*	8.6	9.4	5.7	41.9	1
Others	21.2	23.1	15.6	23.9	
Total Assets	490.5	501.0	507.8	496.2	-

\* Balances with bank is Rs 38.37 crores as on Dec-20



Particulars (Rs. crores)	Dec-17	Dec-18	Dec-19	Dec-20	
EQUITY & LIABLITIES					-
Shareholders' Funds	185.9	188.4	200.3	216.8	
Non-current Liabilities (NCL)	54.4	43.7	36.5	27.0	
Long-term Borrowings	45.6	41.0	32.4	19.1	The short-term borrowir
Other NCL	8.8	2.7	4.1	7.9	has come dow substantially due to low
Current Liabilities (CL)	250.2	268.9	271.0	252.4	working capital days.
Short-term Borrowings	106.8	119.3	100.3	10.3	and the second se
Trade Payables	76.8	118.5	115.5	138.2	Other CL includes curren
Others CL	66.6	31.3	55.2	103.7	maturities of long-ter debt of Rs. 16 crores
Total Equity & Liabilities	490.5	501.0	507.8	496.2	1

Particulars (Rs. crore)	9MFY20	9MFY21
Total Net Revenues (Incl. OI)	568.8	664.4
- Branded Net Revenues	568.0	663.4
- Other Income	0.8	1.0
Aaterial Cost	328.6	384.4
- Cost of Materials Consumed	256.1	233.2
- Purchases of Stock-in-Trade	86.0	98.9
- Changes in Inventories	(13.5)	52.3
Gross Profit	240.3	280.0
Gross Margin (%)	42.2%	42.1%
mployee Expenses	60.7	55.0
Other Expenses	133.4	158.0
BITDA	46.2	67.1
EBITDA Margin (%)	8.1%	10.1%
Depreciation	10.4	11.2
Finance Cost	18.0	14.1
Profit Before Tax	17.8	41.7





#### **Gradual decline in Debt**

(Rs Crore)	FY18	FY19	FY20	9MFY20	9MFY21
Short Term	145	104	127	100	10
Long Term**	63	50	43	43	35

#### Interest Cost has reduced significantly

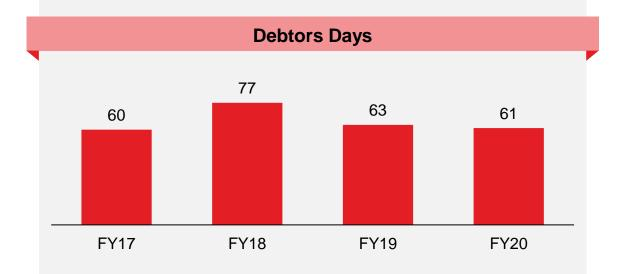
(Rs Crore)	FY18	FY19	FY20	Q3FY20	Q3FY21
Interest Charges	15.7	20.0	20.8	5.3	2.4
Other Charges*	2.4	2.5	3.3	1.0	1.4

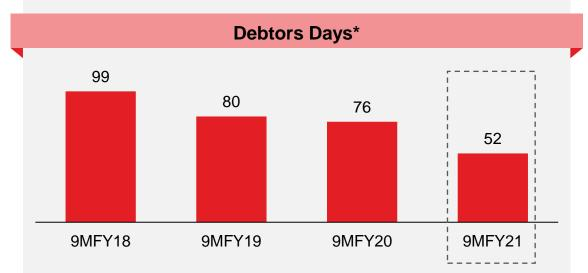
 Debt decreased drastically due to lower working capital days

\*LC opening / clearing and Processing charges, etc.

\*\* Includes maturities of current liabilities

## **Significant Improvement in Debtors Days**

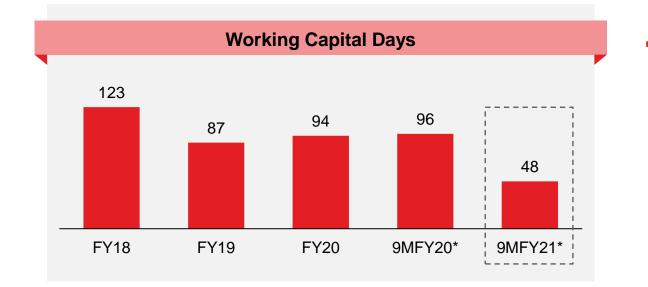




- Relentless focus on improving debtors days have now started yielding results
  - Currently stands at 52 days in 9MFY21 vs 76 days in 9MFY20
- Measures driving the improvement includes:
  - Inventory Tracking: Real time inventory tracking at distributor and dealer level as resulted in streamlining of channel inventory. This has helped in increasing ROI for distributors and reduction in debtors for the Company
  - Business mix: Lower share of gas dealer channel business; 6% currently as compared to 30% 3 years ago
  - <u>Bill Discounting</u>: Successful implementation of bill discounting facility has reduced the debtors by Rs. 38 crores. The bill discounting facility can go up to Rs 70 crores in the medium term
- \* Debtors Days has been calculated by annualizing 9M Sales

utterf

## **Optimizing Working Capital Management**



	FY18	FY19	FY20	9MFY20*	9MFY21*
Inventory Days	84	80	91	76	54
Debtors Days	77	63	61	76	52
Creditors Days	38	56	58	56	57

\* Calculated by annualizing 9M Sales

- Net working capital days has come down considerably in last 3 years from 123 days in FY18 to 48 days in 9MFY21
  - Debtors days (explained in slide 14)
  - Inventory days
    - Real Time tracking of inventory has helped the Company to manufacture goods that are in demand leading to lower holding days of finished goods
    - Increase in revenue is also brining down inventory holding period
  - Creditors days
    - Increase in revenue is helping the company to negotiate
       better credit terms
    - Focus on doing tie up for vendor bill discounting to increase creditor days

utterf

## **New Model Launches**



Duo Plus 2B SS Fran	me Trio Plus 3B SS Fr	n	Butterfly matchless PREMIUM EDITION IXER GRINDER	Butterfly matchless MIXER GRINDER	Butterfly Cyclone 4J MIXER GRINDER
Butterfly STALLION MIXER GRINDER	Bloom 2.0 TT	G	Flora 2.0 TTG	Blossom 2.0 TTG	Choppers Weight of the second
Reflection Plus	<ul> <li>60CM &amp; 90CM</li> <li>Suction power: 1200 m<sup>3</sup>/h</li> <li>One baffle filter</li> <li>Stainless steel finish</li> <li>3 speed touch control, Digital display</li> <li>2*1.5W LED Lights</li> <li>SS oil collector</li> </ul>	<ul> <li>Motion se</li> <li>Heat Auto</li> <li>Noise Lev</li> <li>Indian 3-p</li> <li>1.8m Alur exhaust p</li> </ul>	o Clean vel <58 dB oin Plug minium	<ul> <li>Suction power: 1200 m3</li> <li>Filter less</li> <li>Black Powder Coating</li> </ul>	<ul> <li>SS oil collector</li> <li>Motion sensor</li> <li>Heat Auto Clean</li> <li>Noise Level &lt;58 dB</li> <li>Indian 3-pin Plug</li> <li>1.8m Aluminium exhaust pipe</li> </ul>

# **COMPANY OVERVIEW**

© 2020 Butterfly Gandhimathi Appliances Ltd, All Rights Reserved.

## **Butterfly Gandhimathi Appliances Limited**

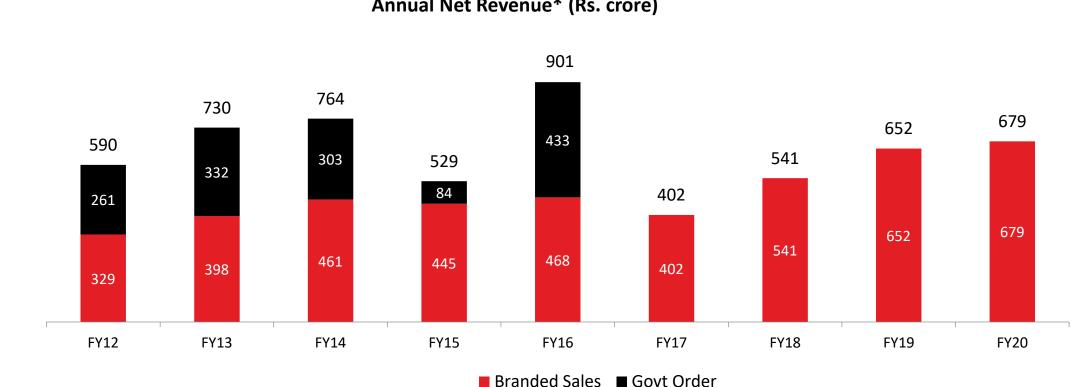
- Established in 1986 by late Shri V. Murugesa Chettiar, the Company is one of the leading manufacturer of Kitchen and Electrical Appliances in the country
- The Company sells its products branded as "Butterfly" across the country through distributors, direct dealers, modern trade, online channels, gas
  dealer channel etc.
- The Company is a market leader in India for SS LPG Stoves & Table Top Wet Grinders and major supplier of Mixer Grinders & Pressure Cookers
- Strong R&D focus which has led to several pioneering initiatives and continues to drive in-house development of new products
- Butterfly Gandhimathi is headquartered in Tamil Nadu and has a pan India presence



Butterfly

## **Revenue** Profile

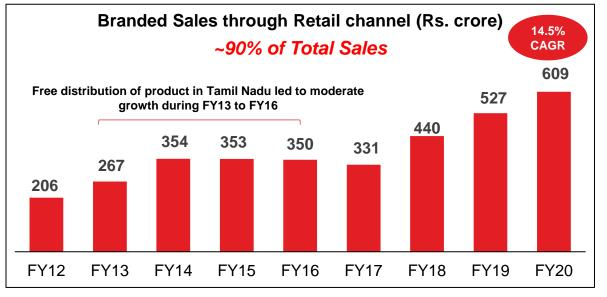


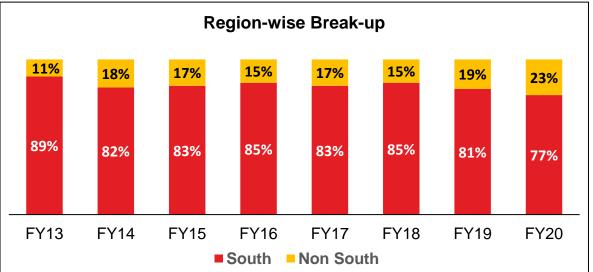


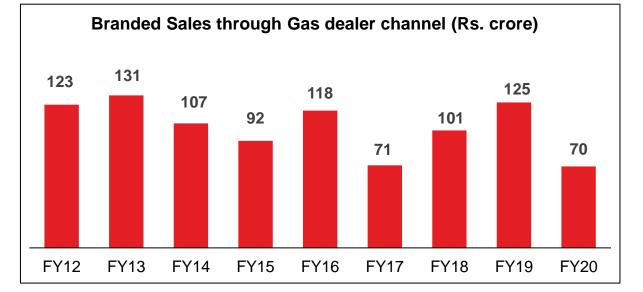
Annual Net Revenue\* (Rs. crore)

\*Further break down of branded sales is given in next slide









#### Through Retail Marketing

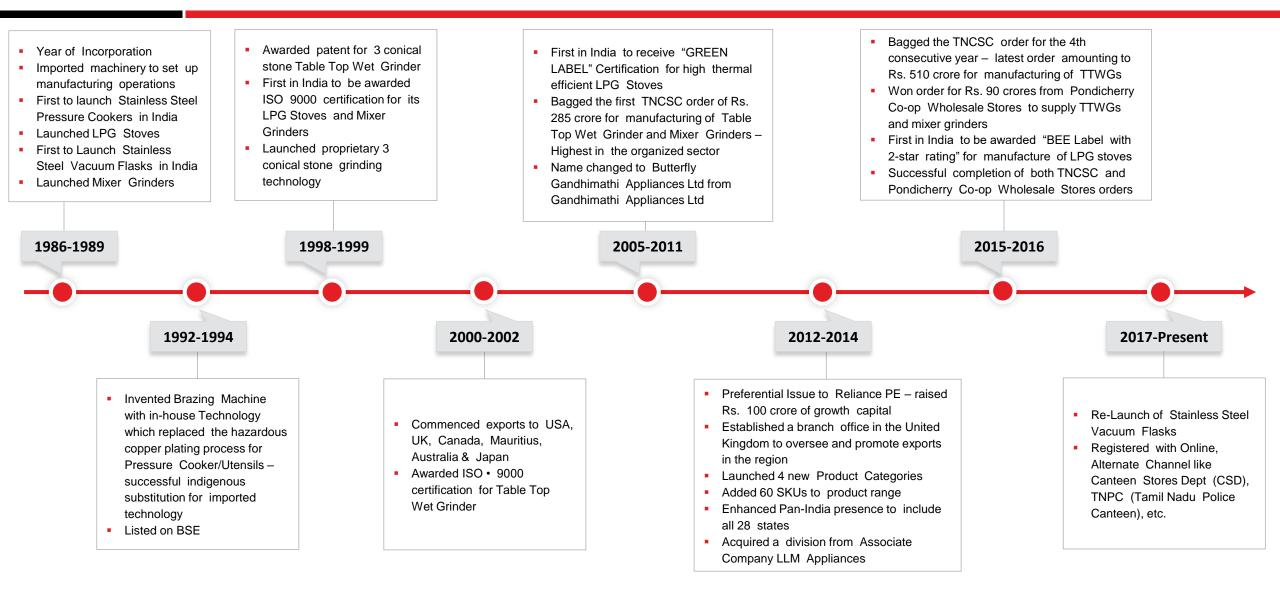
- Network of 500+ exclusive distributors
- Distributors supply to dealer network which is customer facing
- Tie-up with Modern Trade, Online, CSD, CPC, TNPC etc.
- 25000+ retail points across the Indian map

#### **Through Gas Dealer Channel**

- Tie ups with Gas dealers of Oil Marketing Companies
- Customers for new gas connection are provided with Butterfly brand manufactured by BGMAL

## **Milestone**





## **State of the Art Manufacturing Capability**





The Company has 1 state of the art R&D facility, with inhouse design studio with a dedicated team of 15 people

- Entire function operated on SAP environment (All modules).
- Product wise traceability (Bar Coding) of all the products
- 5 stage Quality control systems.
- Fully integrated manufacturing facility

#### Manufactures the following 5 products:

- 1. LPG Stoves
- 2. Mixer Grinders
- 3. Pressure Cooker
- 4. Table-Top Wet Grinders
- 5. Vacuum Flasks and Bottle

## **Strong R&D Capabilities**



R&D focused Company with a demonstrated track record in innovation

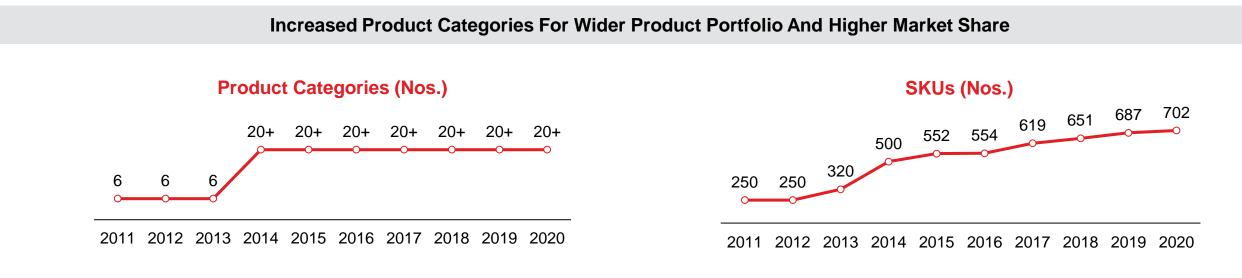


- To introduce Stainless Steel Pressure Cookers in India
- To manufacture Stainless Steel LPG Stoves in India
- To introduce Stainless Steel Vacuum Flasks in India which deliver enhanced heat retention up to 72 hours compared to 8 hours with conventional products
- In India to get BEE label with 2-star rating for manufacture of LPG Stoves

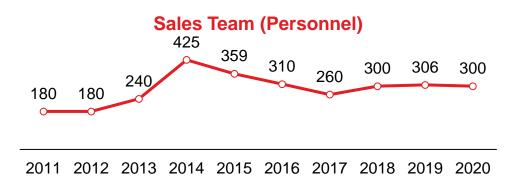
Invented 3 conical stone grinding technology – awarded patent in 1998 Enhanced Fuel efficiency in LPG Stoves from 50% to over 68% at present In-house design of moulds, tools and dies has resulted in improved manufacturing efficiency

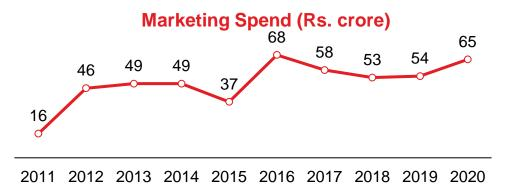
360° R&D efforts focused on product efficiency, longevity and design





Enhancing Sales and Marketing Efficiency For Better Penetration And Brand Development





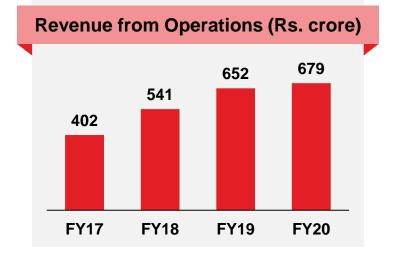
## HISTORICAL FINANCIAL OVERVIEW

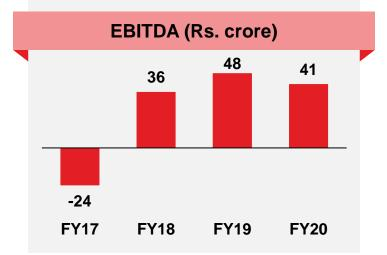
**Butterfly**®

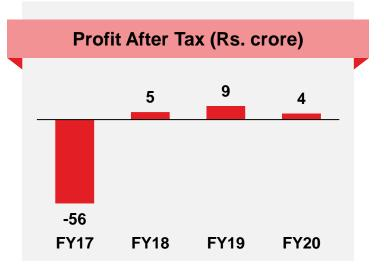
© 2020 Butterfly Gandhimathi Appliances Ltd, All Rights Reserved.

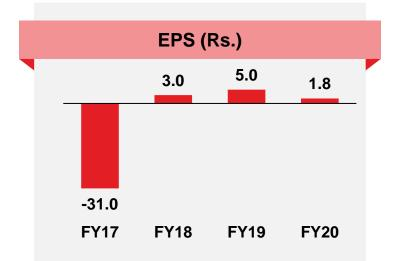
## **Key** Financials

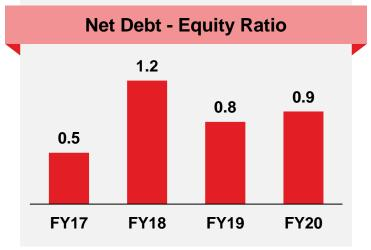


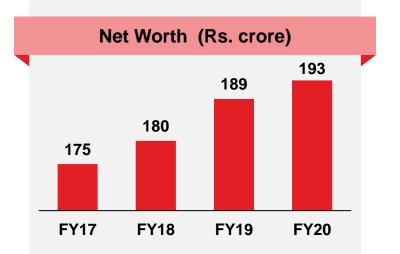














\_\_\_\_\_

Particulars (Rs. crore)	FY17	FY18	FY19	FY20	Company lost Rs. 40
Total Net Revenues (Incl. OI)	407	542	654	680	crores sales due to
- Branded Net Revenues	405	541	652	679 💊	Covid-19
- Government Net Revenues	-	-	-	-	
- Other Income	2	2	2	2	
Material Cost	247	315	390	390	Branded Net Revenue has witnessed CAGR of
- Cost of Materials Consumed	149	219	317	311	19% over FY17 to FY20.
- Purchases of Stock-in-Trade	79	106	98	105	
- Changes in Inventories	19	-10	-24	-25	
Gross Profit	159	227	264	290	Creas Marsin has
Gross Margin (%)	39%	42%	40%	43% -	Gross Margin has increased from 39% in
Employee Expenses	50	57	70	79	FY17 to 43% in FY20
Other Expenses	127	133	146	169	
EBITDA	-18	36	48	42	
EBITDA Margin (%)	-4%	7%	7%	6%	
Depreciation	12	12	13	14	EBITDA margin was
Finance Cost	23	18	23	24	impacted due to Covid- 19
Profit Before Tax	-53	6	12	4	



Particulars (Rs. crore)	FY17	FY18	FY19	FY20
ASSETS				
Non-Current Assets	178	172	176	179
Current Assets	241	296	287	313
Inventories	109	125	142	170
Trade Receivables- TNCSC/PCWS	22	17	4	4
Trade Receivables-Branded	66	113	113	113
Cash & cash equivalents	31	23	10	4
Others	12	18	18	21
Total Assets	418	468	464	492
Branded Revenue	402	541	652	680
Working Capital Days	105	123	87	94
Inventory Days	99	84	80	91
Debtors Days (branded)	60	77	63	61
Creditors Days	54	38	56	58



Particulars (Rs. crore)	FY17	FY18	FY19	FY20					
EQUITY & LIABLITIES									
Shareholders' Funds	175	180	189	193					
Non-current Liabilities (NCL)	63	46	42	36					
Long-term Borrowings	63	46	39	32					
Other NCL Current Liabilities (CL) Short-term Borrowings	- 181 84	- 242 145	3 232 104	3 264 127					
					Trade Payables	60	56	99	108
					Others CL	37	40	29	29
Total Equity & Liabilities	418	468	464	492					
Net Debt – Equity Ratio	0.91	1.16	0.81	0.88					


# OUTLOOK

**Butterfly**®

© 2020 Butterfly Gandhimathi Appliances Ltd, All Rights Reserved.

## Outlook





#### **FY21**

- Earlier guidance in Sep 20 of achieving 10% growth in FY21 is now revised upwards
- Expected to grow revenue above 20% in FY21 vs FY20

#### **Medium term**

- Revenue: Greater than Rs. 1,000 Crore in 12-24 months
- EBITDA margins: Greater than 10% in 12-24 months
- Net debt / EBITDA: Less than 1x

## **Commercials**



- Butterfly Opal Mixer Grinder Diwali Film 35Sec With Offer Tamil HD
- Butterfly Standard Plus Pressure Cooker Tamil
- Butterfly Reflections Stove Tamil
- Butterfly Matchless Table Top Wet Grinder Tamil
- Butterfly Electric Rice Cooker Tamil
- <u>Butterfly Blue Flame Tamil</u>
- Butterfly Desire Mixer Grinder Tamil
- <u>Butterfly Power Hob Hindi</u>
- Butterfly Matchless Table Top Wet Grinder Hindi
- <u>Butterfly Standard Plus Pressure Cooker Hindi</u>
- Butterfly Electric Rice Cooker Hindi
- Butterfly Matchless Mixer Grinder Hindi
- Butterfly Matchless Mixer Grinder Kannada
- Butterfly Desire Mixer Grinder Kannada
- <u>Butterfly Blue Flame Kannada</u>

- <u>Butterfly Matchless Mixer Grinder Malayalam</u>
- Butterfly Blue Flame Malayalam
- Butterfly Power Hob Malayalam
- Butterfly Matchless Table Top Wet Grinder Malayalam
- Butterfly Reflections Stove Malayalam
- Butterfly Electric Rice Cooker Malayalam
- Butterfly Blaze LPG Stove Malayalam
- Butterfly Matchless Mixer Grinder Telugu
- Butterfly Desire Mixer Grinder Telugu
- Butterfly Blue Flame Telugu
- Butterfly Electric Rice Cooker Telugu
- Butterfly Matchless Table Top Wet Grinder Telugu
- Butterfly Power Hob Kannada
- Butterfly Matchless Table Top Wet Grinder Kannada
- <u>Butterfly Reflections Stove Kannada</u>



## **Thank You**

Mayuresan VMG

Vice President – Finance & Strategy

Butterfly Gandhimathi Appliances Limited

Email: <a href="mailto:vmgm@butterflyindia.com">vmgm@butterflyindia.com</a>

© 2020 Butterfly Gandhimathi Appliances Ltd, All Rights Reserved.