Hindustan Unilever Limited, Unilever House, B D Sawant Marg, Chakala, Andheri East, Mumbai 400 099

Tel: +91 (22) 50433000 | Web: www.hul.co.in | CIN: L15140MH1933PLC002030



21st October, 2022

Stock Code BSE: 500696

NSE: HINDUNILVR ISIN: INE030A01027

BSE Limited,
Corporate Relationship Department,
2nd Floor, New Trading Wing,
Rotunda Building, P.J. Towers,
Dalal Street,
Mumbai – 400 001

National Stock Exchange of India Ltd Exchange Plaza, 5th Floor, Plot No. C/1, G Block, Bandra – Kurla Complex, Bandra (E), Mumbai – 400 051

Dear Sir/Madam,

Sub: Investor Presentation for the quarter and half year ended 30th September, 2022

This is further to our letter dated 7th October, 2022, intimating a presentation to be made to Analysts / Investors on Unaudited Standalone and Consolidated Financial Results of the Company for the quarter and half year ended 30th September, 2022 after the Board Meeting.

Pursuant to the Regulation 30 of the Securities and Exchange Board of India (Listing Obligations and Disclosure Requirements) Regulations, 2015, we are enclosing herewith a copy of the presentation to Analysts / Investors on Unaudited Standalone and Consolidated Financial Results of the Company for the quarter and half year ended 30th September, 2022.

Please take the above information on record.

Thanking You.

Yours faithfully,

For Hindustan Unilever Limited

Dev Bajpai


Executive Director, Legal & Corporate Affairs and Company Secretary
DIN:00050516 / FCS No: F3354

Hindustan Unilever Limited

SQ'22 Results: 21st October 2022











Safe harbour statement

This Release / Communication, except for the historical information, may contain statements, including the words or phrases such as 'expects, anticipates, intends, will, would, undertakes, aims, estimates, contemplates, seeks to, objective, goal, projects, should' and similar expressions or variations of these expressions or negatives of these terms indicating future performance or results, financial or otherwise, which are forward looking statements. These forward looking statements are based on certain expectations, assumptions, anticipated developments and other factors which are not limited to, risk and uncertainties regarding fluctuations in earnings, market growth, intense competition and the pricing environment in the market, consumption level, ability to maintain and manage key customer relationship and supply chain sources and those factors which may affect our ability to implement business strategies successfully, namely changes in regulatory environments, political instability, change in international oil prices and input costs and new or changed priorities of the trade. The Company, therefore, cannot guarantee that the forward-looking statements made herein shall be realised. The Company, based on changes as stated above, may alter, amend, modify or make necessary corrective changes in any manner to any such forward looking statement contained herein or make written or oral forward looking statements as may be required from time to time on the basis of subsequent developments and events. The Company does not undertake any obligation to update forward looking statements that may be made from time to time by or on behalf of the Company to reflect the events or circumstances after the date hereof.

Sanjiv Mehta

Chief Executive Officer and Managing Director







SQ'22: Strong all-round performance

Turnover Growth YoY

16%

Underlying Volume Growth

4%

Market Share

EBITDA Margin

Earnings Per Share

>75%

Business winning shares

23.3%

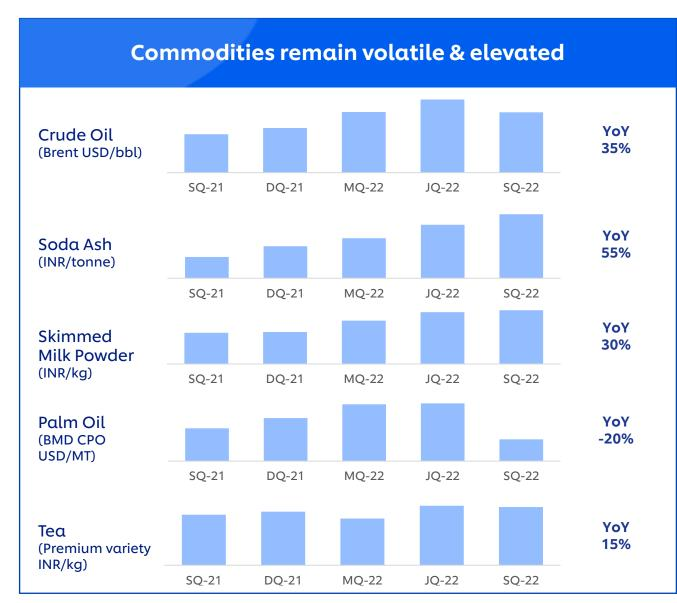
Healthy EBITDA margin despite significant inflation

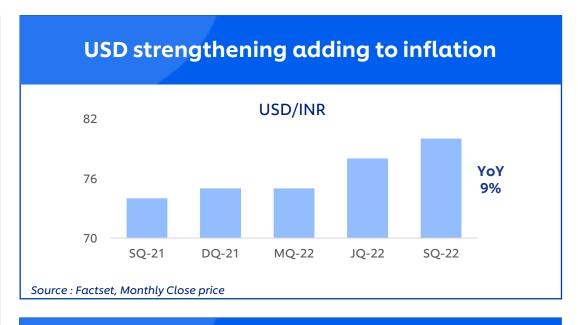
20%

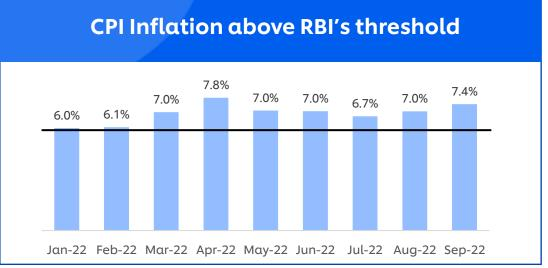
YoY Growth



Inflation moderated sequentially, however still elevated

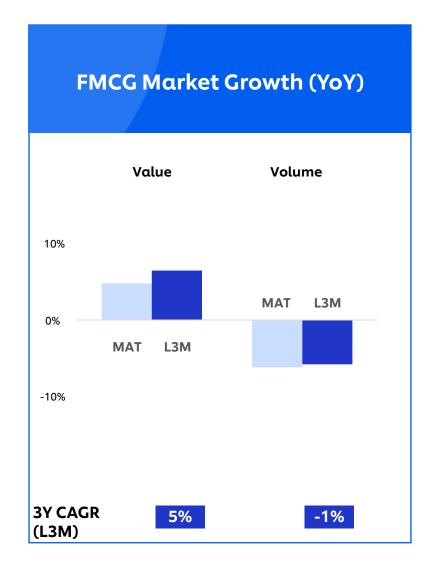


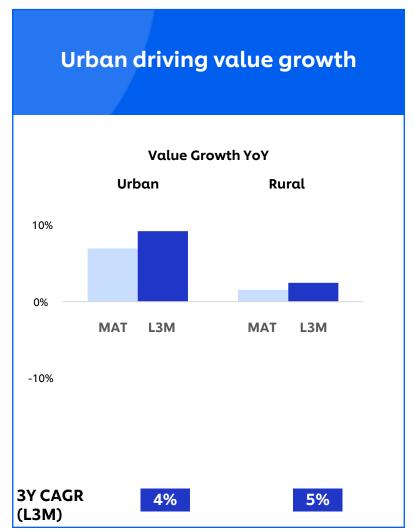


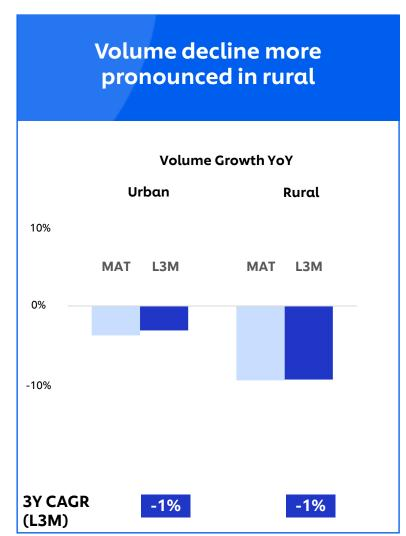




FMCG Market growing in mid-single digit; volumes declining



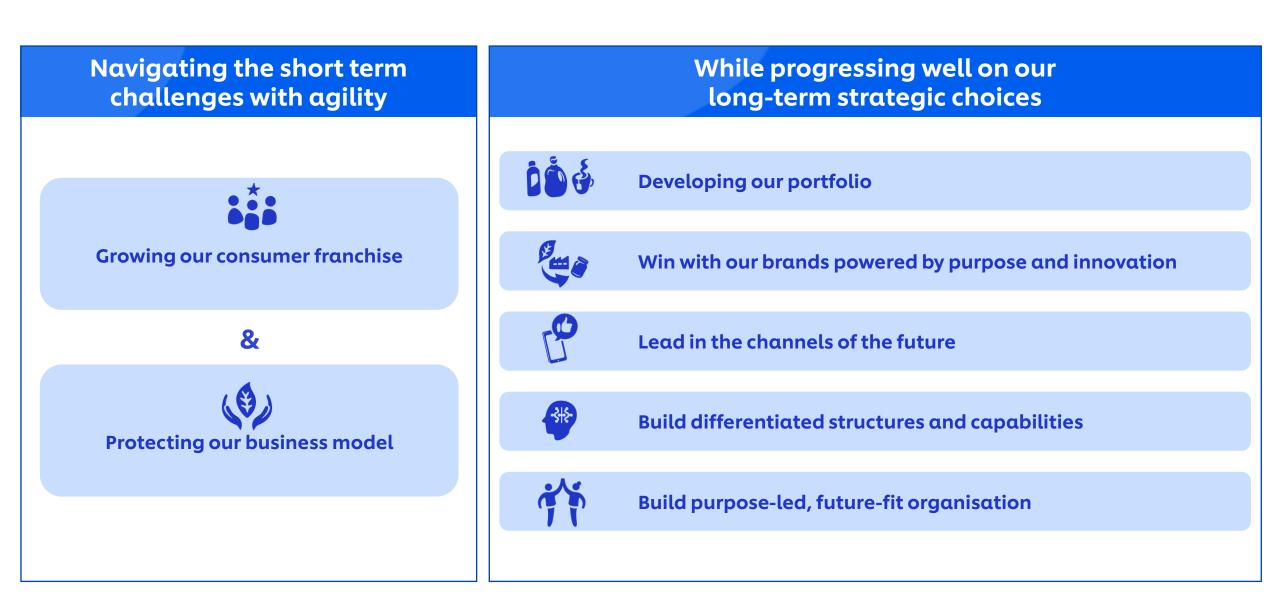




Source: Nielsen market data for September'22 (HUL relevant categories)



Clear and compelling strategy





Building digital brands and capabilities





Halved

Time to launch

>25%

Digital Media Spends^

14


D2C platforms

3

Nano Factories



Responsible growth: Doing well by doing good








Dove Self Esteem Project>20 million people reached


Digitising Shakti Entrepreneurs
>50K onboarded on Shikhar

Sustainability Lighthouse by World Economic Forum

Ritesh Tiwari Chief Financial Officer





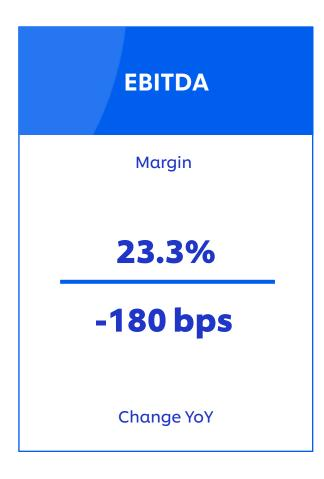




SQ'22: Strong all-round performance

Turnover Growth	
Growth	
16%	
4%	

Underlying Volume Growth

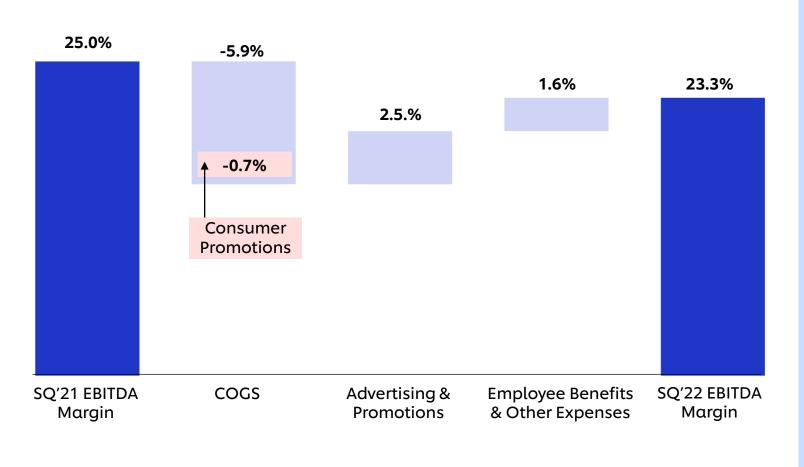








Protecting business model through dynamic financial management

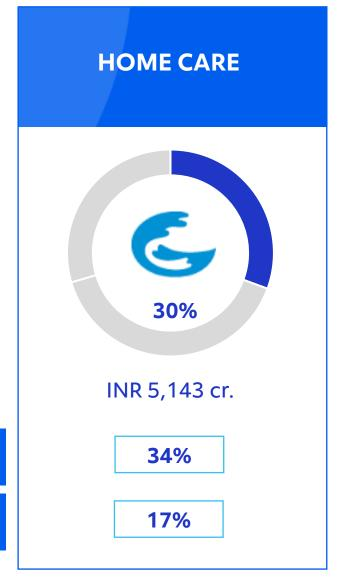


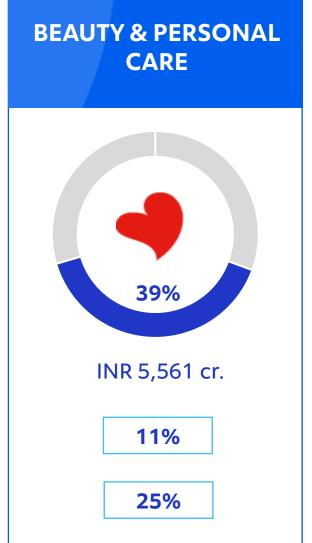
- Pricing agility and right price-value equation
- Investing in our brands : SOV>SOM
- Focus on product superiority
- Savings across all cost lines of P&L
- Growth leverage

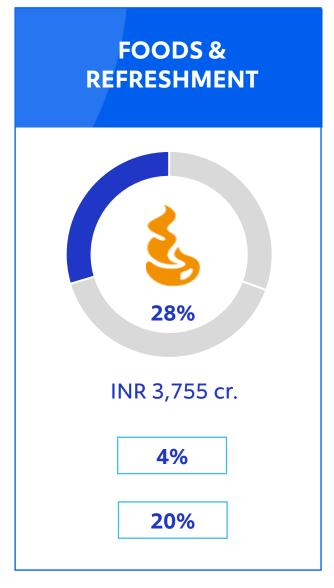
12



SQ'22: Segmental performance







Segment Revenue Growth = Segment Turnover growth + Other Operating Income, Segment Margins (EBIT) excludes exceptional items

Segmental Revenue

Growth

Segmental Margins



SQ'22: Innovations (1/2)

















SQ'22: Innovations (2/2)

















SQ'22: Activations and communications

















HC: Stellar performance continues, double digit volume growth









- ☐ Fabric Wash: High double-digit growth driven by premiumisation and market development actions
 - Robust performance across the portfolio;
 handsome market share gains continue
 - Liquids and Fabric conditioner continue to outperform
- **Household Care:** Grew in high double-digit driven by dishwash
 - Vim won the Kantar Creative Effectiveness Award for its Unstereotype campaign



BPC: Double digit growth, ahead of the market









- **Skin Cleansing:** Strong double-digit growth, broad based across the portfolio. Beauty and premium brands continued to outperform and delivered mid-single digit volume growth
- **Hair Care:** Market leadership strengthened further with strong broad-based performance. Innovations and future formats continue to gain consumer relevance
- Skin Care and Color Cosmetics: Premium portfolio outperformed and delivered double digit growth. Inflation impact on discretionary consumption affected Glow & Lovely and Talc performance in the quarter
- ☐ Oral Care: Steady performance driven by Closeup



F&R: Steady performance led by Foods, Coffee and Ice Cream









- **Beverages:** Tea cemented market leadership and grew volumes in mid-single digit. In-quarter performance muted as price cuts impact overall value growth. Coffee continues to perform well delivering double-digit growth
- Health Food Drinks: Market share and penetration gains continue on the back of focused market development.
 Category growth remains subdued due to the impact of inflation on discretionary consumption
 - Seeded new format Nutri Gummies and Diabetes
 Gummies
- **Foods:** Strong quarter delivering double-digit growth and volumes in mid teens, led by Jams and Unilever Food Solutions (UFS)
- ☐ Ice Cream: Solid performance delivering double-digit growth on a very high base

19



SQ'22: Results summary

Rs. Crores

Particulars	SQ'22	SQ'21	Growth
Sales	14,514	12,516	16%
EBITDA	3,377	3,132	8%
EBITDA Margin	23.3%	25.0%	-180 bps
Other Income (Net)	90	87	
Exceptional Items – Credit / (Charge)	-28	-0	
PBT	3,191	2,954	8%
Tax*	575	767	
PAT bei	2,379	2,187	9%
Net Profit	2,616	2,187	20%

^{*}SQ'22 has a benefit of one-off prior period tax adjustment



H1'23: Strong performance in a challenging environment

Turnover	
INR	
28,530 cr.	
28,530 cr. 18%	









Interim dividend

Particulars	H1 2022-23	H1 2021-22	Growth
Dividend Per Share (Rs.)	17.0	15.0	
No. of Shares (Crores)	235	235	
Total Dividend (Rs. Crores)	3,994	3,524	13%

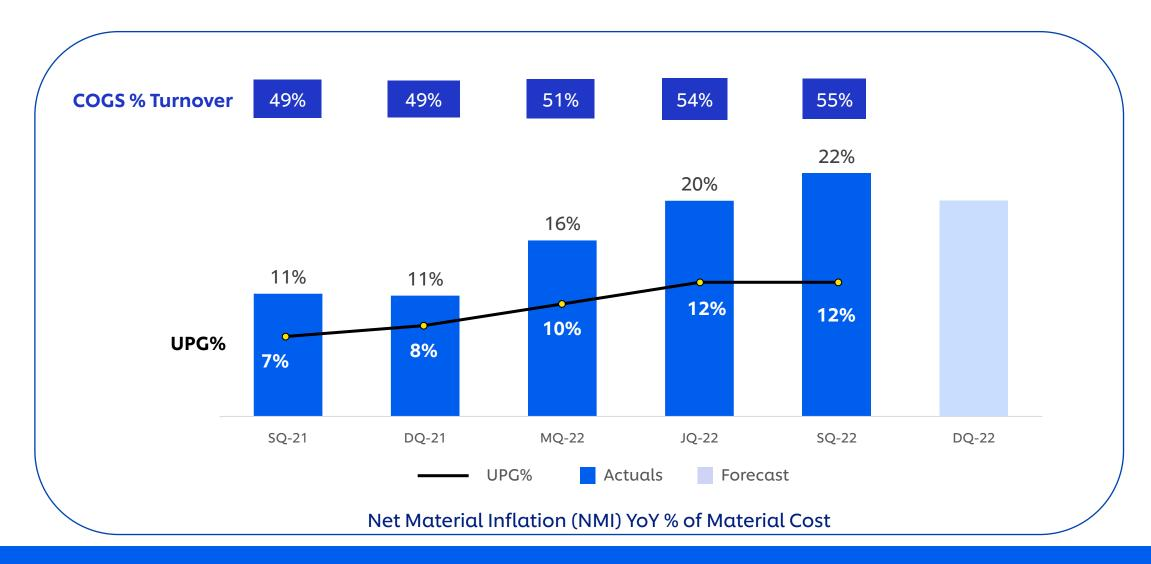
22

Outlook





Net Material Inflation



Continue to drive productivity improvement and pricing agility



Looking ahead

Cautiously optimistic in the near-term

- Growth will be price-led with continued inflationary pressure
- Price vs cost gap to narrow marginally in DQ'22
 - DQ'22 NMI to be slightly lower than SQ'22, albeit remaining significantly high on a YoY basis
 - Gross Margin expected to improve sequentially
 - Likely increase in media intensity leading to step-up in A&P
 - Focus on right price-value equation

Our priority is to grow consumer franchise and protect our business model

- Savings and pricing agility
- Invest in our brands and long-term strategic priorities
- Confident of outpacing the FMCG market

Our focus remains on delivering Consistent, Competitive, Profitable and Responsible Growth

25



In Summary

1. SQ'22:

- Strong growth momentum: Topline growth 16%, Underlying volume growth 4%
- Healthy EBITDA margin at 23.3%, despite significant inflation

2. H1 2022-23:

- Topline growth 18%, added >Rs. 4,000 crore turnover, >75% business winning market shares
- Interim Dividend of Rs. 17 per share

3. Outlook:

- Cautiously optimistic in the near term, growth to be price led
- DQ'22 NMI to be slightly lower than SQ'22, albeit remaining significantly high on a YoY basis
- Gross margin expected to improve sequentially
- Likely increase in media intensity leading to step-up in A&P
- Focus on delivering Consistent, Competitive, Profitable and Responsible growth



For more information and updates

Click to visit

IR Website



Acne Squad



Find Your Happy Place

