



Banswara Syntex Limited

Investor Presentation August 2023

Safe Harbor

This presentation has been prepared by and is the sole responsibility of **Banswara Syntex Limited** (the "Company"). By accessing this presentation, you are agreeing to be bound by the trailing restrictions. This presentation does not constitute or form part of any offer or invitation or inducement to sell or issue, or any solicitation of any offer or recommendation to purchase or subscribe for, any securities of the Company, nor shall it or any part of it or the fact of its distribution form the basis of, or be relied on in connection with, any contract or commitment thereof. In particular, this presentation is not intended to be a prospectus or offer document under the applicable laws of any jurisdiction, including India. No representation or warranty, express or implied, is made as to, and no reliance should be placed on, the fairness, accuracy, completeness or correctness of the information or opinions contained in this presentation. Such information and opinions are in all events not current after the date of this presentation. There is no obligation to update, modify or amend this communication or to otherwise notify the recipient if the information, opinion, projection, forecast or estimate set forth herein, changes or subsequently becomes inaccurate.

Certain statements contained in this presentation that are not statements of historical fact constitute "forward-looking statements." You can generally identify forward looking statements by terminology such as "aim", "anticipate", "believe", "continue", "could", "estimate", "expect", "intend", "may", "objective", "goal", "plan", "potential", "project", "pursue", "shall", "should", "will", "would", or other words or phrases of similar import. These forward-looking statements involve known and unknown risks, uncertainties, assumptions and other factors that may cause the Company's actual results, performance or achievements to be materially different from any future results, performance or achievements expressed or implied by such forward-looking statements or other projections. Important factors that could cause actual results, performance or achievements to differ materially include, among others: (a) our ability to successfully implement our strategy, (b) our growth and expansion plans, (c) changes in regulatory norms applicable to the Company, (d) technological changes, (e) investment income, (f) cash flow projections, and (g) other risks.

This presentation is for general information purposes only, without regard to any specific objectives, financial situations or informational needs of any particular person. The Company may alter, modify or otherwise change in any manner the content of this presentation, without obligation to notify any person of such change or changes.





Q1 FY24 Highlights

Message from Managing Director



Commenting on the Results, Mr. Ravindra Kumar Toshniwal, Managing Director said

"During the past quarter, the global macro environment continued to pose significant challenges. Despite this, India stood out as the most resilient economy, with domestic demand remaining steady. The performance in Q1FY24 was affected by factors, such as muted global demand and rising costs. However, there is a positive outlook as many global customers are transitioning from destocking mode to placing new orders. With the approaching festive season, domestic demand is expected to gain further momentum, providing us with confidence in achieving much better results in H2FY24.

We view these challenges as temporary disruptions, and while there is a subdued growth projection for FY24, the overarching growth narrative remains unchanged. Each of our divisions continues to advance in a positive trajectory, instilling us with confidence in the attainment of our established objectives."

Q1FY24 Highlights

Total Income*

Rs. 306 cr

EBITDA*

Rs. 30 cr

PBDT

Rs. 24 cr

Rs. 10 cr

Key Highlights

Yarn

- For Q1FY24, yarn sales declined by 9% YoY and grew by 6% QoQ to Rs 134cr in Q1FY24 owing to a slowdown in the general market condition
- Despite the highly competitive market, the company is aggressively pushing its products in the domestic and well as the export market
- The company is increasing its product range and continuously developing new high-contribution products to increase production and revenue for the upcoming quarter

<u>Fabric</u>

- For Q1FY24, fabric sales declined by 18% YoY and 27% QoQ to Rs 103cr in Q1FY24
- Demand for fabrics in the domestic market and the Middle-East remained steady while demand in Far-East remained average. US and UK markets are expected to see improved demand in H2FY24 as retailers are expected to continue to de-stock their inventories until H1FY24

Garment

- For Q1FY24, garment sales declined by 21% YoY and 36% QoQ to Rs 62cr in Q1FY24 on account of subdued demand from domestic and global retailers. Despite the decline in revenues in Q1FY24, it aligns with historical business trends, suggesting normalcy in low demand for this quarter
- The demand for garments is predicted to rise in Q2FY24 as retailers gear up for the approaching festive season
- The company has received positive indicators indicating a boost in export demand starting from Q3FY24 onwards

Other Highlights

- Overall exports sales declined 35% QoQ to Rs 125cr in Q1FY24. Exports contribution declined from 52% in Q4FY23 to 41% in Q1FY24. Yarn exports remained flat QoQ while fabrics declined by 49% QoQ and garments by 54% QoQ. The decline in exports is due to seasonal variations in demand in the western markets
- Margins during the quarter were impacted due to:
 - Change in product mix and lower export sales
 - Employee costs and power and manufacturing costs have increased as a % of sales

Standalone Profit and Loss Statement

Rs. in Crs.	Q1FY24	Q1FY23	Y-o-Y	Q4FY23	Q-o-Q	FY23
Revenue from Operations	302.7	355.5	-14.9%	369.0	-18.0%	1498.8
Other Income	3.4	3.0		5.1		14.6
Total Income	306.1	358.5	-14.6%	374.1	-18.2%	1513.4
Total Expenditure						
Raw materials Cost	122.2	146.4		155.2		628.8
Employee Expense	67.6	66.3		78.1		286.3
Power & Fuel	42.3	52.0		41.0		192.2
Other Expenses	43.8	46.9		44.0		193.4
EBIDTA	30.2	46.8	-35.5%	55.8	-45.9%	212.7
Margin %	9.9%	13.1%		14.9%		14.1%
Depreciation	10.5	9.9		10.2		40.8
Finance Cost	6.7	7.6		7.7		31.7
PBT	12.9	29.4	-55.9%	37.9	-65.8%	140.2
Tax	3.3	10.4		10.1		28.8
PAT	9.6	19.0	-49.4%	27.8	-65.4%	111.4
PAT Margin %	3.1%	5.3%		7.4%		7.4%
EPS (Rs)	2.8	5.6	-49.5%	8.1	-65.4%	32.6
*Production Value	310.9	380.6		359.9		1537.8

Impact on Revenue and Margins:

 The EBITDA margins for the quarter were influenced by persistently low realizations, a factor that was particularly pronounced in contrast to the reported increase in revenue within the Yarn division. Conversely, the Fabric and Garment divisions documented a reduction in their revenue figures.

Employee Cost:

 On a Q-o-Q basis, the employee benefit expenses excluding onetime cost of Rs 4 cr incurred in Q4FY23, have increased by 2% of the production value due to annual increments and seasonality factor

Power Cost:

- Special fuel charges were levied by the AVVNL during the quarter amounting to Rs. 1.63 Crores.
- Lower production base value and product mix has also impacted increase of 2.2%

Finance Cost:

 Finance cost in absolute value has been decreased due to lower utilisation of working capital facilities.

Other Expenditure:

 Other expenditure has increased by 1.90% on production value as compared to Q4FY23 mainly on account of lower base of production value QoQ



About Us

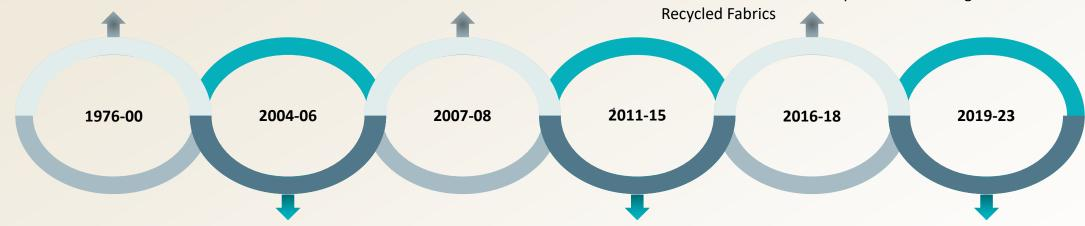
Our Specialty is Value Added
Textiles

Our Journey

- · Commenced Operations and started Yarn production with 12,500 spindles
- Started Fabric Weaving under the Brand name 'Bantex

- Started first unit of 18 MW captive thermal power plant
- Started production of Madeup's and Worsted Spinning

- Started production of Super-stretch women **Fabrics**
- Addition of additional processes to Vertical Integration
- Shift towards Sustainable production through



- Started production of Readymade Garments
- Banswara Textile Mills Ltd. (BTM), an associate firm engaged in fabric finishing activity, amalgamated with the company
- The Company entered Joint Venture with French Company 'Carreman'

- Started production of wool & wool mixed fabrics in the brand name of 'SaintX' for domestic supply.
- Started second unit of 15 MW captive thermal power plant.
- Entered Joint Venture with French Company TESCA (Treves SA) for Automotive Textiles
- Bought the complete stake in Carreman JV after increasing its stake to 80% in 2012.

 Venturing into Long term relationships with Global brands like Peerless Clothing, Next UK and Uniqlo Japan

Our Global Footprint

Incorporated in the year 1976
Offering Vertically Integrated
textile solutions

9,000+ Employees

In House R&D and State of the art facilities







Experienced Design Teams

Design Studio in Collaboration

with Italy and France



Corporate Office - Mumbai

Manufacturing Plants -

- Banswara, Rajasthan
- Surat, Gujarat
- Daman



Consistent Dividend payout since 2004-05



Exports to over 65+ countries across the Globe



Long-Term Relationship with Leading Global and Domestic players



Global Customer Accreditations and Quality Certifications



JV with TESCA of France for Automotive fabrics



Global Reach

Manufacturing Capabilities



Dyeing Unit



Spinning Unit



Weaving Unit



Garmenting Unit

Manufacturing Capacity

Capex Done

3,060 Tonnes / month

Rs. 326 Crs.

Weaving- **2.7Mn** Meters/ month
Processing- **4.5Mn** Meters/
month

Rs. 228 Crs.

The Company owns

- 1,49,208 Spindles
- 397 Looms



FABRICS

······

YARN

GARMENTS

3,25,000 Trouser & Suiting's/ Month 80,000 Jackets & Waste Coats/ month

Rs. 95 Crs.

towards expansion and modernization between FY 2010 – March 2023

Over Rs. 704 crores



POWER GENERATION

33 MW / Year (18 MW + 15 MW)

Rs. 54 Crs.

Strategically Located Facilities





Quality Infrastructure connectivity through Rails, Roads and Ports ensures **seamless dispatches to domestic markets and exports**



Easy Availability of skilled and Unskilled labour



Manufacturing Facilities' proximity to raw material suppliers ensures **stable and sustainable supply**



It also ensures **strong relationship with suppliers** while maintaining **need-based approach**

Leadership Team

Late Shri. Toshniwal Founder Chairman







- Founded the Company in the year 1976. Masters in Textiles from Leeds University, UK. 55 years of experience in the textile industry.
- Ex-Chairman of Rajasthan Textile Mills Association, Ex-President of Indian Spinners Association and Ex-Chairman of the Synthetic & Rayon Textile Export Promotion Council (SRTEPC)
- Besides Banswara Syntex Ltd., he was a member of the Board of Directors of many other Companies.

Mr. Rakesh Mehra - Chairman

- Chartered Accountant from ICAI
- 34 years experience in Textile Industry
- Responsible for the entire commercial and financial activities with an emphasis on yarn Export and Automotive Fabric Business
- Previously held the position of chairman of 'SRTEPC' and currently the deputy chairman of 'CITI'.

Mr. Ravindra Kumar Toshniwal - Managing Director

- B.Tech (Chem.) from IIT, Mumbai
- Undertaken OPM Course of Harvard University, USA
- 33 years of experience in the Textile Industry
- Responsible for the overall activities of the company with an emphasis on Fabrics Business
- Involved in Strategic decision making, drawing up of business plans and stakeholder management.

Mr. Shaleen Toshniwal - Joint Managing Director

- Business Management from Bentley College, USA
- Over 17 Years of experience in Textile Industry
- Responsible for Readymade Garment business, Thermal Power Plant operations and HR strategy of the Company.

Board of Directors

Mr. Kamal Kishor Kacholia Independent Director

Renowned industrialist. He holds a degree in Chemical Engineering and Masters in Business Administration from Western Reserve University, OHIO, USA. Presently, he is the Chairman and MD of NTB Group

Mr. Vijay Kumar Agarwal Independent Director

An industrialist, he is on the Board of the Company for the last 18 years. He is the Founder, Promoter & Chairman of the Creative group.

Dr. Vaijayanti Pandit Independent Director

She is Ph.D. in Entrepreneurship Management from Jamnalal Bajaj Institute of Management Studies, (JBIMS). She was the Sr. Vice President of Jaro Education and headed FICCI West as Sr. Director from 2006-12 prior to which, she was a Secretary Indian Merchants' Chamber Mumbai.

Mr. Parduman Kumar Independent Director

A Chartered Accountant, M.A. and LLB, he is on the Board of the company for the last 22 years. He is a senior banking professional and retired as Chief General Manager of IDBI.

Mr. D. P. Garg Independent Director

An industrialist, he is a graduate in Mech. Engineering from University of Delhi and has done Master in Industrial Engineering from Illinois Institute of Technology, Chicago. He is on the Board of the Company for the last 19 years. He has vast experience in Projects execution, implementation, monitoring and Import & Export trade.

Mr. Jagdeesh Mal Mehta Independent Director

A B.A. and LLB, he has a career spanning for over 48 years. He has an excellent track record in managing various types of companies like, Oil & Gas (Refinery), Textiles, Chemicals, Power, News Paper etc.

Dr. Vijay MehtaIndependent Director

Renowned stockbroker and financial consultant. He is the Chairman and CEO of Mefcom Capital Markets. Mr. Mehta was a director of Jaipur Stock Exchange Association Limited.

Mr. S. B. Agarwal Independent Director

A consultant, he is an M.COM, LLB, M.A. (Eco) and FCA. A pioneer in the textile industry, as the Group Executive President (Textile) of Grasim Industries Ltd. and Advisor to Indian Rayon Ltd., he was also responsible for the various textile units in India and South-East Asia.

Mr. David Vlerick Independent Director

He holds a Master's Degree in Law, General Management and Human Resources. He also holds the CFA and CAIA Charters. He has worked in Finance throughout his career, both in M &A as well as in Private Equity. He joined the Vlerick Group in 2015 where he acts as the Investment Officer.

Strong Professional Management Team



Mr. Vireshwar R. Joshi Head – Yarn Division



Mr. Shailendra Pandey Head – Fabric Division



Mr. Rahul Bhaduriya Head – Garment Division



Ms. Kavita Gandhi CFO



Mr. Devendra Misra CTO



Mr. Swapnil Shrivastava DGM – Corporate HR

- Over 30 years of experience in the textile industry across various companies in India, Nigeria and Uganda
- Demonstrated ability to manage large scale manufacturing operations with a focus on improving efficiency and productivity
- Responsible for all technical and commercial aspects of the Yarn division

- MSc Textile Chemistry and MBA in Productions and Operations
- Over 27 years of experience in the textile manufacturing industry including P/V Suiting, automotive textiles, worsted fabric and home furnishing
- Responsible for strategy and operations of the entire fabric division

- Graduate from NIFT with over 24 years of experience in the Garment industry
- Previously held positions in Arvind Ltd, Welspun India, Creative Garments and Must Garments, he is involved in Product Development, Manufacturing Operations and Quality Process
- Chartered Accountant from ICAI
- Over 30 years of experience in the field of Accounts, Taxation, and Finance
- Her last role was as
 Deputy CFO with
 Eureka Forbes Limited

- Msc (Math), MCA, LLB
- Over 29 years of experience in the field of IT with specialization in SAP, ISO/QMS, EMS, TQM and 5S
- Over 15 years of experience across all domains of HR such as recruitments, HR/IR systems and audit, HRIS implementations, HR strategy and Policy designing



Business Segments

Yarn Business – The Building Block

GROWTH DRIVERS



Integration of Banswara products into supply chains of larger brands





Getting into Niche markets with Product re-engineering





Getting into volume markets with newer products with better quality standards to create product differentiation





Acquisition of new brands to improve the overall product portfolio

Preferred Partner for the quality Focused Customers for Synthetic Blended Yarns

Multi-specialty Yarn range with functional features

36,720 TPA Capacity

Stretch Yarns for weaving using branded lycra and non-branded elastane

Production of blends made of viscose staple fibre, polyester staple fibre, acrylic staple fibre, lycra, cotton, linen, etc.

Post CoVID-19, and things settling down, the Company expects to clock 8-12% growth in revenues during FY24

Use of high-end branded fibers

from globally accredited suppliers and brands like Green Gold, Unifi, Liva, Eco Vero, Radianza and Durashine

Received globally recognized certifications including— GRS (Global Recycled Standard), Oekotex, Environmental safety besides QMS, ISO & social compliance

Yarn



Mr. Vireshwar Joshi **Head - Yarn Division**

Commenting on the yarn segment, Mr. Vireshwar Joshi, Head of Yarn Division, said, "In the initial quarter of FY24, we faced moderate demand, and our spinning mills encountered some pressures. Despite the muted demand, the sales volume increased by 30% QoQ and overall revenues within the yarn segment increased by 7% QoQ. We are adopting a proactive and determined approach, vigorously promoting our products in both domestic and global markets. Moreover, our dedication to developing innovative, high-value products and expanding our product range remains unwavering, as we strive to drive revenues and meet our growth targets. By staying vigilant and responsive to market trends, we ensure our resilience amidst the ever-evolving business landscape."

Yarn Business Outlook

- Expecting muted growth in revenues in FY24
- Rs. 21 crores invested in modernization for Q1FY24, with an expected Rs. 35 crores capex for FY24 to boost production and efficiency
- Exploring knitting and weaving yarn demand in Southern India
- Targeting the growing knitting and weaving yarn demand in Southern India as a new domestic market opportunity

Rs. In Crs	Q1FY24	Q4FY23	QoQ	FY23	FY22	FY21
Revenue	134	126	7%	558	555	354
Sales Volume (Lakh KGs)	63	49	30%	310	299	216
Capacity Utilization (%)	84%	87%	-3%	87%	87%	62%

Fabric Business – The Growth Engine









Current Presence

- Worsted
- Wool Specialties
- Viscose
- PV
- PV Lycra
- Cotton Suiting
- Shirting
- Automotive Textiles

Expansion in Value Added Fabrics

- Stretch Fabrics for suiting and pants
- Fabrics for
 Jackets and
 Blazers for
 formal and semi
 formal wear
- Fancy jacquard fabrics
- Technical textiles
- Automotive textiles
- Bi-stretch fabrics for casual wear

Leveraging our Advantages

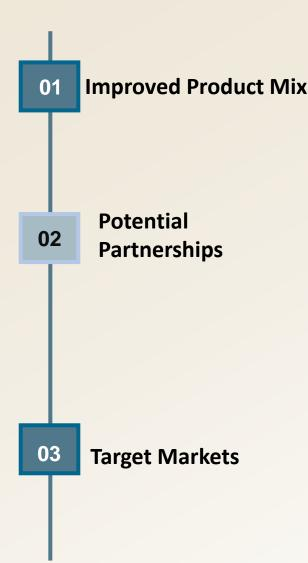
- Renowned player with strong focus on bed linen
- Established business with global prestigious clients
- Strong product positioning
- Continuous
 product
 development
 through
 innovation and
 R&D



Company sees favourable opportunities in production of Comfort fabric

- Flexibility in production due to best-in-class technology and state-of-art machineries
- Specialized in-house Yarn production ensure seamless flow of raw materials
- Reliability and Trust amongst big customers like Peerless
 Clothing, Next UK and Uniqlo due to our constant endeavor to deliver quality goods
- Constant R&D for developing value-added products to create value for both global and domestic client base
- Expertise in production of Bi-stretch and Knitted fabrics
- Versatile product mix providing a competitive edge
- Focus on production of piece dyed fabric which reduces lead times and improves our margin profile

Fabric Business – Growth Plan



- Establishing a fabric brand to capitalize on the distribution network built over 3 decades
- Venturing into production of Knitted fabrics
- Increasing the market share in production of high value-added Technical Fabrics
- Evaluation of production of fabrics for Automotives and Defense applications

Potential partnerships with synergistic benefits:

- To shorten lead times by partnering with garment manufacturers in the leading Asian manufacturing hubs such as Bangladesh Myanmar, Sri Lanka, Vietnam
- Leverage our marketing abilities by partnering with established players in the women's wear segment which will lead to incremental growth
- China+1 strategy adopted globally increases demand for Man-Made Fabrics manufactured in India

USA:

• Deepen penetrations within brands with special emphasis on women's wear category

Europe:

- Expand our reach to larger retail brands in Europe with special emphasis on new product development Japan and South Korea:
- Build relationships with key Brand and act as preferred supplier for stretch fabrics and premium wool fabrics

UK:

Developed strategic partnerships in UK to become their preferred Supplier

Fabric



Mr. Shailendra Pandey **Head – Fabric Division**

Commenting on the fabric segment, Mr. Shailendra Pandey, Head of Fabric Division, said, "In Q1, the fabric division experienced subdued performance. However, we did witness encouraging demand from the domestic market and the Middle East, with the Far East market also exhibiting signs of recovery, indicating a potential upswing. On the other hand, the US and UK markets posed challenges due to retailers' inventory de-stocking efforts. As we move forward, we anticipate improved demand for fabric in H2FY24, driven by the revival of global apparel demand during festive seasons worldwide. We remain optimistic about seizing opportunities and enhancing our performance in the upcoming quarters."

Fabric Business Outlook

- Expecting muted growth in revenues in FY24
- Rs. 2 crores invested in modernization for Q1FY23, with an expected Rs. 14 crores capex for FY24 to boost production and efficiency
- Introducing a new domestic brand to be acquired from Italy
- Successfully developed and launched 2-way and 4-way stretch 100% poly as new products
- Focusing on expanding sales of premium fabrics

Rs. In Crs	Q1FY24	Q4FY23	QoQ	FY23	FY22	FY21
Revenue	103	141	-27%	557	396	306
Sales Volume (Lakh Mts)	52	59	-11%	287	246	157
Capacity Utilization (%)	76%	79%	-3%	89%	77%	49%

Garment Segment – Value Addition Division

GROWTH DRIVERS



COMFORT GARMENTS

Move towards manufacturing of Comfort garments made from Bi Stretch/ Knitted Fabrics





LEVERAGE RELATIONS

Leverage the existing relationships with larger customers like Arrow, Van Heusen, Raymonds, Reliance and Arvind.





TARGET EXPORT MARKETS

Acquisition of new customers in the export Markets. Also, benefit from FTA's and the emerging scenario due to China+ 1 strategy





PRODUCT PARTNERSHIPS

Evaluate product partnerships with domestic as well as foreign Suppliers to move into manufacturing of Higher Margin products

Garments is one of the fastest growing segments in the Textile industry

15+ years Experience in Garment manufacturing

One of the Largest manufacturer of specialized Formal Suits, Jackets and Trouser in India with a 70% market share amongst leading retail brands in India

Strong international presence with long term relationships with customers

State of the art machinery Specialized suit making equipment from Durkopp Adler, Germany and specialized trouser manufacturing equipment from Juki as well as Durkopp Adler, Germany

Flexible manufacturing

for small runs and made to measure Garments


Expertise in manufacturing of stretch garments and Smart Casual clothing

Establishing a D2C brand – One Mile solely focusing on casual and comfort wear

Innovation being core identity of our fabrics division, we are up to date on the latest fashion trends via collaboration with our global design teams

efficient operation running at optimum capacities employing ~4,500 people in Daman and Surat

Garment



Mr. Rahul Bhaduriya **Head – Garment Division**

Commenting on the garment segment, Mr. Rahul Bhaduriya, Head of Garment Division, said, "The apparel industry, overall, has been experiencing subdued demand. Large retailers are actively de-stocking their inventory, a trend that persists. These efforts are proving to be fruitful, and we anticipate a significant improvement in export demand during H2FY24. While domestic demand has been relatively stronger compared to exports, we have noticed a slight moderation in order placement. Considering the prevailing operating environment, we expect FY24's revenue to remain relatively flat when compared to FY23. However, this outlook is underpinned by the anticipated much-improved demand scenario in H2FY24."

Garment Business Outlook

- Expecting a 5-7% drop in revenues for FY24 due to a slowdown in general market conditions because of retailers'
 efforts to actively de-stock their inventories. However, expect H2FY24 to be much better
- Rs. 3 crores invested in modernization for Q1FY24, with an expected Rs. 3 crores capex for FY24 to boost production and efficiency
- Setting up a product development centre in Daman to collaborate with the marketing team and drive business growth from existing and potential customers

Rs. In Crs	Q1FY24	Q4FY23	QoQ	FY23	FY22	FY21
Revenue	62	97	-36%	368	199	102
Sales Volume (Lakh Pcs)	8	11	-25%	44	28	14
Capacity Utilization (%)	47%	58%	-11%	69	50	23

Domestic Clientele





































E-Commerce Clients





International Clientele













































CSR Activities



Creation of garden in Banswara to provide locals with a means of recreation

> Cleaning of lake near the garden to increase the oxygen level of the water body. This has helped in the reduction of mosquitos and has brought back migratory birds






Creation of a walking path of 5 KM along the edge of the lake to promotes physical health and wellbeing of the people of Banswara

> Creation of a learning center for migratory birds thereby developing in educational Interest of Banswara people

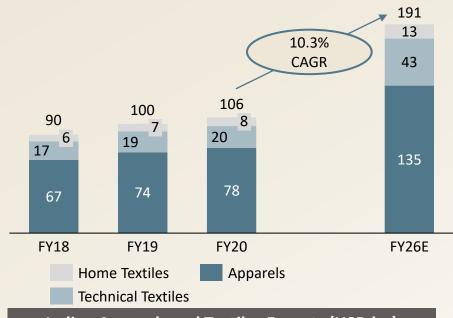




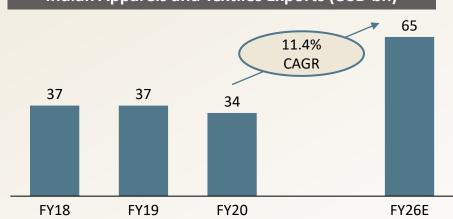
Strategic Focus and **Outlook**

Industry expected to grow at ~11% CAGR over the next 5 years





Indian Apparels and Textiles Exports (USD bn)



- Domestic textile and apparel industry faced a range of challenges post covid induced lockdowns; fall in retail sales, logistical disruptions, manufacturing shutdown and cancellation of orders
- However, post easing of the lockdowns, Industry recovered from these challenges
- The pace of recovery varied across the apparel categories mostly from low demand of occasional wear and formal wear, towards increased demand of casual wear, loungewear and inner wear due to the work from home culture.
- Indian Domestic textiles and Apparel market is expected to grow at
 ~10% CAGR over FY20-26E to USD 190 bn
- Indian textile and apparel **Exports** expected to grow at ~11% CAGR over FY20-26E to USD 65 bn

Source: Wazir Analysis, Industry Reports

China +1 provides huge opportunity for Indian Textiles Industry

Increasing exports

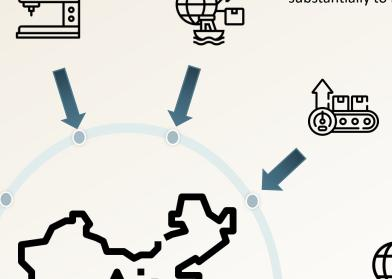
India Textiles exports expected to grow at ~11% CAGR to reach \$ 65 bn by 2026 from pre-covid level of \$ 36 bn in 2019

Growing opportunities

China +1 provides
enormous opportunity to
India Textiles Industry to
regain a leadership position
as a top exporting economy

Redistribution of global trade

Covid-19 has led to redistribution of global trade shares and recalibration of sourcing Partners



Increased Domestic Production

With the improvement in domestic
economy and increase in exports, Domestic
Production is expected to increase
substantially to meet the demand

Increasing Capex and Investments

Capex and Investments to pick-up in the sector; productivity and industry competitiveness to improve

Favourable Industry Dynamics

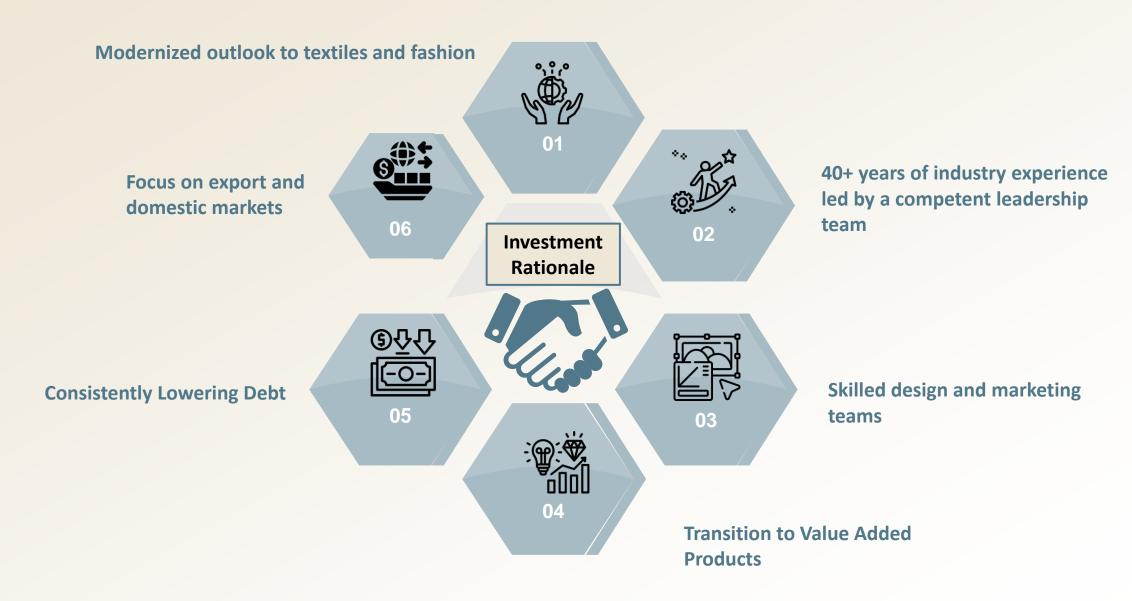
With favorable India

Demographics and Industry

Dynamics, India is capable to
position itself as a Global

Textiles hub

Why Banswara Syntex Ltd?



Vertical Integration - A Game Changer for Banswara



Operational Focus

Improvement in Capacity Utilization

- Demand improvement across textile value chain across domestic and International markets
- Order book visibility is high in fabrics & garments segments
- Target to increase own yarn consumption in fabrics

Cost Optimisation Measures

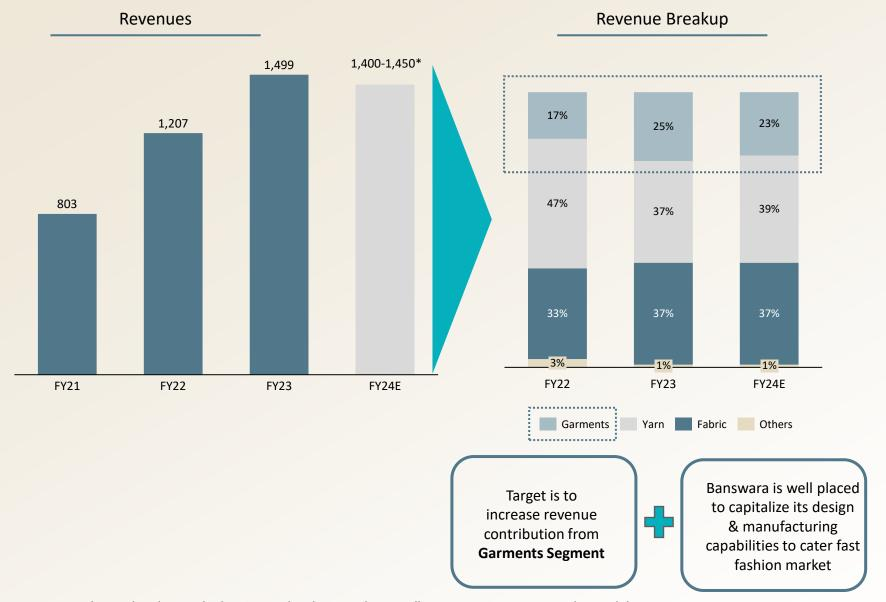
- Switched to grid power as thermal power cost has increased
- Looking to increase usage of solar power and targeting zero thermal power usage
- Improvement in productivity per person led to manpower cost opt capacity would help the company in significant cost savings
- Optimized travel, advertising costs
- Plants' strategic location ensures RM & Freight cost optimization
- Increase in capacity utilization to reduce overall fixed expenses (as % of sales)

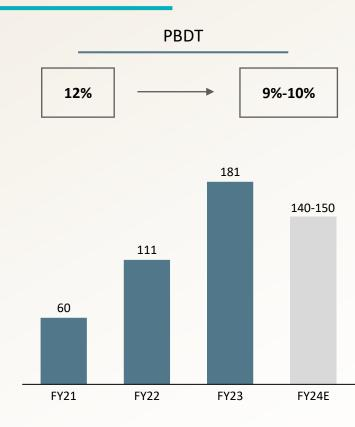
Increase in Value Added Products

- Structural shift in demand towards quality fabrics
- Product mix to move favorably towards value added products; to help improve overall margins



FY24: The Road Ahead





^{*}H1FY24 appears to be weaker than we had anticipated and expect the overall operating environment to be much better in H2FY24. Therefore, we have revised our revenue target to Rs. 1,400-1,450 crores



Financials

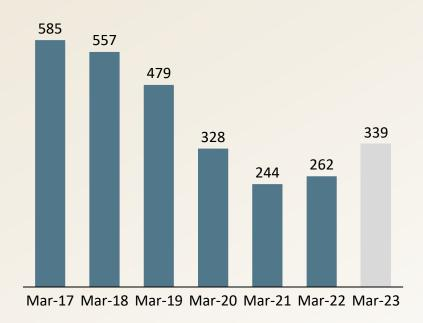
Standalone Profit and Loss Statement

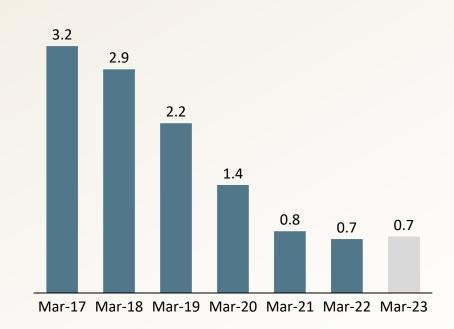
Rs. in Crs	FY23	FY22	FY21	FY20
Revenue from Operations	1,498.8	1,189.8	786.6	1,289.5
Other Income	14.6	17.0	16.2	12.9
Total Income	1,513.4	1,206.7	802.8	1,302.4
Total Expenditure				
Raw materials	628.8	526.9	375.1	601.3
Employee Expense	286.3	220.9	153.1	241.7
Power & Fuel	192.2	159.6	73.7	119.4
Other Expenses	193.4	163.4	108.8	182.9
EBITDA	212.7	136.0	92.1	157.1
EBITDA Margin %	14.1%	11.3%	11.5%	12.1%
Depreciation	40.8	41.9	46.5	51.2
Finance Cost	31.7	24.8	32.6	48.7
Exceptional Item (Gain) / Loss	0.0	2.7	3.3	0.4
PBT	140.2	72.0	16.3	57.6
Tax	28.8	25.3	2.4	4.2
PAT	111.4	46.7	13.9	53.4
PAT Margin %	7.4%	3.9%	1.7%	4.1%
EPS (Rs)	32.6	27.3	8.1	31.2 34

Key Balance Sheet Items

Net Debt* (Rs. Crores)

Debt-Equity Ratio*

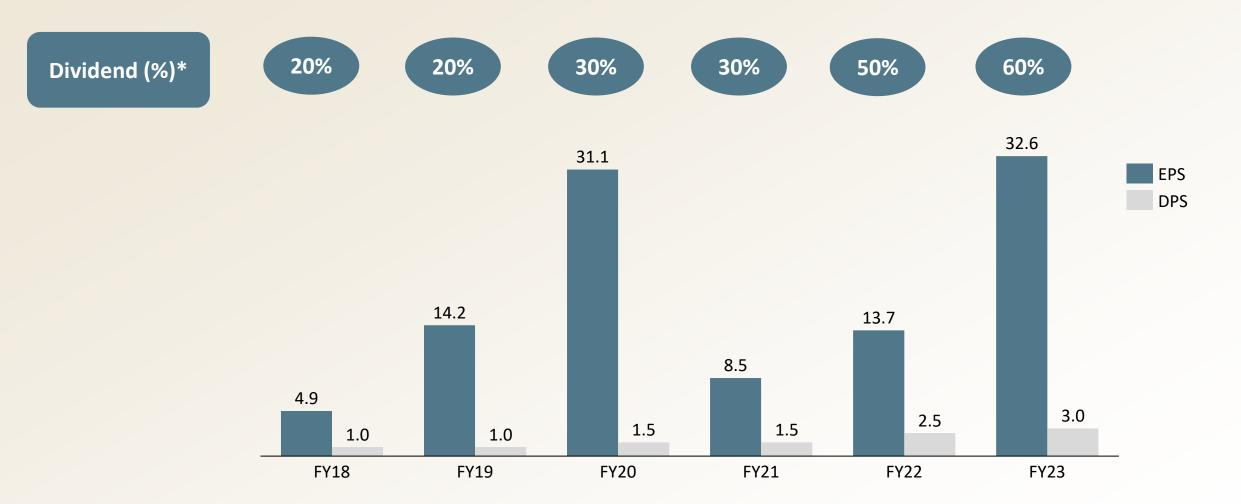




Increase in debt was on account of the following reasons:

- Increase in working capital due to increase in trade receivables in all the business segments
- Additional term loan of Rs 17 Crores used to incur capex at all the plants

Dividend Payout History



The company has Consistently declared dividends Year-on-Year

Company:	Investor Relations Advisors:		
BANSWARA	SGA Strategic Growth Advisors		
Banswara Syntex Limited	Strategic Growth Advisors Pvt. Ltd.		
CIN: L24302RJ1976PLC001684	CIN: U74140MH2010PTC204285		
Ms. Kavita Gandhi	Ms. Brinkle Shah Jariwala/Mr. Rahul Agarwal		
secretarial@banswarasyntex.com	Brinkle.shah@sgapl.net / rahul.agarwal@sgapl.net		
	+91 9619385544/+91 9619385544		
www.banswarasyntex.com	www.sgapl.net		