

Regd. Office: Hazi Rattan Link Road, Post Box No. 71, Bathinda-151001 Ph. : 0164-2240163, 2240443, 2211628 Fax: 0164-5003638 Fax: 0164-5003638 Website: www.bcl.ind.in Email: bcl@mittalgroup.co.in CIN: L24231PB1976PLC003624

ТΟ

14.08.2019

BSE LIMITED . FLOOR 25, FEROZE JEEJEEBHOY TOWERS, DALAL STREET , MUMBAI- 400001 (PHONES: 022- 22721233-34 FAX:22722082, 22722037

BSE Code: 524332

REG: EARNINGS PRESENTATION ON UNAUDITED FINANCIAL RESULTS FOR FIRST QUARTER ENDED 30^{TH} JUNE, 2019

DEAR SIR,

Pursuant to Regulation 30 and other applicable provisions, if any, of SEBI (Listing Obligations and Disclosure Requirements) Regulations, 2015, Please find attached herewith Corporate Presentation (on earnings) on Unaudited Financial Results of the Company for the first Quarter ended 30th June, 2019.

Thanking You, Yours faithfully, For BCL Industries Limited (Formerly known as BCL Industries & Infrastructures Ltd.)

Reweller iter Bathino (GURINDER MAKKAR) **Company Secretary & Compliance Officer**

EARNINGS PRESENTATION 2019-2020 Q1



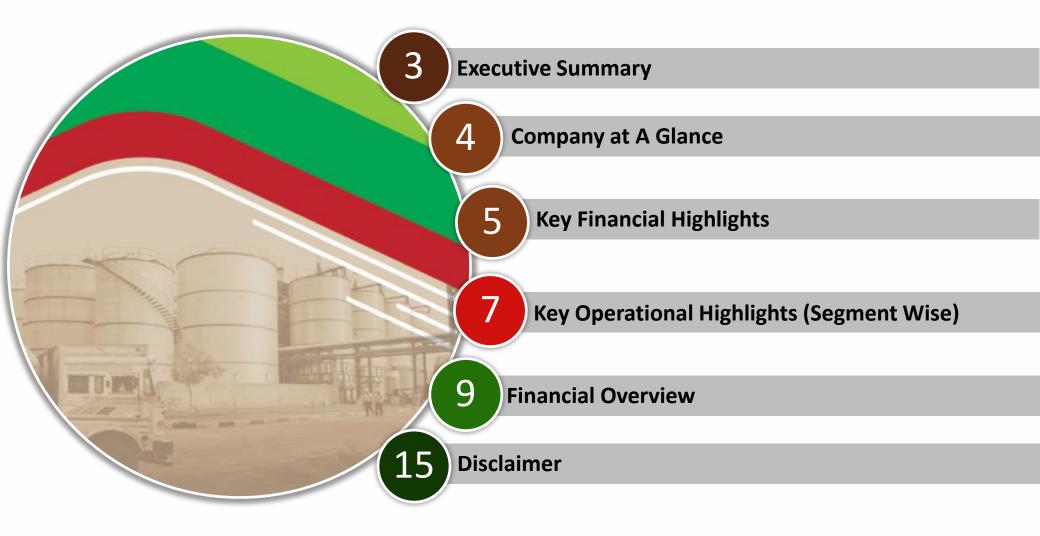
EDIBLEO

ETHANOL

DISTILLERY





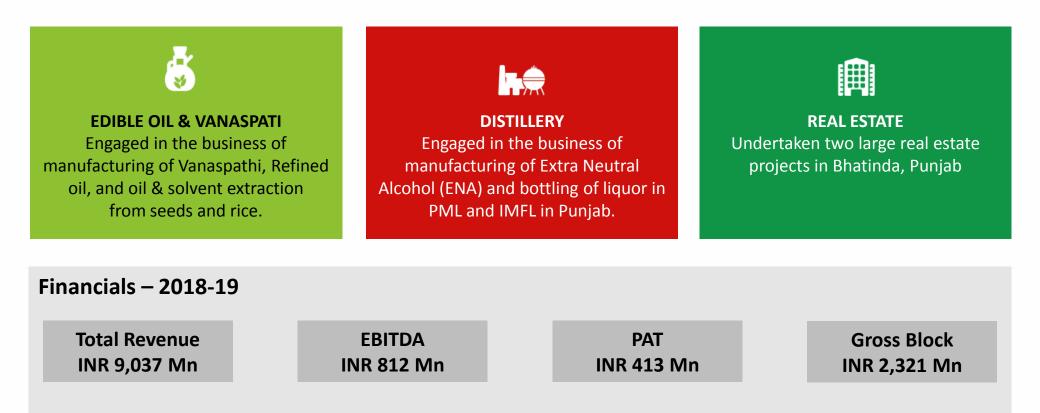






Company Overview

- BCL is a part of the Mittal Group founded in 1976, by Late Shri D. D. Mittal.
- Under the stewardship of Mr. Rajinder Mittal, the company has now grown into an INR 10,000 Mn business empire.
- The company is a diversified conglomerate in manufacturing and development with business interests spread across a variety of industry verticals namely Edible Oil and Vanaspati, Distillery and Real Estate.
- The market Cap of the company as on 30th June, 2019 was INR 1,593.4 Mn.



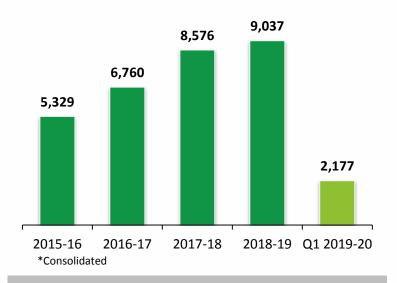




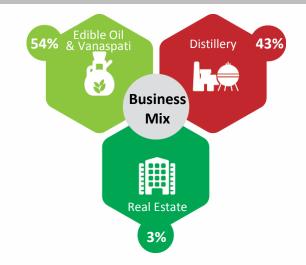
Founded in 1976, BCL Industries Limited (BCL) is a part of the Mittal Group, founded by Shri D. D. Mittal. Now under the stewardship of Mr. Rajinder Mittal, the company has now grown into an INR 10,000 Mn business empire.

- BCL is one of the largest vertically integrated agro-based edible oil player in India with a gross annual turnover of more than INR 9,000 Mn.
- The company has transformed from a small oil mill to one of the most modern and fully integrated rice and edible oil complexes in India with a processing capacity of 1,020 MT per day.
- The company forayed into the business of distillation of alcohol in the year 2006 in partnership with Pioneer Industries Ltd with manufacturing plant in Pathankot, Punjab.
- The company has a balance sheet size of nearly INR 5,600 Mn with a scalable business model which provides revenue visibility of nearly INR 10,000 Mn post the expansion.

Total Revenue* Growth (INR Mn)



Segmental Revenue Break up – 2018-19







KEY FINANCIAL HIGHLIGHTS



Key Financial Highlights



2019-20 Q1 Standalone Financial Performance:

- Total Revenue: INR 2,177 Mn YoY Growth of 6.3%
- EBITDA: INR 160 Mn YoY Decline by 0.6%
- EBITDA Margin: 7.35% YoY Decline by 51 Bps
- Net Profit: INR 66 Mn YoY Growth 13.8%
- **PAT Margin:** 3.03% YoY Growth 20 Bps
- Diluted EPS: INR 3.43 per share

2019-20 Q1 Consolidated Financial Performance:

- **Total Revenue:** INR 2,177 Mn YoY Growth of 6.3%
- **EBITDA:** INR 159 Mn YoY Decline by 1.2%
- EBITDA Margin: 7.30% YoY Decline by 56 Bps
 - Net Profit: INR 65 Mn YoY Growth 14.0%
- PAT Margin: 2.99% YoY Growth 21 Bps
- Diluted EPS: INR 3.39 per share





KEY OPERATIONAL HIGHLIGHTS (SEGMENT WISE)





Distillery:

- With the National Policy on Biofuels-2018 in place, BCL distillery segment had bagged the tender to supply to the tune of about 3.2 Cr liters for the period 1st December 2018 until 30th November 2019. More than half of the quantity has been delivered.
- The company has added suitable machinery for the processing of maize. This has been installed by keeping in mind the state government's push towards Maize over Paddy.
- Due to the shortage of damaged grains in the market the prices of raw materials had gone up. Having foreseen this the company benefitted because of a surplus stock of raw materials.
- The company's performance was further boosted by the increase of prices in ENA. The prices of ENA have gone up by 23% since Q1 2018-19.
- The civil works for its new state of art Distillery 200 KLPD plant at Kharagpur, WB under its subsidiary Svaksha Distillery Limited is in full swing and is hoping to commence production by Q4 2019-20. The turnkey contract of the project has been awarded to Praj Industries Ltd.

Edible Oil:

- This segment has been negatively affected by the economic slowdown but due to better management of affairs the revenue deficit was controlled at 12.6%.
- Due to the increased MSP, more mustard seed was available in the market. This resulted in some capacity utilization of the company's oil mill which was idle during this period.
- The company is erecting an interesterification plant to further modernize our Vanaspati unit to control the trans-fat. This should be functioning by the end of August, 2019.

Real Estate:

- Despite the elections and the slowdown in the economy our real estate revenues continue to increase. The Real Estate segment demonstrated a 7.74% hike when compared to Q1 2018-19
- Company's real estate projects continue to show steady sales and have had good feedback from the market. We expect the sales to increase in the coming quarter due to the festive season.





FINANCIAL OVERVIEW



Quarterly Standalone Income Statement



Particulars (INR Mn)	2019-20 Q1	2018-19 Q1	Ү-о-Ү	2018-19 Q4	Q-o-Q
Total Income*	2,177	2,048	6.3%	2,497	(12.8)%
Total Expenses	2,017	1,887	6.9%	2,325	(13.2)%
EBITDA	160	161	(0.6)%	172	(7.0)%
EBITDA Margins (%)	7.35%	7.86%	(51) Bps	6.89%	46 Bps
Depreciation	33	28	17.9%	28	17.9%
Interest	45	64	(29.7)%	47	(4.3)%
РВТ	82	69	18.8%	97	(15.5)%
Тах	16	11	45.5%	27	(40.7)%
Profit After tax	66	58	13.8%	70	(5.7)%
PAT Margins (%)	3.03%	2.83%	20 Bps	2.80%	23 Bps
Other Comprehensive Income	14	(2)	NA	11	27.3%
Total Comprehensive Income	80	56	42.9%	81	(1.2)%
Diluted EPS(INR)	3.43	3.24	5.9%	4.09	(16.1)%

Quarterly Consolidated Income Statement



Particulars (INR Mn)	2019-20 Q1	2018-19 Q1	Ү-о-Ү	2018-19 Q4	Q-o-Q
Total Income*	2,177	2,048	6.3%	2,497	(12.8)%
Total Expenses	2,018	1,887	6.9%	2,324	(13.2)%
EBITDA	159	161	(1.2)%	173	(8.1)%
EBITDA Margins (%)	7.30%	7.86%	(56) Bps	6.93%	37 Bps
Depreciation	33	28	17.9%	28	17.9%
Interest	45	65	(30.8)%	48	(6.3)%
PBT	81	68	19.1%	97	(16.5)%
Тах	16	11	45.5%	27	(40.7)%
Profit After tax	65	57	14.0%	70	(7.1)%
PAT Margins (%)	2.99%	2.78%	21 Bps	2.80%	19 Bps
Other Comprehensive Income	14	(2)	NA	10	40.0%
Total Comprehensive Income	79	55	43.6%	80	(1.3)%
Diluted EPS(INR)	3.39	3.40	(0.3)%	4.07	(16.7)%

Historical Consolidated Income Statement



Particulars (INR Mn)	2015-16	2016-17**	2017-18**	2018-19**
Total Income*	5,329	6,760	8,576	9,037
Total Expenses	5,023	6,347	8,040	8,225
EBITDA	306	413	536	812
EBITDA Margins (%)	5.74%	6.11%	6.25%	8.99%
Depreciation	78	85	106	108
Interest	140	214	213	186
Exceptional Item	-	(1)	-	-
РВТ	88	113	217	518
Тах	19	15	39	105
Prior Period Items	(4)	-	-	-
Profit After tax	65	98	178	413
PAT Margins (%)	1.22%	1.45%	2.08%	4.57%
Other Comprehensive Income	-	(3)	(3)	9
Total Comprehensive Income	65	95	175	422
Diluted EPS (INR)	4.56	6.90	9.82	23.99



Consolidated Balance Sheet (Ind-AS)

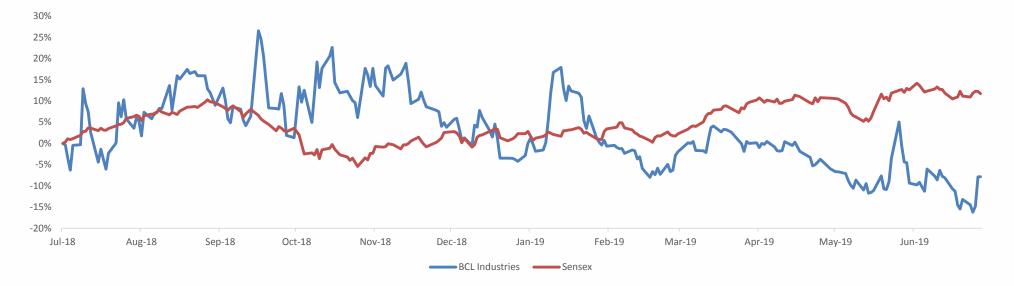


Particulars (INR Mn)	2017-18	2018-19	Particulars (INR Mn)	2017-18	2018-19
ASSETS			EQUITY AND LIABILITIES		
Non-Current Assets			Equity		
Property, Plant & Equipment	1,355	1,377	Share Capital	157	174
Capital Work in progress	50	105	Other Equity	1,161	1,655
Goodwill on Consolidation	2	2	Total Equity	1,318	1,829
Investment Property	7	5	Non Current Liabilities	000	0.05
Financial Assets		-	(i)Borrowings	990	865
Investments	22	32	(ii)Other Financial Liabilities Provisions	31 13	24 14
Long-term Loans and Advances	9	52	PTOVISIONS	12	14
Other non-current assets	15	148	Deferred Tax Liabilities (net)	78	92
Sub Total Non Current Assets	1,460	1,669	Sub Total Non Current Liabilities	1,112	995
Current Assets			Current Liabilities		
Inventories	2,624	2,662	(i)Borrowings	1,286	1,055
Financial Assets			(ii)Trade Payables	1,011	1,521
(i)Investments	307	312	(iii)Other Financial Liabilities	183	45
(ii)Trade Receivables	421	616	Other current Liabilities	11	80
(iii)Cash and Cash Equivalents	53	136	Provisions	39	78
(iv)Others	-	16			
Other Current Assets	95	139	Sub Total Current Liabilities	2,530	2,779
Assets classified as held for sale	-	53	Sub Total Liabilities	3,642	3,774
Sub Total Current Assets	3,500	3,934		3,042	5,774
TOTAL ASSETS	4,960	5,603	TOTAL EQUITY AND LIABILITIES	4,960	5,603



Capital Market Data





Price Data (30 th June, 2019)		Current Shareholding Pattern		
Face Value (INR)	10.0			
Market Price (INR)	91.4			
52 Week H/L (INR)	136.0/78.4	AlF 2.58% Promoter 63.81%		
Market Cap (INR Mn)	1,593.4			
Equity Shares Outstanding (Mn)	19.2	Public 33.61%		
1 Year Avg. trading volume ('000)	20.1			





No representation or warranty, express or implied, is made as to, and no reliance should be placed on, the fairness, accuracy, completeness or correctness of the information or opinions contained in this presentation. Such information and opinions are in all events not current after the date of this presentation. Certain statements made in this presentation may not be based on historical information or facts and may be "forward looking statements" based on the currently held beliefs and assumptions of the management of BCL Industries Limited, which are expressed in good faith and in their opinion reasonable, including those relating to the Company's general business plans and strategy, its future financial condition and growth prospects and future developments in its industry and its competitive and regulatory environment.

Forward-looking statements involve known and unknown risks, uncertainties and other factors, which may cause the actual results, financial condition, performance or achievements of the Company or industry results to differ materially from the results, financial condition, performance or achievements expressed or implied by such forward-looking statements, including future changes or developments in the Company's business, its competitive environment and political, economic, legal and social conditions. Further, past performance is not necessarily indicative of future results. Given these risks, uncertainties and other factors, viewers of this presentation are cautioned not to place undue reliance on these forward-looking statements. The Company disclaims any obligation to update these forward-looking statements to reflect future events or developments.

This presentation is for general information purposes only, without regard to any specific objectives, financial situations or informational needs of any particular person. This presentation does not constitute an offer or invitation to purchase or subscribe for any securities in any jurisdiction, including the United States. No part of it should form the basis of or be relied upon in connection with any investment decision or any contract or commitment to purchase or subscribe for any securities. None of our securities may be offered or sold in the United States, without registration under the U.S. Securities Act of 1933, as amended, or pursuant to an exemption from registration there from.

This presentation is confidential and may not be copied or disseminated, in whole or in part, and in any manner.

Valorem Advisors Disclaimer:

Valorem Advisors is an Independent Investor Relations Management Service company. This Presentation has been prepared by Valorem Advisors based on information and data which the Company considers reliable, but Valorem Advisors and the Company makes no representation or warranty, express or implied, whatsoever, and no reliance shall be placed on, the truth, accuracy, completeness, fairness and reasonableness of the contents of this Presentation. This Presentation may not be all inclusive and may not contain all of the information that you may consider material. Any liability in respect of the contents of, or any omission from, this Presentation is expressly excluded. Valorem Advisors also hereby certifies that the directors or employees of Valorem Advisors do not own any stock in personal or company capacity of the Company under review.

For further information please contact our Investor Relations Representatives:



Valorem Advisors Mr. Anuj Sonpal, CEO Tel: +91-22-49039500 Email: bcl@valoremadvisors.com



THANK YOU