Pokarna Limited

January, 31, 2019

Department of Corporate Services,	Listing Department,
Bombay Stock Exchange Limited,	National Stock Exchange of India Ltd,
Phiroze Jeebhoy Towers,	Exchange Plaza,
Dalal Street,	Bandra Kurla Complex, Bandra (East),
Mumbai – 400001.	Mumbai – 400051.

Dear Sir,

Ref: Scrip no / Symbol. 532486 / POKARNA

Sub: Results presentation.

Please find the enclosed Q3 FY19 Results Presentation.

This is for your record and dissemination.

Regards:

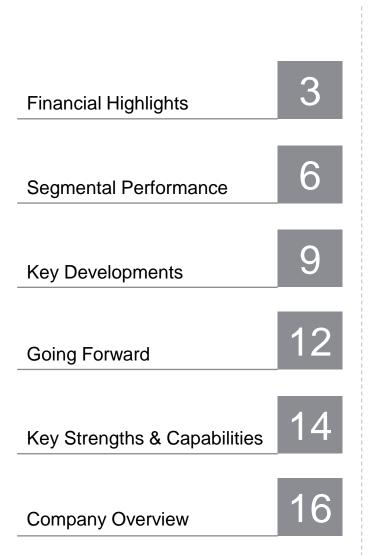
For Pokarna Limited

Mahesh Inani Company Secretary





Table of Content



Safe Harbor

No representation or warranty, express or implied, is made as to, and no reliance should be placed on, the fairness, accuracy, completeness or correctness of the information or opinions contained in this presentation. Such information and opinions are in all events not current after the date of this presentation. Certain statements made in this presentation may not be based on historical information or facts and may be "forward looking statements" based on the currently held beliefs and assumptions of the management of the Company, which are expressed in good faith and in their opinion reasonable, including those relating to the Company's general business plans and strategy, its future financial condition and growth prospects and future developments in its industry and its competitive and regulatory environment.

Forward-looking statements involve known and unknown risks, uncertainties and other factors, which may cause the actual results, financial condition, performance or achievements of the Company or industry results to differ materially from the results, financial condition, performance or achievements expressed or implied by such forward-looking statements, including future changes or developments in the Company's business, its competitive environment and political, economic, legal and social conditions. Further, past performance is not necessarily indicative of future results. Given these risks, uncertainties and other factors, viewers of this presentation are cautioned not to place undue reliance on these forward-looking statements. The Company disclaims any obligation to update these forward-looking statements to reflect future events or developments.

This presentation is for general information purposes only, without regard to any specific objectives, financial situations or informational needs of any particular person. This presentation does not constitute an offer or invitation to purchase or subscribe for any securities of the Company by any person in any jurisdiction, including India and the United States. No part of it should form the basis of or be relied upon in connection with any investment decision or any contract or commitment to purchase or subscribe for any securities. The Company may alter, modify or otherwise change in any manner the content of this presentation, without obligation to notify any person of such change or changes. This presentation may not be copied or disseminated in any manner.



India's No. 1 granite company

Financial Highlights

Business and Financial Highlights – Consolidated

Granite business – Steady performance in a challenging macro environment Quartz business – Strong demand & better product mix contributed to the growth in the quarter

Granite business – Margin improvement on the back of cost rationalization measures and favorable currency tailwinds Quartz business – Better product mix helped, new design offerings in maintaining steady margins

Working towards cost rationalization and productivity improvement

Work on new Quartz plant progressing smoothly; expect completion by Q1 CY 2020

Particulars	9M FY19	9M FY18	%
Revenues	312	240	29.82
EBITDA	103	78	32.06
Margins (%)	32.89	32.33	+56 bps
Depreciation	16	15	5.06
Interest	20	20	-
PAT**	57	33	72.23
Margins (%)	18.16	13.69	+447 bps

*Excluding Discontinued operations of Apparel division. ** PAT from Continued Operation



India's No. 1 granite company

Segmental Performance

Segmental Performance

Crore	Revenue	9MFY19	9MFY18	Shift %
	Granite	103	109	(5.49)
	Quartz Surfaces	209	131	59.28
-		203	131	JJ.20



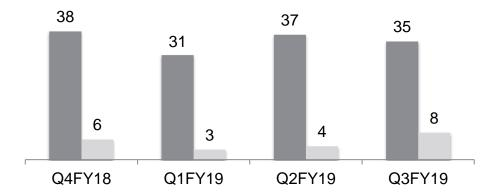
EBITDA	9MFY19	9MFY18	Shift %
Granite	22	30	(25.83)
Quartz Surfaces	80	48	68.97



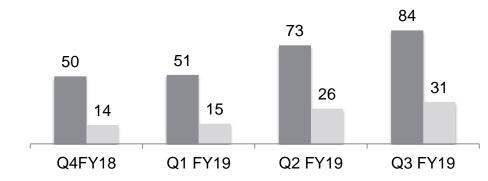
Capital Employed	9MFY19	9MFY18	Shift %
Granite	86	109	(21.20)
Quartz Surfaces	283	240	18.00

Rs. Crore

Segmental Performance



Business environment remains steady – gradually increasing focus on cut to size offerings



Strong demand, better product mix resulted in delivering sequential revenue growth of 15% despite higher base. Q3 FY19 EBITDA margins stood at 40%. Expect business momentum to continue going ahead

Granite



India's No. 1 granite company

Key Developments

New greenfield Engineered Stone Facility – progressing on track

- Completes regulatory approval for purchase of 39 acres of land
- Land is strategically situated at ~ 25 kms from the Rajiv Gandhi International airport; also at close proximity to inland container depot, Thimmapur, Hyderabad and well connected by roads/rail to key domestic ports.
- The facility will cater to international as well as domestic markets both of which are witnessing encouraging demand trends
- Similar to existing unit, this plant will be set up using Breton stone technology.
- Total investment towards new facility estimated at ~Rs. 330 crore
 - $\,\circ\,$ Funding mix: Debt of Rs. 250 cr; Internal accruals of Rs. 80 cr
- Expect completion by Q1 CY2020

Build strong & innovative product pipeline

Improve operational efficiencies

Focus on branding

Widen reach and presence



India's No. 1 granite company

Going Forward

Going Forward

Quartz

> New equipment and process improvement initiation to produce innovative and better margin products

Granite

- Focusing on improving the operational efficiencies at quarries
- > Aiming towards improving capacity utilization and increasing share of cut to size products
- Sustained challenge from Brazilian and Indian players on price front Fine tuning strategy and product mix to achieve revenue and profitability goals



India's No. 1 granite company

Key Strengths & Capabilities

Quartz

- > World class manufacturing, Research & Product development facility
- Comprehensively serving through private label products and Quantra brand
- Laser-focused on operational excellence
- Presence in high growth quartz surfaces segment

Granite

- > Vertically integrated with captive quarries and state of the art mining and processing infrastructure
- Broad, diverse presence by geography, for last 25 years
- > Experienced management team.



India's No. 1 granite company

Company Overview

Granite

- Backward Integrated Sourcing majority of raw material from captive quarries.
- Captive quarries rich in resources Home to some of the most sought after colors.

Black Galaxy	Steel Grey	Tan Brown
Silver Waves	Arizona brown	Dragon Red
Hail Storm	Flash Blue	Vizag Blue
Golden Dream	Pokarna green	Tan Brown Classic
Coffee brown	Black Coffee	Cream Cashmere
Sapphire Brown		

- Diverse / Rich offerings Company's color palette includes over 75 varieties of granite sourced from India, Ukraine, Madagascar and Norway.
- Deep entrenched relationship with dealers across key regions of operations.

State-of-the-art Manufacturing Facilities

Fully automated production line – Cutting edge technology armed with fully computer-controlled high speed polishing lines transforms granite from its crude form to final product unmatched in quality.



Factories

Unit – I

Survey No.123, Tooprantpet (Village), Choutuppal (Mandal), Yadadri Bhuvanagiri (District), Telangana.

Unit - II

Survey No. 563, 568 & 574, Aliabad Village, Shameerpet, (Mandal), R.R. District, Telangana.

Quartz Surfaces



Natural quartz surfaces from Pokarna

- Pokarna Engineered Stone Limited (PESL) wholly owned subsidiary of Pokarna Ltd., is India's largest manufacturer and exporter of engineered stone surfaces.
- Global Demand Products exported across various geographies.
- Diverse Product offering Color Palette of 64+ with multiple shades and textures of around 350 colors catering to best of every market across all spectrums.
- Availability of abundant Raw material: The States of Telangana and Andhra Pradesh are found to be home to some of the best quality quartz.
- In addition to private label manufacturing, distributed and supplied across the globe under the brand name "Quantra® Natural Quartz Surfaces from Pokarna".

State-of-the-art Manufacturing Facilities

- > Fully automated production line.
- Best in business technology Bretonstone® System of Breton S.p.A, Italy. Pokarna is the only Company to use this technology in India.

Advantages of Bretonstone® Technology

- Final product guarantees an optimum "indoor life quality".
- "Eco-friendly" manufacturing process.
- Ultra-compact finished product, homogenous and free from micro porosities.
- Finished product can assume the aesthetic appearance of the most precious natural marbles/Granites.
- Scratch resistant finished product.

Factory:

Plot. No: 45, APSEZ, Achutapuram, Rambilli Mandal, Vishakapatnam District, Andhra Pradesh.

Investor Contacts

For more information about us, please visit www.pokarna.com or contact:

M.Viswanatha Reddy

Pokarna Limited 105, 1st Floor, Surya Towers, S. P. Road,

Secunderabad, Telangana – 500003 Tel: +91 40 2784 4101 / 2784 2182

Fax: +91 40 2784 2121

E-mail: companysecretary@pokarna.com

Gavin Desa / Suraj Digawalekar **CDR India** Tel: +91 22 6645 1237 / 1219 Fax: +91 22 6645 1213 E-mail: gavin@cdr-india.com suraj@cdr-india.com





BSE : 532486 NSE: POKARNA CIN: L14102TG1991PLC013299