

Goldiam International Ltd

MANUFACTURERS & EXPORTERS OF DIAMONDS & JEWELLERY CIN:L36912MH1986PLC041203

May 20, 2023

To.

BSE Limited

PhirozeJeejeebhoy Towers, Dalal Street, Mumbai- 400 001.

Scrip Code: 526729

To.

National Stock Exchange of India Limited

Exchange Plaza, Bandra Kurla Complex,

Mumbai- 400 051.

Scrip Code: GOLDIAM EQ

Dear Sir/Madam,

Sub: Investor Presentation

Pursuant to Regulation 30 of SEBI (Listing Obligations and Disclosure Requirements) Regulations, 2015, we are enclosing herewith a copy of Investor Presentation on financial results of the Company for quarter and year ended March 31, 2023.

Kindly take the above on record and oblige.

Thanking you,

Yours faithfully,

For Goldiam International Limited

Pankaj Parkhiya **Company Secretary & Compliance Officer**



INVESTOR PRESENTATION
May 2023





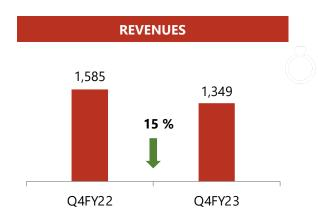


Q4 & FY23 Update

Q4 & FY23: Key Highlights (Consolidated)



In ₹ Mn

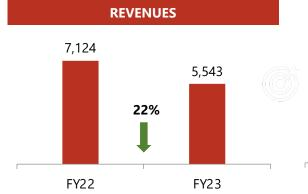


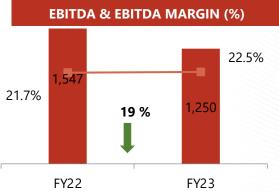


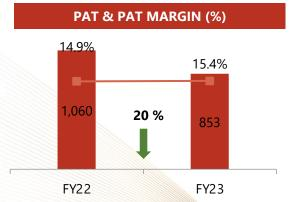
Q4FY23 YoY ANALYSIS



FY23 YoY ANALYSIS







FY23: Key Performance Highlights (Consolidated)



FINANCIAL UPDATES (CONSOLIDATED)

- **Revenues**: During FY23, the consolidated revenue decreased by 22% to ₹ 5,543 million due to US economy witnessing record high inflation, coupled with higher interest rates leading to multifold increases in mortgage payments & a squeeze on discretionary spending among mid-income segments in the US. Lab grown Diamond & Jewellery sales has been consolidating to 23% in FY23.
- **EBITDA**: Consolidated EBITDA for FY23 fell by 19% YoY owing to destocking by large US retailers and Goldiam partnering with key retailers in inventory realignment exercise by running strategic discount programs. However, EBITDA margins remained healthy at 22.5% due to a good mix of lab grown diamond business and online business.
- PAT and Cash Profit (PAT + Depreciation): PAT for FY23 stood at ₹ 853 vis-à-vis ₹ 1060 million in FY22. The Cash profit for FY23 stood at ₹ 926 million vis-à-vis ₹ 1113 million in FY22.
- Order Book Status: Goldiam has an order book size of ₹ 1,000 mn. This order book is expected to be executed in next four-six months. E-commerce sales, given their nature of being booked online (on a spot basis), are not part of the order book.
- Cash & Cash Equivalents (including Investments): The Company's Cash & Cash Equivalents (including investments) stood at ₹ 2,568 mn as on March 23.
- **Dividend & Share buyback:** The Company has already distributed dividends to the tune of ₹217.95 mn during FY23 and has now proposed a buyback of ₹326.92 mn., up to 2% of the equity of the company to be bought back.

Consolidated Profit & Loss Statement



Particulars (In ₹ Mn)	Q4FY23	Q4FY22	YoY %	FY23	FY22	YoY %
Revenue from Operations	1,349.0	1,585.2	-14.9%	5,542.9	7,123.9	-22.2%
COGS	878.2	1,085.3	-19.1%	3,528.5	4,865.1	-27.5%
Gross Profit	470.8	499.9	-5.8%	2,014.5	2,258.8	-10.8%
Gross Margin %	34.9%	31.5%	336 bps	36.8%	31.8%	500 bps
Employee Expenses	51.0	53.6	-5.0%	243.4	269.4	-9.6%
Other Expenses	194.3	108.9	78.3%	521.5	442.5	17.8%
EBITDA	225.5	337.3	-33.1%	1,249.6	1,546.9	-19.2%
EBITDA Margin %	16.7%	21.3%	(456 bps)	24.4%	21.8%	260 bps
Depreciation	20.2	14.0	45.0%	73.9	53.9	37.1%
Financial Cost	-0.7	-3.8	-81.8%	1.0	6.8	-85.2%
Profit Before Tax (PBT) before exceptional items	206.0	327.1	-37.0%	1174.7	1486.3	-21.0%
Exceptional Items	-	-	-	-	-	
Profit Before Tax (PBT)	206.0	327.1	-37.0%	1174.7	1486.3	-21.0%
Tax	43.8	98.9	-55.7%	322.8	426.7	-24.3%
Profit After Tax (PAT)	162.2	228.2	-28.9%	851.9	1059.6	-19.6%
PAT Margin %	12.0%	14.4%	(238 bps)	15.4%	14.9%	49 bps
Earning Per Share (EPS) in ₹	1.5	2.1	-28.0%	7.8	9.6	-18.6%
Other Comprehensive Income (OCI)						
Items That Will Not Be Reclassified to Profit or Loss	18.7	75.1	-64.8%	50.8	159.7	-68.2%
Income Tax Relating To Items That Will Not Be Reclassified To Profit Of Loss	0.2	0.5	-65.9%	1.0	1.4	-28.2%

Consolidated Balance Sheet



				GOLDIAM INTERNATIO	NATE ETHINIED
Liabilities (In ₹ Mn)	FY23	FY22	Asset (In ₹ Mn)	FY23	FY22
Equity			Assets		
Equity Share Capital	217.9	218.0	Non-Current Assets		
Other Equity	5,638.6	4,981.0	Property, Plant & Equipment	397.6	378.3
Non Controlling Equity	64.6	60.8	Capital Work in progress	- 27.4	0.1
3 1 7			Right to Use Lease Hold Property	27.4	12.4
Total Equity	5,921.1	5,259.8	Investment Properties	19.4	19.4
Non-Current Liabilities			Other intangible Assets	8.5	10.7
Deffered Tax Liabilities	45.2	40.7	Financial Assets		
Lease Liability	22.0	9.9	Investments	189.2	219.6
Total Non-Current Liabilities	67.2	50.6	Loans	15.2	24.2
			Other Financial Assets	5.8	5.4
Comment High Wales			Deferred tax assets	24.6	3.2
Current Liabilities			Total Non Current Assets	687.6	673.1
Financial Liability			Current Assets		
Borrowings	-	26.5	Inventories	2,483.1	1,768.8
Trade Payables	903.6	677.9	Investments	1,319.0	1,181.3
Lease Liability	108.8	210.9	Trade Receivables	1,473.2	1,787.3
Other Financial Liabilities			Cash & cash equivalents	1,054.3	859.2
Provisions	6.6	6.5	Bank balance other than cash	5.7	6.6
Current Tax Liabilities	41.1	92.4	Loans	7.2	37.8
Total Current Liabilities	1,060.0	1,014.3	Other current assets	18.2	10.5
	•		Total Current Assets	6,360.8	5,651.6
Total Liabilities	7,048.4	6,324.7	Total Assets	7,048.4	6,324.7





Company Snapshot

Goldiam International: Leading Exporter of Diamond Jewellery



OVERVIEW

- Established in 1986, today we are supplier to leading global retailers, departmental stores and wholesalers with a diversified product portfolio of
 - Natural diamond jewellery
 - Lab grown diamonds (LGD) and jewellery
- Our value added diamond jewellery business focuses on being a proxy to US consumer and retail demand.
- Manufacturing facilities:
 - Goldiam International Ltd, SEEPZ Zone
 - Goldiam Jewellery Ltd, SEEPZ Zone
 - Eco-Friendly Diamonds LLP, SEEPZ Zone

VISION

To become the foremost vendor-partner to the US diamond-jewellery retail industry, by providing significant value across our product and services.

MISSION

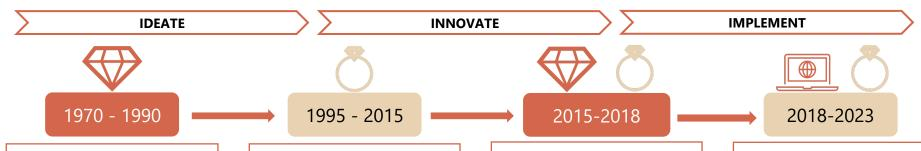
- · To enhance stakeholder value
- Emphasis on 3I's: Ideate, Innovate and Implement
- To strengthen our product portfolio backed by technology integrated supply chain
- Building Trust, Transparency and providing best in class service to our customers



Our uniquely integrated business is spread from natural to lab grown diamond jewellery, marking our presence as the OEM of choice, for the largest diamond jewellery retailers across the US. Our unique strengths translate to a value chain offering competitive advantages.

Our Journey - A Constant Architect of Value Addition





- Goldiam International started exports of cut and polished diamonds in 1986.
- First Diamond cutting and jewellery manufacturing company in SEEPZ, Mumbai.
- Moving from commodity business of diamond manufacturing (cutting) to value added Diamond Jewellery Production & Wholesale.
- We leveraged our expertise and started operations in the US (New York) as Goldiam USA Inc. to directly sell to global retailers.
- Amongst the first jewellery exporting companies to grow, manufacture and distribute LG Diamonds & Jewellery.
- Strategic Acquisition of Eco-Friendly Diamonds LLP (EDL) (88%) gives us access to supply of key raw materials for manufacturing and growing LGD
- Implementation of omnichannel strategy, which includes ecommerce drop shipments and B2B website (Jewel Fleet) to provide value-added, omni-channel sales funnel to our customers
- Further consolidation of stake in Eco-Friendly Diamonds LLP (EDL) to 88%

Export of Cut & Polished Diamonds

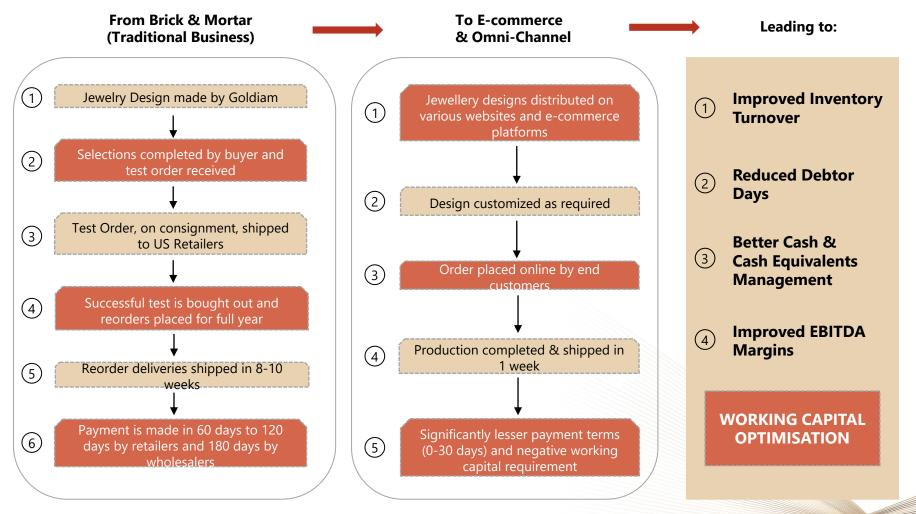
Export of Diamond Jewellery

Export of Natural & LGD Jewellery

Digitising towards E-commerce

Evolving Modus Operandi leading to Integrated Working Capital Optimisation





Goldiam's Edge: Building Momentum with Strength





Building Financial Resilience

Financial Strength

- Debt-Free Operations
- Cash and Cash Equivalents (including investments) over ₹ 2,568 Mn (FY23)
- Ability to **secure Raw Material at Competitive prices** due to upfront purchase

Operational Strengths

- 2
- **Complete Supply Chain of LGD Jewellery**

- Complete backward integration of manufacturing and exporting of LGD jewellery
- Acquisition of EDL enabled us to procure Raw Material at the right prices
- New, niche LGD Growing business at 45-50% EBITDA Margins
- Use of larger carat lab grown diamonds from our own growing unit of EDL

3

Managing Extensive Infrastructure

- Sophisticated and **separate infrastructure setup** with dedicated earmarked areas for LGD, natural and dot com jewellery production
- Maximization of our efficiency levels
- Low cost and efficient jewellery manufacturing across distribution outlets



Niche & Focused Distribution

- Orders **focused on a narrow range of diamond quality** with sizeable presence in this segment across retailers
- Returns are quickly recycled to minimize inventory risk
- Enables us to **cycle inventory faster** than competition.

Focused Design Capabilities Omnichannel Customer Service

Creating Best-in-Class OEM Reputation

Higher Market Share





Investment Rationale

Play on Value Addition and Strong Financials



1. Expanding our Product Portfolio

- With the acquisition of Eco-Friendly
 Diamonds LLP (EDL), we are positioned to
 participate in lab-grown diamonds' growing
 demand.
- Further envisaging doubling capacity by FY24

2. Best-in-Class OEM for US Jewellery Retailers

- With our extensive approach towards our retailers, we provide omnichannel services (dot-com production, fulfilment, dropshipping, etc.) to be the best-in-class OEM.
- This has enabled us to capture higher returns compared to industry standards due to our ROE - driven business model.

3. Digital Strategy to Widen Customer Base

- With our B2B E-commerce website, we will cater to market segment within the US Retail Jewellery industry.
- Our digital strategies will enable us to capture broader audiences and significantly better payment terms, leading to negative working capital requirement in this business.



4. Distribution Policy

- We are committed to maintain a minimum payout ratio of 50% of the annual Standalone Profits after Tax (PAT) to be either used for Dividend and/or Buy-back of shares.
- This ensures sustainable and consistent returns to stakeholders.

5. Strong Balance Sheet

- We place confidence in a highly prudent approach of adding strength to the balance sheet and remaining net debt-free.
- As of FY23, our consolidated cash & cash equivalents (including investments) stands at ₹2,568 mn.
- This provides us with the necessary ammunition for an inorganic growth opportunity as well as reward stakeholders with consistent dividends.

Expanding our Product Portfolio:

The Future of Diamond Industry through LGD



What are Lab Grown Diamonds?

- Diamonds are made up almost entirely of pure carbon. LGDs man made diamonds that mirror natural diamonds.
- Because of carbon atoms structures, LGD display the same chemical and optical characteristics of a natural diamond crystal.
- They replicate the exact natural process that forms earth grown diamonds but cost up to 40% less.

Market Size

- LGDs market share is forecast to amount to 10% of the diamond market worldwide by 2030 from current 3%.
- **US\$ 29.2 billion** Market value of LGDs by 2025. (*source: Statista*)



Natural Diamond Vs. Lab Grown Diamond (LGD)

Formed under the earth's crust over billions of years	Grown in sophisticated machinery in 6-8 weeks
Constructed of carbon atoms structures	Constructed of carbon atoms structures
Certified by largest global labs	Certified by largest global labs
Affordability One can buy multiple !	ab grown diamonds at the cost of

Affordability – One can buy multiple lab grown diamonds at the cost of one natural diamond

Expanding our Product Portfolio:

Scaling our Business through Lab Grown Diamonds



Growth Opportunity of LGDs



Accretive Acquisition



Goldiam's Edge

- Market share of 3.1% of overall US jewellery sales.
- At least 50% lower in price compared to same quality natural diamond.
- Increasing addressable market in gems & jewellery sector.
- Same chemical and optical characteristics of a natural diamond crystal.
- Environmental and sustainable factors are positive for LGDs.

- Acquired a 88% stake in EDL, to integrate our supply chain.
- EDL is engaged in manufacturing & growing of large LGD via the Chemical Vapor Deposition (CVD) method.
- Access to licensed US patents that allows us to grow and distribute CVD diamonds.



 Increase our walletshare and create value for stakeholders.

- Introduced our first line of lab-grown diamond jewellery.
- Only large jewellery exporting house with complete backward integration across the supply chain of LGD growing, cutting, jewellery manufacturing & distribution.
- Ready product base of LGD jewelry to offer for our customers, making Goldiam OEM of choice.
- Potential to create new business vertical that enjoys a higher margin than traditional business.
- At the forefront of accepting and adopting new technology.
- EBITDA Margin: Forecasts ~45-50% for Growing LGDs and ~30% for LGD Jewellery



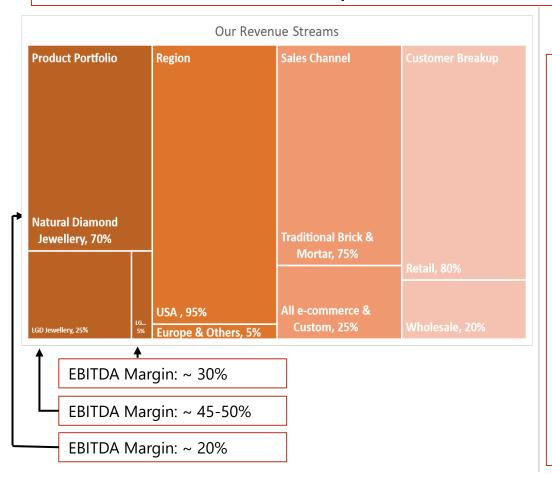


Best-in-Class OEM for US Jewellery Retailers:

Strengthening our Revenue Streams along with better RoE's



By keeping our philosophy of 3I's (Ideate, Innovate and Implement) in mind, we are moving towards better margins, cost optimisation and omnichannel business models.



Evolving our business towards higher EBITDA margins, better cash flow and improved ROEs

Natural Diamond Jewellery Business

Export of natural diamond jewellery; focus on retail & wholesale clients; upto ~20% EBITDA margin

LGD Growing Business

Ventured into hi-tech industry of growing & distribution of LG Diamonds via CVD method through EDL; upto ~45-50% EBITDA margin

LGD Jewellery Business

Ventured into manufacturing & distribution of LGD jewellery; focus on creating affordable luxury jewellery segment; upto ~30% EBITDA margin

Omni-channel Focus for new growth

Launched our B2B e-commerce website; strong focus on gaining market share through our existing customer's e-commerce portals

Digital Strategy to Widen Customer Base:

Shifting towards Digital Transformation to Optimize Business



Market Size & Growth Drivers

- Compared to other consumer products where the market share of 'online' is much higher, online diamond jewellery sales account for just 5-10% of retail sales in this category, in the US.
- E-commerce is accelerating, and major diamond jewellery retailers in the US increased their online sales to 13%.

E-Commerce presents opportunities to optimize Inventory, increase sales, and refocus towards **ROE - driven business models**



Opportunities for inventory management optimization

Process Optimization:

With our e-commerce presence we are optimizing our production process which in turn leads to better inventory management.

Faster Cash Turns & Stronger ROE:

Online orders are processed and shipped faster compared to traditional brick & mortar orders, enabling to improve cash & cash equivalent. This leads to negative working capital requirement due to favorable payment terms and in turn enables higher returns.



Opportunities for sales growth

Wider geographic reach:

Our e-commerce reach enables us to cater customers in regions with limited physical footprints. Our share of online diamond jewellery sales is at ~25% compared to 5-10% in the industry.

Convenience:

E-commerce appeals to Millennials and Generation Z

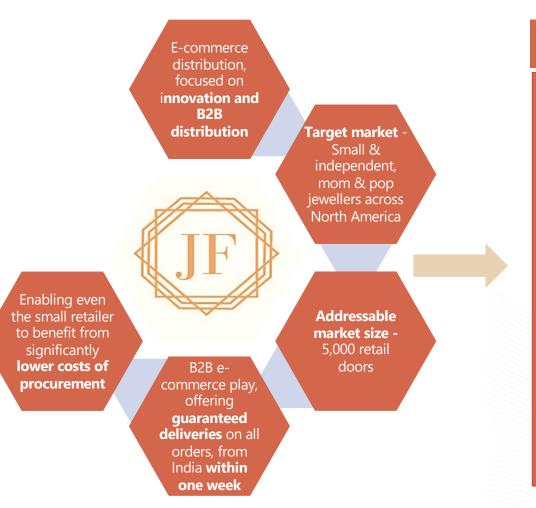
Tailored marketing:

Efficient use of design bank across various customers

Digital Strategy to Widen Customer Base:

Jewel Fleet – An online B2B platform





For Goldiam International - An Opportunity to Capitalise

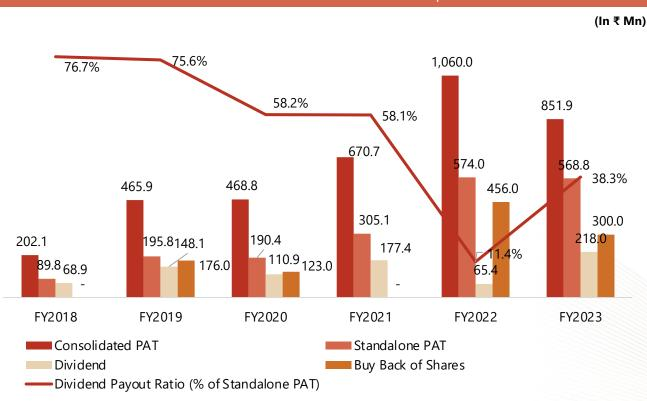
- Quick Cash Conversion Cycle leads to negative working capital cycle and superior ROE profile for this channel of business
- Sustainable new business, in new market (independent jewellers) in the North America with clear scalability opportunities
- Cross-selling opportunities across all product portfolio natural diamond jewellery, labgrown diamond jewellery and loose lab-grown diamonds;
- Al based data on top performing styles allows better inventory forecast than competition.

Distribution Policy:Creating Consistent Value for Stakeholders



Our Dividend Distribution Policy ensures sustainable and consistent returns to stakeholders.

Our Prudent Capital Allocation



- Committed to wealth-creation for all our stakeholders.
- Objective of Divided
 Distribution Policy: To ensure
 an equitable balance between
 the quantum of dividend
 paid-out and the profits
 preserved for future growth.
- We aim to maintain a minimum payout ratio of 50% of the annual Standalone PAT to be either used for Dividend and/or Buy-back of shares, subject to the considerations of the parameters stated in this Policy.
- Over the last five years, we have delivered an average dividend pay-out of 50%+ of Standalone PAT

Notes: Dividend Paid excludes Corporate Tax on Dividend

Strong Balance Sheet:

A Balance of Efficiency, Effectiveness and Controls



DISTRIBUTION POLICY

- Committed to wealth-creation for all its stakeholders.
- Over the last five years, the Company has delivered an average dividend pay-out of 50+% of Standalone PAT.

ROBUST RETURN RATIOS

- Improving and growing profitability.
- Cash Adjusted ROCE* 10.6% in FY18 to 36.9% in FY23
- ROE* 5.7% in FY18 to 15.2
 % in FY23



DEBT FREE COMPANY

- With our prudent and conservative approach towards financial engineering, we have remained debt-free despite challenging market.
- As on March FY23, our consolidated cash & cash equivalents along with investments are ₹2,568 mn.

CONSISTENT GROWTH

 Consistent profit growth FY17-FY23.

^{*} ROE: PAT/Avg. Equity, ROCE: EBIT/Avg. Capital Employed [(Capital Employed = Equity + Total Debt – Cash & Cash Equivalents)-Investments]





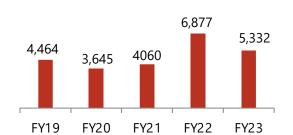
Financial Snapshot

Consolidated Financial Snapshot

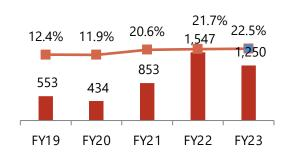


In ₹ Mn

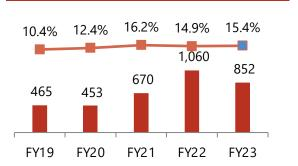




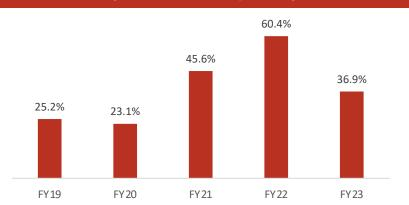
EBITDA & EBITDA Margin



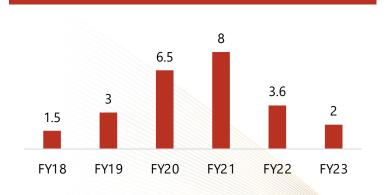
PAT & PAT Margin



Cash Adjusted Return on Capital (Adj RoCE)*



Dividend Per Share (₹)



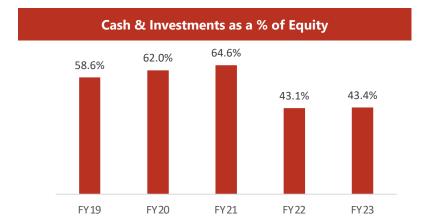
- ROCE: EBIT/Avg. Capital Employed [(Capital Employed = Equity + Total Debt Cash & Cash Equivalents-Investments)]
- # in FY22 shares were split in the ratio of 1:5


Consolidated Financial Snapshot

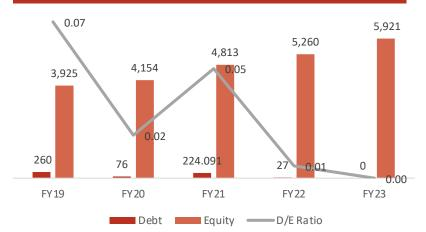


FY 23

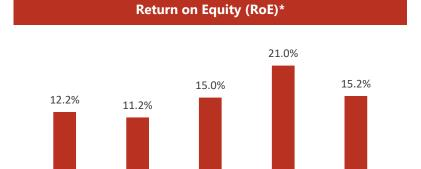
In ₹ Mn







* ROE: PAT/Avg. Equity





FY21

FY 22

FY 19

FY 20







Company Structure & Board of Directors

Our Group Structure





Manufacturing, Marketing & Design, Exporting

Marketing to Retailers

Growing & Manufacturing Lab Grown Diamonds

Our Board of Directors



Name of the Director	Designation	Description
Rashesh Bhansali	Executive Chairman	Mr Rashesh Bhansali has over 28 years of rich and exhaustive experience in the field of diamonds & jewellery.
Anmol Rashesh Bhansali	Whole-time Director	Mr Anmol Bhansali has completed Bachelors of Science in Business Administration from Wharton School, University of Pennsylvania. Further, he also acquired GEM130 and GEM230 certifications, constituting two thirds of 'Diamonds and Diamond Grading' course, from Gemology Institute of America 2017. With an experience of more than 6 years, Mr Anmol Bhansali has acquired rich experience in Diamond Business and have engaged in Manufacturing, Trading and Jewellery exports.
Ajay Manharlal Khatlawala	Independent Director	Mr Khatlawala possesses rich experience of over 32 years in legal and Company law matters. He is Sr. Partner in Little & Co. since from 1991, where he is looking after the administration of the firm and rendering legal services to the clients of the firm.
Pannkaj Chimanlal Ghadiali	Independent Director	Mr Ghadiali is a practicing Chartered Accountant since 1979. Presently he is Managing Partner of P C Ghadiali and Co. LLP and specializes in Direct & Indirect Tax, and Information Technology. He was also the Chairman of Western India Regional Council of The Institute of Chartered Accountants of India for the year 1988-89.
Nipa Utpal Sheth	Independent Director	Mrs. Nipa Sheth is the director and founder of Trust Group, a leading full-service financial services house and a leader in the Indian Bond Market. She has been an integral part of the fixed income market for over 20 years.
Tulsi Gupta	Non Executive, Non Independent Director	Mrs. Gupta is a certified jewellery designer from Gemmological Institute of America (GIA) and has completed Business School MSc(Hons) in Innovation, Entrepreneurship and Management from Imperial College of London. Over the years, she has acquired wide knowledge & experience in the field of diamonds & jewellery.

GOLDIAM GOLDIAM INTERNATIONAL LIMITED

Company Secretary Pankaj Parkhiya

Email: <u>investorrelations@goldiam.com</u> Contact Details: 022 28291893

Mehul Mehta Director



Email: Dissero Clients@dissero.co.in Contact Details: +91 98202 80325

Thank You!