



ISO9001: 2015 ISO14001:2015

Indag Rubber Limited

Regd.Office: Khemka House, 11, Community Centre, Saket, New Delhi ·110017, India Phone :26963172-73, 26961211, 26663310, 41664618, 41664043, Fax: 011-26856350 E-mail:info@indagrubber.com, Website: www.indagrubber.com, CIN-L74899DL1978PLC009038

Works: Village Jhiriwala, Tehsil, Nalagarh, Distt. Solan, Himachal Pardesh - 174101, India Phone :09736000123

May 11, 2023

BSE Limited Phiroze Jeejeebhoy Towers, Dalal Street, Mumbai-400001

(Company code-1321) (Scrip code-509162)

Sub.: Investor Presentation – Q4 FY23.

Dear Sir,

Enclosed please find the Investor Presentation of Q4 FY23, for the information of the investors and public at large.

Thanking you.

Yours faithfully,

For Indag Rubber Limited

Company Secretary

Manali D. Bijlani



Investor Presentation - Q4 & FY23
May 2023



Safe Harbor



This presentation and the accompanying slides (the "Presentation"), which have been prepared by **Indag Rubber Limited** (the "Company"), have been prepared solely for information purposes and do not constitute any offer, recommendation or invitation to purchase or subscribe for any securities, and shall not form the basis or be relied on in connection with any contract or binding commitment what so ever. No offering of securities of the Company will be made except by means of a statutory offering document containing detailed information about the Company.

This Presentation has been prepared by the Company based on information and data which the Company considers reliable, but the Company makes no representation or warranty, express or implied, whatsoever, and no reliance shall be placed on, the truth, accuracy, completeness, fairness and reasonableness of the contents of this Presentation. This Presentation may not be all-inclusive and may not contain all of the information that you may consider material. Any liability in respect of the contents of, or any omission from, this Presentation is expressly excluded.

Certain matters discussed in this Presentation may contain statements regarding the Company's market opportunity and business prospects that are individually and collectively forward-looking statements. Such forward-looking statements are not guarantees of future performance and are subject to known and unknown risks, uncertainties and assumptions that are difficult to predict. These risks and uncertainties include, but are not limited to, the performance of the Indian economy and of the economies of various international markets, the performance of the industry in India and world-wide, competition, the company's ability to successfully implement its strategy, the Company's future levels of growth and expansion, technological implementation, changes and advancements, changes in revenue, income or cash flows, the Company's market preferences and its exposure to market risks, as well as other risks. The Company's actual results, levels of activity, performance or achievements could differ materially and adversely from results expressed in or implied by this Presentation. The Company assumes no obligation to update any forward-looking information contained in this Presentation. Any forward-looking statements and projections made by third parties included in this Presentation are not adopted by the Company and, the Company is not responsible for such third party statements and projections.





CEO's Message





Mr. Vijay Shrinivas CEO & Whole Time Director, Indag Rubber Ltd.

Commenting on the result:

"I am pleased to report that our company has achieved significant revenue growth in Q4FY23 and FY23, despite the challenging economic environment. Our Q4FY23 revenues increased by 45% from ₹46Cr in Q4FY22 to ₹67 Cr, while our FY23 revenues reached ₹252Cr, up by 46% YoY from ₹173 Cr in FY22. Our growth during the year was largely driven by increase in volumes.

On the profitability front, we have seen remarkable growth as well. Our EBITDA has grown by ~3x to ₹22 crores and PAT has grown by ~5x to ₹13 crores in FY23 due to cost efficiencies and smoothening of raw material prices in the 2nd half of FY23.

The organised retreading industry is expected to grow due to the increasing demand for sustainable and cost-effective tires, expansion of the logistics industry, and rising freight demand combined with improvements in road infrastructure resulting in faster movement of goods. Lastly, as commercial vehicle sales continues to recover, the market size is poised to expand in the next few years, creating strong growth prospects in the medium to long term.

The risk of global impact of Russia-Ukraine conflict, increase in interest rates by central banks and opening up of China Market needs to monitored closely.

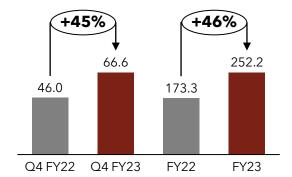
As pioneers of cold retreading in India with a legacy of 45 years, Indag has a huge product portfolio with different tread design patterns, committed and well trained retread network, which positions us well to provide fleet owners with world-class retreading solutions. We are continuously striving to improve the efficiency of our operations and focused on cost-saving measures."



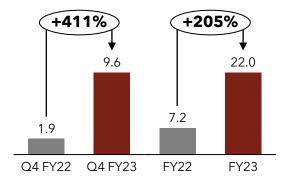
Financials - Q4 & FY23



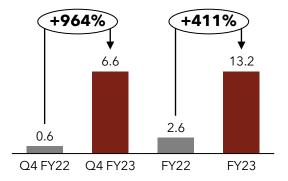
Total Revenue*



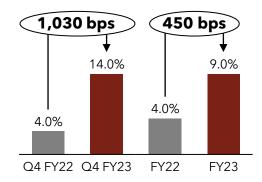
EBITDA*



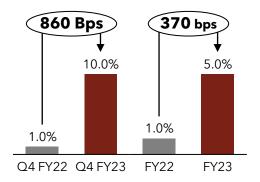
Profit After Tax*



EBITDA Margin*



PAT Margin*



(Rs. In Crs.) *Includes Other Income



Financials - Q4 & FY23



Particulars (Rs. In Crs)	Q4 FY23	Q4 FY22	Y-o-Y	Q3 FY23	Q-o-Q	FY23
Revenue from Operations	64.1	44.2	45%	60.4	6%	243.9
Other Income	2.5	1.7		2.3		8.4
Total Revenue (incl Other Income)	66.6	46.0	45%	62.8	6%	252.2
Total Raw Material	41.8	31.8		42.5		174.3
Gross Profit	24.8	14.1	<i>7</i> 5%	20.2	23%	77.9
Gross Profit %	37.2%	30.7%		32.2%		30.9%
Employee Expenses	5.8	5.3		5.6		22.1
Other Expenses	9.4	6.9		8.5		33.8
EBITDA	9.6	1.9	411%	6.1	57%	22.0
EBITDA %	14.4%	4.1%	1,030 bps	9.7%	450 bps	8.7%
Depreciation	1.3	1.0		1.1		4.5
EBIT	8.3	0.9	873%	5.0	65%	17.6
EBIT (%)	12.5%	1.9%		8.0%		7.0%
Finance Cost	0.2	0.0		0.1		0.3
Profit before Tax	8.1	0.8		5.0		17.2
Tax	1.5	0.2		1.5		4.0
Profit after Tax	6.6	0.6	964%	3.4	94%	13.2
PAT %	10.0%	1.4%	860	5.4%	370 bps	5.2%
EPS	3.18	0.24		1.87		5.04





Balance Sheet



Liabilities (Rs. In Crs.)	Mar-23	Mar-22
Equity		
Share Capital	5.3	5.3
Other Equity	206.6	201.3
Total Equity	211.8	206.5
Non Current Liabilities		
Financial Liabilities		
Lease Liabilities	5.9	-
Provisions	0.9	0.9
Deferred Tax Liabilities (Net)	3.0	3.5
Total Non Current Liabilities	9.9	4.4
Current Liabilities		
Financial Liabilities		
Lease Liabilities	0.4	-
Trade Payables	22.8	16.6
Other Financial Liabilities	3.4	4.4
Provisions	0.2	0.1
Other Current Liabilities	2.7	1.8
Total Current Liabilities	29.4	22.9
Total Equity and Liabilities	251.1	233.8

Assets (Rs. In Crs.)	Mar-23	Mar-22
Non Current assets		
Property, Plant and Equipments	24.4	23.3
Capital Work-In-Progress	0.4	1.0
Investment Property	21.0	21.6
Right of Use Assets	6.3	-
Other Intangible Assets	0.1	0.2
Financial Assets		
Investments	95.7	85.7
Loans	0.0	0.0
Other Financial Assets	1.3	0.5
Income Tax Assets (net)	0.3	2.3
Other Non-Current Assets	1.4	0.2
Total Non Current Assets	150.8	134.8
Current Assets		
Inventories	42.2	39.2
Financial Assets		
Investments	17.0	26.7
Trade Receivables	29.3	22.6
Cash and Cash Equivalents	1.7	0.7
Other Bank Balances	0.6	1.7
Loans	0.2	0.2
Other Financial Assets	1.8	1.5
Other Current Assets	7.5	6.3
Total Current Assets	100.3	99.0
Total Assets	251.1	233.8



Cashflow Statement



Particulars (Rs. In Crs.)	Mar-23	Mar-22
Net Profit Before Tax	17.2	2.9
Adjustments for: Non Cash / Other Items	1.8	0.7
Operating profit before working capital changes	19.0	3.6
Changes in working capital	-6.6	6.0
Cash generated from operations	12.5	9.6
Direct taxes paid	-2.8	-1.1
Net Cash from Operating Activities	9.7	8.5
Net Cash from Investing Activities	-1.8	-3.0
Net Cash from Financing Activities	-6.8	-6.5
Net Decrease in cash and cash equivalents	1.0	-1.0
Add: Cash & Cash equivalents at the beginning of the period	0.7	1.7
Cash & Cash equivalents at the end of the period	1.7	0.7



ABOUT THE COMPANY



About the Company





THE ONLY ALTERNATIVE TO NEW TYRES

VISION & MISSION

To be No.1 company in every market served, by offering best-inclass tyre Retreading products and services through largest network of trained Channel partners committed to offer most reliable, economical and sustainable tyre solutions for commercial transport industry.

VALUES

- Excellence
- Customer Satisfaction
- Commitment
- Social Responsiveness
- Creativity
- Openness and Diversity





One Stop Solution for Retreading



Experience in Excellence



Cutting Edge Technology



Highly Certified Products

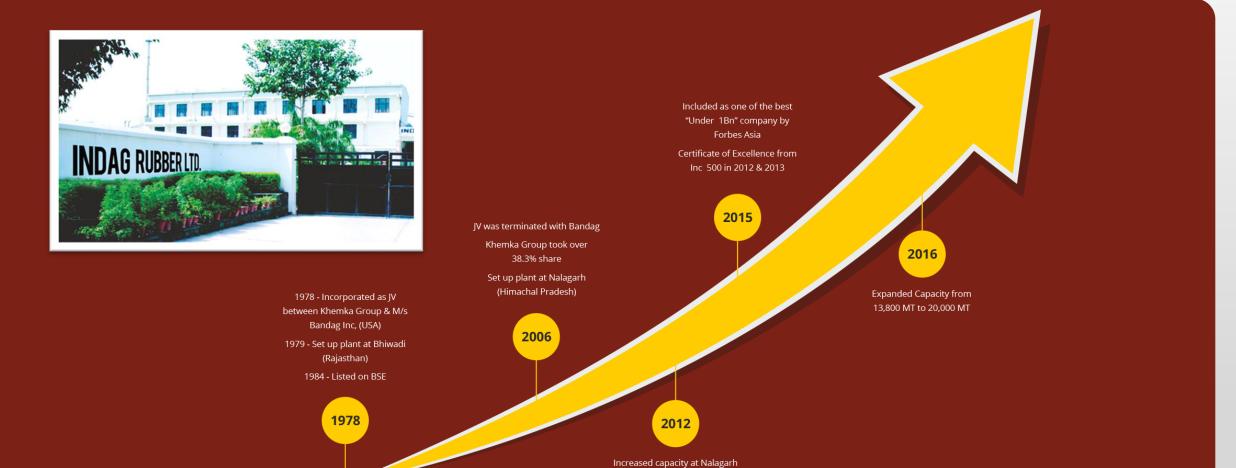
AN EXCELLENT
HISTORY OF PROVIDING
BEST-IN-CLASS
RETREADING
MATERIALS &
SERVICES



Our Journey



SINCE 1978



plant from 6,000 MT to 13,800 MT Foray into Foreign market with launch of "Zoma" Brand



Focused Management



SINCE 1978



Mr. Nand KhemkaChairman & Managing Director

- M.S. in Foreign Trade & MBA in Production Management from Columbia University, New York, U.S.A.
- Over 40 years of experience in promoting and running successfully various organizations



Mr. Vijay ShrinivasCEO & Whole Time Director

- With the company since 2018. He was last working with Arvind Ltd. as Chief Sales & Marketing Officer. Prior to that, he was with E I DuPont India Pvt Ltd, Bharat Shell Ltd and Larsen & Toubro Ltd in various operating and leadership roles
- MBA in International Business from Indian Institute of Foreign Trade, New Delhi ,with 21 years of experience



Mr. Uday Khemka
Director

- Son of Mr. Nand Khemka having more than 24 years of Investment Banking & Entrepreneurial experience in Emerging markets
- Vice-Chairman of the SUN Group of companies
- Educated at Eton College, he received his undergraduate and Master's degrees at Cambridge University and received an MBA with distinction from Harvard Business School (Baker Scholar)



Mr. Shiv Khemka
Director

- Vice-Chairman of SUN Group, founded in the early 90's
- Educated at Eton College, Brown University, and the Lauder program at The Wharton School, University of Pennsylvania



Focused Management



SINCE 1978



Ms. Bindu Saxena Non-Executive Director (Independent)



Mr. Raj Kumar Agrawal Non-Executive Director (Independent)



Mr. P R Khanna Non-Executive Director (Independent)



Mr. Anil Bhardwaj G.M.(Accounts) & CFO



Mr. Harjiv Singh
Non-Executive Director
(Independent)



Mrs. Manali D Bijlani Company Secretary



State of the Art Manufacturing Facility







State of the art manufacturing unit Located at Nalagarh Industrial Estate in Himachal Pradesh

- Advanced Technology in terms of machinery and equipment
 - Indag Training centre to impart high quality of training









Our Presence



PAN India Presence since 1978

18+ Depots

200+ Dealers

1,200+ Retreaders

15,00,000+ Tyres Retreaded every year

50+ Team on-ground
Dedicated Sales, Service & Fleet Engagement Team





Our Products



PRECURED TREAD RUBBER



- Capacity of 20,000 MT p.a.
- Servicing different vehicle types M&HCVs, LCVs, Passenger vehicles and Off-road vehicles
- Specialized patterns for varied road applications such as highways, hills, mining, offroad

UN-VULCANIZED RUBBER STRIP GUM



- Capacity of 1,800MT p.a.
- Strong bonding between casing and tread
- Shortest curing time
- High retreading productivity

UNIVERSAL SPRAY CEMENT



- Capacity of 1,800 KL p.a. with availability of 3 variants
- Provides protection to tyre buffed surface from oxidation
- Good cured bonding between casing and cushion

TYRE RETREADING ENVELOPES



- Heat resistive compound
- Lowest cost per cure envelopes
- Longer retreaded life



Ensuring Quality & Reliability to Fleet Operators



INDAG CONSULTANCY SERVICES

It cannot be emphasized more that retreading is a highly technical process and requires the best quality retreading materials and an impeccable retreading process. Untrained and ill equipped small and fragmented retreaders are the biggest threat to the evolving and growing Retreading Industry in India.

We have designed INDAG Consultancy Services to help our retread partners win this battle. We extend the following training and services under this program -



RETREADING PROCESS CONSULTANCY RETREADING MACHINERY CONSULTANCY

TROUBLESHOOTING



Voice of the Customers


R LOGISTICS

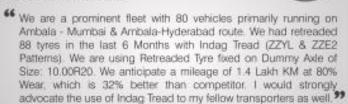


SINCE 1978

R. R. LOGISTICS

Jaipur, Rajasthan



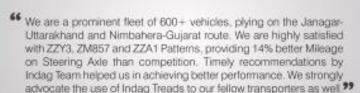


Application: Truck

NEW JAISHANKAR TRANSPORT COMPANY

Jaipur, Rajasthan

INDAG ZZA1 PROVIDES 14% MORE MILEAGE ON STEER AXLE



Application: Multi-axle Truck Trailer

CHARTERED SPEED LTD.

Indore, Madhya Pradesh

1.25 LAKH KM MILEAGE ACHIEVED WITH ICON ZZE2 - 250 TREAD PATTERN

66 Chartered Speed Ltd. is a bus transport service and currently operating 1200+ buses in long distance high speed application. I am using Indag from last 3 years, I am very happy with the excellent performance of Indag Tread which are of Premium Quality & their retreading process is among the best in Industry. I use ICON ZZE2 - 250 which specially designed for Good Traction & Lower Resistance. I achieved an average mileage of 1.25 Lakh KM which provides the Lowest Cost per KM in the Industry 99

Application: High Speed Volvo Bus

BHAGWATI AIR EXPRESS PVT. LTD.

New Dolhi

INDAG ZZYL TREAD PATTERN RUNS 1.6 LAKH KMs

66 We, M/S Bhagwati Transport have a fleet of 90 Trucks plying PAN -India, mostly in medium to long haulage catering to the e-commerce industry. We used Indag's retreaded tyres on Dummy. Axle of size: 295/80R22.5 and achieved to Lakh Km Mileage at 85% Wear. After getting 100+ tyres retreaded through Indag's franchisee Harvana Cold Retreads, we are pleased to confirm that Indag's Retreads performed almost 85% of New Tyre Mileage. 99

Application: Truck

JYOTI TRANSPORT SERVICE

Mumbai, Maharastra

INDAG TREADS PERFORM **EXCEPTIONALLY WELL ON BOTH** KACHA AND PAKKA ROADS



66 Our vehicles operate across India in mixed road conditions (20 % bad and 80 % good) running 61500kms per month. We face a problem of cutting and chipping in tyres leading to low mileage. Indag's offerings exceeded our expectations and provided an excellent performance of up to 85% of New Tyre Mileage. 99

Application: Truck + Trailer



ABOUT THE RETREADING INDUSTRY



What is Retreading?



INDAG PIONEERED COLD RETREADING IN INDIA

RETREADING SAVES MONEY



Saves upto 70% of new tyre cost



Provides mileage similar to a new tyre



Reduces Cost-per-KM (CPKM) to 1/3rd of a new tyre Retreading is a green and sustainable alternative to new tyres. It is a technical process of high precision and craftsmanship used to rejuvenate an old worn-out tyre into a renewed one.

RETREAD SAVES ENVIRONMENT



Saves 57 litres of oil on every tyre



Decreases tyre waste in landfills



Saves 44kg of rubber on every tyre



Prevents release of 182 kg of CO₂ on every tyre



Retreading means
replacing the tread of the tyre,
instead of buying a completely new tyre.
A tyre casing is designed for multiple
retreading.





Why Retreading?



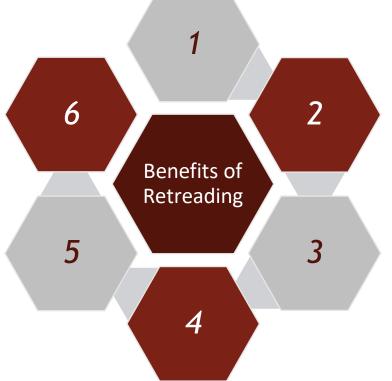
Saves Money One third of the price of a new tyre with life nearly the same as New tyre

Durable

Appropriate tread can last nearly the same as a new tyre

Environment Friendly

Requires ~31 Litres of crude oil to produce a retread as opposed to 88 Litres of oil to manufacture a new tyre



Safety

Tested to same stringent performance criteria as a new tyre

Low Cost Production

In retread tyre only 25% Natural rubber is used whereas; in new tyre, around 80% of Natural rubber is required

Recycle

Extends the life of used tyres thus saving even more energy, CO2 and raw materials with each product cycle



Opportunities - Future of Retreading





Improved Road Infrastructure

- · More distance travelled in lesser time
- Higher tonnage vehicles with more tyres
- · Less Downtime & longer tread life
- Less Damage to vehicles & tyres



GST & Favorable Regulatory guidelines

- Fewer stopovers at check posts due to E-waybills
- · Less overloading due to increasing regulations
- End of Tyre life norms and labelling norms.
- Elimination of smaller, unorganized players and formalization of value chains



Growing Environmental consciousness

- Retreading prevents landfill waste and pollution caused due to incineration of discarded tyres
- Retreading promotes sustainability and reusability, providing lesser carbon footprint



Increasing Radialization Trend

- Truck and Bus tyre segment has reached a radialization of 51% and growing continuously.
- Radial tyres are structurally stronger and supports multiple retread



Inclination to Electric Vehicles

- While IC engines will become redundant over time, tyres will not!
- Emerging tyre designs focussed on Electric Vehicles



HISTORICAL FINANCIALS



Financials



Particulars (Rs. In Crs.)	FY23	FY22	FY21	FY20
Revenue from Operations	243.9	166.9	169.8	186.8
Other Income	8.4	6.4	4.0	4.6
Total Revenue (incl Other Income)	252.2	173.3	173.9	191.4
Total Raw Material	174.3	120.2	107.6	121.1
Gross Profit	77.9	53.2	66.3	70.3
Gross Profit (%)	30.9%	30.7%	38.1%	36.7%
Employee Expenses	22.1	20.7	21.0	20.6
Other Expenses	33.8	25.3	25.0	29.0
EBITDA	22.0	7.2	20.3	20.7
EBITDA (%)	8.7%	4.2%	11.7%	10.8%
Depreciation	4.5	4.2	3.3	3.7
EBIT	17.6	3.0	17.0	17.0
EBIT (%)	7.0%	1.7%	9.8%	8.9%
Finance Cost	0.3	0.2	0.3	0.3
Profit before Tax	17.2	2.9	3.5	16.7
Tax	4.0	0.3	0.8	3.4
Profit after Tax	13.2	2.6	2.8	13.3
PAT %	5.2%	1.5%	1.6%	6.9%
EPS	5.04	0.99	1.05	5.06

^{*} Exceptional Item of Rs 13.24 cr as the Company opted for the Himachal Pradesh {Legacy Cases Resolution} Scheme, 2019 on January 21, 2021 for settlement of Entry Tax matter of earlier years which was pending decision before Honorable High Court of Himachal Pradesh.





Balance Sheet



Liebilities (De la Care)	Mar. 02	M 00	May 04	Mar. 20
Liabilities (Rs. In Crs.)	Mar-23	Mar-22	Mar-21	Mar-20
Equity				
Share Capital	5.3	5.3	5.3	5.3
Other Equity	206.6	201.3	191.9	181.3
Total Equity	211.8	206.5	197.2	186.6
Non Current Liabilities				
Financial Liabilities				
Lease Liabilities	5.9	-	-	-
Provisions	0.9	0.9	0.9	0.7
Deferred Tax Liabilities (Net)	3.0	3.5	2.8	2.5
Total Non Current Liabilities	9.9	4.4	3.7	3.2
Current Liabilities				
Financial Liabilities				
Lease Liabilities	0.4	-	-	-
Trade Payables	22.8	16.6	15.2	15.5
Other Financial Liabilities	3.4	4.4	3.3	3.1
Provisions	0.2	0.1	0.5	0.3
Other Current Liabilities	2.7	1.8	2.3	1.8
Total Current Liabilities	29.4	22.9	21.3	20.6
Total Equity and Liabilities	251.1	233.8	222.2	210.3

Assets (Rs. In Crs.)	Mar-23	Mar-22	Mar-21	Mar-20
Non Current assets				
Property, Plant and Equipments	24.4	23.3	25	25.2
Capital Work-In-Progress	0.4	1.0	19.3	10.1
Investment Property	21.0	21.6	-	-
Right of Use Assets	6.3	-	-	-
Other Intangible Assets	0.1	0.2	0.1	0.2
Financial Assets				
Investments	95.7	85.7	87.3	77.1
Loans	0.0	0.0	-	-
Other Financial Assets	1.3	0.5	1	0.6
Income Tax Assets (net)	0.3	2.3	2.8	0.8
Other Non-Current Assets	1.4	0.2	2.3	2.1
Total Non Current Assets	150.8	134.8	137.9	116.1
Current Assets				
Inventories	42.2	39.2	36	36.9
Financial Assets				
Investments	17.0	26.7	7.3	5.3
Trade Receivables	29.3	22.6	29.5	37.2
Cash and Cash Equivalents	1.7	0.7	1.7	1.1
Other Bank Balances	0.6	1.7	1.9	2.1
Loans	0.2	0.2	0.2	0.2
Other Financial Assets	1.8	1.5	1.5	5.4
Other Current Assets	7.5	6.3	6.2	5.9
Total Current Assets	100.3	99.0	84.3	94.2
Total Assets	251.1	233.8	222.2	210.3



Cashflow Statement

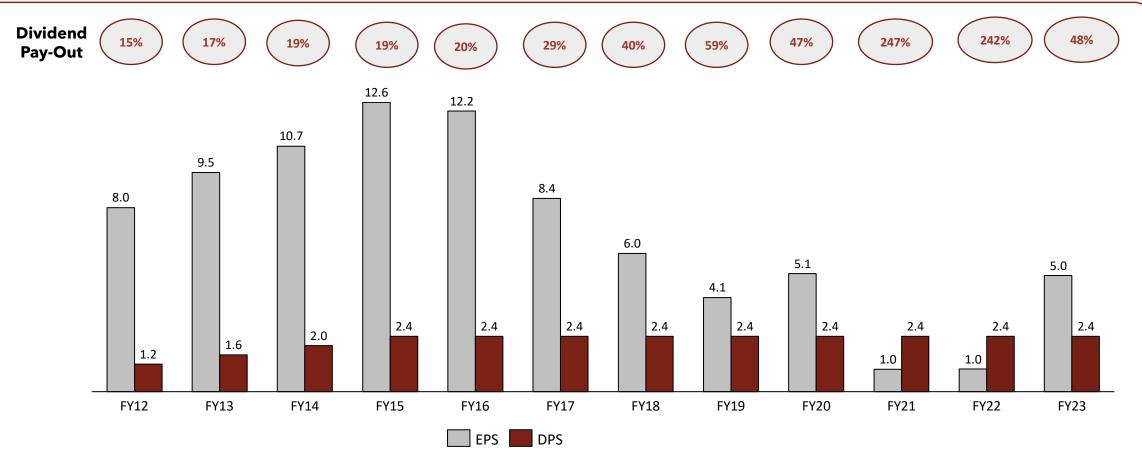


Particulars (Rs. In Crs.)	Mar-23	Mar-22	Mar-21	Mar-20
Net Profit Before Tax	17.2	2.9	3.5	16.7
Adjustments for: Non Cash / Other Items	1.8	0.7	13.1	-0.2
Operating profit before working capital changes	19.0	3.6	16.6	16.6
Changes in working capital	-6.6	6.0	7.8	-3.6
Cash generated from operations	12.5	9.6	24.4	13.0
Direct taxes paid	-2.8	-1.1	-11.7	-4.7
Net Cash from Operating Activities	9.7	8.5	12.7	8.3
Net Cash from Investing Activities	-1.8	-3.0	-9.4	2.5
Net Cash from Financing Activities	-6.8	-6.5	-2.6	-12.2
Net Decrease in cash and cash equivalents	1.0	-1.0	0.7	-1.5
Add: Cash & Cash equivalents at the beginning of the period	0.7	1.7	1.1	2.5
Cash & Cash equivalents at the end of the period	1.7	0.7	1.7	1.1



Consistent Dividend Pay-out





Adjusted EPS & DPS for the split



For further information, please contact

Company:

Indag Rubber Ltd

CIN: L74899DL1978PLC009038

Mr. Anil Bhardwaj, G.M.(Accounts) & CFO

anil@indagrubber.com

www.indagrubber.com

Investor Relations Advisors:

Strategic Growth Advisors Pvt. Ltd.

CIN: U74140MH2010PTC204285

Mr. Deven Dhruva / Ms. Hinal Kothari

deven.dhruva@sgapl.net / Hinal.Kothari@sgapl.net

+91 9833373300 / +91 993013428

www.sgapl.net