

FUTURE CONSUMER LIMITED (Formerly Future Consumer Enterprise Limited)

Corporate Office: 247 Park, Tower "C", 8th Floor, LBS Marg, Vikhroli (W), Mumbai - 400 083

(T) +91 22 6119 0000 | www.futureconsumer.in

Regd. Office: Knowledge House, Shyam Nagar, Off JVLR, Jogeshwari (East), Mumbai - 400 060

(T) +91 22 6644 2200 | CIN: L52602MH1996PLC192090

22nd May, 2018

To,

The Secretary

Department of Corporate Services

BSE Limited

P. J. Towers, Dalal Street,

Mumbai – 400 001.

Scrip Code: 533400

To,

Asst. Vice President -Listing

National Stock Exchange of India Limited

Exchange Plaza,

Bandra Kurla Complex,

Bandra (East), Mumbai-400 051

Scrip Code: FCONSUMER

Dear Sir,

Sub: Investor Presentation

Please find enclosed herewith Investor Presentation on the Audited Financial Results of the Company for the quarter and year ended 31st March, 2018.

The aforesaid presentation is also available on the Company's website www.futureconsumer.in

Kindly take the same on record.

Yours truly,

For Future Consumer Limited

(formerly Future Consumer Enterprise Limited)

Manoj Gagvani

Company Secretary & Head - Legal



Investor Update Q4 & FY18

FMCG 2.0

Table of Content

1	Future Consumer Limited Overview	03	5	Distribution Network and Channel Mix	18
2	Quarter Ended 31 st March, 2018 - At a Glance	04	6	Financial Update	19
3	Business Update	08	7	Value Creation	27



Future Consumer Limited: A New Age Food and HPC Company For a New Era





India is an ancient food culture with deeply entrenched habits and preferences



Indian homes and personal care regimes are heavily influenced by cultures and beliefs that go back thousands of years



Palates, foods, and eating habits are hard to understand, and even harder to shape



A new India has emerged within a generation: From an era of scarcity to one of opportunity and abundance



Modern Retail is the fastest growing distribution channel, catering to a new generation of consumers

company to best understand and serve Indian kitchens, homes, and aspirations

We understand the NEW India, and the NEW Fast Moving Consumer Generation -FMCG 2.0

 $\triangleleft \triangleright$



Brands for Every Household - Allowing for a Multi-pronged Engagement with Our Consumers



Centre of Plate



















Dairy and Bakery

Beverages

and

Food



Processed Foods













Personal Care











Home Care









MYSST*

Quick Look at the Highlights of the Recent Quarter





Topline Growth (Standalone)

60%Factoring the impact of GST,
Reported Growth 57%



EBITDA (Consolidated)

2.7%

More than doubled from 1.1% in Q4 FY18



1st Profitable Quarter Before Tax at Consolidated level

₹45 mn



PAT continues to strengthen on Standalone basis

₹107 mn



Key Brands Growth

- **6.3x** Sangi's Kitchen
- 2.9x Desi Atta
- **2.5x** Pratha
- **1.8x** Tasty Treat



Distribution Network

 $\mathsf{Crosses}\ 100k$

touchpoints



Appointed
Ms. Ashni Biyani as
Managing Director*



83% Stock Price increase in the last 4 years

7 Brokerage houses initiated coverage on FCL in the last year

Quick Look at the Highlights of the FY18





Topline Growth (Standalone)

51%Factoring the impact of GST,
Reported Growth 48%



Topline CAGR of

45%

Like for like basis over FY15-FY18



EBITDA (Consolidated)

₹ 664 mn

↑3.2x



PAT (Standalone)

₹ 323 mn

(1.6%)



Cash Profit (Consolidated)

₹ 168 mn



GOLDEN[®] HARVEST

Reaches

₹10+ bn





Reaches

₹**1+** br



Dry Fruits category touches

~₹ **450** mn

In 1st Year of Operations



Golden Harvest Crosses ₹10bn Revenue Milestone



Golden Harvest is all about the love that is infused in every home-cooked meal

Caters to everyday kitchen essentials by providing the premium quality of flour, pulses, rice, dry fruits, cereals and spices

Targeted at consumers who never compromise quality over price and aims to upgrade them from loose to packaged products

'Bhar Pet Pyaar' that a mom, a husband or a grandparent puts in the food that they lovingly make for you.







Tasty Treat Joins ₹1bn Club

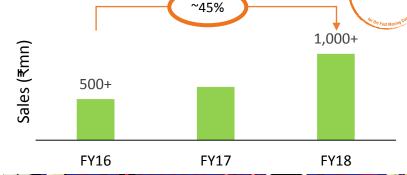
For mindless snacking, munching and sipping

From biscuits to namkeens, from juices to sherbets, from cutting edge bhujiya's to new age snacking. Tasty Treat has innovative solutions for all

Wafer biscuits are distributed in general trade, using the Indo-Nissin network









BISCUITY TREATS & COOKIE LOVE!

Tasty Treat enters the Big Daddy of categories with its Biscuits and Cookies launch. Ranging from Marie and Digestive to indulgent Creams and Bourbon Biscuits there is a variant for all consumers. Adding butter, butter cashew and butter pista range to the currently monopolistic butter cookie market in stores will definitely cause some stir in the category.

The existing cookies' packaging has been revamped to match the new age consumer's need for clean and striking ingredient display. Manufactured at the best facility and with the perfect texture and flavour to each variant, this launch is to watch out for!







Tasty Treat's Instant
Vermicelli is about to
launch in Delhi and Kolkata
Markets. With this launch
we will redefine the way
India looks at 'Instant Food',
and their favourite 'instant
noodles' will no longer be
the only option for quick fix
moody hunger pangs. Made
with Suji, Tasty Treat
Instant Vermicelli will be
made available in 4
tantalizing flavours.

Instant Vermicelli An Instant Hit!

FUTURE CONSUMER



Tasty Treat Launches Strong Media Campaigns







- Leveraging the reach and popularity of the platform
- Launching multiple campaigns centered on Tasty Treat products phased throughout the IPL
- 'Chak Chak Chabao' is being promoted through a holistic marketing campaign spread across TV, Print, Radio, Social Media, in-store marketing & OOH
- A Special Digital Contest where fans have a chance to cheer and to support their favorite teams and win IPL passes

Latest TVC featuring Varun Dhawan:











Media Campaigns Supported by OOH Advertising and Brand Tie Ups





Sunkist



Outdoor Advertising Campaign









FMCG 2.0 Investor Update Q4 & FY18

FUTURE CONSUMER

Kara Continues to Build Offline and Online Associations – Grows over 2x in 2 Years









Extending Portfolio across Next Generation Categories





BABY CARE PRODUCTS

An exclusive range of baby care products has been designed under Puretta. Puretta Mother's Club is a group of mothers whose inputs have been taken while developing the products for Puretta baby accessory range, Puretta baby accessory range is soon going to hit the stores.



Now make your food





FUTURE CONSUMER



Zesty Tomato!

Zesty Tomato is our latest launch in the '0% alcohol 100% Madness' Fusion Drinks portfolio. Breaking the monotony of sweet drinks available in the market, Sunkist's new product is a "refreshingly spicy" tomato drink that will add zing and appeal to new age consumers with an experimental palette.

Standing true to its name, it's a zesty non-alcoholic single serve beverage with reconstituted 20% tomato juice. The consumer tasting test conducted for Zesty shows that over 72% of the consumers loved its tangy, zingy taste and flavour.

With this new launch, Sunkist Fusion continues with its trend of providing unique mocktail flavours in the form of non-fizzy drinks.





LAUNCHES NEW DISINFECTANT **BATHROOM CLEANER!**

Specially formulated to disinfect and shine bathroom floors, sinks, tiles, taps and showers, the Clean Mate Bathroom Cleane is a must-have in every home, Available at just Rs. 65, it is bound to give competitors run for their money!

Cleanmate bathroom cleaner kills up to 99.9% germs & removes grease & grim

Building Brands to Acquire Lifetime Value of Today's Fast Moving Consumer Generation Opening New Avenues of Channels and Categories





Aadhaar Wholesale Centres will build a digital distribution highway for our brands

- Wholesale centers will serve to
 - Any retailer, Eateries/ Dhabas/ Restaurant owners,
 - Any service provider, institution,
 - Anyone with a Shops & Establishment number or GSTN no.,
 - **PDS Network**
- Bringing modern analytics and operations to a business (GT and informal) that has long been run by intuition





New categories and brand launches

Extruded Snacks & Namkeens

Breakfast Cereals

100% fresh juices, Sherbets etc.

Shampoos & Conditioners **Baby Accessories** & Grooming



Fabric Care



Disposable paper products



Air / Car

Fresheners















DISTRIBUTION NETWORK & CHANNEL MIX

for the Fast Moving



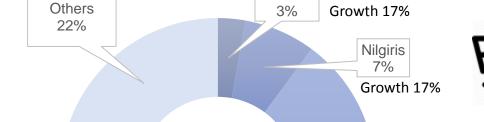
Direct and Swifter Engagement with Majority of Consumers via Disintermediation





Future Group Stores:

~1,300



Aadhaar

Other Modern Trade:

221



Rajasthan FPS:

6,100



FY18



General Trade:

~96,000





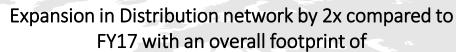












~103k









HyperCTY |

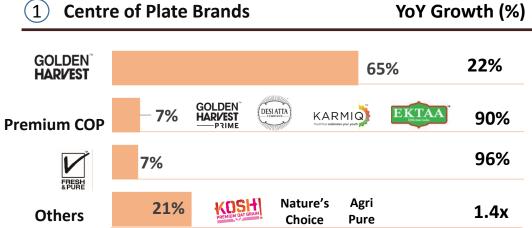
Investor Update Q4 & FY18

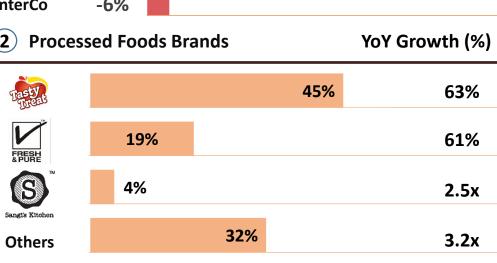


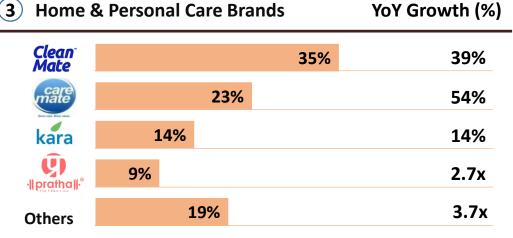
Brand Portfolio Consistently Growing at Faster Pace



SHARE OF REVENUES	YoY Growth (%)		
Centre of Plate 1		54%	33%
Processed Foods 2	8%		95%
Nilgiris	8%		10%
нрс 3	6%		64%
F&V	19%		105%
Aadhaar	10%		-1%
InterCo -6%			
2 Processed Foods	YoY G	rowth (%)	







Others include:

Think Skin, Swiss Tempelle, Puretta, TS

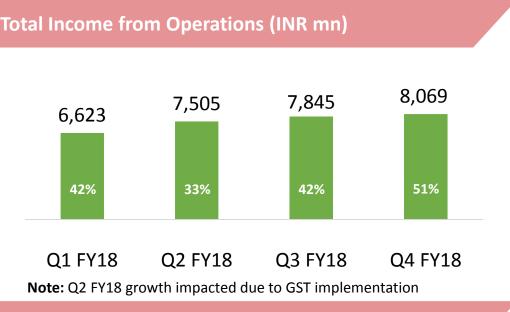
Kosh, Sunkist, Veg Affaire, Pooof, Gruezi, Baker Street

Others Include:

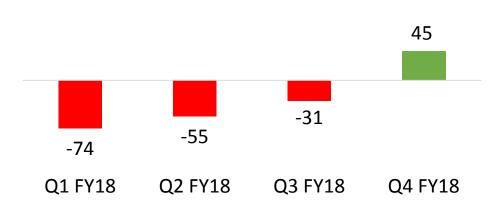
Delivering Consistent Growth and Continued Progress on Path to Profitability



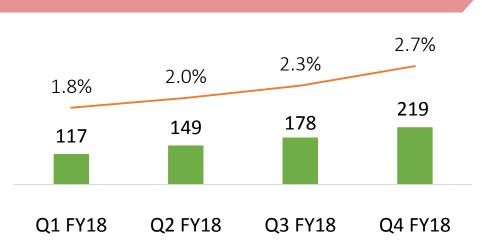
FY18 Quarterly Trends (Consolidated)



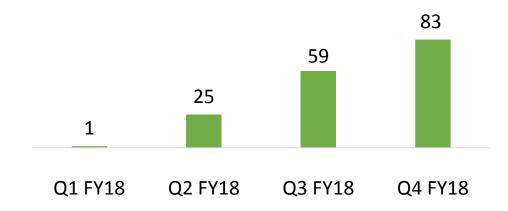
Profit Before Tax (INR mn)



EBITDA (INR mn)



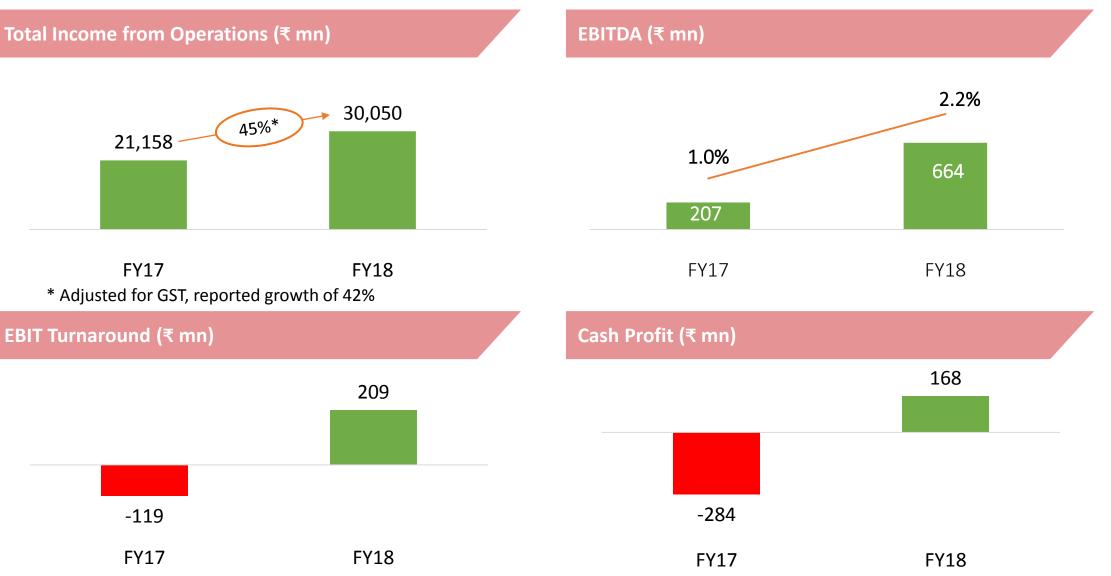
Cash Profit (INR mn)



High Paced Growth and Profitability Turnaround in FY18



FY18 Annual Trends (Consolidated)



Deep Dive into Standalone Financials



FY 2016-17		Deutiesdane (T.M.)	FY 2017-18	
Q4	FY	Particulars (₹ Mn)	Q4	FY
4,150	16,450	Total Income from Operations	6,512	24,293
-3,609	-14,348	cogs	-5,662	-21,152
540	2,102	Gross Margin	850	3,141
13.0%	12.8%	Gross Margin%	13.1%	12.9%
-445	-1,824	Operating Cost	-646	-2,507
2	39	Other Income	15	60
97	317	EBITDA	219	693
2.3%	1.9%	EBITDA%	3.4%	2.9%
-25	-172	Depreciation	-71	-252
72	144	EBIT	148	441
1.7%	0.9%	EBIT%	2.3%	1.8%
30	-65	Interest (- Expense)/ Income (Net)	-22	-98
0	0	Non Recurring Expense	-17	-17
102	80	РВТ	110	326
-2	-2	Tax	-3	-3
100	78	PAT	107	323
2.4%	0.5%	PAT %	1.6%	1.3%
125	250	Cash Profit	266	664

Q4 FY18 (YoY Growth)

- Income from Operations growth of 57%
- EBITDA increased 2.3x
- **EBIT** grew by 106%
- Cash Profit more than doubled to ₹266 mn

FY18 (YoY Growth)

- Income from Operations growth of 48%
- EBITDA more than doubled to ₹693 mn
- ♦ EBIT grew ~3x
- ❖ PBT increased ~4x
- PAT Margin expanded from 0.5% to 1.3%

FCL Continues on its Journey of Building a FMCG 2.0 Company

Deep Dive into Consolidated Financials

FY 2016-17		Particulars (₹ Mn)	FY 2017-18	
Q4	FY	raiticulais (₹ MIII)	Q4	FY
5,334	21,158	Total Income from Operations	8,069	30,050
-4,609	-18,272	cogs	-7,033	-25,974
726	2,886	Gross Margin	1,036	4,076
13.6%	13.6%	Gross Margin%	12.8%	13.6%
-700	-2,790	Operating Cost	-858	-3,518
31	110	Other Income	40	106
57	207	EBITDA	219	664
1.1%	1.0%	EBITDA%	2.7%	2.2%
-70	-326	Depreciation	-146	-455
-13	-119	EBIT	73	209
-0.2%	-0.6%	EBIT%	0.9%	0.7%
-39	-308	Interest (- Expense)/ Income (Net)	-103	-399
0	0	Non recurring income	74	74
-52	-427	РВТ	45	-115
-2	-9	Tax	25	25
-47	-174	Share of JV, Associates & Minority Interest	-106	-170
-101	-610	Consolidated PAT	-36	-260
-1.9%	-2.9%	PAT %	-0.4%	-0.9%
-31	-284	Cash Profit	83	168



Q4 FY18 (YoY Growth)

- Income from Operations growth of 51%
- **EBITDA** margins more than doubled to 2.7%
- PBT Turnaround of ₹97 mn
- PAT Loss narrowed by ₹65 mn
- Cash Profit turnaround of ₹113 mn

FY18 (YoY Growth)

- Income from Operations growth of 42%
- **EBITDA** margins more than doubled to 2.2%
- PBT Loss narrowed by ₹312 mn
- PAT Loss narrowed by ₹350 mn
- Cash Profit turnaround of ₹452 mn

Operating Efficiencies Kicking in!!



Q4 FY17	FY17		Q4 FY18	FY18
% of Total	,,,,,,,,,,,,,,,,,,,,,,,,,,,,,,,,,,,,,,,	Particulars	% of Total	% of Total
Income	Income		Income	Income
5,334	21,158	Total Income from Operations (INR mn)	8,069	30,050
-86.4%	-86.4%	cogs	87.2%	86.4%
13.6%	13.6%	Gross Margin	12.8%	13.6%
4.5%	4.6%	Employee Cost	3.8%	4.2%
8.6%	8.6%	Other Operating Cost	6.8%	7.5%
0.6%	0.5%	Other Income (Excluding Interest Income)	0.5%	0.4%
1.1%	1.0%	EBITDA	2.7%	2.2%
1.3%	1.5%	Depreciation	1.8%	1.5%
-0.2%	-0.6%	EBIT	0.9%	0.7%
1.0%	2.0%	Interest Expense (net)	0.4%	0.6%
-0.6%	-1.3%	Cash Profit	1.0%	0.6%

Topline and Profitability Outpaces Balance Sheet Growth



Particulars (INP mn)	As on			
Particulars (INR mn)	31-Mar-17	31-Mar-18		
Shareholder's Fund	8,885	9,953		
Minority Interest	78	42		
Gross Debt	4,714	6,177		
Less: Cash and Cash Equivalents	475	448		
Net Debt	4,239	5,729		
Net Adjusted Capital Employed	13,202	15,724		
Fixed Assets	5,173	5,813		
Goodwill and Intangibles	4,163	3,978		
Net Current Assets & Others	3,866	5,934		
Total Net Assets	13,202	15,724		

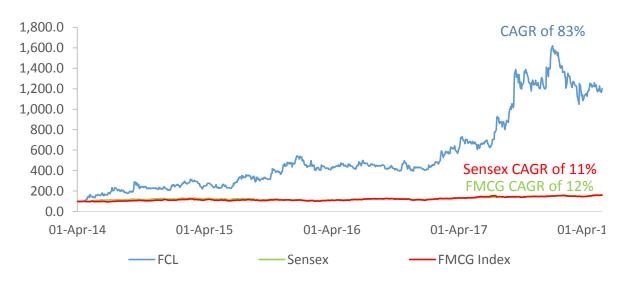
Value Creation for Stakeholders

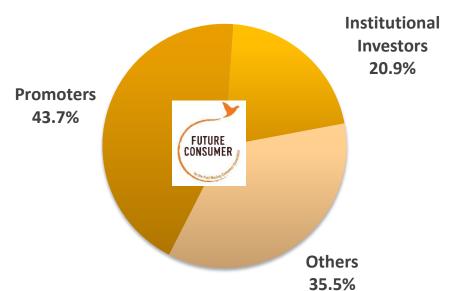
Stock Exchange Data (as on 17th May, 2018)					
Market Capital (INR mn)	1,10,799				
Shares Outstanding (December, 2017)	1,91,36,33,663				
Free Float (%)	56%				
Symbol (NSE/BSE)	FCONSUMER / 533400				

Key Shareholders	% Holding
Proterra	7.8%
Arisaig	7.5%
Verlinvest	7.3%
IFC	3.5%

Note: % Shareholding on 31stth Mar 2018

FCL vs FMCG Index & Sensex (1st April 2014 – 17th May 2018)





While the FMCG Index grew at a CAGR of 11% during the period 1st April 2014 to 17th May 2018, FCL share price increased at a CAGR of 83% over the same time period

FUTURE CONSUMER Thank **Registered and Corporate Office:** You **Future Consumer Limited** Knowledge House, Shyam Nagar, Off. Jogeshwari- Vikhroli Link Road

<u>www.futureconsumer.in</u> Email: investor.care@futureconsumer.in