





REF: GPIL/NSE&BSE/2019/3835

Date: 31.05.2019

To,

- The Listing Department, The National Stock Exchange Limited, Exchange Plaza, Bandra Kurla Complex, Bandra (E), MUMBAI – 400051 NSE Symbol: GPIL
- The Corporate Relation Department, The Stock Exchange, Mumbai, 1st Floor, Rotunda Building, Dalal Street, MUMBAI – 400 001 BSE Security Code: 532734

Dear Sirs,

Sub: Intimation of under Regulation 30 of SEBI (Listing Obligations and Disclosure Requirements) Regulations 2015 – Investors Meet at Mumbai

Pursuant to Regulation 30 (6) read with Part A of Schedule III of SEBI (Listing Obligations and Disclosure Requirements) Regulation 2015, we would like to inform you that the company will be meeting a group of investors and analysts on 3rd June, 2019 in Mumbai.

The details of the meeting is given below:

Event	Type of Meeting	Place
investors and Analyst Meeting	Group Meeting	Mumbai

We are enclosing herewith the Corporate Presentation of the Company.

Kindly take the above information and document on record.

Thanking you,

Yours faithfully, For GODAWARI POWER AND ISPAT LIMITED

P 5 D

Y.C. RAO COMPANY SECRETARY

Encl : As Above

Godawari Power & Ispat Limited An ISO 9001:2015, ISO 14001:2015 & OHSAS 18001:2007 certified company CIN L27106CT1999PLC013756 Registered Office and Works: Plot No. 428/2, Phase I, Industrial Area, Siltara, Raipur - 493111, Chhattisgarh, India P: +91 771 4082333, F: +91 771 4082234 Corporate Address: Hira Arcade, Near New Bus Stand, Pandri, Raipur - 492001, Chhattisgarh, India P: +91 771 4082000, F: +91 771 4057601 www.godawaripowerispat.com, www.hiragroup.com

GODAWARI POWER & ISPAT

Investor Connect June 2019

Disclaimer

This presentation and the accompanying slides (the "Presentation"), which have been prepared by Godawari Power and Ispat Limited (the "Company") solely for the information purposes and do not constitute any offer, recommendation or invitation to purchase or subscribe for any securities, and shall not form the basis or be relied on in connection with any contract or binding commitment what so ever. No offering of securities of the Company will be made except by means of a statutory offering document containing detailed information about the Company

Certain statements in this presentation concerning our future growth prospects are forwad looking statements which involve a number of risks and uncertainties that could cause actual results to differ materially from those in such forward-looking statements. The Risk and uncertainties relating to the statements include, but are not limited to, risks and uncertainties regarding fiscal policy, competition, inflationary pressures and general economic conditions affecting demand / supply and price conditions in domestic and international markets. The company does not under take to update any forward -looking statement that may be made from time to time by or on behalf of the company.

This Presentation has been prepared by the Company based on information and data which the Company considers reliable. This Presentation may not be all inclusive and may not contain all of the information that you may consider material. Any liability in respect of the contents of, or any omission from, this Presentation is expressly excluded. The Company does not make any promise to update/provide such presentation along with results to be declared in the coming years.



Godawari Power & Ispat: Growing Stronger Together

A fully Integrated Steel Company

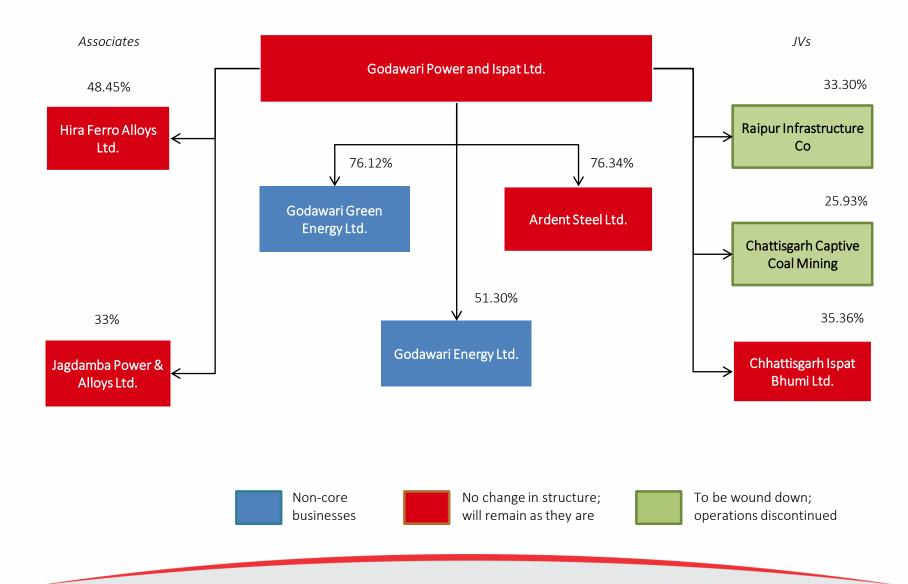
Pedigreed Operations

Experienced Leadership Team

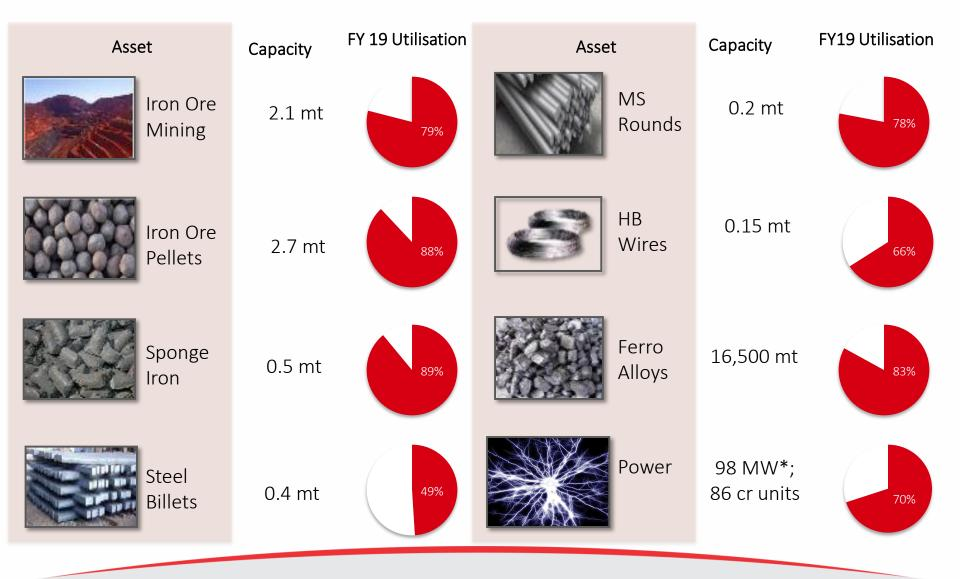
- A fully backward integrated steel company with strong presence across the steel value Chain, present in every part of the Steel Value Chain – from operating 2 Iron Ore Mines to manufacturing & selling value-added steel products
- Operating since 1970, Godawari is a Hira Group Company; a dominant player in the long product segment of steel industry with an employees base of over 6,000 people
- Godawari Power & Ispat is spearheaded by Mr. B.L. Agrawal, who possesses over 4 decades of experience in the Steel industry.
- He is supported by the 2nd generation of stalwarts, Mr. Siddharth & Mr. Abhishek Agarwal



GPIL – Group Structure



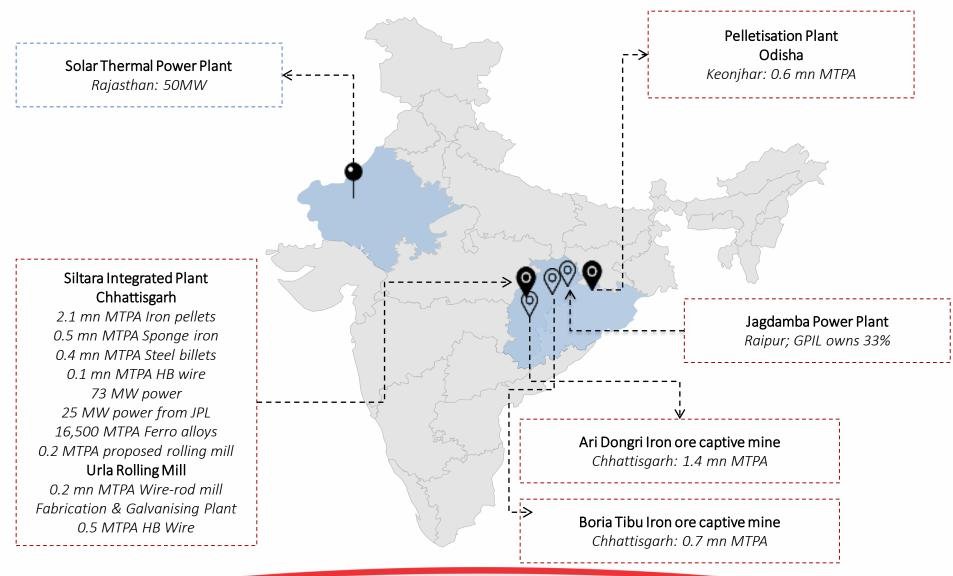
Integrated Asset Portfolio; Unique Presence Across Steel Value Chain



GODAWARI POWER & ISPAT

mt: Million tonnes * Including Jagdamba JV Arrangement

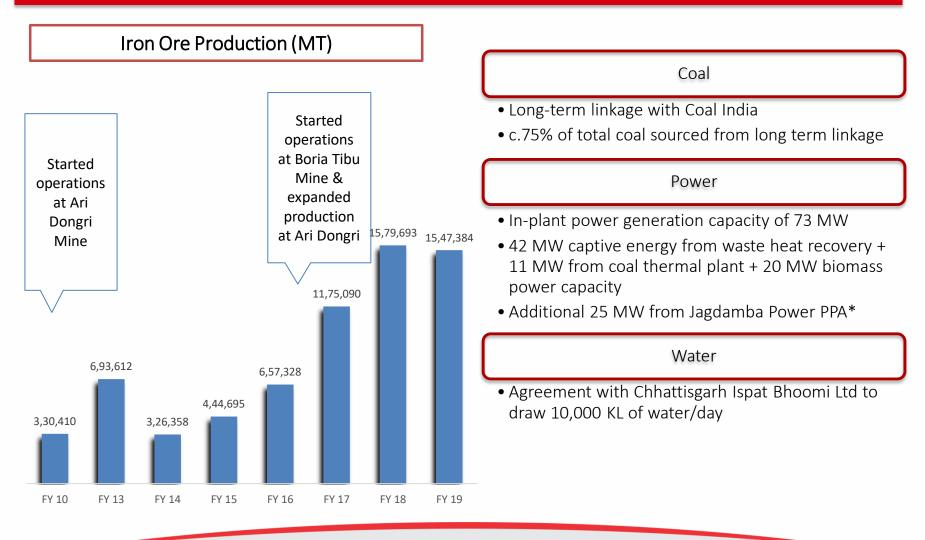
Large Portfolio of Long-life Assets





Our Captive Mines Give us an Unparallel Advantage

Significant captive mining capacity & multiple long-term linkages aid in lowering costs & improving margins

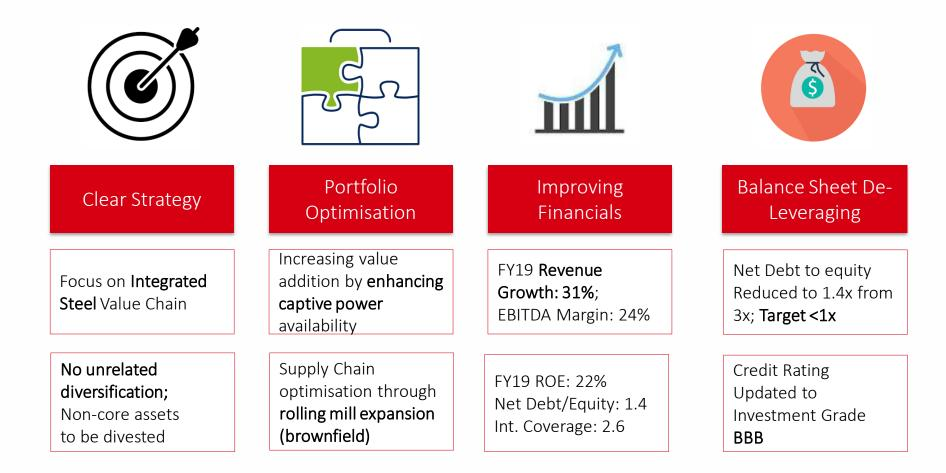


And Huge Raw Material Costs Saving



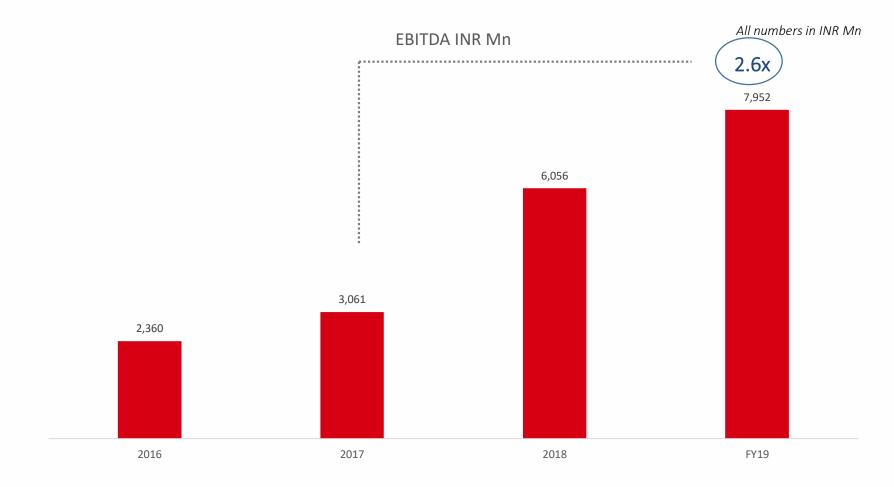


GPIL – Focused on Generating Shareholder Value





Strategy Focused on Consistent Profitability



Based on consolidated numbers



Efforts Towards Greater Operational Efficiencies

- Plans to revisit Jagdamba merger.
- Billet production increased through long term supply of power under PPA with Jagdamba.
- 100% captive utilisation of sponge iron for increased production of steel billet.
- Further value addition on steel billet through manufacture of rolling product by commissioning the new rolling mill by Q2 FY20 of 200,000 MT. Expected savings of INR 1,000/MT on incremental production of rolled products.
- New product addition for manufacture of fabricated galvanized which lead to further improve in operating profitability



The Winning Combination

Improving competitive advantage through greater integration and higher value addition

Restoring balance sheet strength through significant deleveraging



Disposal of non core assets to become a focussed steel company

Target to become a debt-free & dividend paying company

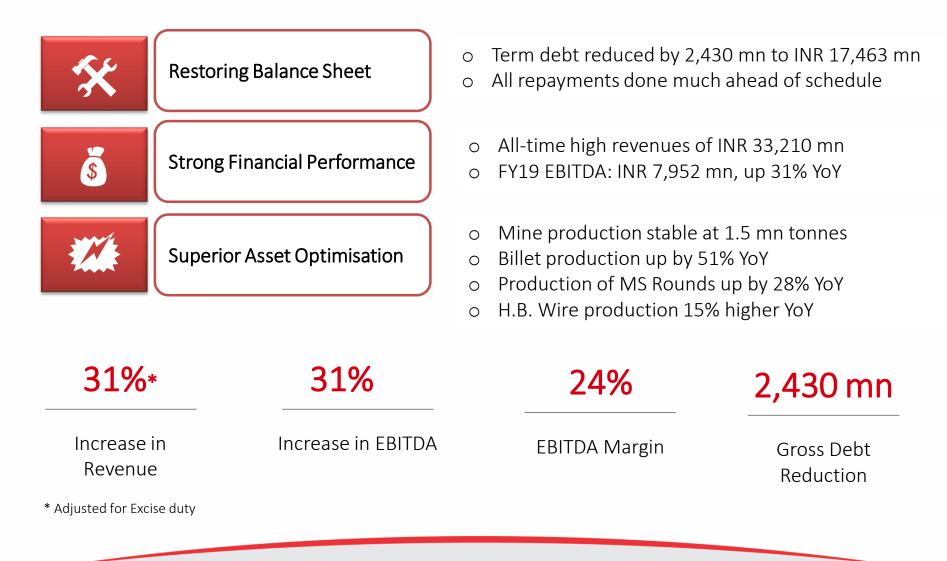


GPIL Consolidated – Operating Performance for FY19

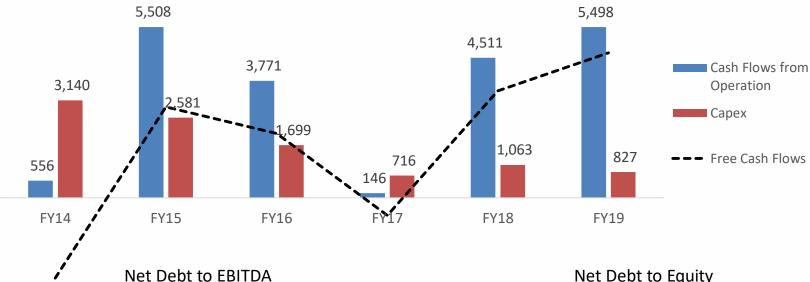
Particulars (in INR Million)	FY19	FY18	YoY (%)	Q4FY19	Q4FY18	YoY (%)
Net Sales	33,216	25,274	31%	8,944	7,429	20%
Total Expenses	25,323	19,305	27%	7,066	5,355	32%
Other Income	58	87	-33%	30	39	-24%
EBITDA	7,952	6,056	31%	1,907	2,113	-10%
EBITDA Margin (%)	24%	23%		21%	28%	
Depreciation	1,329	1,318	1%	333	325	3%
Finance Costs	2,526	2,633	-4%	627	662	-5%
РВТ	4,097	2,104	95%	947	1,127	-16%
Тах	1,529	-64		357	-94	
PAT	2,607	2,147	21%	591	1,028	-43%

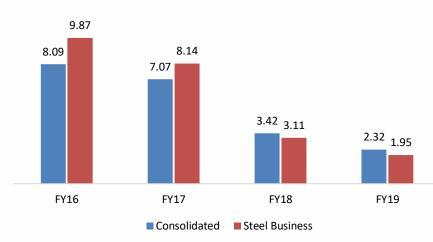


FY19: Strong Growth despite a Challenging Environment

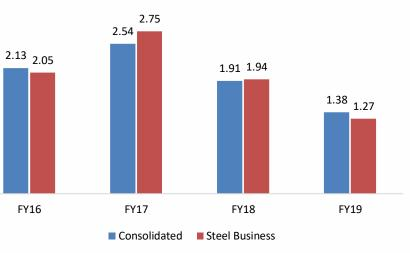


Resulting in Higher Incremental FCFs for Deleveraging

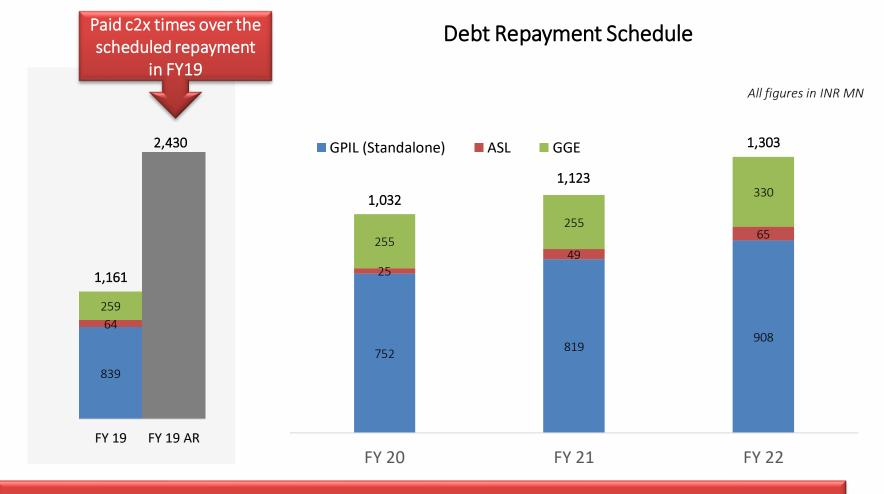




Net Debt to Equity



Incremental Cash flows to be utilised for De-Leveraging



FY20 Repayment Guidance: INR 2.5 – 3.0 Billion



FY20: Three Pronged Strategy to Drive Growth

Asset Optimisation

Focus on Value Addition

De-leveraging

- Increasing capacity utilisation across value chain to over 90%
- Billet capacity utilisation to improve to 90%+
- Commissioning of additional wire rod capacity
- Adding new product
 line: Fabricated
 galvanised products
- Focus on manufacturing of high grade pellets

- Incremental free cash flows to be used for debt reduction
- Gross Debt to be reduced by INR 2,500-3,000 mn in FY20 vs actual repayment of INR 1,032 mn
- Capex of ~INR 1 bn including maintainance capex



FY20: Supportive Global Tailwinds

International Market

• Major supply disruption as Iron Ore major reduces guidance – Production loss of 95-100 mn tonnes

- Vale has reduced it's guidance for 2019 production by 75 mnt as it grapples with environmental issues at it's mines.
- Both Rio and BHP have also cut guidance for 2019 by 14 mnt and 8 mnt respectively due to disruption from Cyclone Veronica
- Pellet prices expected to stay strong in India CY2019 as there is an increased demand for high grade ore from China on account of environmental concerns supply shortage of iron ore

Domestic Market

- Major domestic supply shortfall from March 2020 onwards
 - 288 Mining leases will lapse which translates to a production loss of c.85 mtpa 40% of India's Iron Ore Production
- Environmental clearances and G2 level exploration to disrupt auction process significantly



How we Improved Sustainable Standalone EBITDA

	Production (MT)	Cost Savings at Mid Cycle (Rs/Tonne)	EBITDA (Rs Mn)
FY16 "Bottom of Cycle" EBITDA			2,086
Increase Captive Iron Ore Production	0.90	1,000	900
Increase in Pellet/Sponge Iron Production	0.88	1,500	1,320
Increase in Steel Production	0.13	5,000	640
Sustainable Standalone EBITDA			4,946



GODAWARI POWER & ISPAT

Appendix

Q4 and FY19 Production Summary

Production (in MT)	FY19	FY18	YoY (%)	Q4 FY19	Q4 FY18	YoY(%)
Iron ore Mining	1,547,384	1,579,693	-2%	436,053	430,173	1%
Iron ore Pellets - GPIL	1,933,250	1,841,050	5%	540,000	487,450	11%
Iron Ore Pellets - ASL	572,673	590,876	-3%	165,345	151,291	11%
Sponge Iron	460,008	439,139	5%	123,858	119,629	4%
Steel Billets	298,418	197,596	51%	90,390	53,089	70%
M.S. Rounds	182,088	142,101	28%	42,956	36,432	18%
H.B. Wires	134,558	116,555	15%	32,062	28,040	14%
Silico Manganese	10,536	13,772	-23%	3,647	3,646	0%
Power – GPIL (units in cr)	44.02	48.35	-9%	9.59	12.63	-24%
Solar Power (Units in cr)	8.49	9.65	-12%	2.02	2.42	-17%



Q4 and FY19 Sales Summary

	FY19			FY18
Sales & Realization	Quantity (MT)	Realization (/tons)	Quantity (MT)	Realization (/tons)
Iron Ore Pellet - GPIL	1,452,549	6,809	1,247,361	5,365
Iron Ore Pellet - ASL	560,831	6,053	584,459	5,050
Sponge Iron	140,218	19,736	228,469	16,678
Steel Billets	121,632	33,072	81,560	27,722
M.S. Round	79,099	38,741	74,813	32,457
H.B. Wire	134,558	40,667	116,562	34,015
Silico Manganese	7,664	67,612	10,891	64,632

	Q4 FY19		Q4	FY18
Sales & Realization	Quantity (MT)	Realization (/tons)	Quantity (MT)	Realization (/tons)
Iron Ore Pellet - GPIL	401,771	6,737	280,636	6,207
Iron Ore Pellet - ASL	177,431	5489	175540	5,307
Sponge Iron	30,729	18,501	60,382	19,768
Steel Billets	42,349	31,942	22,535	31,579
M.S. Round	19,786	37,346	19,908	36,833
H.B. Wire	30,752	39,909	27,173	38,591
Silico Manganese	2,594	67,082	2,850	68,985

GPIL Consolidated – Historical Profit & Loss

Particulars (in Million)	FY19	FY18	FY17	FY16
Net Sales	33,216	25,274	19,941	22,037
Total Expenses	25,323	19,305	17,033	19,866
Other Income	58	87	153	189
EBITDA	7,952	6,056	3,061	2,360
EBITDA Margin (%)	24%	23%	15%	11%
Depreciation	1,329	1,318	1,201	1,265
Finance Costs	2,526	2,633	2,592	2,520
РВТ	4,097	2,104	-729	-1,470
Тах	1,529	-64	7	-471
ΡΑΤ	2,607	2,147	-736	-999



GPIL Consolidated – Historical Balance Sheet

Particulars (INR mn)	FY19	FY18	FY17	FY16
Net Worth	13,364	10,837	8,503	8,983
Non-Controlling Interest	1,672	1,604	1,533	1,034
Debt				
Long Term Debt	16,431	18,730	19,799	13,660
Short Term Debt	1,393	1,344	1,955	3,408
Other Long Term Liabilities	127	103	82	66
Current liabilities				
Accounts Payable	2,030	1,611	1,247	4,439
Other Current Liabilities (including current maturities of LT Debt)	1,766	1,892	948	3,594
Total Liabilities and Equity	35,111	34,517	32,532	34,150
Non Current Assets				
Net Fixed Assets	21,332	21,377	22,221	21,986
Other Long Term Assets	3,930	5,059	3,733	4,620
Current Assets				
Inventory	6,164	4,323	3,044	4,098
Accounts Receivable	1,669	1,558	1,136	982
Loans and Advances and Other Current Assets	1,628	1,678	1,889	1,483
Cash and Cash Equivalents (Including bank balances)	389	522	511	981
Total Application of Funds	35,111	34,517	32,532	34,150

Board of Directors



Mr Biswajit Choudhary (Chairman & Independent Director) 5 decades of experience in Engineering, Banking & Finance; Mechanical Engineering from IIT, Kharagpur



Mr BLAgarwal Managing Director

 1st generation entrepreneur with almost 4 decades of experience; Graduated as an electronic; started GPIL



Mr. Dinesh Agrawal (Executive Director) 2+ decades of association with GPIL; 2nd generation entrepreneur; Electrical Engineer; Overseeing setting up of captive power plant



Mr Abhishek Agarwal (Executive Director) 2nd generation entrepreneur; Masters in International Business from Leeds University, Started pellet plant in GPIL



Mr. Vinod Pillai (Executive Director) 2 decades of experience in Sales, Administration, Liaison & Logistics; Commerce graduate; plays vital role in commissioning of new projects of Hira Group of Industries



Mr. Siddharth Agrawal (Non-Executive Director) Managing Director of subsidiary Godawari Green Energy Limited ; MBA with over 10 years of experience in various competencies



Board of Directors



Mr. Dinesh Gandhi (Non-Executive Director)

3 decades of experience in Accounts, Finance & Project Financing; Chartered Accountant



Mr. Shashi Kumar (Independent Director) 4+ decades of experience; B.Sc. In Mining Engineering; Advisor to NTPC, IFFCO & Chhattisgarh Power Itd



Mr. B N Ojha (Independent Director) Bachelor of Electrical Engineering from BIT Sindari with over 4 decades of experience; Member of Export Committee, Department of Atomic Energy, Govt of India



Ms. Bhavna G. Desai (Woman Independent Director) Over 2 decades of capital market experience; Bachelor of Commerce from University of Mumbai

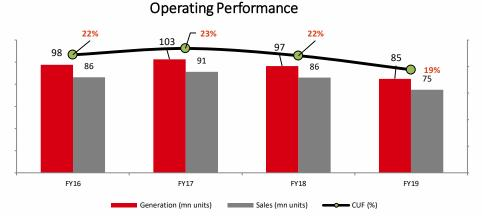


Mr. Harishankar Khandelwal (Independent Director) Almost 3 decades of experience in corporate planning & strategy, financial analysis, budgeting etc Chartered accountant by profession

Subsidiary | Godawari Green Energy

- Facility located in village Naukh, Jaisalmer, Rajasthan
- GGEL has been set up to implement project awarded under Jawaharlal Nehru National Solar Mission, Phase I of Govt. of India
- The first plant to be commissioned in India & is operational since FY14
- Take-off arrangement under fixed price PPA with NTPC Vidyut Vyapar Nigam (NVVN) for 25 years at 12.20 per unit of power supplied
- Project debt structured under 5-25 scheme for infrastructure project thereby giving a repayment tenor of 15 years, beginning from September 2016
- Operating cash-flow of solar plant is self sufficient to meet its debt obligation, without resorting to GPIL standalone cash-flow.

GODAWARI POWER & ISPAT



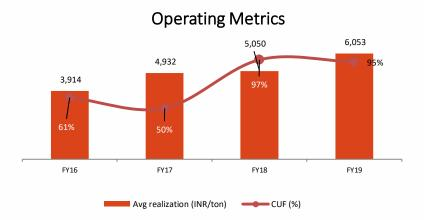
Summary financials

Particulars (INR mn)	FY17	FY18	FY19
Net Sales	1,113.5	1,065.6	928
EBITDA	1,025.2	898.6	762
EBITDA Margin (%)	92.1%	84.3%	82%
Depreciation	307.6	310.8	304
Finance Costs	624.4	580.1	532
PAT	64.8	6.1	-47
PAT Margin (%)	5.8%	0.6%	-



Subsidiary | Ardent Steel

- The company has a total production capacity of 0.69 mn MTPA pellet which located in Phuljhar, Keonjhar, Odisha
- The plant uses iron ore from the merchant mines in Barbil, located in the Keonjhar district
- The debt has also been restructured by the lenders for a for a tenor of 14 years starting FY17
- FY 19 INR 422 mn has been repaid in current year against scheduled repayment of INR 63 mn. Reducing the term debt to 1,076 mn from 1,498 mn.



Summary financials

Particulars (INR mn)	FY17	FY18	FY19
Net Sales	1,470.5	2,965.6	3540
EBITDA	279.7	764.3	915
EBITDA Margin (%)	19.0%	25.8%	26%
Depreciation	111.4	112.2	120
Finance Costs	216.1	222.6	179
PAT	(32.3)	281.8	441
PAT Margin (%)	(2.2%)	9.5%	12%



Thank you

For further information, please get in touch with:

Sheetal Khanduja <u>sheetal@GoIndiaAdvisors.com</u> M:+91 97693 64166

Tanya Khosla tanya@GoIndiaAdvisors.com M:+91 97693 87813

