

August 11, 2023

To,
Dy. General Manager
Department of Corporate Services,
BSE Ltd.,
P. J. Towers, Dalal Street,
Fort, Mumbai – 400 001

To,
The Manager – Listing,
National Stock Exchange of India Ltd.,
Plot No. C/1, G Block,
Bandra Kurla Complex,
Bandra (E), Mumbai – 400 051

Ref: Scrip Code: 532296 Ref: Scrip Name: GLENMARK

Dear Sirs,

Sub: Investor Presentation

Pursuant to Regulation 30 of the SEBI (Listing Obligations and Disclosure Requirements) Regulations, 2015, we are enclosing the Investor Presentation – Q1 FY 23-24.

You are requested to take the same on record.

Thanking You.

Yours faithfully,

For Glenmark Pharmaceuticals Limited

Harish Kuber Company Secretary & Compliance Officer

Encl: As above

Glenmark Pharmaceuticals Ltd.
Investor Presentation: Q1 FY24



Disclaimer

This presentation has been prepared by Glenmark Pharmaceuticals Ltd. The information, statements and analysis made in this presentation describing Company's or its affiliates' objectives, projections and estimates are forward looking statements. These statements are based on current expectations, forecasts and assumptions that are subject to risks and uncertainties which could cause actual outcomes and results to differ materially from these statements depending upon economic conditions, government policies and other incidental factors. No representation or warranty, either expressed or implied, is provided in relation to this presentation. This presentation should not be regarded by recipients as a substitute for the exercise of their own judgment. The Company undertakes no obligation to update or revise any forward-looking statements whether as a result of new information, future events or otherwise.

Glenmark's vision has guided its journey over the last two decades

Glenmark Group, today



Leading

Consolidated revenues in FY23: ₹ 129,901 mn

14th largest¹ and amongst the **fastest growing** in the Indian market

15th largest² generic company by prescriptions filled in the USA

5th largest³ Indian generic company in Europe

~10 million⁴ COVID patients globally prescribed with FabiFlu[®] (favipiravir)



Integrated

End-to-end R&D capabilities: API, generic formulations (conventional & complex), specialty and NME

14 manufacturing facilities across formulations and API in 4 continents

4 R&D centers covering the entire value chain

Spin-off, IPO of API business →
Glenmark Life Sciences Ltd.



Research-led

Initiated **NME research** in 2002; signed **~\$300 mn** worth of outlicensing deals since

Spun-off biologics research in to US-based biotech → Ichnos Sciences, Inc.

6 innovative assets in clinical development across the group

Ryaltris®: first global specialty brand launched in multiple markets

Multiple "first in the world" and "first in market" launches across regions (e.g. remogliflozin, Ryaltris®)



Global

Global diversified formulations business built organically with commercial presence in 80+ countries

~55% contribution to revenue coming from branded markets⁵

Dermatology, Respiratory, Oncology: clear focus on three core therapeutic areas globally

Numerous ongoing **global partnerships** with leading companies such as Hikma, Almirall, etc.

3. As per IQVIA MAT March 2023

Strategic restructuring for sharper focus on our three businesses









Primarily focused on building a global formulation business with branded, generics, and OTC segments in therapy areas of Dermatology, Respiratory and Oncology



Focused on manufacturing and marketing of API products across all major markets globally



(US based; 100% subsidiary)

Innovation biotech company focused on development of novel biological molecules as potential treatment options for Oncology

Committed to Sustainability across all our operations globally







Become carbon neutral by 2030*

Achieve water neutral operations by the year 2025**

Zero waste to landfill at all our plant locations by the year 2027

16 global safety programs by 2023

Aspire to impact 3 million lives by 2025

Deepen global presence and deliver quality affordable in new markets

Continue focus on gender equality and diversification

Maintain an ethical business culture to drive robust governance practices beyond compliance

Continue maintaining high quality products and product transparency

Greenhouse Gas (GHG) emission targets certified by the Science Based Targets initiative (SBTi) – 2nd Indian Pharmaceutical company to receive this approval

^{*} Covers Scope 1 and Scope 2 emissions only

^{**} for GPL only (excluding GLS)

Q1 FY24 Snapshot

- Revenues from Operations at Rs. 34,016 Mn with a growth of 22.5% YoY
- **EBITDA of Rs. 6,312 Mn with EBITDA margin of 18.6%**

"We had yet another strong quarter both in terms of revenue and operating margins. The robust growth in sales was led by our branded markets in RoW region. Our Europe business performed significantly well on the back of a strong generics portfolio and continued gains in market share, in our leading respiratory brands. Our North America business remained stable, and our India business continued to significantly outperform industry growth rates. We also had our GHG emission targets certified by the Science Based Targets initiative (SBTi) giving us an impetus to further pursue our ESG goals, while also benchmarking us at a global scale. Going forward our goal remains to sustain the momentum, as RYALTRIS® continues to meaningfully contribute across all the covered markets. We also remain on track to achieve our objectives for FY24."

Glenn Saldanha Chairman and Managing Director Glenmark Pharmaceuticals Ltd.

- > Consolidated Revenue of Rs. 34,016 Mn; growth of 22.5% YoY
 - Europe Business growth of 73.7% YoY
 - ROW Business growth of 30.4% YoY
 - North America Business growth of 22% YoY
- **EBITDA** of Rs. 6,312 Mn; YoY growth of 46.2%
 - EBITDA Margin of 18.6%
- R&D expenses of Rs. 2,838 Mn (8.3% of sales)
 - Ichnos spend of USD 17.2 Mn in Q1 FY24
- Reported Net Profit of Rs. 1,731 Mn
- Capex of Rs. 1,275 Mn in Q1 FY24

Consolidated Revenues from Operations – Q1 FY24

First Quarter ended June 30

Fourth Quarter ended March 31

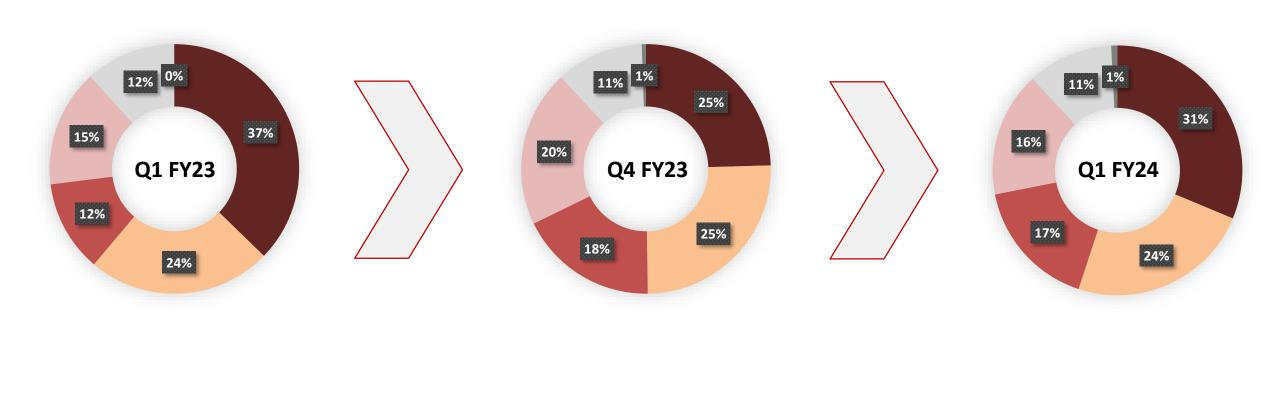
Rs Mn	FY 2023-24	FY 2022-23	YoY Growth (%)	FY 2022-23	QoQ Growth (%)
India		10,352	2.8%	8,284	28.5%
North America	8,085	6,628	22.0%	8,507	-5.0%
Europe	5,732	3,300	73.7%	6,078	-5.7%
Rest of the World ¹	5,512	4,226	30.4%	6,856	-19.6%
API	3,769	3,251	16.0%	3,831	-1.6%
Total	33,740	27,757	21.6%	33,555	0.6%
Other Revenue	276	16	1616.9%	183	51.1%
Consolidated Revenue	34,016	27,773	22.5%	33,737	0.8%

Asia, Middle East and Africa, Russia + CIS, and Latin America
 Average conversion rate in 3M FY 2023-24 considered as INR 82.15 / USD 1.00
 Average conversion rate in 3M FY 2022-23 considered as INR 76.98 / USD 1.00
 USD figures are only indicative

Revenue Distribution by Key Geographies

India

North America



Europe

ROW

API

Other Revenue

P&L Highlights

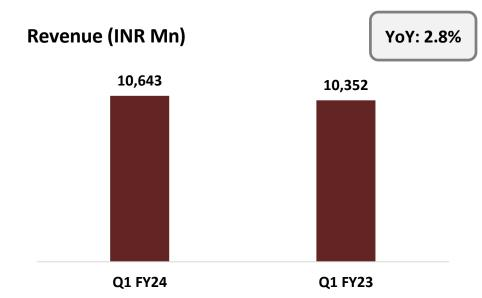
Rs. Mn	Q1 FY24	Q1 FY23	% YoY	Q4 FY23	% QoQ
Revenues from Operations	34,016	27,773	22.5%	33,737	0.8%
EBITDA	6,312	4,316	46.2%	6,050	4.3%
EBITDA margin (%)	18.6%	15.5%		17.9%	
Other Income (exp)	209	1,832		(402)	
Exceptional gain (loss) ²	(520)			(7,997)	
Profit Before Tax (PBT)	3,334	4,081		(4,908)	
PBT Margin (%)	9.8%	14.7%			
Тах	1,603	1,969		(876)	
Tax rate (%)	48.1%	48.3%			
Profit After Tax (PAT) ¹	1,731	2,111		(4,031)	
EPS (Rs)	5.31	6.82		(15.18)	
R&D	2,838	2,979	-4.7%	3,363	-15.6%
R&D (% to sales)	8.3%	10.7%		10.0%	

India

47% contribution from Chronic therapeutic segments

Continuous outperformance compared to industry

- Glenmark's India business grew by 13.1% compared to the overall industry growth of 10.3%¹
- 9 brands in the IPM Top 300 Brands in the country¹
- Ranked 2nd in both the Respiratory and the Dermatology segments
- Increase in market share for Glenmark across key therapeutic areas in Q1 FY24
- Expect business growth to remain stable in-spite of a recent slowdown in certain acute segments of the industry, such as Respiratory and Anti-Infectives
- 20%+ growth in the Glenmark Consumer Care segment

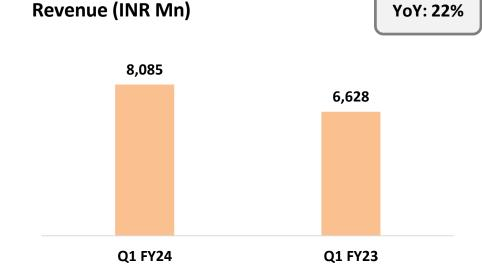




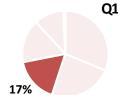
YoY Growth of 22%

Filed 2 ANDAs in Q1 FY24

- Launched Clindamycin Hydrochloride Capsules USP, which was approved in the previous quarter
- Plans to file 2-3 applications in the forthcoming quarter and a total of 10-12 ANDAs in FY24
- 183 generic products authorized for distribution in the U.S. market¹
- Currently 50 applications pending in various stages of the approval process with the US FDA, of which 21 are Paragraph IV applications¹



Europe

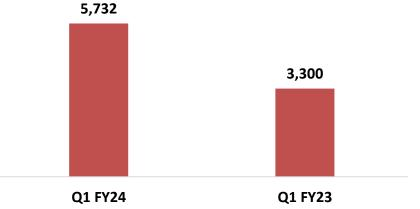


High double digit growth in Western Europe markets

Continued strong uptake in the Respiratory portfolio

- Growth was driven by an uptick in the base business as well as new product launches during the quarter
- The UK recorded strong growth on the back of key launches in the generics business
- Strong uptake in Soprobec® across markets
- Ryaltris® continues to exhibit strong growth across markets in which both Glenmark and partner Menarini have launched the product
- Salmex® / Asthmex® continues to sustain its market share, both, in terms of volume as well as value, across the CEE markets





ROW (Asia, MEA, Russia+CIS, LATAM regions)

Strong growth across all sub-regions

Respiratory remains key contributor to sales across regions

Key Highlights

Russia+CIS

- Glenmark Russia business recorded growth of 33.8% and 17.1% respectively in value¹
- Launched Ascoril LS to further consolidate its leadership position in the Expectorants market

Asia

- Recorded 14% growth in secondary sales driven by markets like the Philippines and Vietnam
- Ryaltris® was launched by Glenmark in the Malaysian market in Q1 FY24

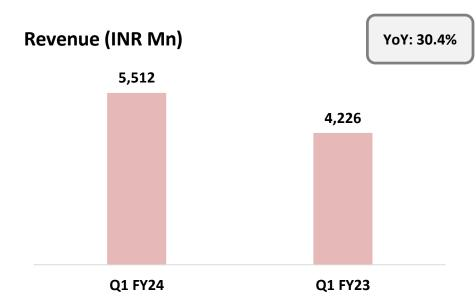
MEA

- Recorded 20%+ growth in sales during Q1 FY24
- Ryaltris® launched in Saudi Arabia in Q1 FY24; expected to further drive growth in the Respiratory segment

LATAM

13

- Glenmark Brazil achieved 25%+ growth in the covered market; respiratory is key contributor
- Glenmark's Mexico business growing by ~25% in value and ~15%+ in units¹

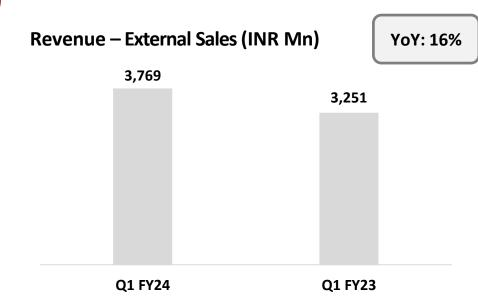


API business - Glenmark Life Sciences

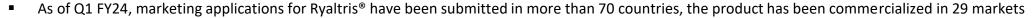
Consolidated sales (including captive sales) growth of 18% YoY

CDMO revenues almost doubled with 91.3% YoY

- External sales in Q1 FY24 were at Rs. 3,769 Mn recording a growth of 16% YoY
- Steady growth momentum across regulated as well as emerging markets in the generics business
- DMF/CEPs filing continued across major markets in Q1 FY24, taking the total cumulative filings to 476
- Detailed engineering work has started for the construction of 200 KL in phase 1 at Solapur;
 initially total capacity of ~500KL will be operational by FY26



Respiratory Strategy – Creating Global Scale



- Menarini, Glenmark's partner in the EU, intends to launch the product in additional EU markets in FY24 and consolidate its position in the markets where the product has been already launched
- Hikma, Glenmark's commercial partner in the USA, continued to see strong new prescriptions and repeat prescriptions growth as the allergy season progressed in the country
- Grand Pharmaceutical (China) Co. Ltd., Glenmark's partner in Mainland China, aims to complete the on-going Phase 3 study in China and submit the marketing authorization application in the second half of FY24
- Below are the value market shares of Ryaltris® across key geographies¹:
 - ➤ Australia 18.1%
 - ➤ South Africa 15.2%
 - Czech Republic 25%
 - ➢ Poland − 7.6%
 - ➤ Italy 10.2%



Ryaltris McTabash

William Induction

William Induc

Ryaltris®

- Clinical trial ongoing for generic Flovent pMDI; Expect to file in FY24
- Plan to file at least one more generic respiratory pMDI in the US in FY24 and continue filing momentum beyond FY24

Innovative R&D Pipeline

GRC 54276

HPK1 Inhibitor

- Currently being developed as an orally administered immunotherapeutic agent for patients with solid tumors; demonstrated substantial anti-tumor effects in pre-clinical studies when administered alone, which is further enhanced when administered in combination with currently available immunotherapy
- GRC 54276 is currently being evaluated in the First in Human (FIH) Phase 1 clinical study (GRC 54276-101).
 Part 1a monotherapy phase of the study is ongoing in India since July 2022 and no dose limiting toxicities have been observed.
- Based on the Phase 1 IND approvals received from DCGI and the U.S. FDA in Q4 FY23, the Phase 1 Part 1b combination study of GRC 54276 with pembrolizumab and atezolizumab was initiated in India in Q1 FY24. Initiation of the study in the US is planned in Q2 FY24

GRC 39815

RORyt Inhibitor

- Currently being evaluated as an inhaled compound for the possible treatment of Chronic Obstructive
 Pulmonary Disorder (COPD)
- Currently under Phase 1 clinical development study in the U.S.

Ichnos Sciences is a Clinical-Stage Biotechnology Company at the Forefront of Innovation in Oncology

Fully Integrated Biotech

- Global footprint: the U.S. and Switzerland
- Fully owned by Glenmark, with plans to expand the investor base in the future
- Accomplished management team with proven track record
- Core capabilities in biologics (discovery, antibody engineering, CMC, clinical development and regulatory affairs)

Deep and Broad Pipeline

- Focus on immune cell engagers/modulators
- Disease-centric
- Broad first-wave multispecific oncology pipeline with five programs, including clinical-stage programs: T cell engager
 in multiple myeloma (ISB 1342) and a myeloid cell modulator (ISB 1442)
- Beyond oncology, pipeline of potential first-in-class therapeutics addressing autoimmune diseases available to out-license

Novel BEAT®* Platform

- Proprietary BEAT® antibody engineering platform* represents the discovery engine to sustain innovation and drive long-term growth:
- + Next-generation multispecific immune cell engager/modulator antibodies that can engage multiple targets simultaneously

...ichnos...

Ichnos is Advancing a Differentiated Pipeline with Potential First – and Best-in-Class Assets

Ichnos Oncology Pipeline - First Wave Focuses on T-Cell Engagers and Macrophage Modulators

Molecule Phase/Status **Lead Indication** Mechanism/Class Relapsed/Refractory Multiple ISB 1342 Phase 1 Myeloma; T-ALL is also under CD38 x CD3 BEAT® 1.0 bispecific antibody¹ consideration Relapsed / Refractory Multiple ISB 1442 CD38 x CD47 BEAT® 2.0 Phase 1 Myeloma; Phase 1 study in AML is bispecific antibody planned by early 2024 ISB 2001 Relapsed / Refractory Multiple BCMA x CD38 x CD3 Phase 1 Myeloma TREAT™ trispecific antibody ISB 2004 BEAT® 2.0 Hematological Malignancies / Discovery bispecific antibody Solid Tumours ISB 2301 Discovery Solid Tumours NK-cell engaging multispecific platform

Ichnos to Out-License Assets in Autoimmune (AI) Disease

Molecule Mechanism/Class	Potential Indications	Phase	Status
ISB 880 (ALM 27134) IL-1RAP Antagonist Monoclonal Antibody	Autoimmune Diseases	Phase 1	Licensed to Almirall S.A. in December 2021. Dosing of participants in the Phase 1 study was announced by Almirall in September 2022
ISB 830 Telazorlimab OX40 Antagonist Antibody	Atopic Dermatitis	Phase 2b	Successfully completed a Phase 2b study in Atopic Dermatitis. Exploring partnership(s)
	Other Al diseases, including RA	U.S. IND for Rheumatoid Arthritis and other autoimmune indications is active	

Glenmark invested USD 17.2 Mn in Q1 FY24, compared to USD 21.8 Mn in Q1 FY23, and USD 24 Mn in Q4 FY23

Key Objectives of Financial Year 2024

- 1 Consolidated revenue growth: 10-11%
- Consolidated R&D investment: 8-8.5% of total sales
- 3 Consolidated EBITDA margin: 19-20%+
- 4 Consolidated Capex: INR 6-7 Bn
- Priority to enhance free cash generation for further debt reduction
- 6 Close at least 1 out-licensing deal in innovation pipeline

Thank You



https://glenmarkpharma.com/