

July 26, 2023

То	То
Listing Department	Listing Department
BSE Limited,	National Stock Exchange of India Limited,
Phiroze Jeejeebhoy Towers,	Exchange Plaza, 5th Floor,
Dalal Street, Fort,	Plot no. C/1, G Block,
Mumbai - 400 001	Bandra Kurla Complex, Bandra (E),
	Mumbai - 400 051
Scrip Code: 539658	Scrip Code: TEAMLEASE

Dear Sir/Ma'am,

- **Sub:** TeamLease Services Limited (TeamLease/the Company) Investor Presentation on Financial Results for Q1'FY24
- **Ref:** Regulation 30 and Regulation 46 of the SEBI Listing Obligations and Disclosure Requirements (LODR) Regulations, 2015

In compliance with the provisions of Regulation 30 of the SEBI LODR Regulations, 2015 please find enclosed 'Investor Presentation Q1'FY24' towards Financial Results update for Q1'FY24 for TeamLease Services Limited.

Further, in compliance with the provisions of Regulation 46 of the SEBI LODR Regulations, 2015 we shall upload the above on our Company's website <u>https://group.teamlease.com/</u> for information of our Shareholders/Public.

This is in furtherance of our intimation dated July 11, 2023 pertaining to Conference Call with Investors on Q1'FY24 Results.

Kindly take the above said information on record as per the requirement of SEBI LODR Regulations, 2015.

Thanking You. Yours faithfully, For **TeamLease Services Limited**

Alaka Chanda Company Secretary and Compliance Officer Encl: As above





https://group.teamlease.com | Wednesday, July 26, 2023







Key Performance Highlights

Q1FY24

01

At the group level, revenue grew 7% QoQ and 16% YoY. Drop in sequential EBITDA is on account of NEEM headcount loss, seasonality in Edtech and core employee annual hikes.

03

04

02

General Staffing: We have added net ~13k headcount in Q1FY24 taking the total billable headcount to ~2.37 lakhs. Staffing revenue grew 8% QoQ and 18% YoY. DegreeApprenticeship(DA):Traineeheadcountdroppedby~8kinQ1FY24onaccountofdiscontinuanceoftheNEEMprogram.Weexpectbalance~10ktraineestoattritebyQ3FY24.

Specialised Staffing: Despite headwinds in IT industry, we have sustained revenues and profits with a diversified portfolio of captives and services companies.

HR Services: Seasonality in the EdTech business has impacted the revenues and profits of the segment for Q1FY24.

05

06

120 new logos got added during the quarter





*All Numbers are in ₹ Crores except for margins

Standalone Performance	Q1FY24	Q4FY23	QoQ %	Q1FY23	ΥοΥ %
Total Revenue	1,972	1,804	9%	1,630	21%
Operating Revenue	1,954	1,791	9%	1,616	21%
EBITDA (before exceptional)	19	21	-8%	14	39%
EBITDA margin	1.0%	1.2%		0.9%	
PBT (before exceptional)	28	26	10%	23	20%
PBT margin	1.4%	1.4%		1.4%	
PBT (after exceptional)	28	23	21%	23	20%
Profit after Tax	27	22	24%	23	18%
PAT margin	1.4%	1.2%		1.4%	
EPS (Basic and Diluted) - Rs.	16	13		14	
Consolidated Performance	Q1FY24	Q4FY23	QoQ %	Q1FY23	ΥοΥ %
Headcount	2,87,820	2,82,450	2%	2,94,907	-2%
Total Revenue	2,186	2,037	7%	1,892	16%
Operating Revenue	2,172	2,027	7%	1,879	16%
EBITDA (before exceptional)	26	34	-22%	25	4%
EBITDA margin	1.2%	1.7%		1.3%	
PBT (before exceptional)	26	29	-10%	28	-7%
PBT margin	1.2%	1.4%		1.5%	
PBT (after exceptional)	26	26	-2%	28	-7%
Profit after Tax	26	24	6%	27	-3%
PAT margin	1.2%	1.2%		1.4%	
EPS (Basic and Diluted) - Rs.	16	14		16	

4

Consolidated Segment Results



*All Numbers are in ₹ Crores except for margins

Particulars	Q1FY24	Q4FY23	QoQ %	Q1FY23	YoY %
Revenue:					
General Staffing and Allied Services	2,002	1,854	8%	1,704	18%
Specialised Staffing Services	140	140	0%	144	-3%
Other HR Services	29	34	-13%	31	-5%
Total Income from Operations	2,172	2,027	7%	1,879	16%
EBITDA:					
General Staffing and Allied Services	25	29	-12%	27	-5%
Specialised Staffing Services	9	9	2%	13	-26%
Other HR Services	(1)	4		0	
Total EBITDA	26	34	-22%	25	4%
EBITDA Margin					
General Staffing and Allied Services	1.26%	1.55%		1.56%	
Specialised Staffing Services	6.69%	6.54%		8.77%	
Other HR Services	-2.49%	11.77%		0.70%	

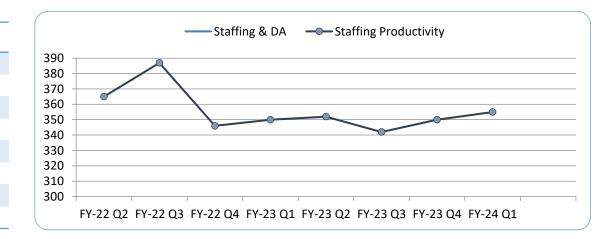


Headcount & Productivity

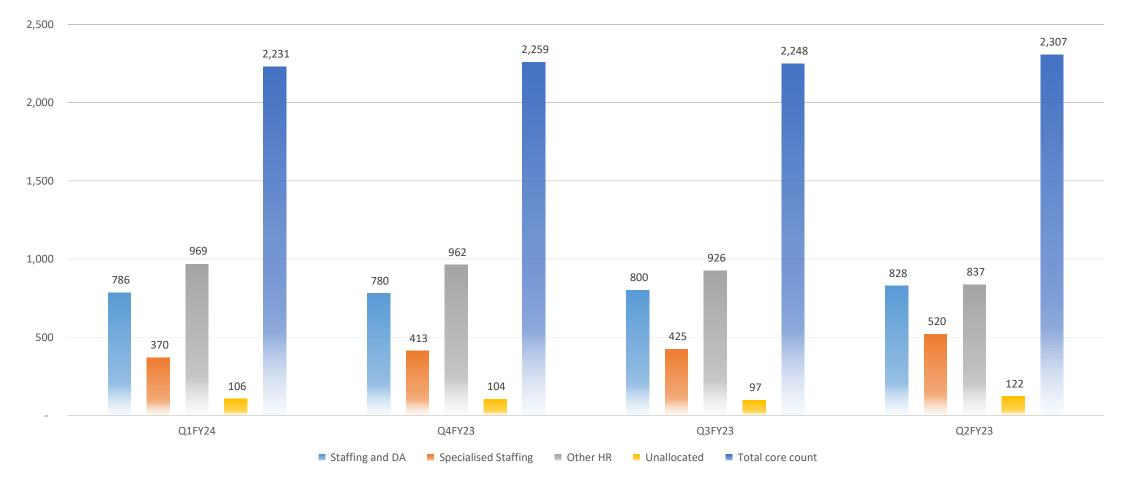
Quarter	General Staffing Associates	DA	Specialized Staffing	Total Headcount
FY-22 Q2	1,74,075	68,448	8,713	2,51,236
FY-22 Q3	1,89,560	74,800	9,140	2,73,500
FY-22 Q4	1,94,650	81,110	9,470	2,85,230
FY-23 Q1	2,08,260	76,847	9,800	2,94,907
FY-23 Q2	2,12,969	79,592	8,883	3.01.444
FY-23 Q3	2,15,000	59,000	9,100	2,83,100
FY-23 Q4	2,23,500	50,350	8,600	2,82,450
FY-24 Q1	2,36,900	42,600	8,320	2,87,820

FTE Productivity – Staffing and DA

Quarter	Headcount	Core Employees	Productivity
FY-22 Q2	242523	662	365
FY-22 Q3	264360	682	387
FY-22 Q4	275760	794	346
FY-23 Q1	285107	813	350
FY-23 Q2	292561	828	352
FY-23 Q3	274000	800	342
FY-23 Q4	273850	780	350
FY-24Q1	279500	786	355



Break-up of core headcount



© TeamLease Services Limited | Company Private & Confidential



Company Profile

TeamLease Services is one of India's leading human resource company offering a range of solutions to 3500+ employers for their hiring, productivity and scale challenges. A Fortune India 500 company listed on the NSE & BSE, TeamLease has hired 20 lakhs+ people over the last 22 years. One of India's fastest growing employers, TeamLease also operates India's first Vocational University and India's fastest growing PPP Degree Apprenticeship Program. The Company offers solutions to large, medium and small clients across the 3Es of employment (over 2.4 lakhs employees), employability (over 5.5 lakhs students) and Ease-of-Business 1000 employers). doing (over In FY2015, TeamLease rolled out DA (Degree Apprenticeship) to provide on-the-job training to apprentices.





Our Services



General Staffing



IT Staffing



Telecom Staffing



Hiring



Compliance and Payroll Services



Degree Apprenticeship (DA)



Learning Services



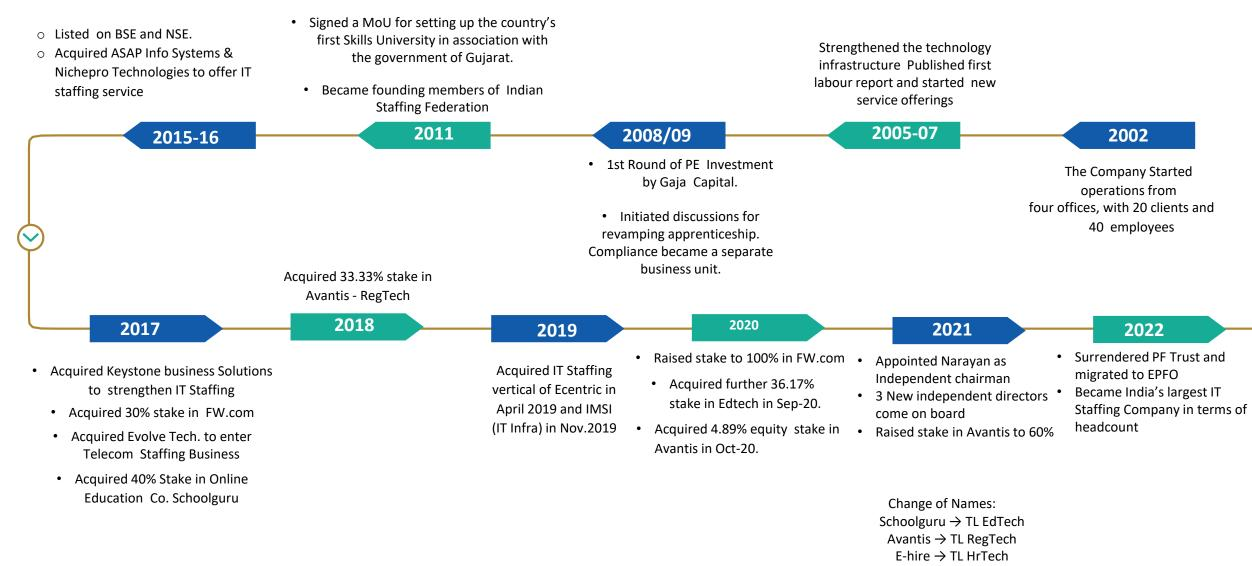
Skill University

TeamLease Overview



Our Journey

11





Our Board of Directors



Manish Sabharwal Executive Vice-Chairman



Ashok Reddy Managing Director & CEO




Narayan Ramachandran Non-Executive Chairman and Lead Independent Director



Latika Pradhan Independent Director & AC Chairperson



V. Raghunathan Independent Director



Zarir Batliwala Independent Director



Rituparna Chakraborty * Non-Executive Director



Mekin Maheshwari Independent Director



Subramaniam Somasundaram Independent Director



Meenakshi Nevatia Independent Director

*Executive Director till May 31, 2023

12



Our Vision



Vision

Our Long term philosophy and goals are best reflected by our purpose of "Putting India to Work"



Our contribution

Our vision has been at the forefront of our existence, helping us employ, **"One Indian"** every 5 minutes over the past many years.



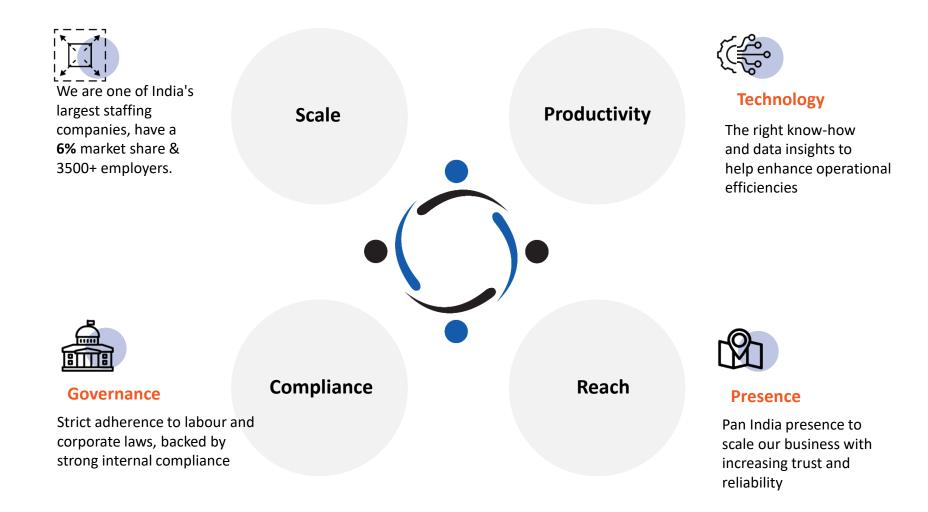
The Future that we

see

Our goal is to become the largest Private sector employer of India, largest staffing company in the world by headcount.

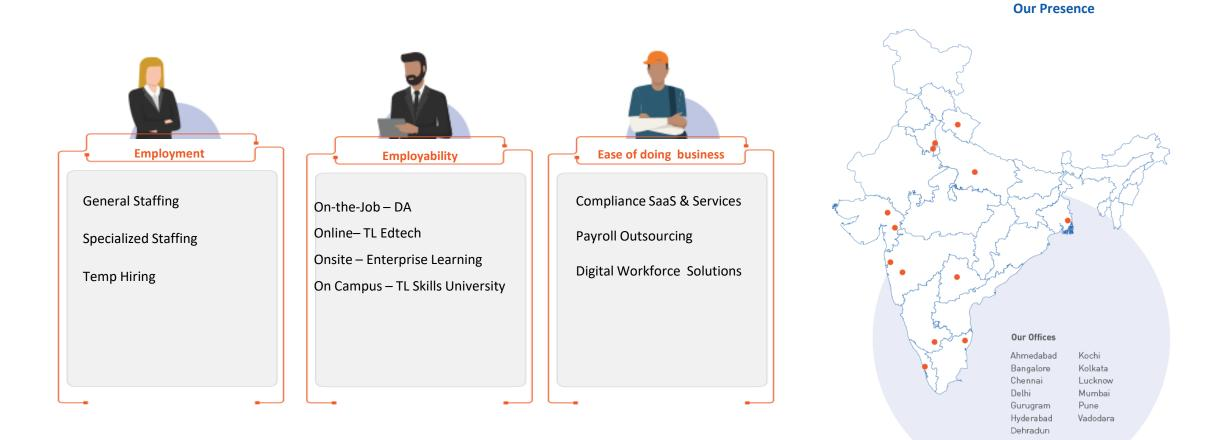


Key Value Drivers





Our Business Focus Areas






Our Strategy




Growth



Margin Expansion



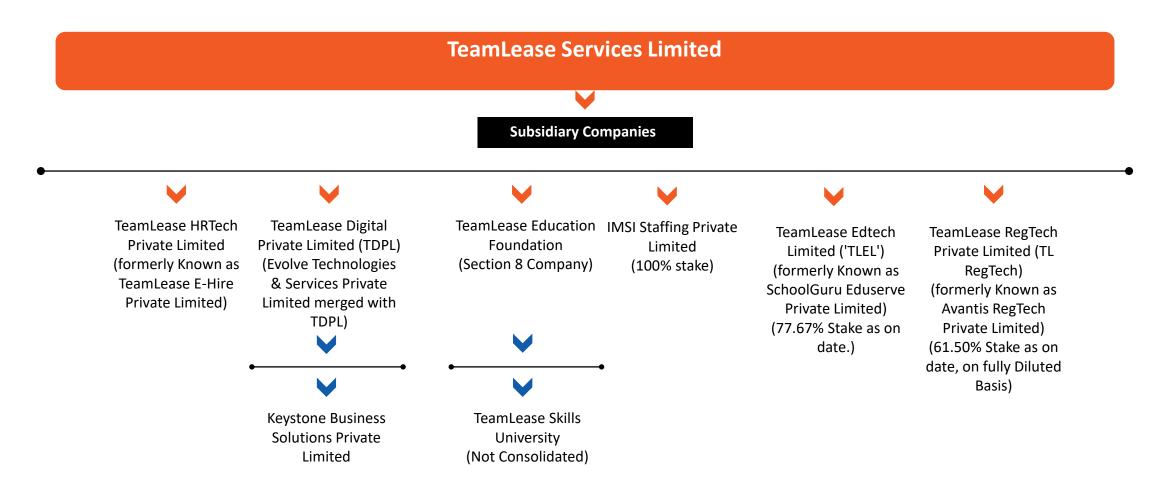
Capital Frugality



Governance

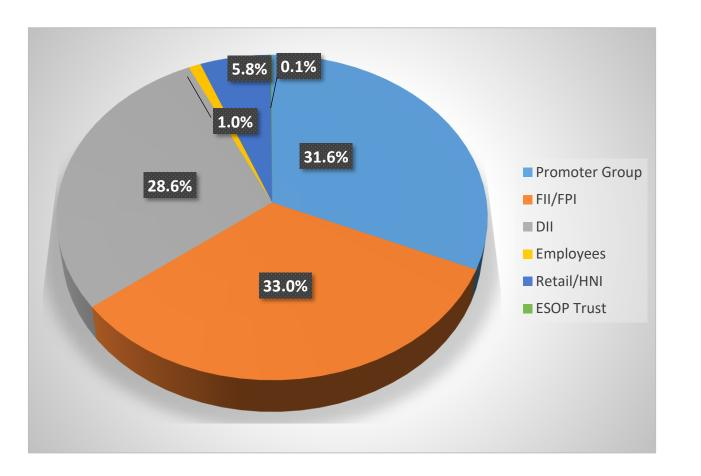


TeamLease Group Structure





Shareholding Structure





Disclaimer

This presentation has been prepared by TeamLease Services Limited ("Company") solely for information purposes without any regard to any specific objectives, financial situations or informational needs of any particular person. This presentation may not be copied, distributed or disseminated, directly or indirectly, in any manner. Failure to comply with this directive may result in a violation of the applicable law in certain jurisdictions. By reviewing this presentation, you agree to be bound by the restrictions contained herein, and to maintain absolute confidentiality, regarding the information disclosed in these materials.

This presentation does not constitute or form part of and should not be construed as, directly or indirectly, any offer or invitation or inducement to sell or issue, or any solicitation of any offer to purchase or subscribe for, any securities of the Company by any person in any jurisdiction, including in India, nor shall it or any part of it or the fact of its distribution form the basis of, or be relied on in connection with, any investment decision or any contract or commitment therefor.

This presentation contains statements that constitute forward looking statements. These statements include descriptions regarding the intent, belief or current expectations of the Company or its directors and officers with respect to the results of operations and financial condition of the Company. These statements can be recognized by the use of words such as "expects", "plans", 'will", "estimates", "projects", or other words of similar meaning. Such forward-looking statements are not guarantees of future performance and involve risks and uncertainties, and actual results may differ materially from those in such forward-looking statements as a result of various factors and assumptions which the Company believes to be reasonable in light of its operating experience in recent years. The risks and uncertainties, regarding fluctuations in earnings, our ability to manage growth, competition, government policies, regulations, etc. The Company does not undertake any obligation to revise or update any forward-looking statement that may be made from time to time by or on behalf of the Company including to reflect actual results, changes in assumptions or changes in factors affecting these statements. Given these risks, uncertainties and other factors, viewers of this presentation are cautioned not to place undue reliance on these forward-looking statements

This presentation is not a complete description of the Company and may not be all inclusive and may not contain all of the information that you may consider material. The information contained in this presentation has not been independently verified. No representation, warranty, guarantee or undertaking, express or implied, is or will be made as to, and no reliance should be placed on, the accuracy, completeness, correctness or fairness of the information, estimates, projections and opinions contained in this presentation. Viewers of this presentation must make their own assessment of the relevance, accuracy and adequacy of the information contained in this presentation and must make such independent investigation as they may consider necessary or appropriate for such purpose. Such information and opinions are in all events not current after the date of this presentation. Further, past performance is not necessarily indicative of future results. Any opinions expressed in this presentation, or the contents of this presentation are subject to change without notice. This presentation should not be construed as legal, tax, accounting, investment or other advice.

Any person placing reliance on the information contained in this presentation or any other communication by the Company does so at his or her own risk and none of the Company nor any of its affiliates, advisers or representatives, any placement agent, promoters or any other persons that may participate in any offering of any securities of the Company shall have any responsibility or liability whatsoever, whether arising in tort, contract or otherwise, for any errors, omissions, insufficiencies or inaccuracies in such information or opinions or for any loss, cost or damage suffered or incurred howsoever arising, directly or indirectly, from any use of this presentation or its contents or otherwise in connection with this presentation.

This presentation has not been and will not be registered as a prospectus with any Registrar of Companies in India. This presentation is not a prospectus, a statement in lieu of a prospectus, an offering circular, an advertisement, a private placement offer letter or an offer document under the Companies Act, 2013 and the rules made thereunder, the Securities and Exchange Board of India (Issue of Capital and Disclosure Requirements) Regulations, 2009, as amended, or any other applicable law.



THANK YOU

BSE: 539658 | NSE: TEAMLEASE | ISIN: INE985S01024 | CIN: L74140KA2000PLC118395

https://group.teamlease.com | Wednesday, July 26, 2023