



Date: 22.05.2024

To
Department of Corporate Services,
BSE Limited,
PJ Towers, Dalal Street,
MUMBAI - 400001

To National Stock Exchange of India Limited, Exchange Plaza, Bandra Kurla Complex, Bandra (E), MUMBAI - 400051

Dear Sir/Madam,

**Sub: Investor Presentation** 

Ref: BSE Scrip Code: 539302, NSE Symbol: POWERMECH

Pursuant to Regulation 30 of the SEBI (LODR) Regulations, 2015, we are enclosing herewith, the Investor Presentation on Q4 FY24 Audited Financial Results.

The presentation is also uploaded on the website of the Company at www. powermechprojects.com

This is for your information and for dissemination to the general public at large.

Regards,
For Power Mech Projects Limited

Mohith Kumar Khandelwal Company Secretary

Encl: A/a

CELEBRATING 25 YEARS OF UNLIMITED GROWTH







Regd. & Corporate Office:
Plot No. 77, Jubilee Enclave, Opp. Hitex,
Madhapur, Hyderabad-500081
Telangana, India


CIN: L74140TG1999PLC032156

Phone: 040-30444444
Fax: 040-304444400
E-mail: info@powermech.net
Website: www.powermechprojects.com









# **Power Mech Projects Limited**

Investor Presentation – May 2024





## **Disclaimer**



This investor presentation has been prepared by Power Mech Projects Limited and does not constitute a prospectus or placement memorandum or an offer to acquire any securities. This presentation or any other documentation or information (or any part thereof), delivered or supplied, should not be deemed to constitute an offer.

No representation or warranty, express or implied, is made as to, and no reliance should be placed on, the fairness, accuracy, completeness, or correctness of such information or opinions contained herein. The information contained in this presentation is only current as of its date. Certain statements made in this presentation may not be based on historical information or facts and may be 'forward-looking statements', including those relating to the general business plans and strategy of Power Mech Projects Limited, its future financial condition and growth prospects, future developments in its industry, and its competitive and regulatory environment, and statements which contain words or phrases such as 'will', 'expected to', 'horizons of growth', 'strong growth prospects', among many others, or similar expressions or variations of such expressions. These forward-looking statements involve a number of risks, uncertainties, and other factors that could cause actual results, opportunities, and growth potential to differ materially from those suggested by the 'forward-looking statements'.

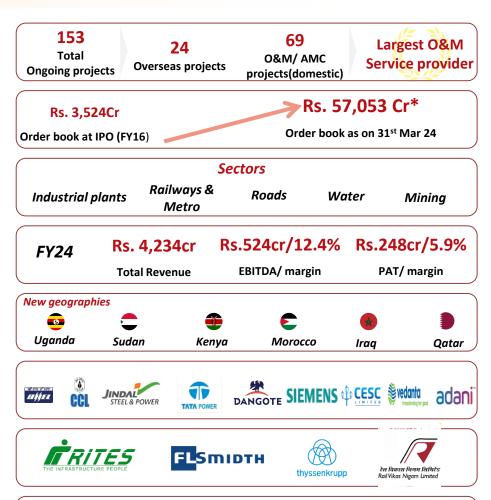
Power Mech Projects Limited may alter, modify, or otherwise change, in any manner, the content of this presentation without obligation to notify any person of such revision or changes. This presentation cannot be copied and disseminated in any manner.

## **Power Mech at a Glance**



A leading industrial services and construction Company providing comprehensive service in power and infrastructure sector

- Comprehensive service provider in power and infrastructure sector
- 2 Significant orderbook scale up since IPO
- Largest service provider in O&M space with backward and Forward integration.
- 4 Consistent track record of growth with stable margins
- Diversified service presence across sectors with Pan India presence and expansion across international geographies
- 6 Long term relationships with Marquee clientele
- **7** Strategic partnerships and JVs
- 8 Professional management team and skilled workforce



Management with strong industry

experience

3

10,946

Manpower base

Q4'FY24

### **Business Overview**

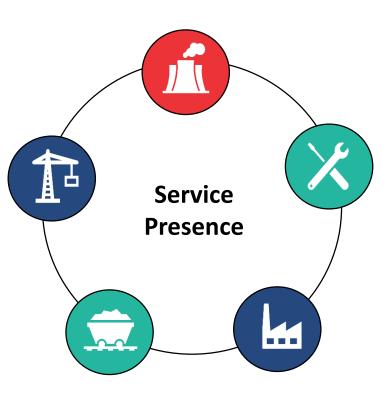




- ☐ Erection, Testing & Commissioning (ETC) of projects in Power, Nuclear, Refinery, Petro Chemicals, Oil & Gas, Steel & Minerals
- ☐ Caters Coal-based Power Plants BTG & BOP works with unit capacities ranging from 150 MW to 800 MW including FGD & SCR.
- ☐ Cross Country Pipelines, Erection of Piping Packages & Tankages

### **Infrastructure Construction**

- ☐ Civil works of Foundations, Decks, Chimney, Cooling Towers, Green Buildings, Coal Handling Plants etc for Power & other Industrial Plants
- ☐ Cater EPC works for Railways & Metro, Roads & Water Projects



## Mining

☐ Development of mine infrastructure, removal of overburden and extraction of coking coal and carry all other activities incidental to coking coal contract mining

# Industrial Services Operation & Maintenance (Domestic & Overseas)

- ☐ Provide comprehensive & integrated O&M services in mechanical, electrical & C&I including control room / desk operations of Power Plants
- Overhauling and Maintenance of Boiler, Turbine & Auxiliaries, R&M of BTG, GTG, CHP, BOP.
- ☐ Global presence in Saudi Arabia, Oman, Kuwait, Bangladesh, Nepal, Bhutan & Nigeria
- ☐ Expanded O&M services footprint to Refinery, Petrochemical, Steel, Drinking Water, Mineral & Material Handling Services.

### Manufacturing & Heavy Fabrication

- ☐ Backward integration to O&M business, advanced manufacturing facility at Noida for service need of Power and Non Power sector
- ☐ Cates to fabrication of heavy structures, large & high-pressure tanks, hydro turbines etc.

## **Established Track Record**







>28.98Lakhs MT
Erection Works



2.57 Lakhs MT
Structural Fabrication works



71,537 MW
unit capacity of the
O&M & AMC



9,262 MW
Commissioned in power sector in overseas markets



69,966 MW

Capacity addition of Boiler, Turbine, Generator and Balance of Plant



15 Lakhs sq. ft.

Completed infra development work within an year at Vizag,



546 Km

Execution of Natural
Gas Cross Country
Pipeline



11.8L inch mts

Of piping at Dangote, Nigeria



**756 TKM** 

Commissioned overhead Electrification works



25.92 Lakhs m<sup>3</sup>

Concreting works carried



220Kv GIS

**Substation** works



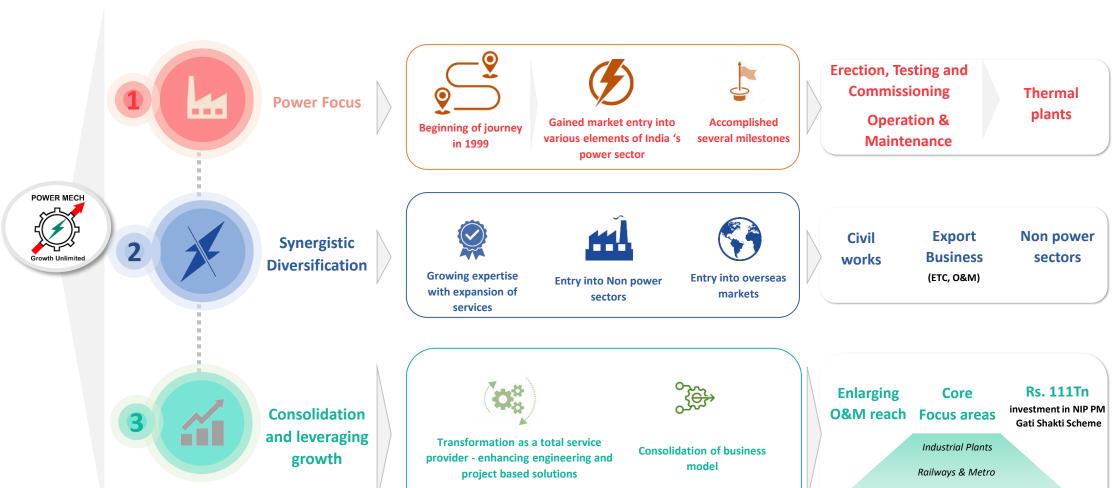
132Kv Lines & 33/11 Kv SS

Commissioned in Assam and MP

## **Journey of 3 decades**



Power Mech has built experience in executing projects in diversified fields in the last 10 years resulting in a better pre-qualification clearance for new projects



Mining

Raods

Water

## **Company's Strengths**

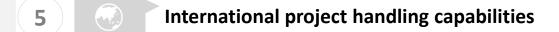














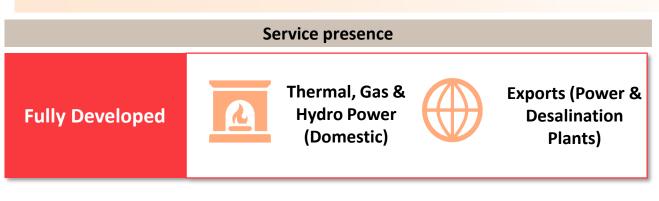
- 7 Strong execution capabilities with experienced management at the helm
- 8 Robust Financials with sustained margins
  - Large talent pool with relevant industry background, diversified skill base



## **Expansion of Operation and Maintenance (O&M) business**



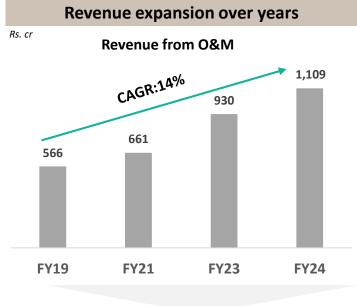
#### **Largest O&M player in the Country, expanding services into other sectors & new horizons**



Partially
Developed

Refinery & Petro
Chemical

Steel
Maintenance



To Be Developed

Water
Projects

Mining
Processing & Cross
Country Pipeline

Long term and sustainable revenues

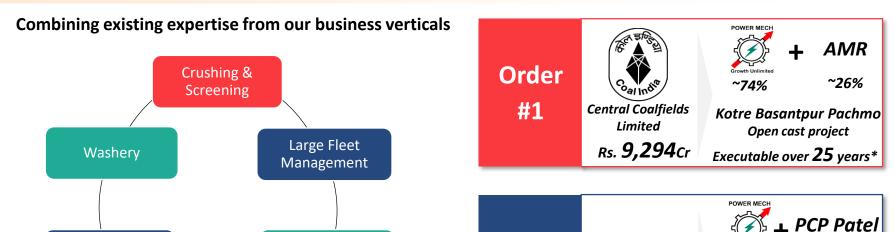
Potentially higher margins

## Mining, Development and Operations order (MDO)

**0&M** 



**Coking Coal Mining – Strategic step in forward integration in line with overall business plan** 





**Coal Handling** 

**Plants** 

**Earth Moving** 

Long term and sustainable revenues

Generating higher margins

Finlarging core competence

Strengthening the already robust orderbook

Order

#2

Steel

Authority of

**India Limited** 

Rs. **30,438**Cr

~74%

~26%

Tasra

Open cast project

Executable over 28 years\*

## **Global Footprint (as a service provider)**



Power Mech has diversified across geographies, hedging risks, protecting margins and enhancing revenue visibility with international presence strengthened by pre-qualification capacity

### Select ongoing overseas projects Completed overseas projects 400 MW Dangote Oil Refinery & Petrochemicals Project, DORC, Nigeria Jordan Morocco Kuwait **Bhutan** Saudi Arabia W UAE Bangladesh Oman Sudan Sri Lanka Ghana 1,800 MW Alba PS5 CCPP, Bahrain 2X660 MW at Rampal, Maitree, **Bangladesh-BIFPCL Existing Geographies**

**New Geographies** 

## **Business Strategy**



Strategic areas				
Backward & Forward integration	Core of business consolidation			
Identifying feasible & rewarding opps.	Identifying EPC¹ contracts in infra segment in Railway, Water Projects, Roads, Urban Infra Development, Energy			
Tie-ups	Foray into Flue- gas desulfurization retrofit via tie ups with EPC and technology players			
Enhancing project execution capabilities	Expanding EPC¹ capabilities in non power sectors, enhancement in HR base and better utilization of assets & timely completion of Projects.			
Expanding O&M profile	Focus on utility thermal power plants and captive power plants, integrating spare parts business, international operations and penetration into non power sector			
Entering value added services	Transformation as a total service provider enhancing engineering and project based solutions			
Digital initiatives	Risk management and productivity improvement with various digital initiatives			
Geographical expansion	Focus on export space with consolidation in overseas business			

...with focus on diversification

**Expanding MDO capabilities** 



### **15** MTPA

Capacity expansion over 10 years



# Sustained Visible revenue

Leveraging ongoing government investment in NIP<sup>2</sup> to drive Power Mech's growth across sectors



### Rs.111 Lakh Crore

Investment under National Infrastructure Pipeline (NIP)

Across sectors

**Industrial Plants** 

Railways & Metro

Energy & power

Roads

Water

Mining

Power Mech is undertaking measures to expand its service offering in other sectors and utilizing the technical knowledge to achieve higher margin contracts

1. EPC – Engineering, Procurement and Construction 2. NIP – National Infrastructure Pipeline

### **Domestic Clients**



#### **Established Relationships with Clients – Domestic Projects**



















































## **International Clients**



### **Established Relationships with Clients – International Projects**



















































### **Board of Directors**





#### Mr. Sajja Kishore Babu (Founder, CMD)

- 37+ years experience in Power and Infrastructure sector
- Serves on Board of subsidiary and joint venture companies
- Holds a Bachelor degree in Mechanical Engineering



#### Ms. Sajja Lakshmi (Non-Executive Director)

- Holds a place in the HR management of the Company and CSR Committee
- Ms Lakshmi is a science graduate who is deeply engaged in social service



#### Mr. Vivek Paranjpe (Independent Director)

- 45+ years experience in leadership roles in India and abroad
- Previous associations include Hewlett Packard, Reliance Industries Ltd
- Holds B.Sc (Honors) from Fergusson College, Pune and Post-Graduate degree from XLRI Jamshedpur



#### Mr. J P Chalasani (Independent Director)

- 40+ years experience in the Indian infrastructure industry
- He is the CEO of Suzlon Energy Limited
- Previous associations include NTPC, Reliance Power, Punj Lloyd and others



#### Mr. M Rajiv Kumar (Non-Executive Director)

- 38+ years experience in BHEL
- Rose to the level of Executive Director, Power Sector, Eastern Region
- Mr Kumar is a graduate in Electrical Engineering



#### Ms. Lasya. Y (Independent Director)

- 16+ years exp. In IT Project Management & & delivery, client engagement, IT strategy, business development
- Holds Post-Graduate in Management from ISB and MS in Electrical and Computer Engineering from the University of Texas

## **Professional and Experienced Management**





#### Mr. S. Rohit (President, BD & Operations)

- Leads Overseas Operations, Business Development, Corporate Strategy and digital initiatives for Power Mech group of companies
- · MBA from University of Oxford & Master's Engineering Management degree from USC



#### Mr. S Kodandaramaiah (Director – BD Non-Board)

- 40+ years experience in power and industry sector related to EPC, Construction, project management, Business Development
- · Previous associations include BHEL, GE



#### Mr. Chandrashekar Chilka (Executive Director Non-Board Project Management)

- 32+ years experience In energy and infrastructure sector
- Previous associations include Tata, Toshiba, NCC Ltd. Adani Power, Wardha Power, Maha Genco and others



#### Mr. K Ajay Kumar (ED - O&M Non-Board)

- 23+ years experience in Operation & Maintenance, Business Development
- Previous associations include Indwell Constructions



#### Mr. G. Srinivasulu (Executive Director Non-Board)

 30+ years experience in the Power Sector dealing in Project & Construction Management, Erection & Commissioning



#### Mr. Anantha Reddy (Sr. VP - Electrical T&D)

- 28+ years experience in Business Development, Project Management & Site Execution of T&D
- MBA in Project Management, B.E.E. (AMIE) Kolkata & Diploma in Electrical Engineering



#### Mr. Arbind Koul (MD Hydro Magus Pvt. Ltd)

- 38+ years experirnce in installing, maintaining, and repairing Hydro Generators and Hydro Turbines
- Past associations include BHEL and BC Hydro British Columbia, Canada



#### Mr. Umesh Mehta (Chief Techno Commercial Officer)

- 40+ years experience in Procurement for Mega Operations & Projects
- Previous associations include Vedanta Ltd., Sterile Industries, Vaaman Engineers (I) Ltd.



#### Mr. Nani Aravind Nallamothu, Chief Financial Officer

- 22+ years of experience in Infra structure & Energy sector
- Previous associations include IJM India Infrastructure Ltd, BSCPL Infrastructure Ltd, GMR Energy Limited, GKC Projects Ltd, Barclays bank PLC & ICICI Bank.



#### Mr. Sibiram Swain – Vice President Project Management

- 39 years of experience in power sector
- He formerly worked as a Principle Engineer for Fichtner & BHEL, where he accomplished many significant projects.



#### Mr. Nannuri Srinivasa Rao (CEO- Africa & Saudi Region)

- 30+ years experience in the power industry
- Previous associations include Shapoorji Pallonji Infra Capital Co Ltd.



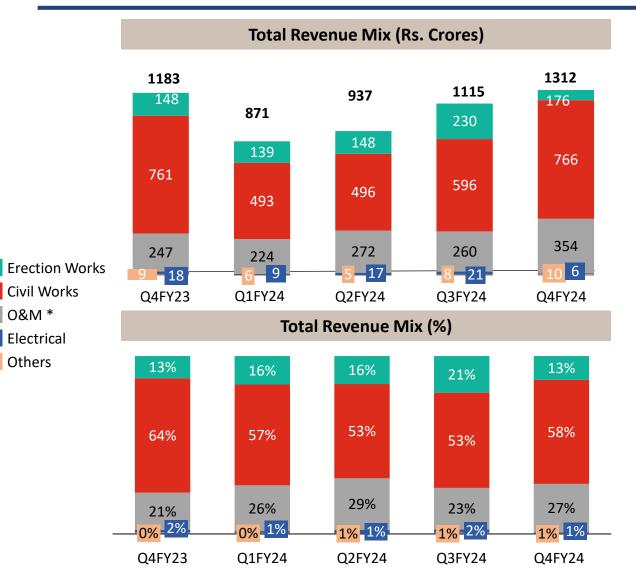
#### Mr. Vijay Kumar Reddy Botta (AVP – Project Management)

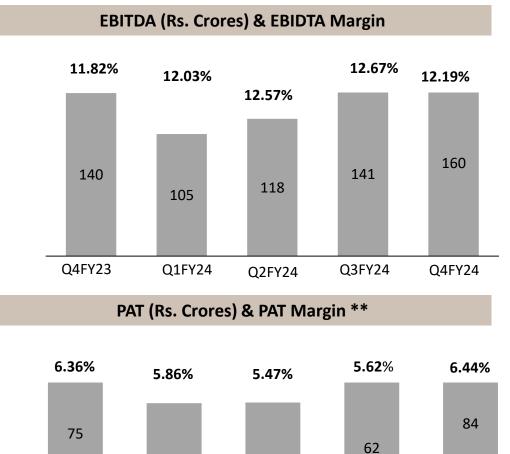
- 20+ years experience in a wide range of projects
- Previous associations include M/s Megha Engineering and Infrastructure Ltd, M/s GVPR Engineering Ltd & M/s Ramky Infrastructure Ltd.



## **Quarterly Performance Analysis**







51

Q2FY24

Q3FY24

51

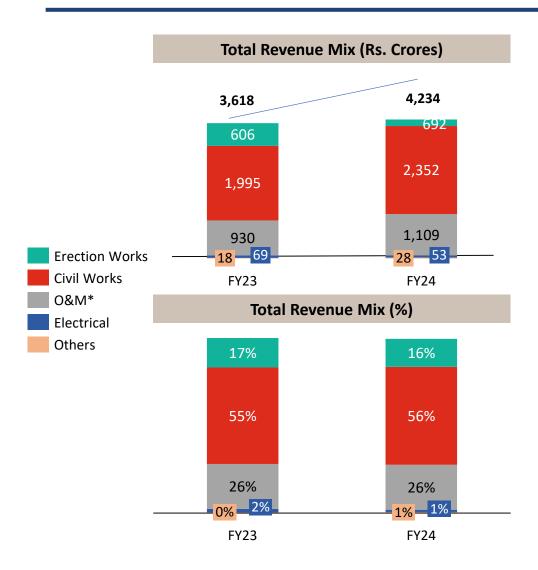
Q1FY24

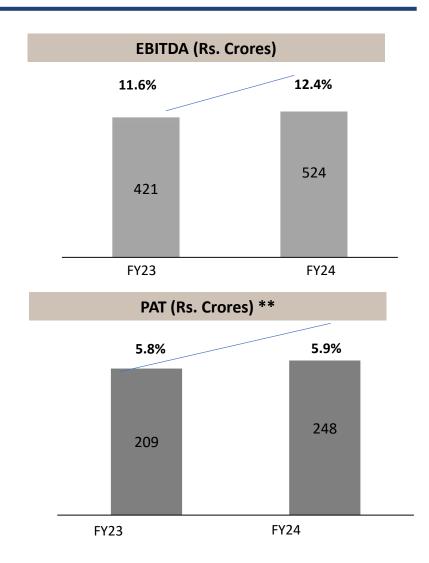
Q4FY23

Q4FY24

## **FY24 Performance**







\*High Margin Service Segment; \*\* PAT after Minority Interest

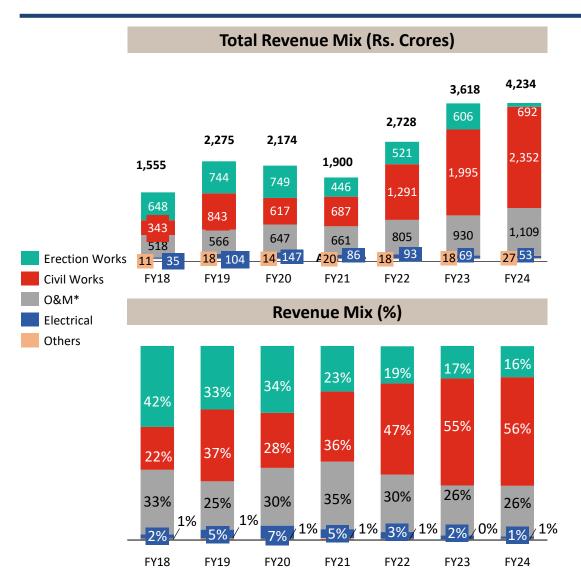
## **Consolidated Profitability Statement**

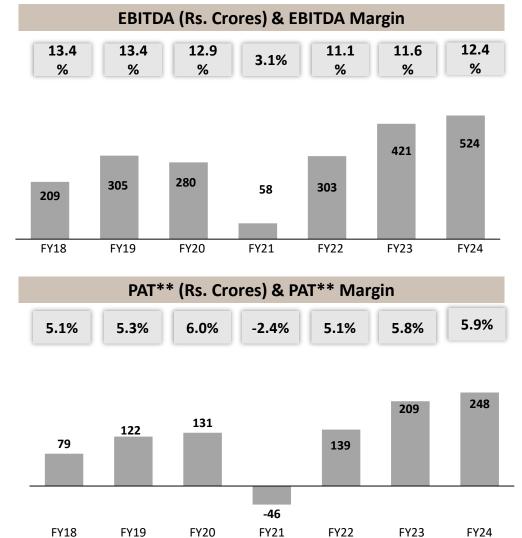


Particulars (Rs. in Cr)	Q4FY23	Q4FY24	YOY	FY23	FY24	YOY
Revenue from Operations	1174.1	1301.5	11%	3,601.2	4,206.7	17%
Other Income	9.1	10.3		17.01	27.8	
Total Revenue	1183.2	1311.8	11%	3618.2	4234.4	17%
Material Consumed	205.1	267.1		519.4	625.4	
Contract Execution Expenses	692.4	706.3		2092.8	2448.8	
Employee Cost	133.7	154.8		542.8	572.8	
Other Expenses	12.1	23.7		42.6	63.6	
EBITDA	139.9	159.9	14%	420.6	523.8	25%
EBITDA Margin	11.82%	12.19%	37bps	11.62%	12.37%	75 bps
Depreciation	12.7	12.1		42.9	44	
EBIT	127.2	147.8	16%	377.7	479.8	27%
EBIT Margin	10.75%	11.27%	52bps	10.44%	11.33%	89bps
Finance Cost	23.5	25.7		89.6	93.9	
Share of profit of Associates	-4	-0.11		-8.1	-3.5	
Profit before Tax	99.7	122.0	22%	280	382.4	37%
PBT Margin	8.43%	9.30%	87bps	7.74%	9.03%	129 bps
Tax	25.2	37.6		72.7	133.6	
PAT	74.5	84.4		207.3	248.8	
Minority Interest	-0.62	-0.1		-1.79	0.4	
PAT after Minority Interest	75.1	84.5	12%	209.1	248.4	19%
PAT Margin %	6.35%	6.44%	9bps	5.78%	5.87%	9 bps
EPS	50.45	53.46		141.26	162.28	

## **Historical Performance**











Profit and Loss (Rs. in Cr)	FY17	FY18	FY19	FY20	FY21	FY22	FY23	FY24
Revenue from Operations	1,338	1,548	2,261	2,165	1,884	2,711	3,601	4206
Other Income	8	7	14	9	16	17	17	28
Total Revenue	1,346	1,555	2,275	2,174	1,900	2,728	3,618	4234
Material Consumed	122	188	330	312	270	335	519	625
Contract Execution Expenses	793	815	1,215	1,230	1,224	1,633	2,093	2448
Employee Cost	227	312	393	325	322	423	543	573
Other Expenses	31	31	33	27	26	34	43	64
EBITDA	174	209	305	280	58	303	421	524
EBITDA Margin	12.9%	13.4%	13.4%	12.9%	3.1%	11.1%	11.6%	12.4%
Depreciation	41	43	46	39	36	37	43	44
EBIT	133	166	259	241	22	266	378	480
EBIT Margin	9.9%	10.7%	11.4%	11.1%	1.2%	9.8%	10.4%	11.3%
Finance Cost	33	36	55	74	79	79	90	94
Share in Profit/(loss) in JV and Associates	1	0	2	2	-3	-2	-8	-4
Profit before Tax	100	130	206	168	-60	185	280	382
Profit before Tax Margin	7.5%	8.4%	9.0%	7.7%	-3.2%	6.8%	7.7%	9.0%
Tax	36	39	62	37	-11	46	73	133
PAT	65	91	143	131	-49	139	207	249
Minority Interest	0	11	22	0	3	0	-2	1
PAT after Minority Interest	65	79	122	131	-46	139	209	248
PAT Margin %	4.8%	5.1%	5.3%	6.0%	-2.4%	5.1%	5.8%	5.9%
EPS	43.96	54.01	82.69	89.24	-31.00	94.48	141.26	162.28

## **Consolidated Balance Sheet**



Assets (Rs. in Cr)	Mar-23	Mar-24		
Non - Current Assets	573	673		
Property Plant & Equipments	182	223		
CWIP	3	11		
Right-of-Use Assets	4	6		
Goodwill	0	0		
Other Intangible Assets	2	3		
Financial Assets				
(i) Investments	36	36		
(ii) Loans	0	0		
(iii) Other Financial Assets	332	375		
Deferred Tax Assets	12	9		
Other Non Current Assets	2	10		
<b>Current Assets</b>	2,481	2896		
Inventories	147	122		
Financial Assets				
(i) Investments	0	1		
(ii) Trade Receivables	894	1040		
(iii) Cash	44	52		
(iv) Bank	127	428		
(v) Loan	5	4		
(vi) Other financial assets	678	832		
Income Tax Assets	60	0		
Other Current Assets	526	417		
Total Assets	3,054	3569		

Equity & Liabilities (in Rs. Cr)	Mar-23	Mar-24	
Total Equity	1,277	1840	
Share Capital	15	16	
Reserves & Surplus	1,261	1,822	
Non-Controlling Interest	1	2	
Non-Current Liabilities	208	320	
Financial Liabilities			
(i) Borrowings	26	46	
(ii) Other Financial Liabilities	87	116	
(iii) Lease Liabilities	1	2	
Provisions	4	5	
Other Non Current Liabilities	90	151	
Current Liabilities	1,569	1,409	
Financial Liabilities			
(i) Borrowings	449	345	
(ii) Trade Payables	749	720	
(iii) Lease Liabilities	0	2	
Other Financial Liabilities	134	144	
Other Current Liabilities	236	185	
Provisions	1	1	
Current tax Liabilities	0	12	
Total Equity & Liabilities	3,054	3,569	

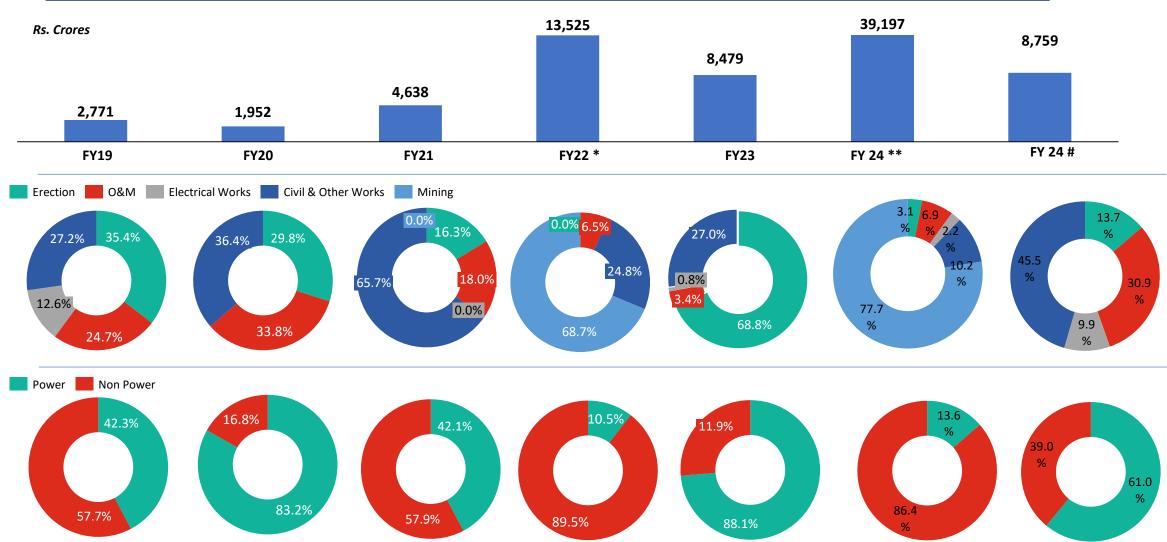
## **Consolidated Cashflow Statement**



Particulars (Rs. in Cr)	Mar-23	Mar-24
Net Profit Before Tax	280	382
Adjustments for: Non -Cash Items / Other Investment or Financial Items	131	92
Operating profit before working capital changes	411	474
Changes in working capital	-155	-198
Cash generated from Operations	256	276
Direct taxes paid (net of refund)	74	72
Net Cash from Operating Activities	182	204
Net Cash from Investing Activities	-91	-373
Net Cash from Financing Activities	-120	176
Net increase/ (Decrease) in Cash and Cash equivalents	-29	7
Add: Cash & Cash equivalents at the beginning of the period	73	44
Cash & Cash equivalents at the end of the period	44	51





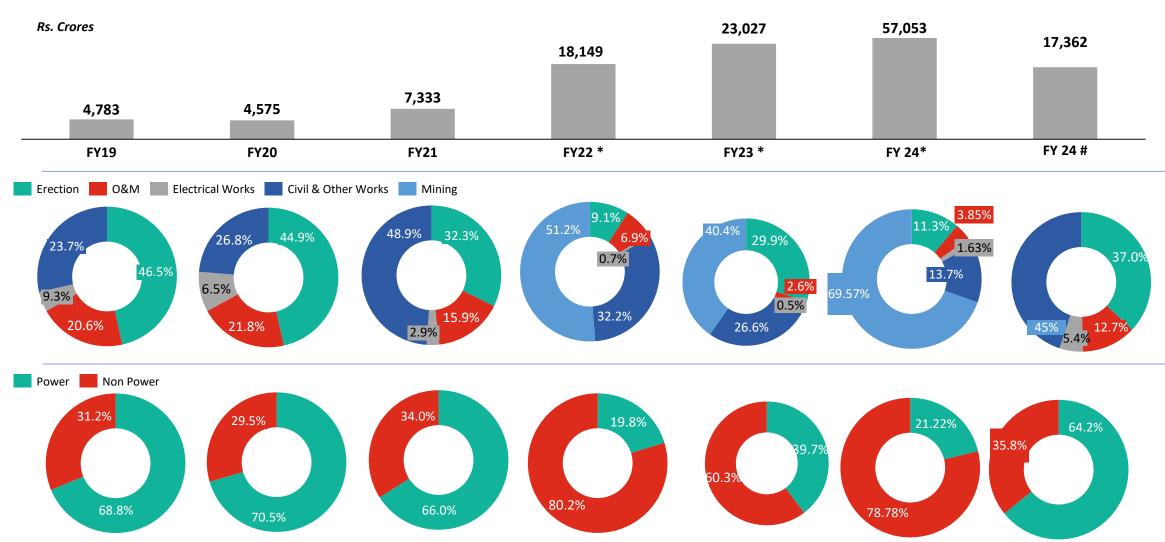


<sup>\*</sup>Include MDO contract of Rs. 9,294 crores (executable over 25 years)

<sup>\*\*</sup>Include MDO contract of Rs. 30,397 crores, execution considered up to March 24 (executable over 28 years) # Exclude MDO orders







<sup>\*</sup>Include 2 MDO contracts of Rs. 39,691 crores (executable over 25 years) # exclude MDO contract

### **Contact Us**



### For further information, please contact:

#### Company



CIN: L74140TG1999PLC032156

Mr. Mohith Kumar Khandelwal

+91-40-30444418 / +91 9885149418

Email: <a href="mailto:cs@powermech.net">cs@powermech.net</a>

www.powermechprojects.com

# **Thank You**