





Date: 12/02/2021

To,

National Stock Exchange of India Ltd.

Exchange Plaza, Bandra Kurla Complex, Bandra (East), Mumbai- 400 051

Symbol: MOREPENLAB

BSE Limited

Floor 25, Phiroze Jeejeebhoy Towers,

Dalal Street, Mumbai- 400 001

Scrip Code: 500288

Subject: Investors Presentation (Q3'FY21) February 2021

Dear Sir,

Please find enclosed the Investors Presentation (Q3'FY21) February 2021, based on the financial performance of the Company for the Quarter and Nine months ended 31st December, 2020.

Kindly acknowledge the receipt and take it on your record.

Thanking you.

Yours faithfully,

For Morepen Laboratories Limited

(Vipul Kumar Srivastava)

Company Secretary

Encl.: As Above



MOREPEN

Q3'FY21

(Investor Presentation February 2021)



Disclaimer/ Confidentiality:

This presentation has been prepared by Morepen Laboratories Limited ("Company") solely for information purposes without regard to any specific objectives, financial situations or informational needs of any particular person. This presentation contains expressed or implied forward looking statements, including discussions of our future plans, strategy, research and deployment activities and products in pipeline. Such forward looking statements reflect current views of the Company or its subsidiaries regarding future events, and involve known or unknown risks, uncertainties and other factors that may cause actual results to be different from any future results expressed or implied by such statements.

This presentation has been prepared by the Company based on information an data which the Company considers reliable, but the Company makes no representation or warranty, express or implied, whatsoever, and no reliance shall be placed on, the truth, accuracy, completeness, fairness and reasonableness of the contents of this presentation. All actions and statements made herein or otherwise shall be subject to the applicable laws and regulations as amended from time to time. This presentation may not be all inclusive and may not contain all of the information that you may consider material. Any liability in respect of the contents of, or any omission from, this presentation is expressly excluded. The Company is providing the information in this presentation as of date and does not undertake any obligation as to the regular updating of the information as a result of new information, future events or otherwise.

The contents of this presentation are confidential and should not be distributed, published or reproduced, in whole or part, or disclosed by recipients, either directly or indirectly, to any other person. It is advised that prior to acting upon this presentation independent consultation / advice may be obtained and necessary due diligence, investigations, etc. may be conducted at the end of the recipient.

This presentation does not constitute or form part of and should not be construed, either directly or indirectly, as any offer or invitation or inducement to sell or issue, or any solicitation of any offer to purchase or subscribe for, any securities of the Company by any person in any jurisdiction. This presentation is not a prospectus, a statement in lieu of a prospectus, an offering circular, an advertisement or an offer document under the Companies Act, 2013, the Securities and Exchange Board of India (Issue of Capital and Disclosure Requirements) Regulations, 2009, as amended, or any other applicable law in India.

This presentation contain confidential data and information about the company historical performance and future business plan strategy and the any reader/user can not copy, circuculate or use disclose the said information or part of it to anyone without prior written permission of the Company. Any unauthorised use of the data will attract legal action against the person.



Rs. in crores Q3'FY21

HIGHLIGHTS FOR THEQUARTER

Exponential growth

^32%

Net Revenue

234.66 310.26

^64%

EBIDTA

19.91 32.63

^120%

Profit before Tax

10.82 23.80

Q3'FY20 Q3'FY21

^ 2 12 %

EPS (9M)

Rs. 0.50 Rs. 1.56

9M'FY20 9M'FY21

12 0 %

Profit after Tax

10.82 23.80





THREE VERTICALS



BULK DRUGS (API)

Strong portfolio of lifestyle drugs including antidiabetics, antihypertensives, neuropsychiatric, anticancers and anti-virals



DIAGNOSTIC DEVICES

Home diagnostics including glucosemeters, BP monitors, nebulisers, weighing scales, digital and IR thermometers, Oximeters, Oxygen Concentrators







products and medicine under umbrella brand Dr. Morepen



FINISHED DOSAGES

Prescription drugs development, manufacturing, distribution, contract manufacturing, marketing all over India both as branded and generic drugs

MANUFACTURING FACILITES

Global Approvals/ International Standards

APIs, R&D, Diagnostic Devices, Formulation, OTC













APIs, R&D



Masulkhana (HP)

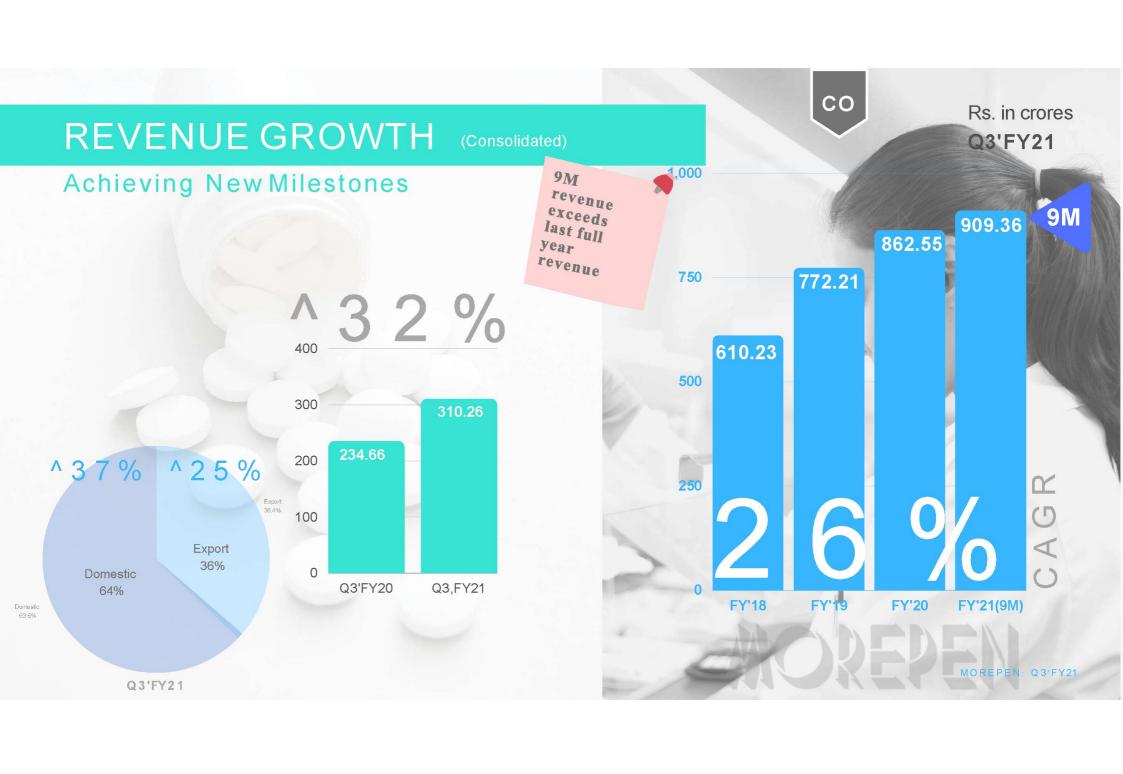
Formulation

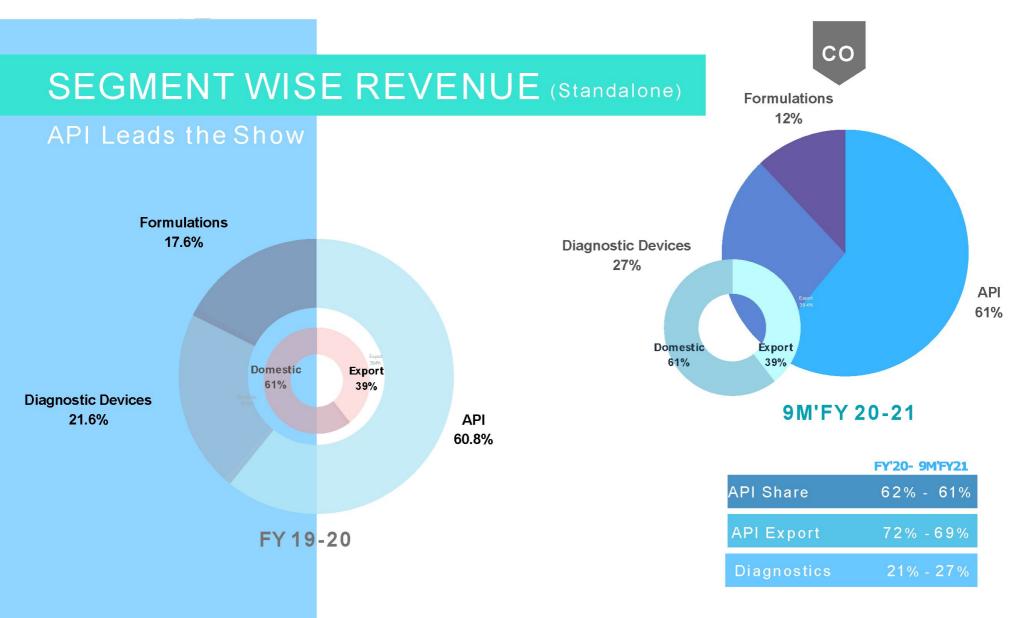


Parwanoo (HP

Baddi (HP)

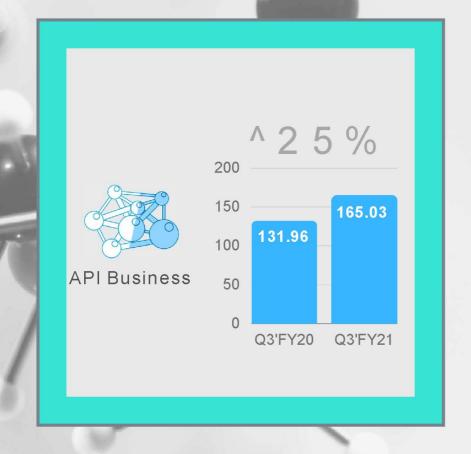






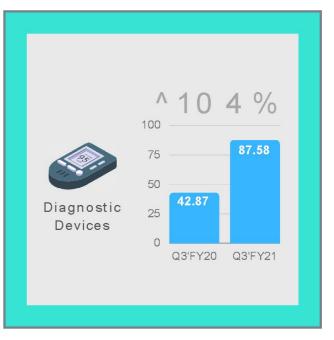
SEGMENT WISE GROWTH

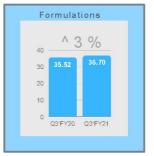
API and Devices grow exponentially





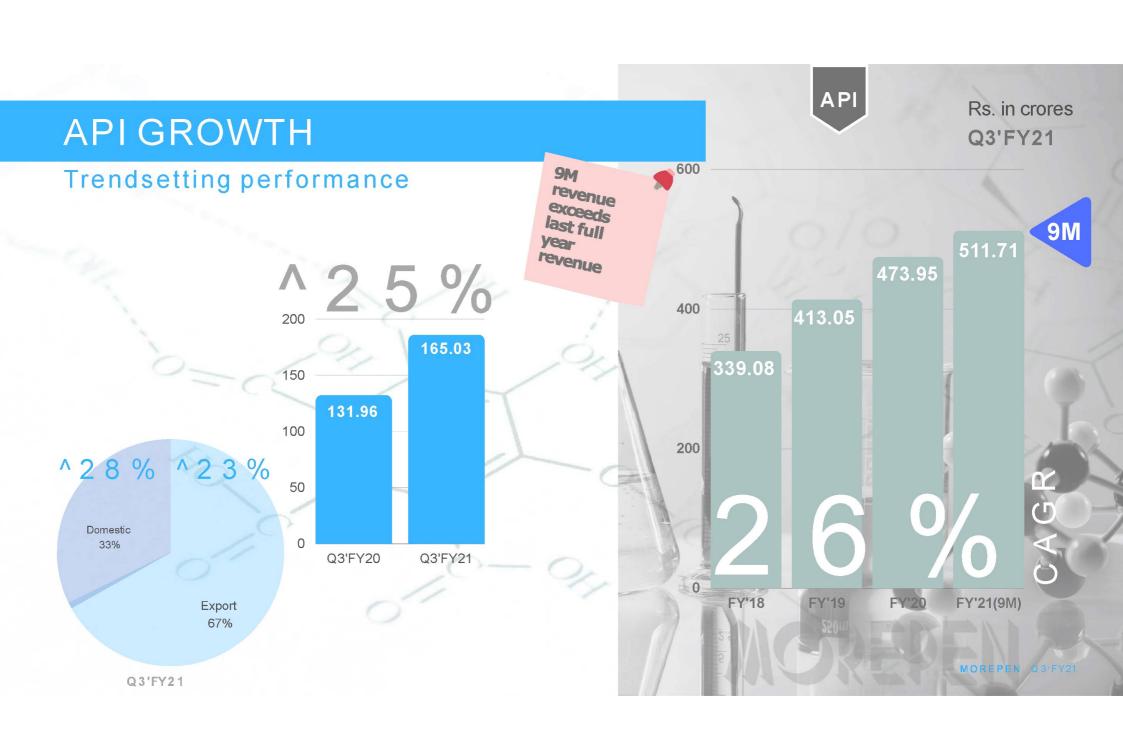
Rs. in crores Q3'FY21

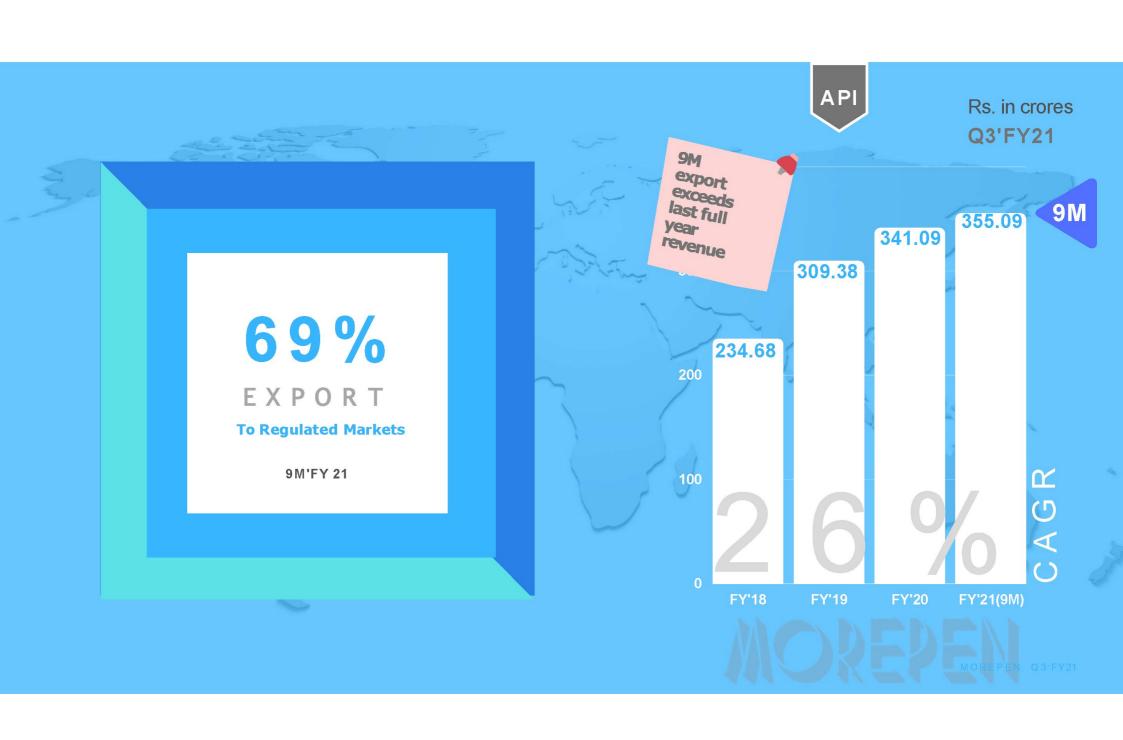


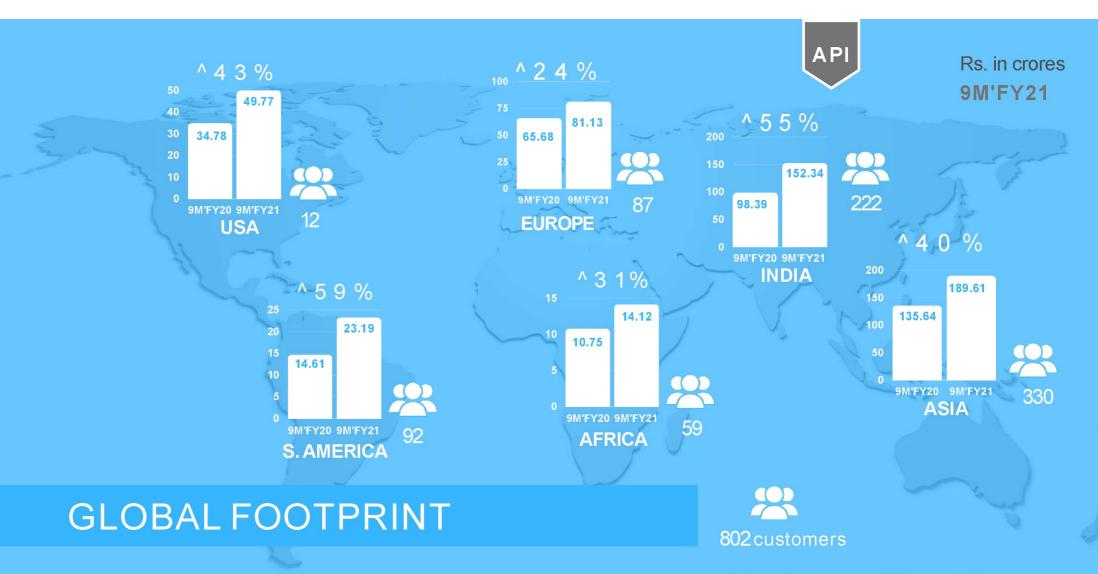




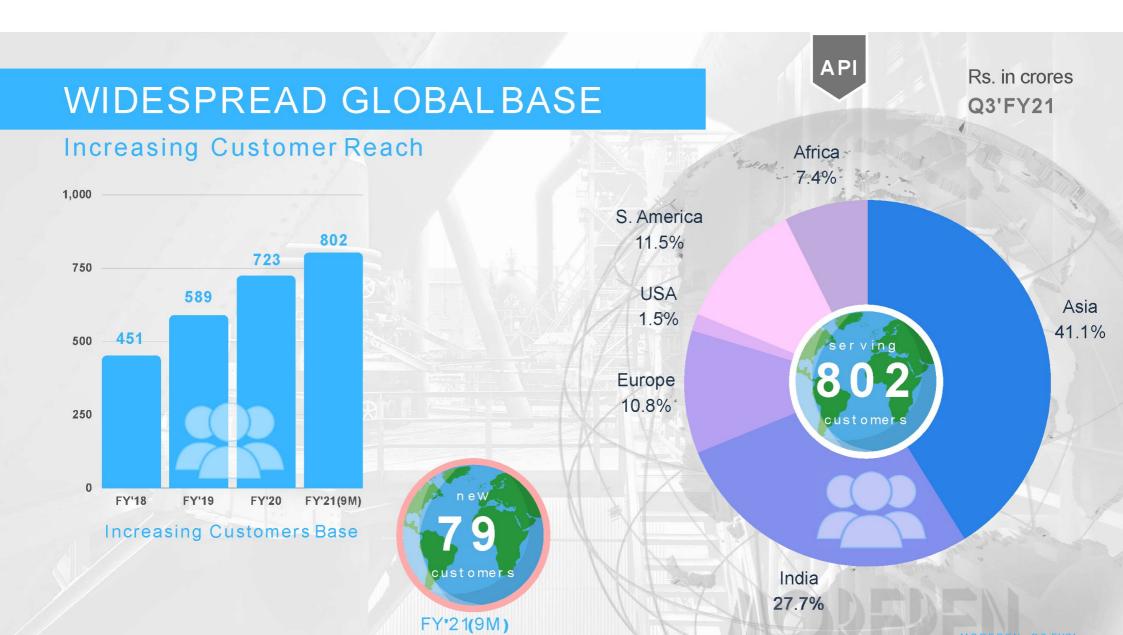


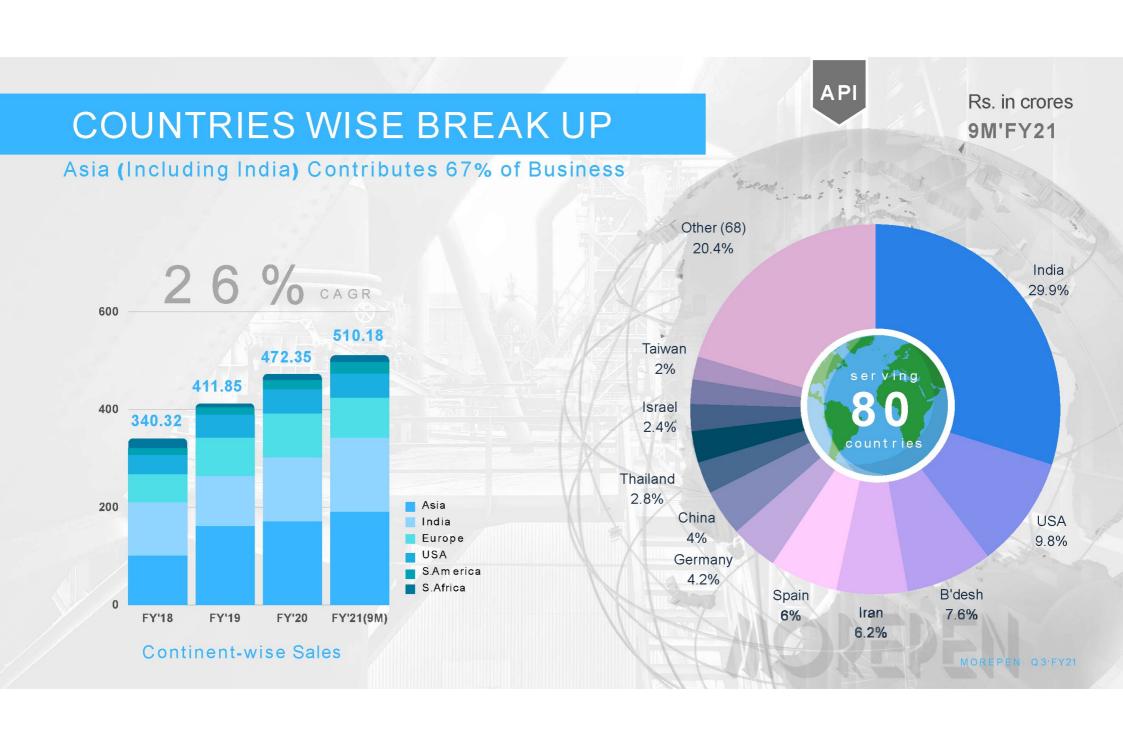












KEY APIPRODUCTS

Consistent Growth and Market Leadership



Loratadine



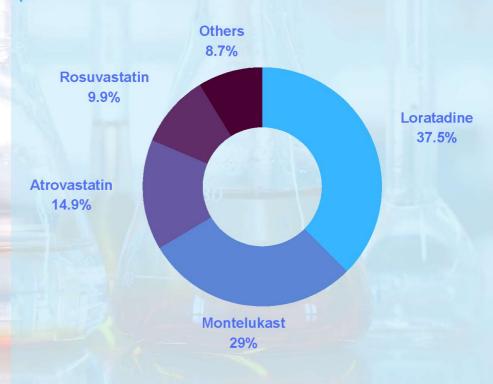
Montelukast



Atorvastatin



Rosuvastatin





INTELLECTUAL PROPERTY

The Growth Engine

129Patents

120 DMFs

USA . Europe . Japan

China . Taiwan . Australia



10 China- IDLs 30 New Products

FY21 (9m): 5 patent, 9 dmf, 1 IDL, 5 new products



API

EXPANDING API MARKET

New Molecules add 15X market size

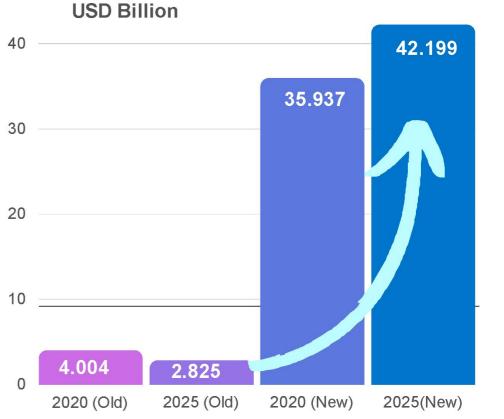
Total global market size of the all the products which the Company is presently selling is only \$4.004 Billion and in coming five years is going to go down to \$2.825 Billion since these are all old products for which patent expired in last 10-20 years ago and the market is not expanding very fast though Company is growing at 27% CAGR

With addiction of New Molecules foe which patent expiry is slated in 5-6 years, a new market of \$35.937 Billion opens up which will grow to \$42.199

15X

market read

⁵⁰ Market Size of the Product Basket

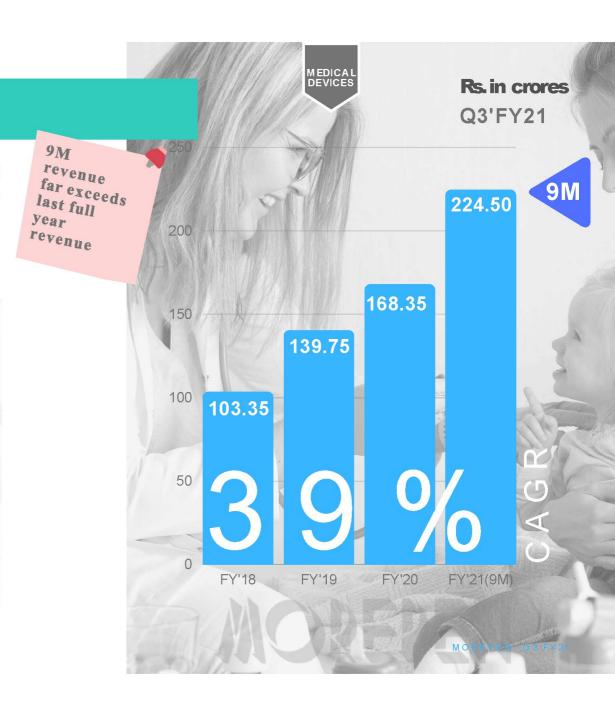




DIAGNOSTIC DEVICES

Manufactured in India







KEY PRODUCTS

Q3'FY21

N Signi San

^99%

Gluco Meters

^210%

BP Meters







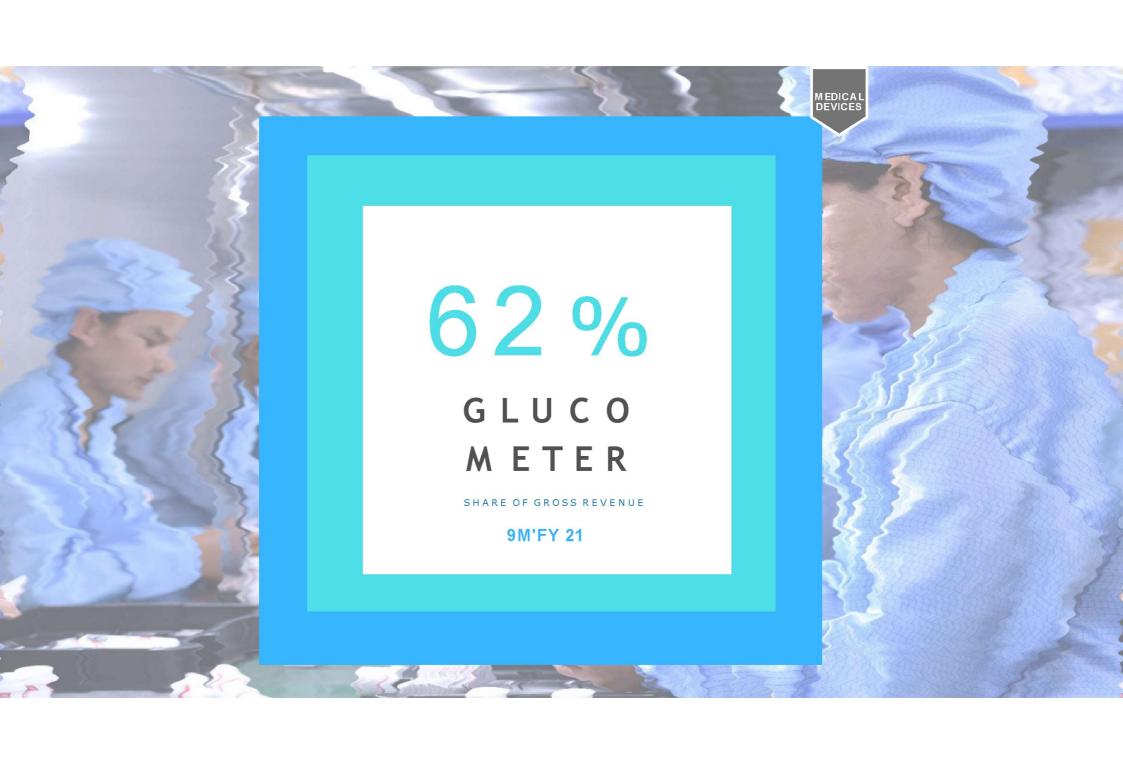
^ 4 5 %

Thermometers



^ 2 2 %

Nebulisers

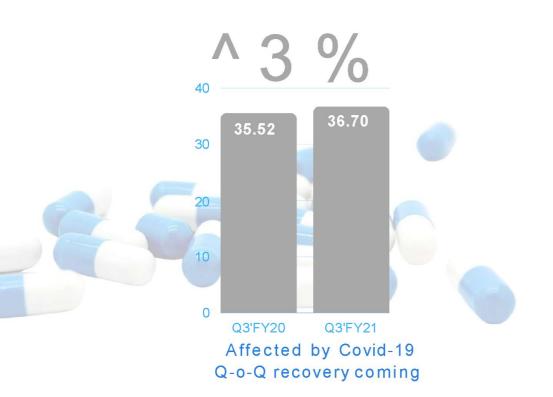


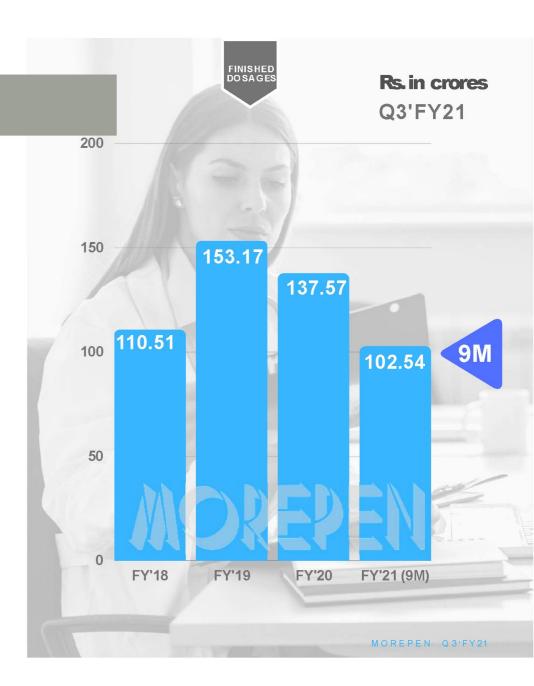





FORMULATION

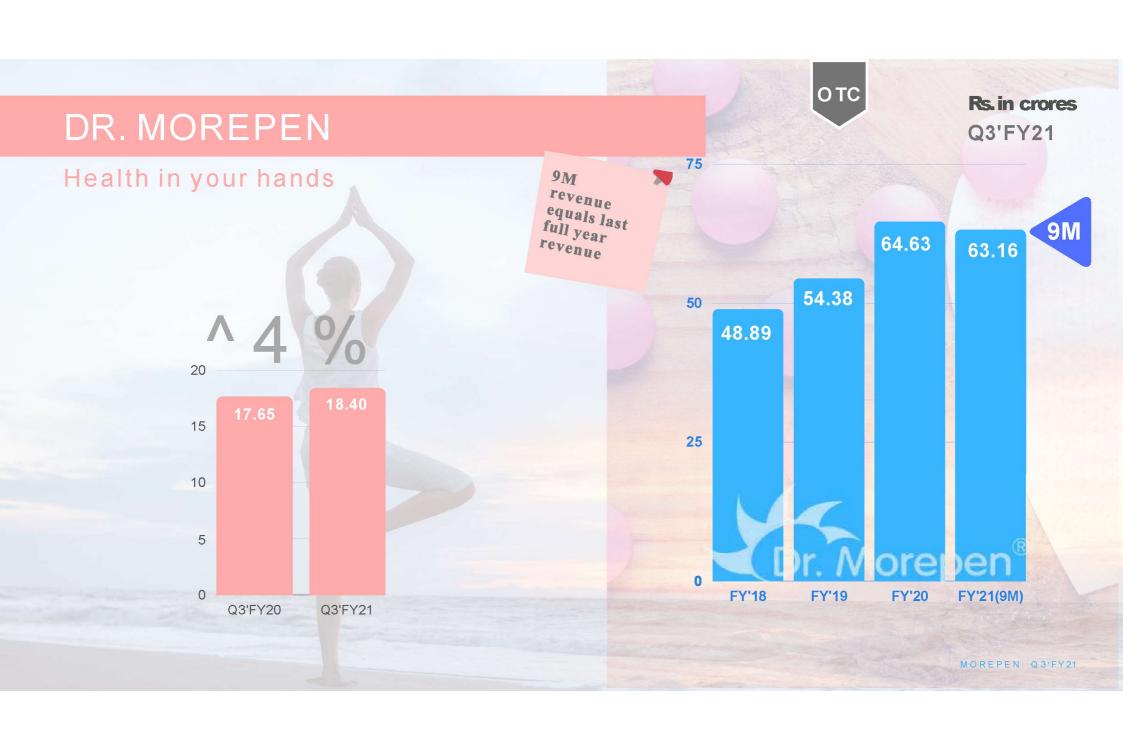
Branded & Generics









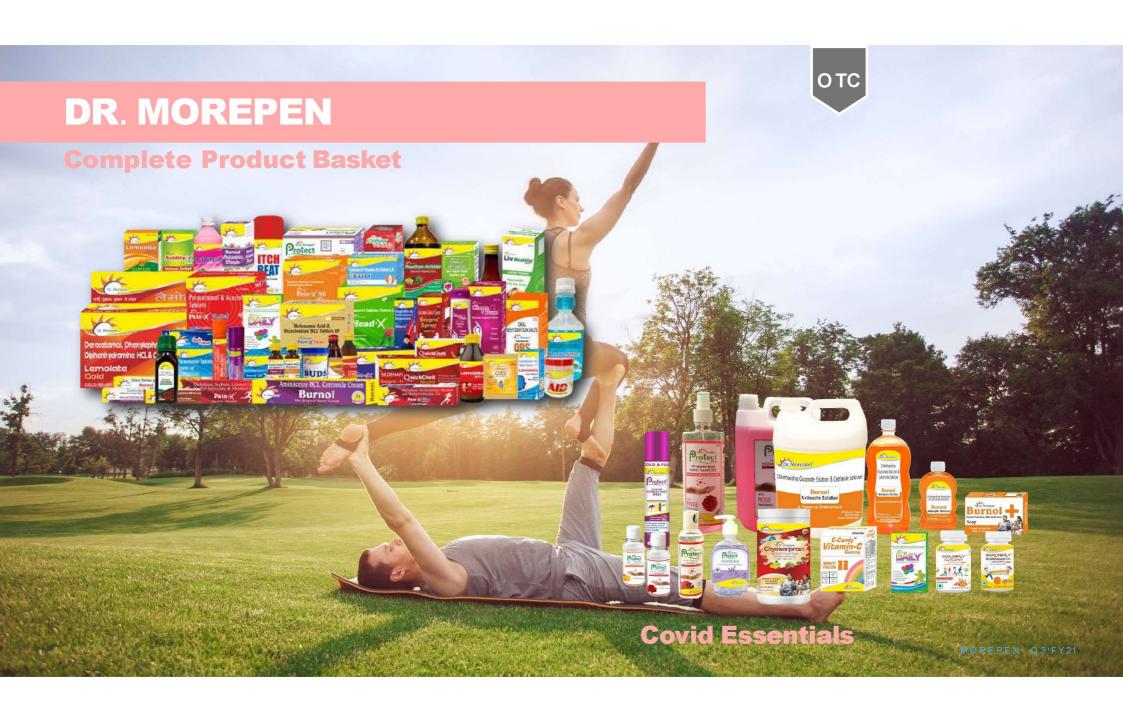


ОТС

DR. MOREPEN

Burnol- Original Burn Cream







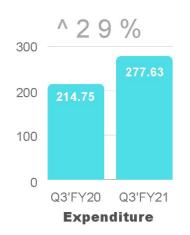
Rs.in crores Q3'FY21

FINANCIAL HIGHLIGHTS (Consolidated)

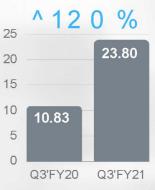
Exponential Growth



Net Revenue







Profit before tax





Rs. in crores Q3'FY'21

OPERATING RATIOS (Consolidated)

Excellent Performance Indicators





Debtors (Month's Sale)

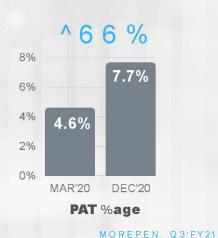
Inventory Turnover (Months)











Rs. in crores 9M'FY'21

BALANCE SHEET RATIOS (Standalone)

Growth from within



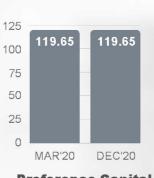




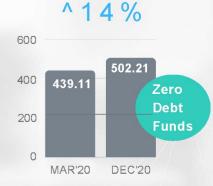




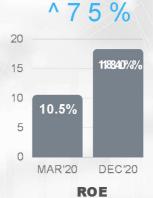




Preference Capital (Banks)



Total Capital Employed







MOREPEN: Q3'FY21

