



June 05, 2017

The Secretary	The Secretary
BSE Limited	National Stock Exchange Limited
Phiroze Jeejeebhoy Towers Limited	Exchange Plaza
Dalal Street, Mumbai 400 001	Bandra Kurla Complex
	Bandra (E)
	Mumbai 400 051
Security code: 532880	Symbol: OMAXE
Fax No 022-22723121/2037/39/41/61	Fax No 022-2659 8237/38

SUB: Investor Presentation-Q4 & Financial Year (FY 2016-17)

Dear Sir/Madam,

Please find enclosed herewith Investor Presentation of the Company on Standalone and Consolidated Audited Financial Results of the Company for the Quarter and Year ended March 31, 2017.

This is for your kind information and record.

Thanking You

Your's Faithfully For Omaxe Limited

Shubha Singh Vice President-Legal & Company Secretary Encl: a/a

OMAXE LTD.

 Corporate Office:
 7, Local Shopping Centre, Kalkaji, New Delhi-110019.

 Tel.:
 +91-11-41896680-85, 41893100, Fax:
 +91-11-41896653, 41896655, 41896799

Regd. Office: Shop No. 19-B, First Floor, Omaxe Celebration Mall, Sohna Road, Gurgaon - 122 001,(Haryana) Toll Free No. 18001020064, Website: www.omaxe.com, CIN: L74899HR1989PLC051918







Turning dreams into reality





FY17 Investor Presentation



Omaxe - Vision & Mission

Vision

To be a trusted leader in the real estate sector contributing towards a progressive India.

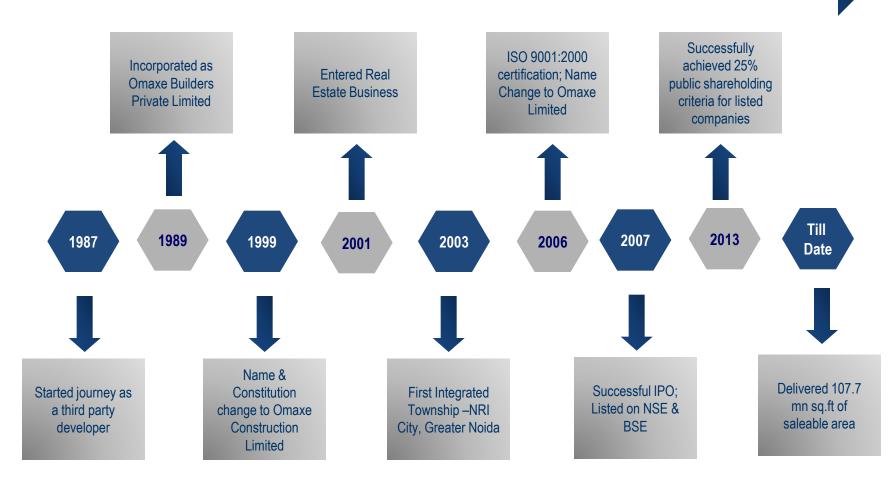
Mission

To provide customer satisfaction and create value for stakeholders through professionalism, transparency, quality, cutting-edge technology and social responsibility.



Journey of Omaxe Limited

Humble beginnings, strong fundamentals, sustained growth





Facts that Built Omaxe

Present across 27 cities and 8 states On-Going Projects in 22 cities across and 7 States

Project Under Execution/ Construction: ~ 70 mn sq ft

Area delivered in Real Estate: ~ 75.9 mn sq ft

(Delivered across 26 cities 8 states)

Area delivered as Third Party Contractor: 31.80 mn sq ft (over 123 contracts)

Employee strength: ~1,575

No. of Projects (ongoing): 11 Group Housing, 16 Townships, 9 Commercial Malls/ Hotels/ SCO

Our Presence Across India





Business Overview (Q4 FY 17 vis-à-vis Q4 FY 16)

	Q4 FY 17	Q4 FY 16	Change
Area Sold (mn sq.ft)	0.80	1.32	-39%
Value of Booking (Rs. Cr)	154	313	-51%
Avg Rate psf (Rs. INR)	1,914	2,368	-19%

	Q4 FY17		Q4 FY16	
Particular	Area (mn sq ft)	Value (Cr.)	Area (mn sq ft)	Value (Cr.)
Residential	0.23	2	0.64	149
Commercial	0.57	152	0.68	164
Total	0.80	154	1.32	313
Avg Rate psf (Rs. INR)	1,9	914	2,36	68

Area delivered during the quarter is 1.3 mn sqft



Business Overview (FY 17 vis-à-vis FY 16)

	FY 17	FY 16	Change
Area Sold (mn sq.ft)	3.20	4.89	-35%
Value of Booking (Rs. Cr)	946	1,648	-43%
Avg Rate psf (Rs. INR)	2,956	3,372	-12%

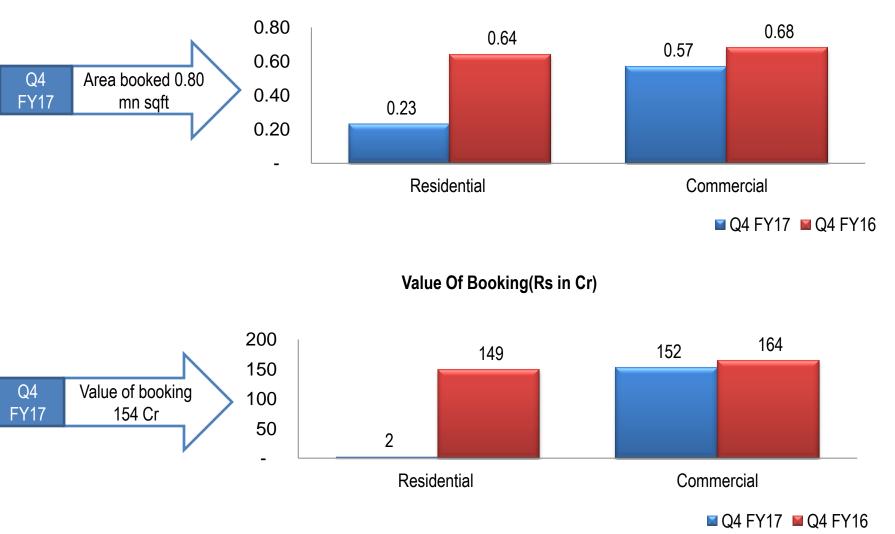
	FY17		FY16	
Particular	Area (mn sq ft)	Value (Cr.)	Area (mn sq ft)	Value (Cr.)
Residential	1.84	407	3.74	1,264
Commercial	1.36	539	1.15	384
Total	3.20	946	4.89	1,648
Avg Rate psf (Rs. INR)	2,956		3,37	72

Area delivered during the year is 5 mn sqft



Business Operation (Q4 FY 17 vis-à-vis Q4 FY 16)

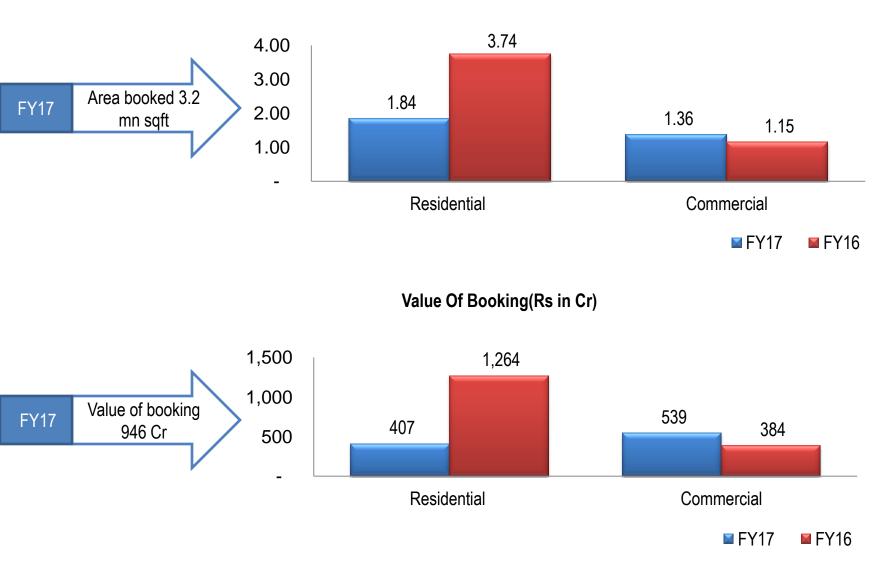
Area Booked (Mn Sqft)





Business Operation (FY 17 vis-à-vis FY 16)







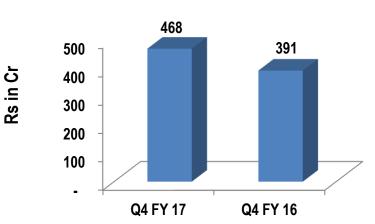
Financial Highlights Results (Q4FY17 & FY17)

Fig in ₹ Cr.

Particulars	Quarter Ended		Year Ended	
	Q4 FY17	Q4 FY16	FY17	FY16
Turnover	468	391	1,686	1,440
EBIDTA	58	81	343	296
PBT	23	50	179	139
PAT	13	29	102	77
EPS (Diluted) INR	0.71	1.59	5.57	4.22

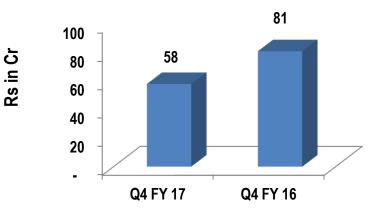
*Turnover Includes Income from Operations & Other Income

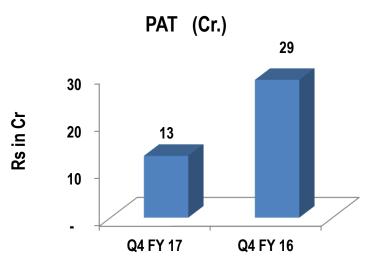
MAXE Turning dreams into reality Operational Glimpse (Q4 FY17 vis-à-vis Q4 FY16)



Income from Operation (Cr.)

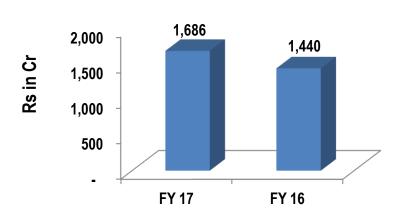
EBITDA (Cr.)



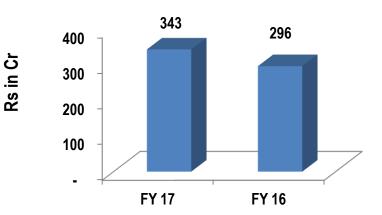




Operational Glimpse (FY17 vis-à-vis FY16)

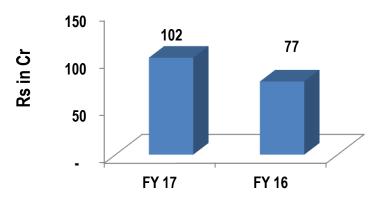


Income from Operation (Cr.)



EBITDA (Cr.)

PAT (Cr.)





New Projects launched in FY17

Particulars	Category	Region	Area Sold (Lac sq.ft)	Sold Value(Cr)
The Resort	Group Housing	Chandigarh	5.21	180
Hazratganj Residency	Group Housing	Lucknow	3.11	112
Omaxe Galleria	Commercial	Bahadurgarh	0.94	32
Royal Street Shops	Commercial	Ludhiana	0.45	28



Financial Highlights

Q4FY17 Debt Status (as on 31th March, 2017)

Particulars	Amount in Cr.
Gross Debt Position (December 31, 2016)	1,410
Add: Loans availed during the Quarter	208
Less: Repaid during the Quarter	(123)
Less: Working Capital Limit & Others	(20)
Gross Debt Position (March 31, 2017)	1,475
Debt Repayment Schedule	
Debt Repayment in next 3 months	149



Financial Highlights

FY 17 Debt Status (as on 31th March, 2017)

Particulars	Amount in Cr.
Gross Debt Position (March 31, 2016)	1,306
Add: Loans availed during the year	743
Less: Repaid during the year	(560)
Less: Working Capital Limit & Others	(14)
Gross Debt Position (March 31, 2017)	1,475
Debt Repayment Schedule	
Debt Repayment in next 12 months	591
Net worth	2,119



Financial Highlights

Cash Flow Position (Q4FY17 & FY17)

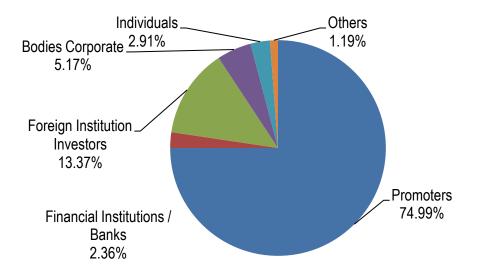
Fig in ₹ Cr.

Particulars	Q4 FY17	FY17
Cash Flow from Operation	385	1,577
Total Inflow (A)		
Construction and Other Overhead Expenses	214	902
Admin, selling & Others expenses	167	617
Financial expenses	52	203
Dividend payout		
Total outflow (B)	433	1,722
Net cash flow (A-B)=C	(48)	(145)
Net Borrowings (D)	85	183
Net Balance (C+D)	37	38



Shareholding Pattern

As on March 31, 2017



Category	No of Shares	Percentage Shareholding
Promoters	137,166,194	74.99%
Financial Institutions / Banks	4,312,700	2.36%
Foreign Institution Investors	24,456,653	13.37%
Bodies Corporate	9,462,063	5.17%
Individuals	5,327,015	2.91%
Others	2,175,915	1.19%
Total	18,29,00,540	100.00%



Omaxe Limited – Share price movement





Disclaimer

- This presentation has been prepared by Omaxe Limited (the "Company") solely for your information and for your use and may not be taken away, reproduced, redistributed or passed on, directly or indirectly to another person (whether within or outside your organization or firm) or published in whole or in part for any purpose. By attending this presentation you are agreeing to be bound by forgoing restrictions and to maintain absolute confidently regarding the information disclosed in these materials.
- This presentation may contain forward-looking statements, including those relating to our general business plans and strategy, • our future financial condition and growth prospects, and future developments in our industry and our competitive and regulatory environment. The Information contained in this presentation does not constitute or form any part of any offer, invitation or recommendation to purchase or subscribe for any securities in any jurisdiction, and neither the issue of the information nor anything contained herein shall form the basis of, or be relied upon in connection with, any or commitment on the part of any person to proceed with any transaction. The information contained in this material has not been independently verified. No representation or warranty, express or implied, is made and no reliance shall be placed on the accuracy, fairness or completeness of the information presented or contained in these materials. Any forward-looking statement in this presentation is subject to the risk and uncertainties that could cause actual result to differ materially from those that may be inferred to being expressed in, or implied by, such statements. Actual results may differ materially from those forward-looking statements due to a number of factors, including future changes or developments in our business, our competitive environment, technology and application, and political, economic, legal and social condition in India and rest of the World. Such forward-looking statements are not indicative or guarantees of future performance. Any forward-looking statements, projections and industries data made by third parties included in this presentation are not adopted by the Company, and the Company is not responsible for such third party statements and projections. This presentation may not be all inclusive and may not contain all of the information that you may consider material. The information presented or contained in these materials is subject to change without notice and its accuracy is not guaranteed. Neither the Company nor any of its affiliates, advisers or representatives accepts liability whatsoever for any loss howsoever arising from any information presented or contained in these materials.
- Figures are subject to change and the company undertakes no obligation to publicly revise the figures to reflect subsequent events or circumstances.